# Do You Hear The People Sing? Key Point Analysis via Iterative Clustering and Abstractive Summarisation

Hao Li\* Viktor Schlegel<sup>()</sup> Riza Batista-Navarro\* and Goran Nenadic\*

viktor\_schlegel@asus.com

#### Abstract

Argument summarisation is a promising but currently under-explored field. Recent work has aimed to provide textual summaries in the form of concise and salient short texts, i.e., key points (KPs), in a task known as Key Point Analysis (KPA). One of the main challenges in KPA is finding high-quality key point candidates from dozens of arguments even in a small corpus. Furthermore, evaluating key points is crucial in ensuring that the automatically generated summaries are useful. Although automatic methods for evaluating summarisation have considerably advanced over the years, they mainly focus on sentence-level comparison, making it difficult to measure the quality of a summary (a set of KPs) as a whole. Aggravating this problem is the fact that human evaluation is costly and unreproducible. To address the above issues, we propose a two-step abstractive summarisation framework based on neural topic modelling with an iterative clustering procedure, to generate key points which are aligned with how humans identify key points. Our experiments show that our framework advances the state of the art in KPA, with performance improvement of up to 14 (absolute) percentage points, in terms of both ROUGE and our own proposed evaluation metrics<sup>1</sup>. Furthermore, we evaluate the generated summaries using a novel set-based evaluation toolkit. Our quantitative analysis demonstrates the effectiveness of our proposed evaluation metrics in assessing the quality of generated KPs. Human evaluation further demonstrates the advantages of our approach and validates that our proposed evaluation metric is more consistent with human judgment than ROUGE scores.

## 1 Introduction

Automated summarisation of salient arguments from texts is a long-standing problem, which has

attracted a lot of research interest in the last decade. Early efforts proposed to tackle argument summarisation as a clustering task, implicitly expressing the main idea based on different notions of relatedness, such as argument facets (Misra et al., 2016), similarity (Reimers et al., 2019) and frames (Ajjour et al., 2019). However, they do not create easy-tounderstand summaries from clusters, which leads to unmitigated challenges in comprehensively navigating the overwhelming wealth of information available in online textual content.

Recent trends aim to alleviate this problem by summarising a large collection of arguments in the form of a set of concise sentences that describe the collection at a high-level-these sentences are called key points (KPs). This approach was first proposed by Bar-Haim et al. (2020a), consisting of two subtasks, namely, key point generation (selecting key point arguments from the corpus) and key point matching (matching arguments to these key points). Later work applied it across different domains (Bar-Haim et al., 2020b), for example for product/business reviews (Bar-Haim et al., 2021). While this seminal work advanced the state of the art in argument summarisation, a bottleneck is the lack of large-scale datasets. A common limitation of such an extractive summarisation method, is that it is difficult to select candidates that concisely capture the main idea in the corpus from dozens of arguments. Although Bar-Haim et al. (2021) suggested extracting key point candidates from the broader domain (e.g. selecting key point candidates from restaurant or hotel reviews when the topic is "whether the food served is tasty") to overcome this fundamental limitation, it is impractical to assume that such data will always be available for selection. An alternative, under-explored line of work casts the problem of finding suitable key points as abstractive summarisation. Research work in this direction aims to generate key points for each given argument, without summarising multiple of

<sup>&</sup>lt;sup>1</sup>Our code can be found on Github: https://github. com/HarrywillDr/keypoint-Analysis

them (Kapadnis et al., 2021). As such, their approach rephrases existing arguments rather than summarising them.

One possible reason for key point generation being under-explored, is the lack of reliable automated evaluation methods for generated summaries. Established evaluation metrics such as ROUGE (Lin, 2004) and BLEU (Papineni et al., 2002) rely on the n-gram overlap between candidate and reference sentences, but are not concerned with the semantic similarity of predictions and gold-standard (reference) data. Recent trends consider automated evaluation as different tasks, including unsupervised matching (Zhao et al., 2019; Zhang et al., 2020b), supervised regression (Sellam et al., 2020), ranking (Rei et al., 2020), and text generation (Yuan et al., 2021). While these approaches model the semantic similarity between prediction and reference, they are limited to per-sentence evaluation. However, this is likely insufficient to evaluate the quality of multiple generated key point summaries as a whole. For instance, the two key points "Government regulation of social media contradicts basic rights" and "It would be a coercion to freedom of opinion" essentially contain the same information as the reference "Social media regulation harms freedom of speech and other democratic rights", but individually contain different pieces of information.

In this work, we propose a novel framework for generative key point analysis, in order to reduce the reliance on large, high-quality annotated datasets. Compared to currently established frameworks (Bar-Haim et al., 2020a,b), we propose a novel two-step abstractive summarisation framework. Our approach first clusters semantically similar arguments using a neural topic modelling approach with an iterative clustering procedure. It then leverages a pre-trained language model to generate a set of concise key points. Our approach establishes new state-of-the-art results on an existing KPA benchmark without additional annotated data. Results of our evaluation suggest that ROUGE scores that assess generated key points against gold standard ones do not necessarily correlate with how well the key points represent the whole corpus. The novel set-based evaluation metric that we propose, aims to address this.

Overall, the main contributions of this work are as follows: We propose a novel framework for key point analysis, depicted in Figure 1, which signifi-

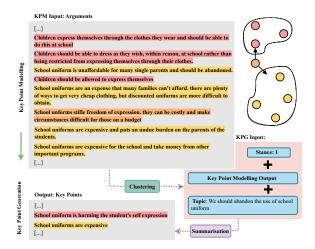


Figure 1: Visual depiction of our proposed framework. Colours illustrate the correspondences between arguments and key points. Nodes in orange represent many-to-many matches, i.e., key points that are shared between both clusters. The input for key point generation (KPG) is composed of a single cluster from Key point Modelling (KPM) with its corresponding stance and topic. Key point importance is measured by the size of the clusters. For example, KEY POINT: SCHOOL UNIFORMS ARE EXPENSIVE (yellow) has an importance of 5 (including the argument that belongs to both clusters).

cantly outperforms the state of the art, even when optimised on a limited number of manually annotated arguments and key points. The framework improves upon an existing neural topic modelling approach with a semantic similarity-based procedure. Compared to previous work, it allows for better handling of outliers, which helps to extract topic representations accurately. Furthermore, we propose a toolkit for automated summary evaluation taking into account semantic similarity. While previous approaches concentrated on sentence-level comparisons, we focus on corpus-level evaluation.

## 2 Related work

**Argument Summarisation**: The field of argument summarisation has developed considerably in recent years. Syed et al. (2020, 2021) used an attention-based neural network to construct concise and fluent summaries of opinions in news editorials or social media. Alshomary et al. (2020), focussing on web search, introduced an unsupervised extractive summarisation approach to generate argument snippets representing the key claim and reason. All of these efforts tackled *single* document summarisation where only one argumentative text is sum-

marised at a time. The earliest multi-document summarisation work attempted to summarise argumentative discussions in online debates by extracting summaries in the form of salient "points", where a point is a verb and its syntactic arguments (Egan et al., 2016). However, their approach relies on lexical features that make it difficult to capture variability in claims that share the same meaning but are expressed differently. The work of Ajjour et al. (2019) and Reimers et al. (2019) aimed to cluster semantically similar arguments. However, these efforts did not attempt to summarise these clusters, hence main points in the corpus remained implicit. Recent work proposed Key Point Analysis, which aims to extract salient points from a corpus of arguments, providing a textual and quantitative view of the data (Bar-Haim et al., 2020a,b). Alshomary et al. (2021) contributed to the development of this framework by proposing a graph-based extractive summarisation approach. One common limitation of extractive summarisation methods, however, is that it is difficult to select key point candidates that truly capture salient points from dozens of arguments . Kapadnis et al. (2021) used an abstractive summarisation method, where each single argument and its topic were used as input in order to generate summaries. A set of sentences which have the highest scores based on ROUGE (Lin, 2004) ranking, is then selected as key points. However, in practice this is not feasible as the computation of ROUGE scores requires the availability of gold standard key points.

Automatic Evaluation of Generated Summaries: Most of the current work relies on humancentric evaluation methods (Alshomary et al., 2021; Kapadnis et al., 2021; Friedman et al., 2021). However, they are time-consuming, costly and difficult to replicate. Some of the work attempts to use automated evaluation methods such as ROUGE, a metric widely used to evaluate automatically generated summaries (Lin, 2004). This type of automatic metric compares generated sentences with gold standard ones, but it is difficult to measure their accuracy and effectiveness in terms of capturing semantic similarity. Recent trends consider automated evaluation as different tasks. Zhang et al. (2020b) proposed unsupervised matching metrics, aimed at measuring semantic equivalence by mapping candidates and references to a distributed representation space. Sellam et al. (2020) presented a supervised learning evaluation metric that can

model human judgments by a novel pre-training scheme. Their work demonstrates that pre-training a metric on task-specific synthetic data, before finetuning it on handpicked human ratings can improve metric robustness. Rei et al. (2020) considered the problem as a ranking task, leveraging breakthroughs in multilingual pre-trained models to generate ratings that resemble human judgments. Yuan et al. (2021) instead suggested that evaluating the quality of summaries can be treated as a text generation task. The main idea is that converting a well-performing generated text to/from a reference text would easily achieve higher scores. While these approaches have advanced the field, they all focus on sentence-level evaluation. Our task, however, requires the evaluation of a set of key points. The reason is that when comparing generated key points to gold-standard annotations at a sentence level, important information could be lost. This can only be retained by considering all sentences at once.

## 3 Methodology

In this section, we describe our framework in detail. As can be seen from Figure 1, for each debate topic such as "*Should we abandon the use of school uniforms?*", we take a corpus of relevant arguments grouped by their stance towards the topic (i.e. "pro" or "con") as input, as mined from online discussion boards. As part of KPM, these arguments are clustered using a neural topic modelling approach to group them by their common theme. The clusters are then used as input to the KPG model for summarisation, which is optimised to generate a key point for each argument cluster. During the training of our model for KPM, we employ data augmentation.

#### 3.1 Key Point Modelling (KPM)

In previous work, researchers made the simplifying assumption that each argument can be mapped to a single key point (Alshomary et al., 2021; Kapadnis et al., 2021). As a consequence, finding this mapping was modelled as a classification task. In practice, however, a single argument may be related to multiple key points. For instance, the argument: "School uniforms stifle freedom of expression; they can be costly and make circumstances difficult for those on a budget." expresses the key points "School uniform is harming the student's self expression." and "School uniforms are expensive.". Inspired by this observation, we approach KPM as *clustering*, by grouping together similar arguments. This naturally allows us to map arguments to multiple key points. Unlike key point matching using a classifier, this step can be performed without any labelled data, since clustering is an unsupervised technique. If training data in the form of argument-key point mappings is available, it is desirable to incorporate this information, as latest work shows that supervision can improve clustering performance (Eick et al., 2004). To that end, we use BERTopic as our clustering model (Grootendorst, 2022), which facilitates the clustering of sentences based on their contextualised embeddings obtained from a pre-trained language model (Reimers and Gurevych, 2019), as well as fine-tuning them further for the clustering task. We convert the key points into numbers as labels for training; arguments that do not match any key points are dropped.

A common challenge of clustering algorithms is the difficulty of clustering data in high-dimensional space. Although several methods to overcome the curse of dimensionality were proposed recently (Pandove et al., 2018), the most straightforward way is to reduce the dimensionality of embeddings (Molchanov and Linsen, 2018). We achieve this by applying UMAP on the raw embeddings (McInnes and Healy, 2018) to reduce their dimension while preserving the local and global structure of embeddings. HDBSCAN (McInnes et al., 2017) is then used to cluster the reduced embeddings.

The output of this step is a set of clusters and the probability distribution of each argument belonging to each cluster. Based on this, we discretise the probability distribution, i.e. represent each argument-cluster pair as a value, which allows us to map arguments to multiple clusters; the formulae and details can be seen in Appendix B.2. As shown in Figure 1, these clustered arguments serve as input for the Key Point Generation model.

### 3.2 Iterative Clustering (IC)

The output of KPM includes a set of arguments that are unmatched, i.e., not assigned to any cluster, represented as a cluster with the label "-1", because HDBSCAN is a soft clustering approach that does not force every single node to join a cluster (McInnes et al., 2017). In order to increase the "representativeness" of generated KPs, it is reasonable to maximise the number of arguments in each cluster. To this end, we propose an iterative clustering Algorithm 1 KPM with Iterative Clustering **Input**: Clusters C; Unclassified Arguments Arg **Parameter**: Threshold  $\lambda$ **Output**: Algorithm Result IC 1:  $IC \leftarrow C, \phi \leftarrow 0, l \leftarrow \text{len}(Arg), \omega \leftarrow \text{len}(C)$ 2: **for** *i* to *l* **do** for J to  $\omega$  do 3: 4:  $\beta \leftarrow$  compute anchor of *IC*  $\phi \leftarrow \text{compute similarity } (a_i,\beta)$ 5: if  $\phi > \lambda$  then 6:  $IC_j \leftarrow IC_j + a_i$ 7: 8: else  $IC_{\omega+1} \leftarrow a_i, C_{\omega+1} \leftarrow a_i$ 9: end if 10: update IC 11: end for 12: 13: end for 14: return IC

algorithm (formally described in Algorithm 1) to further assign these unmatched arguments according to their semantic similarity to cluster centroids. We compute the semantic similarity between each unclassified argument and the cluster centre, by calculating the vector product of embeddings and the average of clusters.

To tackle the issue of determining the cluster centers, we employ two different techniques: one is by calculating the similarity of the candidates to each sample in the cluster and then taking the average distance, while the other is by taking the centroid of each cluster as the *anchor* (Wang et al., 2021). As a filtering step, each unmatched argument is compared to the anchor. We only assign the argument to the cluster if the similarity is higher than a hyper-parameter  $\lambda$ ; otherwise we create a new cluster. Next, the clusters are updated at each iteration until all arguments have been assigned to a cluster.

## 3.3 Key Point Generation (KPG)

We model KPG as a supervised text generation problem. The input to our model is as follows: {Stance} {Topic} {List of Arguments in Cluster}<sup>2</sup>, where the order of arguments in the list is determined by TextRank (Mihalcea and Tarau, 2004). We train the model by minimising the cross-entropy loss between generated and reference key points.

<sup>&</sup>lt;sup>2</sup>For example: Positive We should abandon the use of school uniforms. School uniforms are expensive and place an unnecessary burden on the parents of students...

The reference key points are drawn from a KPM dataset, together with their matched arguments, which serve as the input to the model.

During inference, we use the list of arguments as provided by KPM as input. The generated KPs are ranked in order of relevance using TextRank (Mihalcea and Tarau, 2004). Duplicate KPs with a cosine similarity threshold above 0.95 are combined and the final list of KPs is ranked based on the size of their clusters (for example, the yellow key point with six arguments is ranked higher than the pink key point with four arguments in Figure 1). For combined KPs, we take the sum of the respective cluster sizes.

#### **3.4** Data Augmentation (DA)

Many problems lack annotated data to fully exploit supervised learning approaches. For example, the popular KPA dataset ArgKP-2021 (Bar-Haim et al., 2020a) features an average 150 arguments per topic, mapped to 5-8 KPs. We rely on data augmentation to obtain more KPM training samples. Specifically, we use DINO (Schick and Schütze, 2021) as a data augmentation framework, that leverages the generative abilities of pre-trained language models (PLMs) to generate task-specific data by using prompts. We customised the prompt for DINO to include task descriptions (i.e., "Write two claims that mean the same thing") to make the model generate a new paraphrase argument. We then used BERTScore (Zhang et al., 2020b) and BLEURT (Sellam et al., 2020) to assess the difference in quality between each generated sample and the corresponding reference, removing 25% of the lowest scoring generated arguments.

#### 3.5 Set-level KPG Evaluation

Other tasks with sets of predictions, such as information retrieval, are evaluated by means of precision and recall, where a set of predictions is compared against a set of references. Since the final output of KPG and the reference KPs are sets, it is desirable to follow a similar evaluation method. However, it is not sufficient to rely on traditional precision and recall, as these are based on direct sentence equivalence comparisons whereby predictions and references might differ in wording although they are semantically similar. Instead, we rely on *semantic similarity measures* that assign continuous similarity scores rather than equivalence comparison to identify the best match between generated and reference KPs—we call these metrics *Soft-Precision* (sP) and *Soft-Recall* (sR). More specifically, for sP, we find the reference KP with the highest similarity score for each generated KP and vice-versa for sR. We further define *Soft-*F1 (sF1) as the harmonic mean between sP and sR.

The final sP and sR scores is the average of these best matches. Formally, we compute sP (and sR analogously) as follows:

$$sP = \frac{1}{n} \times \sum_{\alpha_i \in \mathcal{A}} \max_{\beta_j \in \mathcal{B}} f(\alpha_i, \beta_j)$$
(1)

$$sR = \frac{1}{m} \times \sum_{\beta_i \in \mathcal{B}} \max_{\alpha_j \in \mathcal{A}} f(\alpha_i, \beta_j)$$
(2)

where, f computes similarities between two individual key points,  $\mathcal{A}$ ,  $\mathcal{B}$  are the set of candidates and references and  $n = |\mathcal{A}|$  and  $m = |\mathcal{B}|$ , respectively. When i iterates over each candidate, j iterates over each reference and selects the pair with the highest score as the reference for that candidate.

We have chosen state-of-the-art semantic similarity evaluation methods such as BLEURT (Sellam et al., 2020) and BARTScore (Yuan et al., 2021) as  $f_{max}$ .

#### **3.6 Implementation Details**

KPM with Iterative Clustering: We first experimented with thresholds at 0.2 intervals respectively, but the results showed little variation in downstream KPA performance on ROUGE when the threshold was less than 0.6. Therefore, we compare the influence of key point quality on ROUGE when the threshold was greater than 0.6 with 0.1 intervals. Preliminary experiments showed that cluster sizes vary in length and contain irrelevant or incorrectly assigned arguments. Following the intuition that important sentences should be considered first by the KPG model, we order the input sentences based on their *centrality* in the cluster. Specifically, we use TextRank (Mihalcea and Tarau, 2004), such that sentences receive a higher ranking if they have a high similarity score to all other sentences.

**Key Point Generation**: We choose Flan-T5 (Chung et al., 2022) as our KPG model, which is fine-tuned on more than 1000 different tasks, and it has received a lot of attention as a potential alternative of GPT-3 (Brown et al., 2020). To maintain comparability to previous work, we only keep n generated key points, where n is the number of key points in the reference.

**Data Augmentation**: We employ GPT2-XL (Radford et al., 2019) as the data augmentation model with default settings, setting the maximum output length to 40. Finally, the arguments are matched with the corresponding key points, stance and topics to create a training set of 520k instances. Example templates and the full dataset description can be found in Appendix A.

## 4 Experimental Setup

Broadly speaking, we aim to investigate the efficacy of our proposed KPM framework as well as the evaluation metrics. Specifically, we ask: (i) Does the proposed approach improve the performance of the task? (ii) Does data augmentation help with the lack of training data? (iii) Does the re-clustering of outliers by using IC improve performance on downstream tasks? (iv) Does the proposed evaluation framework correlate better with human judgments than raw ROUGE scores? To answer question (i) we compare the performance of our proposed approach to established previous approaches on the task of KPA. For questions (ii) and (iii), we perform ablation studies to measure the impact our using supervised and unsupervised KPM pipelines (S-KPM and US-KPM) as well as data augmentation (+DA) and iterative clustering (+IC). For question (iv), we conduct manual evaluation.

Baselines: We compare our approach with previous known and open-source work-Enigma (Kapadnis et al., 2021) and Graph-based Summarization (GBS) (Alshomary et al., 2021)<sup>3</sup>, selecting their best reported results as the baseline. Enigma uses an abstract summarisation approach, employing PEGASUS (Zhang et al., 2020a) as the summarisation model, to generate candidate KPs by taking a single argument and its corresponding topic as input. Finally, the top-n highest ROUGE scores with reference KPs were selected as the final result. Similar to the work of Alshomary et al. (2020), GBS constructs an undirected graph with arguments as nodes. Nodes with sufficiently high argument quality scores (Toledo et al., 2019), and node matching scores (Alshomary et al., 2021) are connected. The importance score of each argument is then calculated based on PageRank (Page et al., 1999) and ranked in descending order. Finally, only those

arguments where matching scores are below the threshold of the already selected candidates are added to the final set of key points.

Evaluation metrics: We calculate ROUGE (Lin, 2004) scores on the test set, by comparing the concatenation of all generated key points to the concatenation of the reference, averaging for all topic and stance combinations. Furthermore, in order to evaluate the quality of the generated key points invariant to the order of sentences, we also compare the performance based on the proposed set-level evaluation approach. Similar to our idea, the earth mover's distance (EMD) (Rubner et al., 2000) is a measure of the similarity between two data distributions. By combining Word Mover's Distance (WMS) (Kusner et al., 2015) and Sentence Mover's Similarity (SMS) (Clark et al., 2019), Sentence + Word Mover's Similarity (S+WMS) measures both the word distribution of a single sentence and similarity at the set level. However, an observable shortcoming is that they consider a set of sentences as a single paragraph, without splitting and using GloVe embeddings (Pennington et al., 2014) instead of fine-tuning on sentence-level similarity.

**Human Evaluation**: Taking into account the wealth of problems arising from automatically evaluating generated texts, we further verify the reliability of our obtained results,by means of human evaluation. Seven annotators were selected, all of whom are graduate students with a diploma from a University in the UK. Before starting, all annotators received task-oriented training, the specific instructions can be found in Appendix C.1. After an introduction, they had to answer a questionnaire containing 66 questions for all topics and stances in the test set. The annotators were asked to answer on a Likert scale ranging from "very good" (5) to "not good at all" (1).

The first evaluation task (HT1) investigates how well the generated summaries of clusters serve as KPs. Following Bar-Haim et al. (2021), we assessed the quality of the key points in four requirements: VALIDITY, SENTIMENT, INFORMATIVE-NESS and SINGLEASPECT. Annotators are asked to read three sets of KPs separately (reference, our best approach, previous work), assigning each of the four dimensions above a single score, and then ranking each of the three outputs the outputs from best to worst.

The second task (HT2) evaluates how well the generated set of key points summarises the corpus

<sup>&</sup>lt;sup>3</sup>Note that only key point matching is described in their published paper, but their key point generation code can be found on Github at https://github.com/manavkapadnis/ Enigma\_ArgMining

	ROUGE		E	BLEURT			ARTSco			
$\operatorname{Approach}_{\operatorname{Size}}(Setting)$	<b>R-1</b>	R-2	R-L	sP	sR	sF1	sP	sR	sF1	S+WMS
$\overline{\text{SKPM}_{11\text{B}}(DA + IC)}$	32.8	9.7	29.9	0.70	0.71	0.71	0.73	0.79	0.76	0.0416
$\mathrm{SKPM}_{3\mathrm{B}}(DA + IC)$	32.2	9.0	27.9	0.68	0.67	0.67	0.58	0.71	0.64	0.0382
$\mathrm{SKPM}_{\mathrm{Large}}(DA + IC)$	31.4	9.1	28.1	0.57	0.62	0.60	0.54	0.75	0.63	0.0276
$\mathrm{SKPM}_{\mathrm{Base}}(DA + IC)$	30.3	8.9	28.1	0.59	0.58	0.59	0.57	0.63	0.60	0.0320
$\mathrm{SKPM}_{\mathrm{Base}}(DA)$	30.7	9.1	27.6	0.58	0.58	0.58	0.53	0.66	0.59	0.0304
$\mathrm{SKPM}_{\mathrm{Base}}(IC)$	28.9	9.2	28.3	0.62	0.57	0.59	0.53	0.60	0.57	0.0332
$\mathrm{SKPM}_{\mathrm{Base}}$	24.9	6.1	24.0	0.55	0.55	0.55	0.53	0.67	0.59	0.0279
$\mathrm{USKPM}_{\mathrm{Base}}(IC)$	29.5	7.8	28.1	0.61	0.57	0.59	0.54	0.66	0.60	0.0318
$\mathrm{KMeans}_{\mathrm{Base}}$	26.5	7.3	25.5	0.59	0.56	0.57	0.53	0.69	0.60	0.0264
$\rm USKPM_{Base}$	25.2	5.7	23.2	0.59	0.53	0.56	0.52	0.63	0.57	0.0306
Enigma	20.0	4.8	18.0	0.58	0.57	0.57	0.54	0.69	0.61	0.0368
GBS (Baseline)	19.8	3.5	18.0	0.51	0.54	0.53	0.53	0.66	0.59	0.0258
GBS (Ours)	19.6	3.4	17.7	0.53	0.52	0.52	0.53	0.71	0.61	0.0250
Aspect Clustering	18.9	4.7	17.1	-	-	-	-	-	-	-

Table 1: Test set ROUGE scores and the proposed set-based evaluation metrics. Soft-Precision, Soft-Recall, and Soft-F1 are reported using BLEURT and BARTScore as  $f_{max}$ . GBS is a graph-based summarisation method and GBS (Ours) is the result when the number of references is the same as that generated. The results of Aspect Clustering are reported directly from the paper (Alshomary et al., 2021), as their code is not open source. 11*B*, 3*B*, Large and Base refer to Flan-T5-x1, Flan-T5-Large and T5-effictive-base, respectively. S+WMS stands for Sentence + Word Mover's Similarity (Clark et al., 2019).

of arguments. In previous work crowdworkers evaluated how well generated key points represent a given corpus of arguments (Friedman et al., 2021). However, they only considered REDUNDANCY and COVERAGE, as the outputs key points were extracted from a corpus, rather than generated. To adapt their experiment to the generative setting, We additionally define SIGNIFICANCE (i.e. how well a KP uniquely captures a theme) and FAITHFUL-NESS (i.e. no unfounded claims are conjectured). We refer the reader to Appendix C.2 for the full definition of all quality dimensions.

Finally, in the third evaluation task (HT3), we investigate how well automated evaluation metrics correlate with human judgement. Here, the annotators were asked to perform pair-wise comparison between two sets of generated KPs for which the difference between ROUGE scores and the soft-F1 metric was the highest.

## 5 Results and Analysis

**Proposed approach improves performance on KPA task**: Our proposed two-step method outperforms the reference implementations on the full KPA task, with improvements of up to 12%and 14% in ROUGE and Soft-F1, respectively, as shown in Table 1.

Threshold	0.6	0.7	0.8	0.9
<b>R-1</b>	25.5	27.7	28.9	29.1
R-2	6.0	5.9	6.4	7.5
R-L	24.3	25.9	27.0	27.2

Table 2: ROUGE for different threshold values on IC

Overall, each proposed improvement (+DA and +IC) contributes to achieve better scores. A robustness experiment was then performed on the best-performing approach, with 10 runs, showing that the overall performance is still up to 11% superior compared to the baseline according to ROUGE, and up to 3% superior based on the proposed evaluation approach.

It is worth noting that unsupervised KPM with IC (*US-KPM+IC*) yields increases of more then ten points in ROUGE-L and two soft-F1 (BLEURT) percent points compared to the best performing baseline, demonstrating that the proposed method outperforms previous state-of-the-art approaches even without training the clustering model and relying on data augmentation. Our human evaluation further supports these findings: in the ranking task T1, our method was ranked higher than the baselines, slightly behind human-written reference KPs.

(Stance) Topic Sup-KPM+DA		Unsup-KPM+IC
(Con) Routine child vaccina- tions should be mandatory	(1) The Routine child vaccinations should not be mandatory. (2) The parents should decide for their child. (3) The vaccine can cause harm to the child.	(1) Child vaccinations should not be mandatory because many times children cannot catch the virus. (2) Parents should have the freedom to choose what is best for their child. (3) Child vaccinations can lead to harmful side effects.
(Pro) Social media platforms should be reg- ulated by the government	(1) Social media platforms can be regulated to prevent terrorism. (2) Social media plat- forms should be regulated to prevent hate crimes. (3) Social media platforms can be regulated to prevent spreading of false news.	(1) Social media platforms should be regulated to prevent rumors/harming the economy. (2) Social media platforms should be regulated to prevent hate crimes. (3) Social media platforms should be regulated to prevent inappropriate content.

Table 3: Examples of generated KPs from proposed approach. For the sake of brevity, only the top three key points are shown.

As can be seen from Table 5, the annotators consider our work to be slightly worse (4.5) than the gold standard in terms of SENTIMENT, but comparable in performance on the other dimensions (between 4.5 and 4.7). In comparison to other work, our approach outperforms the baseline in all dimensions. This is especially significant for COVERAGE (4.6 vs 4.0) and REDUNDANCY (4.5 vs 3.2), as it suggests that our approach to KPA better captures unique themes across the corpus of arguments and effectively reduces redundancy in the KPs. It is worth noting that annotators generally preferred it when the output consisted of a few general KPs (*Ref*, S-KPM+IC+DA) rather than a higher number of specific ones (GBS). This contradicts the conclusion made by Syed et al. (2021). However, they suggested summarising long texts into a single conclusion, whereas we focused on summarising a body of short texts (i.e. arguments) in terms of multiple key points.

**Data augmentation helps**: In the ablation experiments, data augmentation in the supervised scenario shows a significant improvement (*S-KPM-DA* vs. *S-KPM*), by around 4 points on ROUGE-L and up to 3 points on proposed evaluation metrics. A possible reason for this improvement is

Methods	R-value	P-value
Rouge	0.61	0.03
Soft-F1	0.72	0.01
S+WMS	0.60	0.04

Table 4: Spearman's correlation between humanassigned scores and the metrics ROUGE, soft-F1 and EMD. The inputs used in the calculations are only those systems included in the human evaluation.

likely because the original dataset is too small for supervised models to learn task-specific representations. Employing prompt-based data augmentation leverages the pre-training of language models, by aligning the down-stream task (i.e. generating similar data) to the pre-traing task (Liu et al., 2021). As a consequence, the proposed data augmentation method can generate training data of sufficient quality to improve downstream KPM performance, even after training the DA model with only a limited amount of annotated data.

IC improves the clustering performance: For unsupervised KPM, iterative clustering (US-KPM+IC), performs significantly better than the method with no such additional processing step (US-KPM), showing an increase of 5 points in terms of ROUGE-L. The gap closes for supervised models (S-KPM), presumably due to the fact that after supervision, the KPM model produces less outliers to be further assigned with IC. Furthermore, Table 2 demonstrates the relationship between the threshold and the performance of the model. There is a strong positive correlation-increasing the threshold results in higher ROUGE scores (Spearman's  $r = 0.94, p = 2.5e^{-9}$ ). We further implemented an ablation experiment to compare the performance of K-Means and HDBSCAN in order to investigate the research question of whether the IC step may be unnecessary if a different clustering method was applied to the reduced embeddings. The results show that K-Means performs better than Unsup-KPM (ROUGE = 25.5, sF1 = 0.57vs. ROUGE = 23.2, sF1 = 0.56) but worse than Unsup-KPM+IC (ROUGE = 28.1, sF1 = 0.59). This supports our hypothesis that the arguments labelled as "-1" are meaningful. K-Means assigns them to an existing cluster which is better than discarding them completely (KPM without IC), while IC is more accurate in finding (potentially new) clusters for them. It also demonstrates that the proposed iterative distance is useful.

The proposed evaluation framework better reflects human judgement: We note several important differences between our proposed metrics and ROUGE-based evaluation. For instance, S-KPM+DA has higher ROUGE scores than Unsup-KPM+IC, while Unsup-KPM+IC performs worse than S-KPM+DA according to both Soft-F1 and human evaluation. One possible explanation is that ROUGE focusses on the overlap of *n*-grams rather than on semantic similarity, resulting in the fact that summaries that repeat words appearing in the reference, but with a lower semantic similarity overall, may receive higher scores. Table 3 exemplifies this assumption, as KPs generated by S-KPM+DA are less informative and more concise than those generated by US-KPM+IC. When directly comparing two sets of KPs produced by Sup-KPM+DA and Unsup-KPM+IC (HT3), 80% of the annotators indicated that as a whole, the US-KPM+IC outperforms S-KPM+DA. The remaining 20% consdered both to be of equal quality. In addition, we conducted supplementary experiments to investigate the difference with existing methods. Similar to our set-based method, Clark et al. (2019) evaluated texts in a continuous space using word and sentence embeddings (S+WMS). As shown in Table 1, the proposed methods are higher than the baseline by 5 points, emphasising the superiority of our approach. To further substantiate the claim that our proposed metrics better correlate with human judgement than the prevalent methodology based on ROUGE and S+WMS, we investigate Spearman's (Akoglu, 2018) correlation between human-assigned scores (averaged for all dimensions) and the metrics ROUGE ( $r_{ROUGE}$ ), soft-F1  $(r_{sF1})$  and S+WMS  $(r_{S+WMS})$ , for all evaluated models and test set topics. Table 4 demonstrates our finding that Soft-F1 is indeed a more truthful reflection of human judgment than ROUGE  $(r_{sF1} = 0.72, p = 0.01 \text{ vs. } r_{ROUGE} = 0.61, p =$ 0.03) and S+WMS ( $r_{sF1} = 0.72, p = 0.01$  vs.  $r_{S+WMS} = 0.60, p = 0.04$ ).

Human evaluation is reliable: We measured Krippendorff's  $\alpha$  (Hayes and Krippendorff, 2007) to investigate inter-annotator agreement, reporting an average of 0.61 across all test set topics and quality dimensions, implying that the results are

Approach	VL	SN	IN	SA	SG	CV	FF	RD
Reference	5.0	4.9	4.9	4.9	4.6	4.9	4.8	4.9
S-KPM+DA+IC	4.7	4.5	4.6	4.7	4.2	4.6	4.6	4.5
S-KPM+DA	4.8	4.4	3.4	3.0	3.2	4.4	3.4	2.7
US-KPM+IC	4.9	4.9	4.5	4.3	4.1	4.6	4.5	4.0
Enigma	4.6	4.2	3.0	2.5	2.7	4.0	3.0	2.2
GBS	4.7	4.3	4.7	3.5	4.0	3.9	3.7	3.2

Table 5: Performance of different approaches on each dimension in human evaluation. Each score is averaged over seven annotators on the dimension (HT1 and HT2 are on the left and right of the vertical broken line, respectively). Reported are, from left to right, VA-LIDITY, SENTIMENT, INFORMATIVENESS, SINGLEA-SPECT, SIGNIFICANCE, COVERAGE, FAITHFULNESS and REDUNDANCY

moderately reliable. The human evaluation is more reliable for SENTIMENT, SINGLEASPECT and RE-DUNDANCY with  $\alpha$  of 0.69, 0.69 and 0.74, respectively. One possible explanation is that these dimensions are dichotomous, and thus are more likely for annotators to produce definite results-for example SENTIMENT measures whether KPs have a clear stance towards the topic, while REDUNDANCY essentially asks whether KPs are duplicated. Conversely, reliability scores are lower for SIGNIFI-CANCE and FAITHFULNESS ( $\alpha = 0.53$  for both), likely because these dimensions are susceptible to annotator bias and rely on their knowledge. For example, FAITHFULNESS measures how well the KPs reflect arguments in the corpus. This requires annotators to have a good understanding of the debate topic which might be difficult to achieve in practice. Evaluation scores and agreements for all dimensions and test set topics are in Appendix C.3.

## 6 Conclusion

This paper contributes to the development of key point analysis. Firstly, we proposed a two-step abstractive summarisation framework. Compared with previous work, our approach achieves performance on par with a human without additional training samples. Secondly, we developed a new evaluation toolkit, whose effectiveness was demonstrated with human annotators, presenting a more realistic view of the generated KPs' quality than traditional automatic evaluation metrics. In future work, we will address the issue that KPs with few matching arguments are difficult to cluster, by using contrastive learning (Zhang et al., 2021) to facilitate better intra-cluster and inter-cluster distances.

## Limitations

Recruiting human subjects for annotation limits the reproducibility of human evaluation. In addition, we have only tested the performance of the proposed framework on the fixed dataset, ArgKP-2021, that we described above, and not on a wider range of data. This is because ArgKP-2021 was the only dataset available for use in this task. Finally, we did not filter the arguments in the original corpus, with the result that potentially offensive arguments may come into the framework as input and generate key points which some readers might find offensive. It is worth noting, however, that the identification of offensive language is not the aim of this work.

## **Ethics Statement**

For the present work, we used an existing anonymised dataset without any data protection issues. In addition, all annotators were systematically trained and explicitly informed that their work would be used in the study before human evaluation. The annotators' work was only taken into account if they clearly understood the task and consented to how their work will be used. In addition, we do not collect their names or personal information, only their ratings. Therefore, institutional ethical approval was not required.

### Acknowledgements

We thank the anonymous reviewers from the ARR December 2022 cycle for their valuable feedback. We would also like to acknowledge the use of the Computational Shared Facility at The University of Manchester. This work was partially funded by the European Union's Horizon 2020 research and innovation action programme, via the AI4Media Open Call #1 issued and executed under the AI4Media project (Grant Agreement no. 951911).

## References

- Yamen Ajjour, Milad Alshomary, Henning Wachsmuth, and Benno Stein. 2019. Modeling frames in argumentation. In *EMNLP/IJCNLP (1)*, pages 2922–2932. Association for Computational Linguistics.
- Haldun Akoglu. 2018. User's guide to correlation coefficients. *Turkish journal of emergency medicine*, 18(3):91–93.

- Milad Alshomary, Nick Düsterhus, and Henning Wachsmuth. 2020. Extractive snippet generation for arguments. In *SIGIR*, pages 1969–1972. ACM.
- Milad Alshomary, Timon Gurcke, Shahbaz Syed, Philipp Heinisch, Maximilian Spliethöver, Philipp Cimiano, Martin Potthast, and Henning Wachsmuth. 2021. Key point analysis via contrastive learning and extractive argument summarization. In *ArgMining@EMNLP*, pages 184–189. Association for Computational Linguistics.
- Roy Bar-Haim, Lilach Eden, Roni Friedman, Yoav Kantor, Dan Lahav, and Noam Slonim. 2020a. From arguments to key points: Towards automatic argument summarization. In *ACL*, pages 4029–4039. Association for Computational Linguistics.
- Roy Bar-Haim, Lilach Eden, Yoav Kantor, Roni Friedman, and Noam Slonim. 2021. Every bite is an experience: Key point analysis of business reviews. In *ACL/IJCNLP (1)*, pages 3376–3386. Association for Computational Linguistics.
- Roy Bar-Haim, Yoav Kantor, Lilach Eden, Roni Friedman, Dan Lahav, and Noam Slonim. 2020b. Quantitative argument summarization and beyond: Crossdomain key point analysis. In *EMNLP (1)*, pages 39–49. Association for Computational Linguistics.
- Tom B. Brown, Benjamin Mann, Nick Ryder, Melanie Subbiah, Jared Kaplan, Prafulla Dhariwal, Arvind Neelakantan, Pranav Shyam, Girish Sastry, Amanda Askell, Sandhini Agarwal, Ariel Herbert-Voss, Gretchen Krueger, Tom Henighan, Rewon Child, Aditya Ramesh, Daniel M. Ziegler, Jeffrey Wu, Clemens Winter, Christopher Hesse, Mark Chen, Eric Sigler, Mateusz Litwin, Scott Gray, Benjamin Chess, Jack Clark, Christopher Berner, Sam McCandlish, Alec Radford, Ilya Sutskever, and Dario Amodei. 2020. Language models are few-shot learners. In *NeurIPS*.
- Hyung Won Chung, Le Hou, Shayne Longpre, Barret Zoph, Yi Tay, William Fedus, Eric Li, Xuezhi Wang, Mostafa Dehghani, Siddhartha Brahma, Albert Webson, Shixiang Shane Gu, Zhuyun Dai, Mirac Suzgun, Xinyun Chen, Aakanksha Chowdhery, Sharan Narang, Gaurav Mishra, Adams Yu, Vincent Y. Zhao, Yanping Huang, Andrew M. Dai, Hongkun Yu, Slav Petrov, Ed H. Chi, Jeff Dean, Jacob Devlin, Adam Roberts, Denny Zhou, Quoc V. Le, and Jason Wei. 2022. Scaling instruction-finetuned language models. *CoRR*, abs/2210.11416.
- Elizabeth Clark, Asli Celikyilmaz, and Noah A. Smith. 2019. Sentence mover's similarity: Automatic evaluation for multi-sentence texts. In *ACL* (1), pages 2748–2760. Association for Computational Linguistics.
- Charlie Egan, Advaith Siddharthan, and Adam Z. Wyner. 2016. Summarising the points made in online political debates. In *ArgMining@ACL*. The Association for Computer Linguistics.

- Christoph F. Eick, Nidal M. Zeidat, and Zhenghong Zhao. 2004. Supervised clustering - algorithms and benefits. In *ICTAI*, pages 774–776. IEEE Computer Society.
- Roni Friedman, Lena Dankin, Yufang Hou, Ranit Aharonov, Yoav Katz, and Noam Slonim. 2021. Overview of the 2021 key point analysis shared task. In *ArgMining@EMNLP*, pages 154–164. Association for Computational Linguistics.
- Maarten Grootendorst. 2022. Bertopic: Neural topic modeling with a class-based TF-IDF procedure. *CoRR*, abs/2203.05794.
- Andrew F Hayes and Klaus Krippendorff. 2007. Answering the call for a standard reliability measure for coding data. *Communication methods and measures*, 1(1):77–89.
- Manav Nitin Kapadnis, Sohan Patnaik, Siba Smarak Panigrahi, Varun Madhavan, and Abhilash Nandy. 2021. Team enigma at argmining-emnlp 2021: Leveraging pre-trained language models for key point matching. In *ArgMining@EMNLP*, pages 200–205. Association for Computational Linguistics.
- Matt J. Kusner, Yu Sun, Nicholas I. Kolkin, and Kilian Q. Weinberger. 2015. From word embeddings to document distances. In *ICML*, volume 37 of *JMLR Workshop and Conference Proceedings*, pages 957– 966. JMLR.org.
- Chin-Yew Lin. 2004. Rouge: A package for automatic evaluation of summaries. In *Text summarization branches out*, pages 74–81.
- Pengfei Liu, Weizhe Yuan, Jinlan Fu, Zhengbao Jiang, Hiroaki Hayashi, and Graham Neubig. 2021. Pretrain, prompt, and predict: A systematic survey of prompting methods in natural language processing. *CoRR*, abs/2107.13586.
- Leland McInnes and John Healy. 2018. UMAP: uniform manifold approximation and projection for dimension reduction. *CoRR*, abs/1802.03426.
- Leland McInnes, John Healy, and Steve Astels. 2017. hdbscan: Hierarchical density based clustering. J. Open Source Softw., 2(11):205.
- Rada Mihalcea and Paul Tarau. 2004. Textrank: Bringing order into text. In *Proceedings of the 2004 conference on empirical methods in natural language processing*, pages 404–411.
- Amita Misra, Brian Ecker, and Marilyn A. Walker. 2016. Measuring the similarity of sentential arguments in dialogue. In *SIGDIAL Conference*, pages 276–287. The Association for Computer Linguistics.
- Vladimir Molchanov and Lars Linsen. 2018. Overcoming the curse of dimensionality when clustering multivariate volume data. In VISIGRAPP (3: IVAPP), pages 29–39. SciTePress.

- Lawrence Page, Sergey Brin, Rajeev Motwani, and Terry Winograd. 1999. The pagerank citation ranking: Bringing order to the web. Technical report, Stanford InfoLab.
- Divya Pandove, Shivani Goel, and Rinkle Rani. 2018. Systematic review of clustering high-dimensional and large datasets. *ACM Trans. Knowl. Discov. Data*, 12(2):16:1–16:68.
- Kishore Papineni, Salim Roukos, Todd Ward, and Wei-Jing Zhu. 2002. Bleu: a method for automatic evaluation of machine translation. In *Proceedings of the* 40th annual meeting of the Association for Computational Linguistics, pages 311–318.
- Jeffrey Pennington, Richard Socher, and Christopher D. Manning. 2014. Glove: Global vectors for word representation. In *EMNLP*, pages 1532–1543. ACL.
- Alec Radford, Jeffrey Wu, Rewon Child, David Luan, Dario Amodei, Ilya Sutskever, et al. 2019. Language models are unsupervised multitask learners. *OpenAI blog*, 1(8):9.
- Ricardo Rei, Craig Stewart, Ana C. Farinha, and Alon Lavie. 2020. COMET: A neural framework for MT evaluation. In *EMNLP* (1), pages 2685–2702. Association for Computational Linguistics.
- Nils Reimers and Iryna Gurevych. 2019. Sentence-bert: Sentence embeddings using siamese bert-networks. In *EMNLP/IJCNLP (1)*, pages 3980–3990. Association for Computational Linguistics.
- Nils Reimers, Benjamin Schiller, Tilman Beck, Johannes Daxenberger, Christian Stab, and Iryna Gurevych. 2019. Classification and clustering of arguments with contextualized word embeddings. In *ACL* (1), pages 567–578. Association for Computational Linguistics.
- Yossi Rubner, Carlo Tomasi, and Leonidas J Guibas. 2000. The earth mover's distance as a metric for image retrieval. *International journal of computer vision*, 40(2):99.
- Timo Schick and Hinrich Schütze. 2021. Generating datasets with pretrained language models. In *EMNLP* (1), pages 6943–6951. Association for Computational Linguistics.
- Thibault Sellam, Dipanjan Das, and Ankur P. Parikh. 2020. BLEURT: learning robust metrics for text generation. In *ACL*, pages 7881–7892. Association for Computational Linguistics.
- Shahbaz Syed, Roxanne El Baff, Johannes Kiesel, Khalid Al Khatib, Benno Stein, and Martin Potthast. 2020. News editorials: Towards summarizing long argumentative texts. In *COLING*, pages 5384–5396. International Committee on Computational Linguistics.

- Shahbaz Syed, Khalid Al Khatib, Milad Alshomary, Henning Wachsmuth, and Martin Potthast. 2021. Generating informative conclusions for argumentative texts. In *ACL/IJCNLP (Findings)*, volume ACL/IJCNLP 2021 of *Findings of ACL*, pages 3482– 3493. Association for Computational Linguistics.
- Assaf Toledo, Shai Gretz, Edo Cohen-Karlik, Roni Friedman, Elad Venezian, Dan Lahav, Michal Jacovi, Ranit Aharonov, and Noam Slonim. 2019. Automatic argument quality assessment - new datasets and methods. In *EMNLP/IJCNLP (1)*, pages 5624– 5634. Association for Computational Linguistics.
- Yutong Wang, Renze Lou, Kai Zhang, Mao Yan Chen, and Yujiu Yang. 2021. More: A metric learning based framework for open-domain relation extraction. In *ICASSP 2021-2021 IEEE International Conference on Acoustics, Speech and Signal Processing* (*ICASSP*), pages 7698–7702. IEEE.
- Weizhe Yuan, Graham Neubig, and Pengfei Liu. 2021. Bartscore: Evaluating generated text as text generation. In *NeurIPS*, pages 27263–27277.
- Dejiao Zhang, Feng Nan, Xiaokai Wei, Shang-Wen Li, Henghui Zhu, Kathleen R. McKeown, Ramesh Nallapati, Andrew O. Arnold, and Bing Xiang. 2021. Supporting clustering with contrastive learning. In NAACL-HLT, pages 5419–5430. Association for Computational Linguistics.
- Jingqing Zhang, Yao Zhao, Mohammad Saleh, and Peter J. Liu. 2020a. PEGASUS: pre-training with extracted gap-sentences for abstractive summarization. In *ICML*, volume 119 of *Proceedings of Machine Learning Research*, pages 11328–11339. PMLR.
- Tianyi Zhang, Varsha Kishore, Felix Wu, Kilian Q. Weinberger, and Yoav Artzi. 2020b. Bertscore: Evaluating text generation with BERT. In *ICLR*. OpenReview.net.
- Wei Zhao, Maxime Peyrard, Fei Liu, Yang Gao, Christian M. Meyer, and Steffen Eger. 2019. Moverscore: Text generation evaluating with contextualized embeddings and earth mover distance. In *EMNLP/IJCNLP (1)*, pages 563–578. Association for Computational Linguistics.

## A Data Augmentation

## A.1 Data Description

Data Set	Arg	Single Arg-KP	Multiple Arg-KP
Train(24)	5583	3778	238(2)
Dev(4)	932	604	67(0)
Test(3)	723	454	46(6)

Table 6: Data Set Statistics.

In this work, we use the dataset ArgKP-2021, which contains arguments obtained by crowdsourcing on 31 topics and key points written by experts (Friedman et al., 2021). 27k samples are present in the form of ( argument, key point, label  $\rangle$  triples, and are grouped by positive or negative stance. Labels are crowd-sourced judments of whether a post is an argument, and which arguments are represented by which key points. Table 6 shows that 5% of the arguments are matched with multiple key points and 27% of the arguments do not match any of the key points. The dataset was divided at the topic level, with the training, validation and test subsets corresponding to 24, 4 and 3 topics respectively (where the topics across the subsets do not overlap with each other). As mentioned earlier, only 0.001% of the arguments (2 out of 238 in the training set, 6 out of 46 in the test set and none in the validation set) matched more than three key points

#### A.2 Example of template

# A.3 Result of data distribution of the data augmentation dataset

Figure 3 illustrates the data distribution of the final augmented dataset, with each topic containing an average of 20,000 arguments and 7,500 arguments matched to key points.

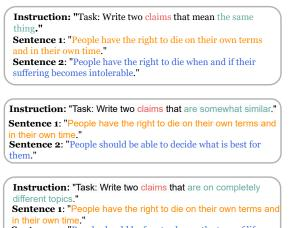
## **B** More details of the methodology

#### **B.1** Parameters for DA

We set DINO's num entries per input and label to 50 which generates 50 data for each label (0, 0.5, 1) of each input example, top p to 0.9, top k to 5 and other parameters follow the default. The DINO (Schick and Schütze, 2021) is trained on a single NVIDIA Tesla 32G V100 GPU, with each run taking up to twelve hours.

#### **B.2** Filtering mechanism for KPM

By thresholding the unclassified arguments, we take into account the second highest probability.



Sentence 2: "People should be free to choose the type of life they wish for themselves."

Figure 2: Continuation text generated by prompted learning data augmented methods with three different template descriptions. We chose to give input sentence 1 and generate only sentence 2, which helps to generate sentence similarity datasets.

		ROUGE		BLEURT				
Approach	R-1	R-2	R-L	sP	sR	sF1		
Experiment 1	30.7	9.1	28.3	0.61	0.59	0.60		
Experiment 2	31.4	9.3	29.0	0.62	0.59	0.61		
Experiment 3	29.7	9.8	27.9	0.57	0.55	0.56		
Experiment 4	30.2	9.5	28.1	0.60	0.57	0.58		
Experiment 5	31.1	8.7	28.9	0.61	0.59	0.60		
Experiment 6	27.8	7.0	26.4	0.55	0.56	0.56		
Experiment 7	31.1	8.7	29.0	0.61	0.58	0.60		
Experiment 8	30.1	9.5	28.2	0.60	0.56	0.58		
Experiment 9	30.3	8.9	28.1	0.59	0.58	0.59		
Experiment 10	31.7	8.5	29.6	0.62	0.62	0.62		
Average	$\overline{29.8\pm2}$	8.4±1.4	28.0±1.6	$0.59 \pm 0.03$	$0.58 \pm 0.04$	0.59±0.03		

Table 7: 10 times running result of our best approaches. The experiments were performed on T5-effective-base.

Formally, this procedure is described as follows:

$$\gamma = \frac{\sum_{i=1}^{n} P_{second-max}(Arg_i)}{n}$$
(3)

where  $\gamma$  is the value of the threshold,  $Arg_i \in InputText$  is an independent argument, *i* iterates over the second highest probability of each argument, and *n* is the number of arguments per stance per topic. We average the sum of the second highest probabilities as the threshold for selecting the arguments since only 0.001% of the arguments matched more than two key points, and the third highest probability was more different from the top two (Data distribution details can be seen in Appendix A.1).

#### **B.3** Experimental parameters for KPG

We train the model for a total of 15 epochs on two NVIDIA Tesla A100 80GB GPUs with and batch

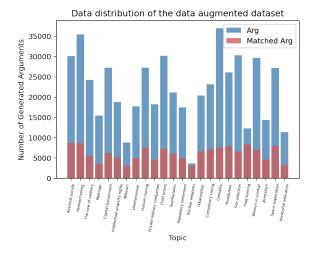


Figure 3: Data distribution of the data augmented dataset

size of 16, limiting input length to 512.

## B.4 Second set-based automatic evaluation Design

Due to their outstanding multiple task-based formulation and ability to utilize the entirety of the pre-trained model's parameters, we propose two different lines to use flexibly in different evaluation scenarios. Specifically, the first consideration is that the number of generated key points is likely to be different from the number of reference key points, presented as in evaluating them from different directions, which are already explained in the main page.

In addition, we propose an evaluation idea specifically for the scenario where the number of generated key points is the same as the number of reference key points. For n generated and reference key points find n pairs of (generated, reference) with maximum score, such that:

- Each generated and reference key point appears in some pair
- Each generated and reference key point appears only once

#### **B.5** Result of different methods

Table 8 shows the example generated KPs based on different threshold. Table 1 demonstrates the different work in sP,sR and sF1 based on BARTScore. Table 7 shows the overall performance of S-KPM+IC+DA after 10 times running.

Торіс	Stance	Threshold 0.6	Threshold 0.9
The USA is a good country to live in	Pro	(1) United States is the best country to live. (2) The United States has a lot of diversity. (3) USA is the American dream.	(1) United States offers many opportu- nities. (2) The USA has a good stan- dard of living. (3) The USA offers op- portunities for everyone to achieve the American dream.
Social media plat- forms should be reg- ulated by the gov- ernment	Con	(1) Social media platforms cannot be regulated by the government. (2) So- cial media platforms are important to freedom of expression. (3) Private com- panies should not be regulated.	<ul> <li>(1) The social media platforms should not be regulated because they are pri- vate companies.</li> <li>(2) Social media platforms should be regulated to pre- vent crimes.</li> <li>(3) Social media plat- forms should not be regulated because it would be ineffective.</li> </ul>

Table 8: Examples of key points generated from our proposed approach. For the sake of brevity, only the top three key points are shown.

## **C** Human Evaluation

## C.1 Tutorial for human evaluation

The main aim of this evaluation is to assess the quality of the argument summaries automatically generated by the language model. Unlike summaries of articles, this task is presented by a highly condensed set of sentences as a summary. Each of them is known as a key point. Following is an example:

**Topic**: We should abandon the use of school uniform

## Stance: Con

## **Original text**:

1. School uniform keeps everyone looking the same and prevents bullying.

2. Having a school uniform can reduce bullying as students who have no style or cannot afford the latest trends do not stand out.

3. School uniforms can prevent bullying due to economic background and appearance.

Key point: School uniform reduces bullying.

#### **Task description**

There are three tasks involved in this evaluation. The first task concerns how well the summary itself serves as a key point. The second task aims to determine which of the two sets of generated key points is more consistent with the way humans produce summaries. The third task evaluates how well the generated set of key points summarises the corpus of arguments.

## C.2 Dimensions of human evaluation

Annotators were asked to evaluate the gold annotated key points as ground truth, followed by an evaluation of the best performing set of generated key points. Before starting, they were given taskoriented training that explained in detail the definition of arguments, key points and topics. The following are the dimensions involved in the evaluation task.

- VALIDITY: The key point should be an understandable, well-written sentence.
- SENTIMENT: It should have a clear stance towards the debate topic (either positive or negative).
- INFORMATIVENESS: It should discuss some aspect of the debate topic and be general enough. Any key point that is too specific or only expresses sentiment cannot be considered a good candidate.
- SINGLEASPECT: It should not involve multiple aspects.
- SIGNIFICANT: Each key point should stand out and capture a main point.
- COVERAGE: A set of KPs should cover the most of semantic information in a given corpus.
- FAITHFULNESS: KPs should actually express the meaning in the corpus. No conjecture or unfounded claims arise.

• REDUNDANT: Each KP expresses a distinct aspect. In other words, there should be no overlap between the key points.

# C.3 Results of human evaluation

The following table shows the consistency between the human annotators on a different topics.

Topic	VL	SN	IN	SA	SG	CV	FF	RD
Routine-Con	0.46	0.56	0.49	0.84	0.42	0.75	0.49	0.79
Routine-Pro	0.62	0.62	0.64	0.54	0.33	0.62	0.48	0.68
Media-Con	0.45	0.84	0.64	0.58	0.40	0.67	0.43	0.54
Media-Pro	0.29	0.63	0.46	0.52	0.50	0.54	0.35	0.73
USA-Con	0.32	0.66	0.76	0.78	0.74	0.46	0.72	0.80
USA-Pro	0.25	0.82	0.77	0.70	0.80	0.60	0.72	0.85
Average	0.40	0.69	0.63	0.69	0.53	0.61	0.53	0.74

Table 9: Result of Krippendorff's Alpha on each dimension. Each score is the average score of seven annotators on the dimension (HT1 left and HT2 right). Reported are, from left to right, VALIDITY, SENTIMENT, IN-FORMATIVENESS, SINGLEASPECT, SIGNIFICANCE, COVERAGE, FAITHFULNESS and REDUNDANCY