Monte Carlo evaluation of divergent one-loop integrals without contour deformation

Roberto Pittau^{a,1}

¹Departamento de Física Teórica y del Cosmos and CAFPE, Universidad de Granada, 18071 Granada, Spain

Abstract Reference [1] introduces a method for computing numerically four-dimensional multi-loop integrals without performing an explicit analytic contour deformation around threshold singularities. In this paper, we extend such a technique to massless scalar one-loop integrals regularized in the framework of dimensional regularization.

1 Introduction

In recent years a huge effort has been devoted to the problem of the computation of loop integrals. The reason is the need of accurate theoretical predictions able to cope with the ever-increasing precision of the data collected in particle physics experiments.

Two competing strategies have appeared. On the one hand, analytic methods based on systems of differential equations, whose solution are the wanted loop integrals, have shown their ability to cope with calculations involving a moderate number of physical scales [2-4]. On the other hand, techniques have been developed to deal with the problem in a fully numerical way [5-8].

The first obvious hurdle to overcome in both cases is the presence of infrared (IR) or ultraviolet (UV) divergences, that need to be properly regularized. This is usually done by using dimensional regularization [9, 10], even if four-dimensional methods have started to be used as a viable alternative [11–18].

Regardless of the approach employed for regularizing infinities, the finite part of the calculation is plagued by the presence of the so-called threshold singularities. These are integrable singularities avoided by the $+i\epsilon$ propagator prescription. Such structures are not a problem for analytic calculations, but must be properly addressed when using numerical techniques.

In a previous paper [1], a method has been introduced, which permits an accurate fully numerical treatment of threshold singularities that can be easily implemented in Monte Carlo (MC) codes. The advantage of this technique is that, even if a non-zero ϵ must be kept, its influence on the result can be lowered close to the precision machine level, e.g. between 10^{-12} and 10^{-9} times the largest physical scale appearing in the problem.

The performance of this procedure has been studied in [1] in the case of finite multi-loop Feynman integrals, or divergent ones regularized via four-dimensional methods. In this paper we extend for the first time this approach to integrals regularized within dimensional regularization, focusing our attention on scalar integrals that provide a complete basis for any one-loop calculation in massless theories [19,20]. Higher-loop integrals will be studied elsewhere, although we envisage that the experience gathered at the one-loop level can be comfortably adapted to multi-loop environments.

The structure of the paper is as follows. In Sect. 2 we briefly review the method. Section 3 fixes our kinematics and conventions. Sections 4, 5 and 6 are devoted to the study of the massless 2-, 3- and 4-point scalar one-loop integrals, respectively.

Finally, it is important to mention that throughout the paper we distinguish between the ϵ and ε symbols. The latter parameterizes the *n*-dimensional loop integration, $n = 4 - 2\varepsilon$, while the former denotes the contour deformation around single-pole singularities. All results presented in this paper are produced with $\epsilon = 10^{-9}$.

^ae-mail: pittau@ugr.es

2 The method

In this section we briefly recall the method of [1]. Our aim is to flatten the singular behavior of a threshold singularity parameterized as

$$I = \int_{-1}^{1} dx \, \frac{F(x)}{x + i\epsilon},\tag{1}$$

where the numerator function F(x) is regular in x = 0. To achieve this we introduce a complex integration variable $z = \alpha + i\beta$ related to x by $x + i\epsilon = e^{i\pi(1-z)}$. The requirement that x remains real fixes the path in the complex z plane to be

$$\pi\beta = \ln \frac{\epsilon}{\sin[\pi(1-\alpha)]},\tag{2}$$

so that

$$x = \frac{\epsilon}{\tan[\pi(1-\alpha)]}.$$
(3)

Using now

$$dz = d\alpha \left(1 + i\frac{d\beta}{d\alpha}\right) = d\alpha \left(1 + i\frac{x}{\epsilon}\right) \tag{4}$$

gives

$$I = -\frac{i\pi}{g_{\epsilon}} \int_{\epsilon/\pi}^{1-\epsilon/\pi} d\alpha \left(1+i\frac{x}{\epsilon}\right) F(x), \quad g_{\epsilon} := 1-\frac{2\epsilon}{\pi}.$$
 (5)

Two comments are in order. Firstly, the integrand of (5) is now regular in x = 0 for arbitrarily small values of ϵ . In fact, the ϵ dependence is moved to the boundaries of the integration region, $x = \pm 1$, which are reached exactly only when $\epsilon \to 0$. However, $x = \pm 1$ are far away from the threshold singularity of (1). That explains why the algorithm survives tiny numerical values of ϵ . Secondly, if F(x) contains branch cuts in the x complex plane, the fact that x always lies on the real axis ensures that the right Riemann sheet is automatically taken when $-1 \leq x \leq 1$. Thus, compared to methods based on contour deformation, one does not have to worry about choosing a path that avoids the pole at $x = -i\epsilon$ without crossing any cut of F(x).

Equation (5) is optimal for integrating over α . To flatten the integral over β , the parameterization complementary to (4) is needed, namely

$$dz = d\beta \left(\frac{d\alpha}{d\beta} + i\right). \tag{6}$$

However, (2) implies that α is a two-valued function of β . Therefore, it is necessary to divide (5) into two parts

$$I = -\frac{i\pi}{g_{\epsilon}} \int_{\epsilon/\pi}^{1/2} d\alpha \\ \times \left[\left(1 - i\frac{y_{\alpha}}{\epsilon} \right) F(-y_{\alpha}) + \left(1 + i\frac{y_{\alpha}}{\epsilon} \right) F(y_{\alpha}) \right], \quad (7)$$

where $y_{\alpha} := \epsilon / \tan(\alpha \pi)$. Inserting (6) into (7) gives

$$I = -\frac{i\pi}{g_{\epsilon}} \int_{\beta_{-}}^{\beta_{+}} d\beta \\ \times \left[\left(\frac{\epsilon}{-y_{\beta}} + i \right) F(-y_{\beta}) - \left(\frac{\epsilon}{y_{\beta}} + i \right) F(y_{\beta}) \right], \quad (8)$$
with

with

$$y_{\beta} := e^{\pi\beta} \sqrt{1 - \left(\frac{\epsilon}{e^{\pi\beta}}\right)^2}, \ \beta_- = \frac{1}{\pi} \ln \frac{\epsilon}{\sin \epsilon}, \ \beta_+ = \frac{\ln \epsilon}{\pi},$$

that is optimized for the integration over β . In practice, equations (7) and (8) can be merged together by means of a multichannel MC approach [21], ¹ so that the complete $1/(x + i\epsilon)$ behavior of (1) is flattened.

The described algorithm is implemented in the code GLoop [22]. The present version is able to deal with integrals of the type

$$\int_{-\infty}^{\infty} \prod_{j=1}^{m} \left(\frac{d\sigma_j}{\sigma_j \pm i\epsilon} \right) F(\sigma_1, \sigma_2, \dots, \sigma_m), \tag{9}$$

with m up to 4. The numerical results presented in this paper require m = 2 at most.

3 Kinematics and loop integration

For the purposes of this work it is sufficient to consider a $p_1 + p_2 \rightarrow p_3 + p_4$ massless kinematics given by

$$p_1^{\alpha} = \frac{\sqrt{s}}{2}(1, 1, 0, 0), \qquad p_2^{\alpha} = \frac{\sqrt{s}}{2}(1, -1, 0, 0), \\ p_3^{\alpha} = \frac{\sqrt{s}}{2}(1, \cos \theta_{13}, \sin \theta_{13}, 0), \quad p_4^{\alpha} = p_1^{\alpha} + p_2^{\alpha} - p_3^{\alpha}.$$

In (10) $s = (p_1 + p_2)^2$ and θ_{13} is the scattering angle defined by the relation

$$t = (p_1 - p_3)^2 = -\frac{s}{2}(1 - \cos\theta_{13}).$$
(11)

The n-dimensional loop momentum is

$$q^{\alpha} = (q_0, |\mathbf{q}|c_{\theta}, |\mathbf{q}|s_{\theta}c_{\phi}, \ldots), \tag{12}$$

where $c_{\theta} = \cos \theta$, $s_{\theta} = \sin \theta$, $c_{\phi} = \cos \phi$, with $0 \le \theta \le \pi$ and $0 \le \phi \le 2\pi$.

Rescaling $p_{1,2,3}$ and q by \sqrt{s} produces the following dimensionless vectors

$$\pi_1^{\alpha} = \frac{1}{2}(1, 1, 0, 0), \qquad \pi_2^{\alpha} = \frac{1}{2}(1, -1, 0, 0), \\ \pi_3^{\alpha} = \frac{1}{2}(1, c_{13}, s_{13}, 0), \qquad \omega_n^{\alpha} = (\tau, \rho c_{\theta}, \rho s_{\theta} c_{\phi}, \ldots),$$
(13)

in which $\tau = q_0/\sqrt{s}$ and $\rho = |\mathbf{q}|/\sqrt{s}$. Note that $\pi_{1,2,3}^{\alpha}$ span a 3-dimensional space, so that in the one-loop integrands one can trade ω_n^{α} for its 4-dimensional projection defined as

$$\omega^{\alpha} = (\tau, \rho c_{\theta}, \rho s_{\theta} c_{\phi}, \rho s_{\theta} s_{\phi}), \text{ with } s_{\phi} = \sin \phi.$$
 (14)

In fact $\omega_n^2 = \omega^2$ and $\omega_n \cdot \pi_i = \omega \cdot \pi_i \quad \forall i = 1, 2, 3.$

¹Additional MC channels can be superimposed, if needed.

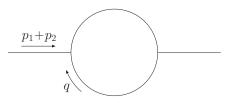


Fig. 1 The scalar 2-point one-loop function of (20).

Finally, the integration over the rescaled loop momentum can be parameterized as

$$\int d^n \omega_n = \int_n \int_{-\infty}^{\infty} d\tau, \tag{15}$$

where \int_n is the (n-1)-dimensional integration volume. In terms of ρ , θ and ϕ it reads

$$\int_{n} = \frac{2\pi^{\frac{n-3}{2}}}{\Gamma\left(\frac{n-3}{2}\right)} \times \int_{-1}^{1} dc_{\theta} \left(1 - c_{\theta}^{2}\right)^{\frac{n-4}{2}} \times \int_{-1}^{1} dc_{\phi} \left(1 - c_{\phi}^{2}\right)^{\frac{n-5}{2}} \int_{0}^{\infty} d\rho \, \rho^{n-2}.$$
(16)

If the integrand is independent of ϕ , the integration over c_{ϕ} can be carried out analytically by using

$$\int_0^\pi (\sin\phi)^m \, d\phi = \sqrt{\pi} \, \frac{\Gamma\left(\frac{m+1}{2}\right)}{\Gamma\left(\frac{m+2}{2}\right)},\tag{17}$$

that gives

$$\int_{n} = \frac{2\pi^{\frac{n-2}{2}}}{\Gamma\left(\frac{n-2}{2}\right)} \int_{-1}^{1} dc_{\theta} \left(1 - c_{\theta}^{2}\right)^{\frac{n-4}{2}} \int_{0}^{\infty} d\rho \,\rho^{n-2}.$$
 (18)

Likewise, integrating over c_{θ} produces

$$\int_{n} = \frac{2\pi^{\frac{n-1}{2}}}{\Gamma\left(\frac{n-1}{2}\right)} \int_{0}^{\infty} d\rho \,\rho^{n-2}.$$
(19)

4 The UV divergent one-loop 2-point integral

As a first illustration of our procedure we compute by MC the dimensionally regularized one-loop scalar integral of Fig. 1,

$$B(s) = \mu^{4-n} \int d^n q \frac{1}{D_0 D_1},$$
(20)

where $D_0 = q^2 + i\epsilon$ and $D_1 = (q + p_1 + p_2)^2 + i\epsilon$. Given that B(s) diverges in four dimensions, our strategy is to split it into a finite part and a UV divergent piece,

$$B(s) = B_{\rm F}(s) + B_{\rm UV}, \qquad (21)$$

in a way that the former can be computed numerically using the 4-dimensional algorithm of Sect. 2, while the latter is evaluated analytically. Rescaling loop and external momenta by \sqrt{s} gives

$$B(s) = \left(\frac{s}{\mu^2}\right)^{-\varepsilon} \mathcal{B}, \text{ where } \mathcal{B} = \int_n \int_{-\infty}^\infty d\tau \, \frac{1}{d_0 d_1}, \quad (22)$$

with $d_0 = \tau^2 - \rho^2 + i\epsilon$ and $d_1 = (\tau + 1)^2 - \rho^2 + i\epsilon$. The integrand of (22) does not depend on θ and ϕ . Hence, \int_n can be taken as in (19). We now integrate over τ by using the residue theorem. The result is

$$\mathcal{B} = \frac{i\pi}{2} \int_{n} \frac{1}{\rho} \frac{1}{\rho^{2} - 1/4 - i\epsilon}.$$
(23)

To achieve the splitting of (21), we subtract and add back an integrand with the same $\rho \to \infty$ behavior of (23). Among the various possibilities we choose $\frac{1}{\rho(\rho^2+1/4)}$. This allows us to recast $\mathcal{B} = \mathcal{B}_{\rm F} + \mathcal{B}_{\rm UV}$, in which the finite piece reads

$$\mathcal{B}_{\rm F} = 2i\pi^2 \int_0^\infty d\rho \,\rho \left[\frac{1}{\rho^2 - 1/4 - i\epsilon} - \frac{1}{\rho^2 + 1/4}\right],\quad(24)$$

while $\mathcal{B}_{\rm UV}$ is easily computed analytically,

$$\mathcal{B}_{\rm UV} = \frac{i\pi^{2-\varepsilon}}{\Gamma(1-\varepsilon)} \left(\frac{1}{\varepsilon} + 2\right) + \mathcal{O}(\varepsilon).$$
(25)

Introducing the variable $\sigma = \rho^2 - 1/4$ allows one to rewrite (24) in a form suitable to be integrated with GLoop,

$$\mathcal{B}_{\rm F} = \int_{-\infty}^{\infty} \frac{d\sigma}{\sigma - i\epsilon} F(\sigma), \quad F(\sigma) = i\pi^2 \frac{\Theta(\sigma + 1/4)}{1 + 2\sigma}, \quad (26)$$

where Θ is the Heaviside step function.

Our MC estimate with $10^7~{\rm MC}$ shots gives

$$\mathcal{B}_{\rm F}/(i\pi^2) = 3(9) \times 10^{-4} + i \, 3.1414(7),$$
 (27)

to be compared to the analytic value

$$\mathcal{B}_{\rm F}/(i\pi^2)|_{\rm Analytic} = i\,\pi.$$
 (28)

The time to produce the result of (27) on a single 2.2 GHz processor is of about 1.6 s.

Finally, the analytic continuation to s < 0 is achieved by replacing $s/\mu^2 \rightarrow s/\mu^2 + i\epsilon$ in (22) [23]. This produces

$$B(s) = \frac{i\pi^{2-\varepsilon}}{\Gamma(1-\varepsilon)} \left[\frac{1}{\varepsilon} + 2 - L - i\pi + \frac{\mathcal{B}_{\rm F}}{i\pi^2} \right] + \mathcal{O}(\varepsilon), \quad (29)$$

with $L = \ln \left(-\frac{s}{\mu^2} - i\epsilon \right)$.

Lastly, it is noteworthy to mention that from a numerical standpoint, the treatment of UV divergences is remarkably similar in terms of dimensional regularization and FDR [11–14,16]. The sole distinction lies in their action towards the subtracted UV divergent part, which is computed analytically and added back in the former approach, whereas it is discarded in FDR [1].

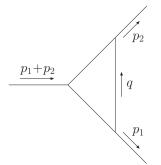


Fig. 2 The scalar 3-point one-loop function of (30).

5 The IR divergent one-loop 3-point integral

Here we study the dimensionally regularized triangle function of Fig. 2 with two massless momenta $p_{1,2}^2 = 0$ and massless denominators $D_0 = q^2 + i\epsilon$, $D_1 = (q + p_1)^2 + i\epsilon$ and $D_2 = (q - p_2)^2 + i\epsilon$,

$$C(s) = \mu^{4-n} \int d^n q \frac{1}{D_0 D_1 D_2}.$$
(30)

As in the previous section, we rescale all dimensionful quantities by \sqrt{s} . This produces

$$C(s) = \frac{1}{s} \left(\frac{s}{\mu^2}\right)^{-\varepsilon} \mathcal{C}.$$
(31)

The rescaled integral \mathcal{C} reads

$$\mathcal{C} = \int_n \int_{-\infty}^\infty d\tau \, \frac{1}{d_0 d_1 d_2},\tag{32}$$

with \int_n given in (18) and

$$d_{0} = (\tau + \rho - i\epsilon)(\tau - \rho + i\epsilon),$$

$$d_{1} = (\tau + 1/2 + R - i\epsilon)(\tau + 1/2 - R + i\epsilon),$$

$$d_{2} = (\tau - 1/2 + R - i\epsilon)(\tau - 1/2 - R + i\epsilon),$$

$$R = \sqrt{1/4 + \rho^{2} + \rho c_{\theta}}.$$
(33)

C is divergent in the soft and collinear limits, namely it develops $1/\varepsilon$ and $1/\varepsilon^2$ poles under the *n*-dimensional integration. To be able to perform the loop integration numerically, we first construct an approximation $C_{\rm IR}$ whose integrand subtracts the infrared behavior in a local fashion. Then we reinsert the result of an analytic computation of $C_{\rm IR}$. Schematically, $C = C_{\rm F} + C_{\rm IR}$, where

$$\mathcal{C}_{\rm F} = \lim_{n \to 4} \left[\mathcal{C} - \mathcal{C}_{\rm IR} \right] \tag{34}$$

is computed by MC.

Using the residue theorem to integrate over τ gives

$$\mathcal{C} = -\frac{i\pi}{2} \int_{n} \frac{1}{\rho^{2}R} \left(\frac{1}{R - 1/2 - i\epsilon} - \frac{1}{R - 1/2 + \rho - i\epsilon} - \frac{1}{R + 1/2} + \frac{1}{R + 1/2 + \rho} \right).$$
(35)

Only the first two terms of (35) are divergent when $\rho < 1/2$. An approximation sharing their IR behavior is constructed by expanding R around $\rho(1 + c_{\theta}) = 0$, that produces

$$C_{\rm IR} = i\pi \int_n \frac{\Theta(1-2\rho)}{\rho^3} \left(\frac{1}{1+c_\theta} - \frac{1}{c_\theta + 2\rho - i\epsilon}\right), \quad (36)$$

which can be easily evaluated analytically

$$\mathcal{C}_{\rm IR} = \frac{i\pi^{2-\varepsilon}}{\Gamma(1-\varepsilon)} \left(\frac{1}{\varepsilon^2} + \frac{i\pi}{\varepsilon} - \frac{2\pi^2}{3} + i\pi\ln(4) \right) + \mathcal{O}(\varepsilon).$$

The integrand of (36) can now be subtracted to (35) and the resulting integral produces the finite contribution of (34). In four dimensions (18) gives

$$\int_{4} = 4\pi \int_{0}^{\infty} d\rho \, \rho \int_{|R_{-}|}^{R_{+}} dR \, R, \tag{37}$$

with $R_{\pm} = 1/2 \pm \rho$, thus

$$\mathcal{C}_{\rm F} = -2i\pi^2 \int_0^\infty \frac{d\rho}{\rho} \int_{|R_-|}^{R_+} dR \left\{ \frac{1}{R - 1/2 - i\epsilon} - \frac{\Theta(R_-)}{R - \sqrt{R_+R_-} - i\epsilon} - \frac{\Theta(-R_-)}{R - R_-} - \frac{1}{R + 1/2} + \frac{1}{R + R_+} - \frac{\Theta(R_-)}{R + \sqrt{R_+R_-}} + \frac{\Theta(R_-)}{R + R_-} \right\}, \quad (38)$$

where the $-i\epsilon$ is kept only in denominators with threshold singularities.

Now we put (38) in a form suitable to be integrated with **GLoop**. The terms between curly brackets have denominators of the form $R + r_i$, where the $r_{1\div7}$ are independent of R. We then introduce two integration variables defined as follows

$$\sigma_1 = \rho, \ \sigma_2 = R + r_i \ \forall i = 1 \div 7, \tag{39}$$

and rewrite

$$\mathcal{C}_{\rm F} = \int_{-\infty}^{\infty} \prod_{j=1}^{2} \left(\frac{d\sigma_j}{\sigma_j - i\epsilon} \right) F_{\mathcal{C}}(\sigma_1, \sigma_2). \tag{40}$$

The numerator $F_{\mathcal{C}}(\sigma_1, \sigma_2)$ of (40) is fully expressible in terms of Heaviside functions and is given in Appendix A.

With 4×10^8 MC points our estimate is

$$C_{\rm F}/(i\pi^2) = 1.644(4) - i\,4.356(1),$$
(41)

to be compared to the analytic result

$$C_{\rm F}/(i\pi^2)|_{\rm Analytic} = \pi^2/6 - i\pi \ln(4)$$

= 1.6449 - *i* 4.3552. (42)

The time to produce 10^6 MC shots on a single 2.2 GHz processor is of about 0.32 s.

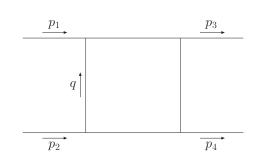


Fig. 3 The scalar 4-point one-loop function of (44).

In our computation we have assumed s > 0. The analytic continuation to s < 0 is again obtained by replacing $s \rightarrow s + i\epsilon$ in (31). Expanding in ε gives

$$C(s) = \frac{i\pi^{2-\varepsilon}}{\Gamma(1-\varepsilon)} \frac{1}{s} \left[\frac{1}{\varepsilon^2} - \frac{L}{\varepsilon} + \frac{L^2}{2} - \frac{\pi^2}{6} + i\pi \ln(4) + \frac{C_{\rm F}}{i\pi^2} \right] + \mathcal{O}(\varepsilon),$$
(43)

where $L = \ln \left(-s/\mu^2 - i\epsilon \right)$.

6 The IR divergent one-loop 4-point integral

In this section we consider the massless box diagram of Fig. 3,

$$D(s,t) = \mu^{4-n} \int d^n q \frac{1}{D_0 D_1 D_2 D_3},$$

$$D_0 = q^2 + i\epsilon, \qquad D_1 = (q+p_1)^2 + i\epsilon,$$

$$D_2 = (q-p_2)^2 + i\epsilon, \qquad D_3 = (q+p_1-p_3)^2 + i\epsilon,$$
(44)

where $p_{1,2,3,4}^2 = 0$. By rescaling all dimensionful quantities by \sqrt{s} one arrives at

$$D(s,t) = \frac{1}{s^2} \left(\frac{s}{\mu^2}\right)^{-\varepsilon} \mathcal{D}(x), \tag{45}$$

where we have defined x = -t/s, so that in the physical region one has $0 \le x \le 1$. The rescaled 4-point integral reads

$$\mathcal{D}(x) = \int_n \int_{-\infty}^\infty d\tau \, \frac{1}{d_0 d_1 d_2 d_3},\tag{46}$$

with \int_n given in (16). The denominators $d_{0,1,2}$ are as in (33). Furthermore, $d_3 = (\tau + S - i\epsilon)(\tau - S + i\epsilon)$ with $S = \sqrt{\rho^2 + U - V c_{\phi}}$ and

$$U = x(1 + 2\rho c_{\theta}), \quad V = 2\rho \sqrt{x(1-x)} \sqrt{1 - c_{\theta}^2}.$$
 (47)

As before, to compute (46) by MC, we first have to subtract a simpler function $\mathcal{D}_{IR}(x)$ with the same local IR behavior of $\mathcal{D}(x)$. We choose

$$\mathcal{D}_{\rm IR}(x) = \int_n \int_{-\infty}^\infty d\tau \left[\frac{1}{d_0 d_1 d_3} + \frac{1}{d_0 d_2 d_3} - \frac{1}{x} \frac{1}{d_0 d_1 d_2} - \frac{1}{x} \frac{1}{d_1 d_2 d_3} \right] - \frac{i\pi^2}{x} \left(\pi^2 - \ln^2(x) \right), \quad (48)$$

that can be integrated analytically by means of (42) and (43),

$$\mathcal{D}_{\rm IR}(x) = \frac{i\pi^{2-\varepsilon}}{\Gamma(1-\varepsilon)} \frac{1}{x} \left(-\frac{4}{\varepsilon^2} + \frac{2}{\varepsilon} \left(\ln x - i\pi \right) \right) + \mathcal{O}(\varepsilon).$$

The rationale behind (48) is as follows. On the one hand, it is well known that the four 3-point integrals produce the same $1/\varepsilon$ and $1/\varepsilon^2$ poles of $\mathcal{D}(x)$ [24]. On the other hand, the last term is chosen in such a way that it compensates their finite contribution. In this way

$$\mathcal{D}_{\mathrm{F}}(x) = \lim_{n \to 4} \left[\mathcal{D}(x) - \mathcal{D}_{\mathrm{IR}}(x) \right]$$
(49)

gives the finite part of $\mathcal{D}(x)$ directly.

Integrating over τ the IR finite combination of integrals appearing in (49) gives

$$\int_{4} \int_{-\infty}^{\infty} d\tau \left(\frac{1}{d_{0}d_{1}d_{2}d_{3}} - \frac{1}{d_{0}d_{1}d_{3}} - \frac{1}{d_{0}d_{2}d_{3}} \right) \\ + \frac{1}{x} \frac{1}{d_{0}d_{1}d_{2}} + \frac{1}{x} \frac{1}{d_{1}d_{2}d_{3}} \right) = \\ i\pi \int_{4} \frac{1}{\rho^{2}R} \left\{ \frac{1}{R - 1/2 - i\epsilon} \left(P\left[\frac{1}{S^{2} - \rho^{2}} \right] - \frac{1}{x} \right) \right. \\ \left. - \frac{1}{R - 1/2 + \rho - i\epsilon} \left((1 - 2\rho) P\left[\frac{1}{S^{2} - \rho^{2}} \right] - \frac{1}{x} \right) \right. \\ \left. - \frac{1}{R + 1/2} \left(P\left[\frac{1}{S^{2} - \rho^{2}} \right] - \frac{1}{x} \right) \right. \\ \left. + \frac{1}{R + 1/2 + \rho} \left((1 + 2\rho) P\left[\frac{1}{S^{2} - \rho^{2}} \right] - \frac{1}{x} \right) \right\},$$
(50)

where P denotes the Cauchy principal value,

$$\mathbf{P}\left[\frac{1}{S^2 - \rho^2}\right] = \frac{1}{2} \left(\frac{1}{S^2 - \rho^2 + i\epsilon} + \frac{1}{S^2 - \rho^2 - i\epsilon}\right).$$
(51)
To derive (50) we have sustainatively identified terms

To derive (50) we have systematically identified terms related by the interchange $\rho \leftrightarrow S$. This is possible because \int_4 is invariant under shifts and rotations of the spatial components of the vectors $\pi_{1,2,3}^{\alpha}$ and ω^{α} . The ϕ dependence is entirely contained in $S^2 - \rho^2$ and can be integrated out by using

$$\int_{-1}^{1} dc_{\phi} \left(1 - c_{\phi}^{2}\right)^{-1/2} \mathbf{P} \left[\frac{1}{S^{2} - \rho^{2}}\right] = \pi \operatorname{sgn}(\mathbf{U}) \frac{\Theta(\mathbf{U}^{2} - \mathbf{V}^{2})}{\sqrt{U^{2} - V^{2}}}.$$
(52)

Finally, inserting (52) and (50) into (49) gives

$$\mathcal{D}_{\mathrm{F}}(x) = \int_{-\infty}^{\infty} \prod_{j=1}^{2} \left(\frac{d\sigma_{j}}{\sigma_{j} - i\epsilon} \right) F_{\mathcal{D}}(\sigma_{1}, \sigma_{2}, x), \tag{53}$$

with $F_{\mathcal{D}}(\sigma_1, \sigma_2, x)$ provided in Appendix B.

Our MC estimates are presented in Table 1 and compared to the analytic result [23]

$$\mathcal{D}_{\rm F}(x)|_{\rm Analytic} = \frac{i\pi^2}{x} \left(\pi^2 + 2i\pi\ln(x)\right). \tag{54}$$

The time to generate 10^6 MC shots on a single 2.2 GHz processor is of about 0.4 s.

Table 1 Numerical estimates of $\mathcal{D}_{\rm F}(x)/(10\,i\pi^2)$ in (53) for several values of x = -t/s. The analytic result is reported in (54). Numbers obtained with 4×10^9 MC shots. MC errors between parentheses.

x	MC result	Analytic result
$ \begin{array}{c} .1\\ .2\\ .3\\ .4\\ .5\\ .6\\ .7\\ .2\\ .6\\ .7\\ .2\\ .6\\ .7\\ .2\\ .6\\ .7\\ .2\\ .2\\ .2\\ .2\\ .2\\ .2\\ .2\\ .2\\ .2\\ .2$	9.88(2) $-i$ 1.447(1) ×10 ¹ 4.92(1) $-i$ 5.055(2) 3.296(7) $-i$ 2.521(1) 2.476(6) $-i$ 1.440(1) 1.976(4) $-i$ 8.714(8) ×10 ⁻¹ 1.643(4) $-i$ 5.350(7) ×10 ⁻¹ 1.408(4) $-i$ 3.202(6) ×10 ⁻¹	9.870 $-i$ 1.447×10 ¹ 4.935 $-i$ 5.056 3.290 $-i$ 2.522 2.467 $-i$ 1.439 1.974 $-i$ 8.710×10 ⁻¹ 1.645 $-i$ 5.349×10 ⁻¹ 1.410 $-i$ 3.202×10 ⁻¹
.8 .9	$\begin{array}{l} 1.238(4) \ -i \ 1.74(1) \ \times 10^{-1} \\ 1.097(4) \ -i \ 7.5(1) \ \times 10^{-2} \end{array}$	$\begin{array}{c} 1.234 \ -i \ 1.753 \times 10^{-1} \\ 1.097 \ -i \ 7.356 \times 10^{-2} \end{array}$

7 Conclusion and outlook

Any attempts towards a numerical loop integration requires controlling threshold singularities. A possible approach is contour deformation [25], that calls for analytic knowledge of the cut structure of the integrand [26]. In [1] an alternative has been proposed and shown to be effective in the MC estimate of four-dimensional multi-loop integrals directly in Minkowski space.

In this paper we have extended this technique to massless scalar one-loop integrals regularized within dimensional regularization. Our strategy is based on a separation of the $1/\varepsilon$ and $1/\varepsilon^2$ poles before integration. The finite part, containing the threshold singularities, can then be integrated numerically in four dimensions.

We have presented numerical results obtained with the help of the code GLoop. A MC error of the order of a few per mil can usually be obtained for a modest CPU cost. As with any other numerical method, this level of precision is expected to be sufficient for phenomenological purposes when the gauge cancellations are moderate. If this is not the case, cancellations among diagrams must be enforced to occur before integration. This should be feasible because they are usually controlled by Ward identities operating at the integrand level.

Enlarging the range of applicability of our method beyond one loop requires removing UV and IR divergences by adding appropriate counterterms at the level of the integrand. Ultraviolet counterterms can be constructed by using, for instance, the same procedure that defines FDR integrals [11–14, 16]. As for the infrared behavior, a systematic approach has been developed for two-loop integrals by Anastasiou and Sterman in [27]. For all these reasons, we believe that the strategy described in this paper can extended smoothly up to two loops. A deeper exploration of this issue is planned for a future publication.

Appendix A: $F_{\mathcal{C}}(\sigma_1, \sigma_2)$

The numerator of the subtracted 3-point function of (40) reads

$$F_{\mathcal{C}}(\sigma_{1},\sigma_{2}) = -2i\pi^{2}\Theta(\sigma_{1})\Big\{\Theta(\sigma_{3})\Big|\Theta(1-\sigma_{-})\Theta(\sigma_{-}) \\ -\Theta(1+\sigma_{-})\Theta(-\sigma_{-}) - \Theta(1-\sigma_{4})\Theta(\sigma_{4}) \\ +\Theta(1+\sigma_{4})\Theta(-\sigma_{4})\Big] +\Theta(-\sigma_{3})\Big[\Theta(\sigma_{-})\Theta(\sigma_{+}) \\ -\Theta(\sigma_{-}+f)\Theta(\sigma_{+}-f) -\Theta(1+\sigma_{-})\Theta(\sigma_{+}-1) \\ +\Theta(1+\sigma_{4})\Theta(\sigma_{2}-1) -\Theta(\sigma_{-}+g)\Theta(\sigma_{+}-g) \\ +\Theta(\sigma_{5}-1)\Theta(1-\sigma_{2})\Big]\Big\},$$
(A.1)

where we have defined

$$g = \frac{1 + \sqrt{1 - 4\sigma_1^2}}{2}, \quad f = \frac{\sigma_1^2}{g}, \qquad \sigma_3 = \sigma_1 - \frac{1}{2}, \text{ (A.2)}$$

$$\sigma_4 = 2\sigma_1 - \sigma_2, \quad \sigma_5 = 2\sigma_1 + \sigma_2, \quad \sigma_\pm = \sigma_1 \pm \sigma_2.$$

Appendix B: $F_{\mathcal{D}}(\sigma_1, \sigma_2, x)$

The numerator of the subtracted 4-point function of (53) is

$$F_{\mathcal{D}}(\sigma_{1}, \sigma_{2}, x) = 4i\pi^{2}\Theta(\sigma_{1})$$

$$\times \{\Theta(\sigma_{-})\Theta(U_{1} - |\sigma_{3}|)[N_{1} - 1/x] - \Theta(\sigma_{4})\Theta(U_{2} - |\sigma_{3}|)[(1 - 2\sigma_{1})N_{2} - 1/x] - \Theta(1 + \sigma_{-})\Theta(U_{3} - |\sigma_{3}|)[N_{3} - 1/x] + \Theta(1 + \sigma_{4})\Theta(U_{4} - |\sigma_{3}|)[(1 + 2\sigma_{1})N_{4} - 1/x] \}$$

$$-i\frac{\pi^{2} - \ln^{2}(x)}{x}\Theta(1 - |\sigma_{1}|)\Theta(1 - |\sigma_{2}|), \qquad (B.3)$$

where we have used the definitions in (A.2) and

$$U_1 = \sigma_+ - \sigma_3, \quad U_2 = \sigma_2 - \sigma_3, \\ U_3 = \sigma_3 - \sigma_-, \quad U_4 = \sigma_3 - \sigma_4.$$

Furthermore

$$N_{i} = \operatorname{sgn}\left[(1+2\sigma_{1})(1-2\sigma_{1})+4U_{i}^{2}\right]\frac{\Theta(W_{i})}{\sqrt{W_{i}}}, \qquad (B.4)$$

with

$$W_{i} = \frac{x}{4} \left\{ 16xU_{i}^{2} + \prod_{\lambda_{1},\lambda_{2}=\pm} \left[1 + 2(\lambda_{1}\sigma_{1} + \lambda_{2}U_{i}) \right] \right\}.$$
(B.5)

Note that the last term of (B.3) generates the unintegrated contribution of (48).

Acknowledgements I would like to thank Bryan Webber for constructive criticism of the manuscript.

This work has been partially funded by

 $\rm MICIU/AEI/10.13039/501100011033$ and ERDF/EU (grant PID2022-139466NB-C22) and by the SRA grant PID2019-106087GB-C21 (10.13039/501100011033).

References

- R. Pittau, B. Webber, Eur. Phys. J. C 82(1), 55 (2022). DOI 10.1140/epjc/s10052-022-10008-6
- A.V. Kotikov, Phys. Lett. B 267, 123 (1991). DOI 10.1016/0370-2693(91)90536-Y. [Erratum: Phys.Lett.B 295, 409–409 (1992)]
- T. Gehrmann, E. Remiddi, Nucl. Phys. B 580, 485 (2000). DOI 10.1016/S0550-3213(00)00223-6
- J.M. Henn, Phys. Rev. Lett. **110**, 251601 (2013). DOI 10.1103/PhysRevLett.110.251601
- T. Binoth, G. Heinrich, Nucl. Phys. B 680, 375 (2004). DOI 10.1016/j.nuclphysb.2003.12.023
- I. Bierenbaum, S. Catani, P. Draggiotis, G. Rodrigo, JHEP 10, 073 (2010). DOI 10.1007/JHEP10(2010)073
- R. Runkel, Z. Szőr, J.P. Vesga, S. Weinzierl, Phys. Rev. Lett. **122**(11), 111603 (2019). DOI 10.1103/PhysRevLett.122.111603. [Erratum: Phys.Rev.Lett. 123, 059902 (2019)]
- Z. Capatti, V. Hirschi, A. Pelloni, B. Ruijl, JHEP 04, 104 (2021). DOI 10.1007/JHEP04(2021)104
- 9. C.G. Bollini, J.J. Giambiagi, Nuovo Cim. B 12, 20 (1972). DOI 10.1007/BF02895558
- G. 't Hooft, M.J.G. Veltman, Nucl. Phys. B 44, 189 (1972). DOI 10.1016/0550-3213(72)90279-9
- 11. R. Pittau, JHEP **11**, 151 (2012). DOI 10.1007/JHEP11(2012)151
- A.M. Donati, R. Pittau, JHEP 04, 167 (2013). DOI 10.1007/JHEP04(2013)167
- A.M. Donati, R. Pittau, Eur. Phys. J. C 74, 2864 (2014). DOI 10.1140/epjc/s10052-014-2864-9
- B. Page, R. Pittau, JHEP **11**, 183 (2015). DOI 10.1007/JHEP11(2015)183
- C. Gnendiger, et al., Eur. Phys. J. C 77(7), 471 (2017). DOI 10.1140/epjc/s10052-017-5023-2
- B. Page, R. Pittau, Eur. Phys. J. C 79(4), 361 (2019). DOI 10.1140/epjc/s10052-019-6865-6
- 17. W.J. Torres Bobadilla, et al., Eur. Phys. J. C
 $\bf 81(3),\,250$ (2021). DOI 10.1140/epjc/s10052-021-08996-y
- S. Ramírez-Uribe, A.E. Rentería-Olivo, D.F. Rentería-Estrada, J.J.M. de Lejarza, P.K. Dhani, L. Cieri, R.J. Hernández-Pinto, G.F.R. Sborlini, W.J. Torres Bobadilla, G. Rodrigo, arXiv: 2404.05492 (2024)
- G. Passarino, M.J.G. Veltman, Nucl. Phys. B 160, 151 (1979). DOI 10.1016/0550-3213(79)90234-7
- G. Ossola, C.G. Papadopoulos, R. Pittau, Nucl. Phys. B 763, 147 (2007). DOI 10.1016/j.nuclphysb.2006.11.012
- R. Kleiss, R. Pittau, Comput. Phys. Commun. 83, 141 (1994). DOI 10.1016/0010-4655(94)90043-4
- 22. R. Pittau, Unpublished.
- R.K. Ellis, G. Zanderighi, JHEP 02, 002 (2008). DOI 10.1088/1126-6708/2008/02/002
- 24. S. Dittmaier, Nucl. Phys. B 675, 447 (2003). DOI 10.1016/j.nuclphysb.2003.10.003
- Z. Capatti, V. Hirschi, D. Kermanschah, A. Pelloni, B. Ruijl, JHEP 04, 096 (2020). DOI 10.1007/JHEP04(2020)096
- 26. D. Kermanschah, JHEP 01, 151 (2022). DOI 10.1007/JHEP01(2022)151
- C. Anastasiou, G. Sterman, JHEP 07, 056 (2019). DOI 10.1007/JHEP07(2019)056