Learning and predicting time series by neural networks

Ansgar Freking and W olfgang K inzel Institut fur Theoretische Physik und Astrophysik, Universitat W urzburg, Am Hubland, 97074 W urzburg, Germany

Ido Kanter

M inerva Center and Departm ent of Physics, Bar-Ilan University, Ram at-Gan 52900, Israel

A rti cial neural networks which are trained on a time series are supposed to achieve two abilities: rstly to predict the series m any time steps ahead and secondly to learn the rule which has produced the series. It is shown that prediction and learning are not necessarily related to each other. C haotic sequences can be learned but not predicted while quasiperiodic sequences can be well predicted but not learned.

PACS num bers: 05.20.-y,05.45.TP,87.18.Sn

N eural networks are able to learn a rule from a set of exam ples. This paradigm has been used to construct adaptive algorithm s { nam ed arti cial neural networks { which are trained on a set of input/output patterns generated by an unknown function. A fler the training process, the network can reproduce the patterns, but is also has achieved generalization: it has obtained som e know ledge about the unknown function.

In the simplest case the unknown function is a neural network itself, the \teacher". A di erent neural network with an identical architecture, the \student", is trained on a set of examples produced by the teacher. This so called "student/teacher" scenario has been intensively studied using models and methods of statistical physics [2, 3, 4]. Recently these methods have also been applied to learning and generation of time series [5, 6, 7, 8, 9].

The main result of these theoretical investigations is that as the student network receives more information it increases its similarity to the weights of the teacher network. When the number of training examples is much larger than the number of parameters of the teacher, the student is almost identical to the teacher and the generalization error is close to zero. In this article we show that this fundamental relation between learning and generalization is violated when a neural network is trained on a time series. We present a class of networks with almost perfect prediction of the series and almost zero information about the rule. The opposite case is found, as well: A network cannot predict a time series although it is almost identical to the rule generating the series.

Hence the intuitive deduction that learning a rule leads to good generalization and good generalization indicates good know ledge about the rule is violated both ways when a neural network is trained on a time series.

We not this phenomenon already for a simple perceptron, a neural network with a single layer of synaptic weights, given by the equation o = g (w S). Here $w = (w_1; w_2; ...; w_N)$ is the vector of synaptic weights, $S = (s_{t-1}; s_{t-2}; ...; s_{t-N})$ is the input of the network (window of the time series), o is the output value and N is the size of the network. In the following we will study di erent transfer functions g(x). Such a perceptron can be used as a sequence generator (teacher with weights w^T) as well as a network being trained on a time series (student with weights w^S) [5].

The sequence is generated by a teacher network with random weights, starting from random initial conditions $(s_N; s_N \ _1; :::; s_1)$; hence it is defined by the equation

$$s_{t} = g \begin{pmatrix} 0 & 1 \\ X^{N} & w_{j}^{T} s_{t} \end{pmatrix}^{A}$$
(1)

W e de ne a tim e t₀ in such a way that the sequence is stationary for any t > t₀. Here, "stationary" m eans that the sequence lies on its attractor. The transient, which is of 0 (N) is not included in the training examples.

The training error is calculated from the absolute value of the deviation between the sequence s_t and the corresponding output o_t of the student:

$$= \lim_{T \leq 1} \frac{1}{T} \sum_{t=t_0+1}^{t_{T}+T} \dot{p}_{t} o_{t} \dot{j}$$
(2)

This is the average error of a one-step-prediction of the student on the time series. Perfect training leads to zero error , meaning that each number of the sequence is correctly reproduced: $s_t = o_t$.

The student's know ledge about the unknown parameters is measured by the overlap R between the weight vectors

of the teacher and the student:

$$R = \frac{w^{T} \quad w^{S}}{jw^{T} \quad jw^{S} \quad j}$$
(3)

If the transfer function is continuous, it is also in portant that the two vectors coincide in their length $Q^S = Q^T$ with Q = jw j.

First we discuss the Boolean perceptron, g(x) = sign(x), of size N which has generated a periodic bit sequence [5, 7]. The teacher perceptron has random weights with zero bias, and the cycle is related to one component of the power spectrum of the weights. The student network is trained using the perceptron learning rule:

$$w_{i}^{S} = \frac{1}{N} s_{t} s_{t-i} \quad \text{if } s_{t} \quad w_{j}^{S} s_{t-j} < 0;$$

$$w_{i}^{S} = 0 \text{ else:}$$
(4)

For this algorithm there exists a m athem atical theorem [2]: If the set of exam ples can be generated by some perceptron then this algorithm stops, i.e. it nds one out of possibly many solutions. Since we consider exam ples from a bit sequence generated by a perceptron, this algorithm is guaranteed to learn the sequence perfectly.

The network is trained on the cycle until the training error is zero. Hence the student network can predict the stationary sequence perfectly. It turns out that the overlap between student and teacher remains small, in fact it is zero for in nitely large networks, $N \ ! \ 1$. A lthough the network predicts the sequence perfectly, it does not gain much inform ation on the parameters of the network which has generated this sequence.

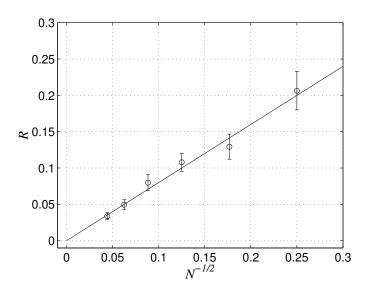


FIG.1: Final overlap R between student and teacher network after training, as a function of the size N of the network. The standard error-bars result from M = 100 individual runs. A linear t of R vs. N $^{1=2}$ supports the statem ent that R ! 0 for N ! 1.

This situation seems to be di erent in the case of a continuous perceptron. Inverting Eq. (1) for a monotonic transfer function g(x) gives N linear equations for N unknowns w_i^T . If all patterns are linearly independent then batch training, using N windows, leads to perfect learning.

A network with transfer function $g(x) = \tanh(x)$ generates a quasiperiodic time series, if the parameter is larger than a critical value $_{c}$ [6]. The form of the sequence is characterized by an attractor of dimension equal to one and analytically in the leading order it is given by

$$s_{t} = \tanh(A \cos(2 qt=N));$$
(5)

with some gain A (), which is non-zero above the bifurcation point $_{c}$. Note, that in the typical sequence there's only a contribution of one non-integer wavenum ber q, which is related to one dom inant Fourier component of the couplings w^T, see [6] for details.

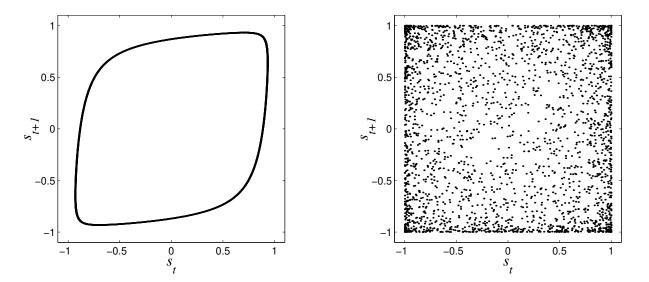


FIG.2: Return map for a quasiperiodic (left) and chaotic (right) time series used for training a perceptron as described in the text

When trying to nd the couplings w^T by inverting the set of Eq.1, it turns out that even professional computer routines often fail to perform the required matrix inversion: the patterns are almost linearly dependent. Some explanation for that can be found from Eq.5. For sm all A, the tanh in Eq.5 can be approximated by its argument and one can easily show that $s_{t+2} = s_t + 2\cos(2 \text{ q-N})s_{t+1}$. Therefore, any window of the sequence can be written as a linear combination of two basis vectors. In case we expand the tanh in Eq.5 up to the 's term, one can show that the form of s_{t+m} is given by s_{t+m} () = $\begin{bmatrix} 1 \\ k=0 \end{bmatrix} B_{2k+1} (\cos(2 \text{ q-N} (2k + 1)))$ sin (2 q-N (2k + 1))), since $\cos(x)^{2+1} = C_{2k+1} \cos((2k + 1)x)$ where C_k and B_k are constants. On one hand, as long as is less than the window size N, the inputs are linearly dependent and Eq.5 cannot be inverted. On the other hand, the power expansion of the tanh indicates that B drops exponentially with . Thus, the linear dependence of the N-dimensional inputs is lifted only by the = N + 1 term in the expansion which decreases exponentially as N increases. This is the source for the ill-conditioned problem of inverting Eq.5.

Hence, in particular for large dimensions N, batch learning does not work well for quasiperiodic time series generated by a teacher perceptron.

How does this scenario show up in an on{line training algorithm for a continuous perceptron? If a quasiperiodic sequence is learned step by step using gradient descent to update the weights, without iterating previous steps,

$$w_{i}^{S} = \frac{X^{N}}{N} (s_{t} g(h)) \quad g(h) \quad g_{i} w \text{ ith } h = w_{j}^{S} s_{t j}$$

$$(6)$$

we nd two time scales (time = number of training steps): (i) A fast one increasing the overlap between teacher and student to a value which is still far away from perfect agreement, R = 1 and $Q^S = Q^T$. During this phase, the training error goes down to nearly zero. (ii) A slow one further increasing the overlap and still decreasing the training error.

Since the second time scale is usually several orders of magnitude larger than the rst one, we could not observe R = 1 within our numerical simulations. A lthough there is a mathematical theorem on stochastic optimization which seems to guarantee convergence to zero training error (2) [10], which implies full overlap R = 1 with $Q^S = Q^T$, our on {line algorithm cannot gain much information about the teacher network, at least within practical times.

This is completely di erent for a chaotic time series generated by a corresponding teacher network with $g(x) = \sin(x)$ [9]. It turns out that learning the chaotic series works like learning random examples: A fler a number of training steps of the order of N the overlap R relaxes exponentially fast to perfect agreem ent between teacher and student, R = 1. The same behavior can be observed for the length Q^S of the student, which approaches exponentially fast to the length of the teacher.

Here are some details of the numerical calculations: Our simulations were performed with the same (random) teacher weights for the quasiperiodic and the chaotic case. Furthermore, the random initialization of the student networks were identical. The settings dier only in the choice of the transfer-functions g(x). Return maps for the two sequences are shown in Fig. 2.

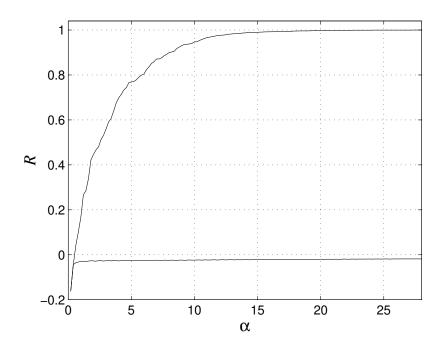


FIG. 3: 0 verlap R as a function of the fraction = t=N of training examples. The upper curve shows the learning dynamic for the chaotic case, the lower one shows the two time scales for the training on the quasiperiodic series. Both settings start with the same initial overlap (R₀ 0:16). At 0:5 the dynamics of the quasiperiodic case enters the part with slow progress.

Starting with the same initial overlap, the students were trained according to Eq. (6) until they achieved a certain training error (= 0.008). In both cases this took about 25N learning steps, the network dimension was N = 50. A fler the training process however, the students ended up with completely di erent weight vectors. In case of the chaotic sequence, the student's weights came close to the one of the teacher (R ! $1,Q^{S}$! Q^{T}). In contrast, the student of the quasiperiodic sequence did not obtain much inform ation about the teacher, and its weights rem ained nearly perpendicular to the teacher ones (R 0). The time evolution of the respective overlaps during training is shown in Fig. 3.

One important question remains: How well can the student predict the time series? In order to evaluate the training success, we have de ned a one-step-error in Eq. (2). Now we are interested in the long-term prediction of the students. Therefore, the student perceptrons have to act as sequence generators them selves, using their own output to complete the next input window. Starting from a window of the teacher's sequence, i.e. $(o_t; o_{t-1}; ::: o_{t-N+1}) = (s_t; s_{t-1}; ::: s_{t-N+1})$, the student's prediction steps ahead is given by iterating Eq. (1) up to

The prediction error () is the average absolute deviation of this value with the respective item of the teacher's sequence,

$$() = \lim_{T ! 1} \frac{1}{T} \int_{t=t_0+1}^{t_{T}+T} \dot{s}_{t+1} O_{t+1} j$$
(8)

Note, that the average is performed by changing the initial time window. Again, t_0 is used to indicate any time step of the stationary part of the sequence. To calculate () in the simulations, we have chosen T = N = 50. The result is shown in Fig. 4.

The graph shows the prediction error as a function of the time interval over which the student makes predictions. Both curves coincide in the student which is equal to the training error at which learning was stopped.

The student network which has been trained on the quasiperiodic sequence can predict it very well. The error increases linearly with the size of the interval, even predicting 25N steps ahead yields an error of less than 5% of the total possible range. On the other side, the student trained on the chaotic sequence cannot make long-term predictions. The prediction error increases exponentially with time until it is of the order of random guessing.

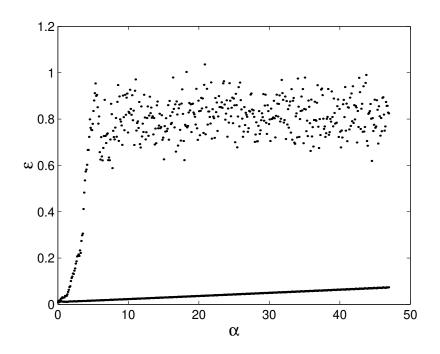


FIG.4: Prediction error as a function of time steps ahead (measured in multiples of N : = = N), for the quasiperiodic (lower) and the chaotic (upper) series.

O f course, if the student would reproduce the series perfectly, it would also predict it without errors. But since we stop our algorithm when the training error is close but not identical to zero, we achieve two di erent states: For the quasiperiodic sequence the weight vector of the student recovers the main Fourier component of the teacher which reproduces the sequences reasonably well. There remains a large space of weight vectors which can generate the same sequence. For the chaotic sequence, how ever, all the weights of the students come extrem ely close to the ones of the teacher; but due to sensitivity to model parameters, any prediction of the sequence is impossible.

All of our results stem from numerical simulations. We not that the quantitative details of our results strongly depend on the parameters of our model. Hence we did not succeed to derive quantitative results about scaling of learning times with system size N or the L juapunov exponent as a function of the fractal dimension of the chaotic time series.

In summary we obtain the following result:

(i) A network trained on a quasiperiodic sequence does not obtain much information about the teacher network which generated the sequence. But the network can predict this sequence over many (of the order of N) steps ahead.
(ii) A network trained on a chaotic sequence, how ever, obtains alm ost complete know ledge about the teacher network. But due to the chaotic nature of the sequence, this network cannot make reasonable predictions.

[1] A.W eigand and N.S.Gershenfeld: Time Series Prediction, Santa Fe, (Addison W esley, 1994)

- [3] Engel, A. and Van den Broek, C.: Statistical Mechanics of Learning, (Cambridge University Press, 2001)
- [4] M. Biehl and N. Caticha: Statistical M echanics of On-line Learning and Generalization, The H andbook of Brain Theory and N eural N etworks, ed. by M. A. Arbib (M IT Press, Berlin 2001)
- [5] E. E isonstein and I. Kanter and D. A. Kessler and W. Kinzel: Generation and Prediction of Time Series by a Neural Network, Phys. Rev. Letters 74, 6-9 (1995)
- [6] I.K anter and D.A.K essler and A.Priel and E.E isenstein: Analytical Study of T im e Series Generation by Feed-Forward Networks, Phys.Rev.Lett. 75, 2614-2617 (1995)
- [7] M. Schroder and W. Kinzel: Limit cycles of a perceptron, J. Phys. A 31, 9131-9147 (1998)
- [8] L. E in-D or and I. K anter: T im e Series Generation by Multi-layer networks, Phys. Rev. E 57, 6564 (1998)
- [9] A . Priel and I. K anter: Robust chaos generation by a perceptron, Europhys. Lett. 51, 244-250 (2000)
- [10] C.M. Bishop: Neural Networks for Pattern Recognition (Oxford University Press, New York 1995)

^[2] Hertz, J. and Krogh, A., and Palmer, R.G.: Introduction to the Theory of Neural Computation, (Addison Wesley, Redwood City, 1991)