## Exotic order in simple models of bosonic system s

O. I. Motrunich and T. Senthil

M assachusetts Institute of Technology, 77 M assachusetts Ave., C am bridge, M A 02139

(D ated: M ay 8, 2002)

We show that simple Bose H ubbard m odels with unfrustrated hopping and short range two-body repulsive interactions can support stable fractionalized phases in two and higher dimensions, and in zero magnetic eld. The simplicity of the constructed m odels advances the possibility of a controlled experimental realization and novel applications of such unconventional states.

R ecent theoretical developm ents[1, 2, 3, 4] have show n that two or three dimensional strongly correlated system s in zero magnetic eld, could display quantum phases with fractional quantum numbers. This theoretical progress, inspired mostly by the search for a theory of the hightem perature superconductors[5], is likely to play an im – portant role in our eventual understanding of the mysterious properties of several strongly interacting electronic system s. How ever, to date, no such experimental system has been unam biguously shown to display fractional quantum numbers. Further in petus for the search for experimental realizations of fractionalization comes from the possibility of using such states to construct qubits[6, 7]. The topological structure inherent in these states naturally protects the system from decoherence.

The primary goal of this paper is the identi cation and possible design of speci c condensed matter system swhich display the phenom enon of fractional quantum numbers. To that end, we study particularly sim ple models of bosons with unfrustrated hopping and short ranged two-body repulsive interactions on a twodim ensional (2D) square lattice. W e show that in particular param eter ranges, a fractionalized insulating phase exists where there are excitations whose charge is one half that of the underlying bosons. Super uid or more conventional insulating phases result in other parameter ranges. The sim plicity of our models opens up the possibility that they can be realized in arrays of quantum Josephson junctions, or possibly in ultra-cold atom ic gases. This would provide a de nite experim ental realization of a fractionalized phase which could then possibly be exploited to construct topologically protected qubits.

The fractionalized phase appears in a region of interm ediate correlations where neither the boson kinetic energy nor repulsive potential energy com pletely dom inates over the other. This lends support to the general notion that fractionalization is to be looked for in a many-body system at interm ediate correlations. For exam ple, in the interacting electron system, fractionalization possibly occurs at interm ediate values of density som ew here betw een the extrem e low density W igner crystal and the high density Ferm i liquid regimes. Sim ilarly, electronic M ott insulators that are close to the metal-insulator transition m ay be good candidates for fractionalization.

The generalization of our models to three dimensions

(3D) is of some interest. The 3D version of our boson Hubbard model has in fact two distinct fractionalized insulating phases: First, there is a fractionalized phase sim ilar to the one in 2D, with the distinct excitations being a charge-1=2 chargon and a  $\mathbb{Z}_2$  vortex (vison) line. The topological order in this phase is stable up to a nite non-zero tem perature. Experim ental realization of this phase may therefore be of interest for the quantum com puting application as a way of controlling errors due to non-zero tem perature. A nother distinct fractionalized insulator also appears in 3D . In this phase, the excitations are a gapped charge-1=2 chargon, a gapless linear dispersing \photon", and a gapped topological point defect (the \m onopole"). W en [8] has recently pointed out that stable mean eld theories may be constructed for quantum phases where a massless U (1) gauge boson (a photon) em erges in the low energy description. Our results provide an explicit and concrete model for such a phase.

Fractionalization of bosons in two dimensions: Consider bosons moving on the lattice shown in Fig. 1. A physical realization may be a Josephson junction array with superconducting islands arranged on the sites of the \bond-centered" square lattice and Josephson-coupled with each other as indicated by the links. We also stipulate repulsive interactions between the bosons (\charging energy") that favors charge neutrality not only on individual islands but also on the shaded clusters (note that neighboring clusters share one site) [9]. The corresponding H am iltonian is

$$H = W_{1} \qquad (b_{r}^{y} rr^{0} + hr;) \qquad W_{2} \qquad (v_{rr^{0}}^{y} r^{0}r^{0} + hr;) \\ + u_{b} (n_{r}^{b})^{2} + u (n_{rr^{0}})^{2} + U N_{r}^{2}; \qquad (1)$$

Here,  $b_r^y = e^{i_r}$  represent bosons (C ooper pairs) residing on the corner sites of the lattice, and  $\sum_{rr^0}^{y} = e^{i_{rr^0}}$  represent bosons on the bond-centered sites (identi ed by the bond end-points);  $n_r^b$ ,  $n_{rr^0}$  are the corresponding boson num bers,  $[r;n_r^b] = i$ , and sim ilarly for the -bosons. Throughout, we work with a num ber-phase (quantum rotor) representation of the bosons, as is particularly appropriate in the Josephson junction array realization.

The  $w_1$  term is a boson hopping (Josephson coupling) between the corner and the bond-centered sites, and

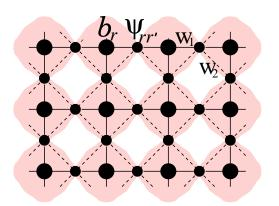


FIG. 1: Josephson junction array on a 2D bond-centered square lattice modeled by the Hamiltonian Eq. (1). Each shaded area indicates schematically cluster charging energy UN $_{\rm r}^2$ .

 $r^0$  2 r sums over all such bonds em anating from r. The  $w_2$  term is a boson hopping between the neighboring bond-centered sites as indicated with dashed lines in Fig.1. The  $u_{\rm b}$  and u term s represent on-site boson repulsion, while the U term is the cluster charging energy that favors charge neutrality in each cluster. The operator N $_{\rm r}$  associated with each cluster is de ned through

$$N_{r} = 2n_{r}^{b} + \sum_{r^{0}2r}^{X} n_{rr^{0}} :$$
 (2)

The total boson number of the system is  $N_{tot} = \frac{1}{2} P_r N_r$ . Both the b-bosons and the -bosons are assigned charge qb. Them odel has only a global U (1) charge conservation symmetry.

For large  $w_1; w_2$   $u_b; u$ ; U the system is a super uid. In the opposite limit,  $u_b; u$ ; U  $w_1; w_2$ , the system is a conventional M ott insulator with charge quantized in units of  $q_b$ . We argue below that when the charging energies U and  $u_b; u$ , are varied separately, there is an intermediate regime U  $w_1; w_2$   $u_b U; u U$ , in which the system is a stable fractionalized insulator with charge  $\frac{q_b}{2}$  excitations and charge 0 visons above a ground state with no conventional broken symmetries. A schematic phase diagram of our model is shown in Fig. 2.

The analysis in the lim it of large cluster interaction U  $w_1;w_2;u_b;u$  is similar to that in the large U lim it of the electronic Hubbard model at half-lling. If the other terms are all zero, there is a degenerate manifold of ground states speci ed by the requirement N<sub>r</sub> = 0 for each r. This ground state sector is separated by a large charge gap U from the nearest sectors. Including the  $w_1;w_2;u_b;u$  terms lifts the degeneracy in each such zeroth-order sector, and this is best described by deriving the corresponding elective Ham iltonians for small perturbing couplings.

Consider the ground state sector N  $_{r}$  = 0 for all r. An

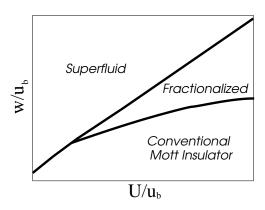


FIG. 2: Schematic phase diagram of the boson Hubbard model Eq. (1) for a particular cut  $w_1 ' w_2$  and  $u_b ' u$  through the parameter space.

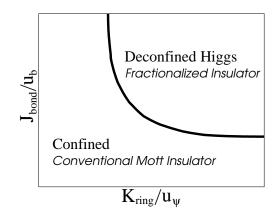


FIG.3: D iagram of the large U insulating phases of the boson m odel Eq. (1) in two dimensions. The elective H am iltonian Eq. (3) is equivalent to the (2 + 1)D compact QED gauge theory coupled to a charge 2 scalar. The M ott insulator is conventional or fractionalized depending on whether the effective gauge theory is connect or deconnect.

elem entary calculation gives

$$H_{e}^{(0)} = H_{u_{b},u} \qquad J_{ond} \qquad ( \begin{array}{c} X & h & i \\ {}_{rr^{0}} \\ \end{pmatrix}^{2} b_{r} b_{r^{0}} + h c:$$

$$K_{ring} \qquad \begin{array}{c} Y \\ 12 & 23 & 34 & 41 \\ 2 \end{array}$$

$$(3)$$

where H  $_{u_b,u}$  stands for the on-site repulsion term s as in Eq. (1),  $J_{bond} = w_1^2 = U$ , and K  $_{ring} = 2w_2^2 = U$ .

A simple change of variables shows [4] that  $H_e^{(0)}$  together with the constraint  $N_r = 0$  can be regarded as the well-studied [10] (2 + 1)D compact U (1) gauge theory coupled to a charge 2 scalar eld. In (2 + 1)D, there are two distinct phases shown in Fig. 3. For  $J_{bond}$ ;  $K_{ring} \leq u_b$ ; u, the gauge theory is \con ned", and all excitations carrying non-zero \gauge charge" are con ned. Zero gauge charge excitations carrying physical charge quantized in units of  $q_b$  of course exist with a gap of order 2U. This is the conventional M ott insulator of our boson m odel. In the opposite regime,  $J_{bond}$ ;  $K_{ring} > u_b$ ; u, the gauge theory is in the \decon ned Higgs" phase. Objects with  $N_r = 1$  at some site, i.e. physical charge  $\frac{q_b}{2}$  (chargon), have gauge charge 1, are not con ned and can propagate above a nite gap of order U. There is also a stable gapped  $Z_2$  vortex excitation (vison). The decon ned phase has a topological order[11, 12]: e.g., the ground state is two-fold degenerate on a cylinder, obtained by threading no or one vison through the hole of the cylinder.

The details of the chargon motion are determined by the elective H am iltonians that obtain in the charged sectors. Straightforward calculation shows that the presence of the chargon induces a weakening of the background on the bonds and plaquettes that are connected to it:  $J_{bond}^0 = \frac{1}{4} J_{bond}$ ,  $K_{ring}^0 = \frac{5}{8} K_{ring}$ . Of course, chargon con nem ent/decon nem ent is controlled entirely by the bulk  $J_{bond}$ ;  $K_{ring}$  vs  $u_b$ ; use terms that obtain far away from the chargon location and is as expected by looking at  $H_e^{(0)}$  only.

G round state wavefunctions and topological order: A good caricature for the ground state wavefunction of H $_{e}^{(0)}$ , Eq. (3), is obtained by \G utzw iller"-projecting a super uid state into the sector N $_{r} = 0$ 

$$ji = P_{0}j_{r} = rr^{0} = 0i = \frac{X_{0}}{fn_{r}^{b}n_{r}}jn_{rr^{0}}gi; (4)$$

where the last form is written in the boson number basis and the primed sum is over all con gurations such that  $N_r = 0$  at every site r. This is the exact ground state wavefunction when  $u_b = u = 0$  but is not norm alizable. A norm alizable wavefunction is obtained by introducing a cuto for large occupation numbers at each site as is appropriate for non-zero  $u_b$ ; u. Below we leave any such cuto procedure in plicit.

A topologically distinct ground state on a cylinder is obtained by G utzw iller-projecting a super uid state with one vortex threading the cylinder[13]:

$$j_{v}i = \frac{X}{fn_{r}^{b}m_{rr^{0}}g} (1)^{N_{col}} jfn_{r}^{b};n_{rr^{0}}gi;$$
(5)

where N<sub>col</sub> is a sum of  $n_{rr^0}$  in a given columnar \cut" of &-directed links (assuming the cylinder is defined by periodic boundary conditions along &). Due to the constraints, the parity of N<sub>col</sub> is the same for all columns so that the location of the cut is arbitrary. The projected vortex state describes one vison threading the hole of the cylinder.

The presence of topological order is established by noticing that the norm alized overlaph  $j_v i=h j i$  goes to zero as O (e <sup>cL<sub>Y</sub></sup>) with the system size[14], and that all local physical operators are the same in the two states since the column de ning N<sub>col</sub> can be deformed away from any such operator. Thus, the states with no or one

vison are indeed orthogonal to each other and degenerate in the therm odynam ic lim it.

The boson H am iltonian Eq. (1) is unfrustrated, in the sense that the hopping am plitudes are all positive. It is well-known then that the ground state wavefunction is unique and has positive am plitudes in the boson number basis. This does not contradict the topological order in the fractionalized state. The column parity ( $1^{N}_{e}$  col is conserved by the H am iltonian  $H_{e}^{(0)}$ , and the theorem applies to  $H_{e}^{(0)}$  only separately in the even and odd sectors on the cylinder. By taking the combinations j i j vi we indeed obtain positive wavefunctions that reside completely in the even or odd sectors. As far as the bare boson H am iltonian Eq. (1) is concerned, it is more appropriate to speak of the states with no or one vison.

Variations in 2D: A simple variation of the model considerably enhances the region of stability of the fractionalized phase. Consider \half-lling" for the site bosons described by the modi ed Hubbard repulsion terms

$$H_{u_{b},U} = u_{b} \qquad N_{r}^{b} \qquad \frac{1}{2} + U \qquad (N_{r} \qquad 1)^{2} : (6)$$

All other terms are unchanged. In the large U limit, the corresponding compact QED theory now has static charges 1 placed on the A and B sublattices respectively [4], and is at half-lling for the gauge charge 2 m atter eld. The fractionalized insulator now occupies a larger area and extends all the way to in nitesimily small  $J_{bond}=u_b$  for in nitely large K ring=u as shown in Fig. 4. It is also more stable for large  $J_{bond}=u_b$  due to frustration coming from the Berry phase terms in the corresponding Ising gauge theory [15].

In the modelEq. (1), chargons are bosonic excitations. However, as noted above, the background couplings are weakened in the vicinity of a chargon. It is then plau-

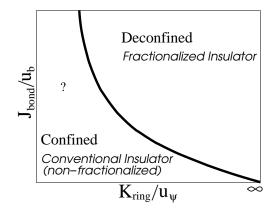


FIG.4: Large U insulating phases of the 2D boson model at half-lling, Eq. (6). The region of stability of the fractionalized phase is enhanced compared with Fig.3 at integer lling. There may be several (?) non-fractionalized insulating states with broken translational invariance; here, we focus on the fractionalized state only.

sible that the corresponding K  $_{\rm ring}^0 < 0$  in some model, in which case it is energetically favorable for a vison to bind to the chargon thus forming a fermionic excitation. This possibility is indeed realized when we modify our model slightly by allowing some frustration in hopping [14]. Thus, we obtain an explicit boson model that has an insulating phase with fermionic excitations carrying fractional charge. If this unusual insulator is doped, we would obtain a Fermi liquid, i.e., a metallic phase in a boson model, a true Bose metal.

Three dim ensions: Consider now the 3D version of our boson model on a bond-centered cubic lattice. Proceeding as before, the large U M ott insulating states are described by the e ective H am iltonian  $H_{e}^{(0)}$ , Eq. (3), which is equivalent to the (3 + 1)D version of the com pact U (1) gauge theory coupled to a charge 2 scalar. The phase diagram is shown in Fig. 5, and now has three distinct phases. The \con ned" phase is the conventional Mott insulator. The \decon ned Higgs" phase is sim ilar to the fractionalized phase in two dimensions. The distinct excitations here are gapped charge  $\frac{q_b}{2}$  chargon and neutral Z<sub>2</sub> vortex loop (vison). The vison excitation energy is proportional to the bop length, and the bops do not proliferate up to a nite tem perature. Thus, in this phase in 3D, the topological order is stable for sm all nite temperature (unlike 2D where a nite density of therm ally excited point visons destroys the topological

order at any non-zero tem perature).

F inally, the \C oulom b" phase is also fractionalized. In this phase, the low energy theory in the ground state sector is that of the pure gauge (3 + 1)D com pact QED in its C oulom b phase, and has a gapless linearly dispersing gauge boson (photon) and a gapped topological point defect (m onopole) as its distinct excitations. The charged sector has charge  $\frac{q_b}{2}$  excitations above the gap U, but these now interact via an emergent long-range C oulom b interaction. It is quite surprising that a sim ple H am iltonian like Eq. (1) can have have such unusual phase.

D iscussion: The most intriguing aspect of this paper is the simplicity of the H am iltonians that realize a variety of unconventional quantum phases, and the possibility that such system s m ay actually be made in a laboratory.

In 2D one likely realization may be a Josephson junction array. The particular Hubbard terms can in principle be achieved by controlling the electrostatics of the islands[7, 9]. Studies of the super uid-insulator transition can provide indirect information on the nature of the insulating phase. Indeed, as the super uid transition from the fractionalized phase occurs due to condensation of charge  $\frac{q_b}{2}$  chargons, the corresponding universal conductivity will be  $\frac{1}{4}$  that of the transition from the conventional insulator to the super uid. O ther possible techniques for detecting fractions of charge are discussed in Ref. 16. O f direct relevance for the implementation of topologically protected qubits is the vison trapping experiment: A 2 -vortex remains trapped in a hole in the

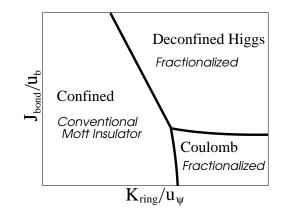


FIG.5: Sam e as in Fig.3 but in three dimensions. There is an additional fractionalized phase, the \C oulomb" phase, with the distinct excitations being a gapped charge  $\frac{q_{\rm b}}{2}$  chargon, gapless photon, and a gapped m onopole.

system even when the system is cycled from the superuid to the fractionalized insulator and back. For this to work, one needs to go to tem peratures well below the vison gap. Such ux trapping corresponds directly to the ability of the qubit to retain its state in the experimental environment. In this context, we want to note again that in 3D, unlike 2D, the topological order is not destroyed by small nite tem perature.

W e thank P.A. Lee, A.V ishwanath, and X.G.W en for useful discussions. This work was supported by the MRSEC program of the National Science Foundation under grant DMR-9808941.

- N. Read and S. Sachdev, Phys. Rev. Lett. 66, 1773 (1991); X.-G. Wen, Phys. Rev. B 44, 2664 (1991).
- [2] R.M oessner and S.L.Sondhi, Phys. Rev. Lett. 86, 1881 (2001).
- [3] L. Balents, M. P. A. Fisher, and S. M. Girvin, condmat/0110005 (unpublished).
- [4] T. Senthil and O. I. M otrunich, cond-m at/0201320.
- [5] P.W. Anderson, Science 235, 1196 (1987); S.K ivelson,
   D. S.Rokhsar, and J. Sethna, Phys. Rev. B 35, 8865 (1987); T. Senthiland M.P.A.Fisher, Phys. Rev. B 62, 7850 (2000).
- [6] A.K itaev, quant-ph/9707021.
- [7] L.B. Io e et al, Nature 415, 503 (2002).
- [8] X.-G.Wen, Phys. Rev. Lett. 88, 011602 (2002).
- [9] E lectrostatics that favors charge neutrality in each cluster can be realized, e.g., as in the \JJK " m odelofR ef. 7, with which our 2D m odel bears close resemblance.
- [10] E.Fradkin and S.H. Shenker, Phys. Rev. D 19, 3682 (1979).
- [11] X.-G.W en, Int. J.M od. Phys. B 4, 239 (1990).
- [12] T. Senthiland M. P.A. Fisher, Phys. Rev. B 63, 134521 (2001).
- [13] D.A. Ivanov and T. Senthil, cond-m at/0204043.
- [14] O.I.M otrunich and T.Senthil (unpublished).
- [15] S. Sachdev and M. Vojta, J. Phys. Soc. Jpn. 69, Supp. B, 1 (2000).
- [16] T.Senthiland M.P.A.Fisher, Phys.Rev.Lett., 86, 292 (2001); Phys.Rev.B 64, 214511 (2001).