electrom agnetic radiation is promising owing to their sm all dim ensions, good tunability, and capability of operating at frequencies up to several hundred gigahertz [1]. However, the power of radiation available from a single junction is not su cient form ost applications, which necessitates using arrays of junctions. A stack arrangem ent of long Josephson junctions (LJJs) [2] arouses interest because of possible in provem ents of the properties of LJJ oscillators in term s of im pedance m atching, output power, and integration level. The low -Tc superconductor thin Im technology allows grow th of high-quality multilayers with m any Josephson tunnel barriers (for exam ple, Nb/A HA D_x/Nb) stacks). M oreover, the discovery of an intrinsic Josephson e ect in some high-T_c superconductors such as BSCCO convincingly showed that these materials are essentially natural superlattices of LJJs form ed on the atom ic scale [3]. Recent theoretical investigations and experiments showed that the inductive coupling between adjacent junctions leads to diverse and nontrivial dynam ic behaviour patterns of such structures [4, 5, 6, 7].

One possible way to produce coherent radiation from stacks of LJJs is to form a regular Josephson vortex lattice (JVL) and move it by an external current. In order to produce maximum radiation from a stack at a given lattice velocity and external magnetic eld, a rectangular arrangem ent of vortices, when vortices in neighboring layers are located one over another, is most preferable. Such a lattice is feasible provided the corresponding solution is stable. In the present paper we show that in a two-junction stack a rectangular JVL is unstable at low velocities, and stability of such a solution can be achieved at high velocities of JVL, provided there is a large external m agnetic eld, or large enough dam ping, or small stack length. Speci cally, the above conditions m ay explain the results of num erical [4, 5, 6] and experin ental [7] investigations in which a possibility of existence of rectangular JVL in stacks of two and more LJJs is shown. Our result complements the results reported in [8] where the authors argue that a rectangular JV L is stable at high velocities in an in nite stack. The incom pleteness of this result is explained by the fact that the authors of [8] have not taken into account all possible perturbations of the solution in the form of a rectangular JV L

Let us consider the set of equations describing a sim – plest layered structure | a stack consisting of two LJJs with m agnetic coupling between the layers [2, 8, 9]:

$$Q_{x}^{2}('_{1;2} + '_{2;1}) = (Q_{t}^{2} + Q_{t})'_{1;2} + \sin'_{1;2} \quad j: \quad (1)$$

Here $'_{1,2}$, j are the Josephson phase di erence, dam ping constant, and bias current density, respectively. The m agnetic coupling parameter is denoted by . It is determ ined by the formula [2]:

=
$$(d \sinh - t + 2 \cosh - t)^{-1};$$
 (2)

The idea of using Josephson junctions as sources of where is the London penetration depth, t is the thickectrom agnetic radiation is promising owing to their ness of the superconducting layer, d is the distance beall dimensions, good tunability, and capability of op- tween two superconducting layers. We start with the ating at frequencies up to several hundred gigahertz [1]. assumption that the system is in nite in space.

To investigate a two-junction stack it is convenient to introduce new variables $' = ('_1 \quad '_2)=2$, which obey the set of equations:

$$c^2 \theta_x^2 ' = (\theta_t^2 + \theta_t)' + \sin' \cos' j;$$
 (3)

where $c_{+}^{2} = 1$, $c^{2} = (1)=(1 +)$, $j_{+} = j$, j = 0. We have renorm alized the coordinate $x_{new} = x_{old} = \frac{p}{1 + 1}$ in Eqs. (3).

The set of Eqs. (3) has a solution describing rectangular JVL.Assuming the external magnetic eld to be high we can write down the analytical expressions for this solution [10]:

$$r_{+}^{0} = h(x ut) + Im \frac{e^{ih(x ut)}}{L}; r^{0} 0;$$
 (4)

where $L = h^2 (1 u^2) + i uh$, u is the JVL velocity, h 1 is the dimensionless external magnetic eld. Velocity u and damping are related through the energy balance condition [11] which is actually the currentvoltage characteristic of the stack with the rectangular JVL:

$$j = uh + \frac{1}{2}Im \frac{1}{L}$$
: (5)

We note that the solution in the form (4) is valid only provided $jL^{-1}j$ 1. If h 1 the previous condition is satis ed at all velocities otherwise it breaks in a region near u = 1. This region corresponds to the peak in the current-voltage characteristic (5).

In order to investigate the stability of rectangular JV L we search for the solution of (3) in the form ' = $'^{0} + '$ where $'^{0}$ are given by (4) and ' are small perturbations (j' j 1). Substituting this solution into (3) and neglecting the terms nonlinear in ' we obtain:

$$c^{2} Q_{x}^{2} ' = (Q_{t}^{2} + Q_{t}) ' + \cos'_{+}^{0} ';$$
 (6)

where \cos'_{+}^{0} $\cosh(x \quad ut) + \operatorname{Re}((1 \quad \frac{2\operatorname{e}^{\operatorname{in}(x \quad ut)})=2L)$. We will refer to $'_{+}$ and ' as symmetrical and antisymmetrical perturbations, respectively. The set (6) is actually two independent equations so we can analyze them separately. Thus we have divided the problem of rectangular JVL stability into two ones | the problem s of stability with respect to symmetrical and antisymmetrical perturbations.

W e start with an analysis of the "sublum inal" (u < 1)
solution stability. The problem of a rectangular JVL stability with respect to symmetrical perturbations is sim ilar to the problem of stability of the periodical vortex chain in LJJ which was solved in [10]. Thus a "sublum inal" rectangular JVL is stable to symmetrical perturbations. To analyze the stability of (4) with respect to

antisym metrical perturbations we use Eq. (6) for ' . This equation is a relativistic invariant with c being the characteristic velocity of antisymm etrical perturbation. From (2) and the expression for c it is seen that c < 1at any stack parameters. In other words, antisymmetrical perturbations are always slow compared with the symmetrical ones. Therefore, to investigate the "sublum inal" solution stability it is necessary to distinguish between two cases: u < c and u > c.

Let us rst consider the case u < c. We perform the Lorentz transform at ion in Eq. (6) for ' :

$$= p \frac{x \quad vt}{1 \quad (v=c)^2}; \qquad = p \frac{t \quad (v=c)x}{1 \quad (v=c)^2}$$

we obtain the with velocity v = u. Introducing equation

$$c^{2} = + \frac{p}{1 (u=c)^{2}} (u + c) + cos'_{+}^{0}$$

where the parameter depends only on the coor-where = $Re(2L)^{-1}$ dinate . p After the renormalization of the coordinate h^{1} (u=c)² old = 2_{new} and time h^{P} 1 (u=c)² old = 2 new and introduction of the smallparameter = $4h^{2}$ (c² t^2) ¹ we have:

+ =
$$\frac{1}{c^2}$$
 (+)+ [$\cos 2 + \operatorname{Re} \frac{1 e^{4i}}{2L}$];

= hu =2, = h c^2 =2. We look for where the solution of (7) in the form of the Fourier integral $(;) = \frac{1}{1} \sim (;!) e^{i!} \frac{d!}{2}$. The equation for the Fourier image of (;) is

$$\sim + \sim = \frac{!^{2} + i!}{c^{2}} \sim + [\cos 2 + Re \frac{1 e^{4i}}{2L}]^{\sim}$$
:
(8)

According to the Bloch theorem, the solutions of (8) have the form \sim () = exp (iq)U_q (), where q is the quasimomentum and $U_{\alpha}()$ is the function with the period . Let us nd the eigenfrequency spectrum ! (q). At = 0 the spectrum is

$$! (! + i) = c^2 q(q i):$$
 (9)

At 60 the maximum perturbations of the spectrum are achieved near the m iddle point (q = 0) and the edges q = 0 we search for the solution of (8) in the form

~() =
$$e^{iq} [a_0 + a_2 e^{2i} + a_2 e^{2i}];$$

where a₀; a ₂ are constants. After substituting it into (8) we obtain the dispersion characteristic as the where the parameter depends only on the time . This condition for $a_{0,2}$ at which the solution of (8) is not equation turns into equal to zero:

$$(q \frac{i}{2})^2 + c^2 (! + \frac{i}{2})^2 = \frac{2}{8};$$
 (10)

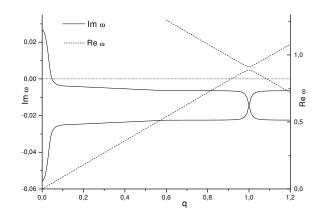


Figure 1: Eigenfrequency ! (q) spectrum as a function of quasim om entum q for antisym m etric perturbations (case u < c)

 $^{2}=4$. Near q = 1 the solution has the form

$$() = e^{i(q 1)} [a_1 e^i + a_1 e^i];$$

where a 1 are constants. Substitution of this expression into (8) gives

$$\left(\frac{!+i=2}{c} - \frac{1}{2}\right)^2 (q - \frac{i}{2})^2 = \frac{2}{16}$$
: (11)

Far from the middlepoint and the edges of the rst Brillouin zone the spectrum remains unperturbed and is given by the formula (9).

The dependencies of real and im aginary parts of eigenfrequency ! (q) are shown in Fig.1. It is seen that at small q som e roots of the dispersion equation (10) have positive in aginary parts. Thism eans that perturbations with smallqwill exponentially grow with time, i.e. the solution (4) is unstable. We see that the instability which is obvious in the case of low density chains (due to repulsion of vortices in the neighbouring layers) is not changed by stability in the case of denser chains. This result is in agreem ent with the one obtained in [8] and re ects the fact that the vortex chains in the neighbouring layers tend to shift and form the triangular JVL.

Let us now consider the case of high velocities c < u < 1. A sbefore, we perform the Lorentz transform ation (q = 1) of the rst Brillouin zone. In the vicinity of in Eq. (6) for ' but now with the velocity $v = c^2 = u$. Introducing ' we obtain the equation

$$c^{2} = + p \frac{c^{2}}{1 (c = u)^{2}} \left(\frac{c^{2}}{u} \right) + \cos' \frac{c^{2}}{0}$$

$$+ = c^{2} (+) (\cos 2 + R e^{\frac{1}{2L}} e^{\frac{4}{2}});$$
(12)

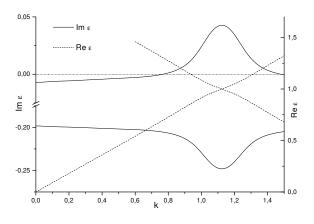


Figure 2: Quasienergy "(k) as a function of wavenum ber k for antisym metric perturbations (case c < u < 1)

$$\sim + \sim = c^{2} (k^{2} \text{ ik })^{\sim} (\cos 2 + R e^{\frac{1}{2L}} e^{4i})^{\sim}$$

(13)

The solution of (13) has the form $^{()} = \exp(i')U_{\pi}()$ where " is the quasienergy and $U_{\pi}()$ is the function with the period . Let us nd the spectrum "(k) by the scheme used above. In the vicinity of " = 0 the spectrum is

$$("+\frac{i}{2})^2 + c^2 (k - \frac{i}{2})^2 + = -\frac{2}{8};$$
 (14)

and near " = 1:

(c
$$(k \quad \frac{i}{2}) + \frac{1}{2} \quad 1)^2 \quad (" + \frac{i}{2} \quad 1)^2 = \frac{2}{16}$$
: (15)

It follows from the Eq. (15) that at certain k the roots of the dispersion equation m ay have positive in aginary part as it is shown in Fig 2. Im "(k) reaches its maximum value at $k = c^{1}$. At small (Im "(k))_{m ax} =4 =2. Therefore, the perturbation with $k = c^{1}$ depends on time like

$$(k;) \exp \left[\frac{(h^{-1} u)_{old}}{2}\right] = \exp \left[\frac{(h^{-1} u)_{old}}{2 u^2 c^2}\right]$$

It is seen from this expression that the solution (4) is either stable or unstable depending on sign of the di erence h 1 u. If hu < 1 the solution (4) is parametrically unstable. The region of k corresponding to the growing perturbations is equal to

k
$$\frac{2}{c} \frac{r}{16} \frac{2}{4}$$
: (16)

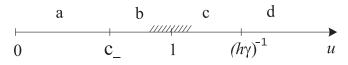


Figure 3: Stability diagram for the rectangular vortex lattice (case h < 1). Latin letters mark the regions of di erent behaviour of sm all perturbations: a { longwave instability, b { shortwave instability to antisymmetric perturbations, c { shortwave instability to both sym - metric and antisymmetric perturbations, d { stability. H atching shows the region where the solution (4) is not valid.

This parametric instability may be "suppressed" either by increasing the external magnetic eld hor by increasing the damping . We would like to emphasize that the instability appears due to the periodicity of the solution. Therefore the results obtained in [12] for the isolated vortices cannot be applied to the case of periodic vortex chains.

It remains to investigate the stability of the "superlum inal" JVL (u > 1). We start with the analysis of the stability with respect to symmetrical perturbations. Substituting the solution (4) into Eq. (6) for '₊ and applying the Lorentz transform ation

$$= \frac{x \quad vt}{1 \quad v^2}; \qquad = \frac{t \quad vx}{1 \quad v^2}$$

with $v = u^{-1}$, we obtain

$$+ \frac{p}{1 (1=u)^{2}} (\frac{1}{u}) + \cos'_{0}^{+} ; (17)$$

where '+ . In this equation the coe cient at depends only on time and is periodical. A nalyzing this equation by the method used for the case c < u < 1we arrive at the conclusion that there are shortwave perturbations which depend exponentially on time and the solution (4) may be stable or unstable depending on sign of the dierence h¹ u. The same result is obtained also for the antisymmetric perturbations in the case u > 1. The main feature of this result is that the stability condition h 1 < u m ay be achieved by increase of u. However, the alternate component of the electric eld $'_{t}$ of such a solution has the order h ^{1}u (u^{2} $1)^{1}$ and is small. Therefore, the power of radiation from the edge of the stack in this case is not su cient for applications in spite of the fact that the JVL is rectangular.

C om bining the results obtained above we build the diagram (Fig. 3) showing the regions of stability and instability in terms of the lattice velocity u. At 0 < u < c the solution (4) is unstable with respect to longwave perturbations and form ation of the triangular JVL. At $c < u < (h)^{-1}$ the solution is unstable due to the parametric resonance and the instability growth rate is

proportional to h^{-1} u. In the region near u = 1 where the condition $jL^{-1}j$ 1 breaks the solution (4) is not valid and m ore thorough investigation is required. Then, at u > (h)¹ the parametric resonance is "suppressed" and the solution becom es stable. The diagram Fig. 3 is built for the case h < 1. When h > 1 the instability region is $0 < u < (h)^{-1}$. At last, when $(h)^{-1} < c$ the instability region is 0 < u < c .

Consider now the case when the system is not in nite in space. The simplest way to change to a nite system is to set periodic boundary conditions

$$'_{1:2}(x = 1;t) = '_{1:2}(x = 0;t) + 2 N;$$

where N is the number of vortices trapped in each junction of the stack, 1 is the length of the system . The boundary conditions for perturbations are written as be- R eferences low:

$$(_{new} = hl=2;) = ' (_{new} = 0;):$$
 (18)

At u < c the conditions (18) lead to discreteness of quasimomentum q with the step 4 = hl. As the instability interval is located near q = 0, mode with q = 0will always be in this interval, i.e. it will grow with time. Hence, the periodic boundary conditions cannot provide stability of a rectangular JVL at sm all velocities. At c < u < 1 the wavenum ber k is discrete with the step 4 =hl. At large l when k > 4 =hlat least one of the possible values of k will be in the interval of instability (16), therefore, the solution will be unstable at $h^{1} > u$. The necessary condition of stability is

$$1 > hc (c^2 u^2):$$

This means that to provide a rectangular JVL stability at c < u < 1 it is necessary to decrease the system length 1 so that no permitted value of k is in the interval (16). At $1 < u < (h)^{-1}$ the situation is more complicated because the instability intervals in k have di erent widths and are di erently located for sym m etrical and antisymm etrical perturbations. But it is clear that the decrease of 1 lowers the number of permitted k in the instability intervals and m ay lead to stability.

Let us sum m arize the obtained results. At low velocities a rectangular JVL in an in nite two-junction stack is unstable with respect to perturbations with scales much larger than the lattice period. The physical meaning of this is that the vortex chains in the rst and second junctions tend to shift with respect to each other to com pose a triangular JV L. This is in agreem ent with the result of [8]. At high but "sublum inal" velocities the lattice may be unstable with respect to perturbations with scales com parable to the period of the JVL. The grow th rate of this param etric instability is determ ined by the dierence h 1 u and, therefore, the instability may be "suppressed" by high enough external magnetic eld, or by the dam ping in the system, or by the increase of the

lattice velocity. The existence of this instability com plements the results obtained in [8] where the authors did not take into account the short-wave perturbations. In the present paper we also show that the stability of rectangular JVL at low damping is possible in a nite two-junction stack. Thus we argue that the form ation of a rectangular JV L which is reported in [4, 5, 6, 7] is associated eitherwith the niteness of the system or with the suppression of the instability by three ways mentioned above.

This work was supported by the Russian Foundation for Fundamental Research (Grant No. 00-02-16528). The authors are grateful to N.G ress for assistance in the preparation of the English version of the manuscript.

- [1] A. Barone and G. Paterno, "Physics and Applications of the Josephson E ect", 1982.
- [2] S. Sakai, P. Bodin, and N.F. Pedersen, J. Appl. Phys.73,2411 (1993).
- [3] R. Kleiner, F. Steinmeyer, G. Kunkel, and P. Muller, Phys. Rev. Lett. 68, 2394, (1992); R. Kleiner and P. Muller, Phys. Rev B 49, 1327, (1994).
- [4] A. Petraglia, A.V. Ustinov, N.F. Pedersen, and S. Sakai, J. Appl. Phys. 77, 1171 (1995).
- [5] M. Machida, T. Koyama, A. Tanaka, and M. Tachiki, Physica C 330, 85, (2000).
- [6] A.V. Ustinov and S. Sakai, Appl. Phys. Lett. 73, 686 (1998).
- [7] S.V. Shitov, A.V. Ustinov, N. Iosad, and H.Kohlstedt, J.Appl. Phys. 80, 7134 (1996).
- [8] A.F. Volkov and V.A. Glen, J. Phys.: Condens. Matter 10, L563, (1998); A E. Koshelev and IS. A ranson, Phys. Rev. Lett. 85, 3938, (2000); SN. Artem enko and S.V. Rem izov, Physica C 362, 200 (2001).
- [9] L.N.Bulaevskii, M.Zamora, D.Baeriswyl, H.Beck, and J.R. Clem, Phys. Rev B 50, 12831, (1994).
- [10] P.Lebwohland M J.Stephen, Phys. Rev. 163, 376 (1967).
- [11] D W .M cLaughlin and A C. Scott, Phys. Rev A 18, 1652 (1978).
- [12] N. Grnbech-Jensen et al, Phys. Rev. B 48, R16160, ibid 50, 6352.