## Rigorous decimation-based construction of ground pure states for spin glass models on random lattices.

S. Cocco<sup>1</sup>, O. Dubois<sup>2</sup>, J. Mandler<sup>2</sup> and R. Monasson <sup>3,4</sup>

<sup>1</sup> CNRS-Laboratoire de Dynamique des Fluides Complexes, 3 rue de l'Université, 67000 Strasbourg, France; <sup>2</sup> CNRS-Laboratoire d'Informatique de Paris 6, 4 place Jussieu, 75005 Paris, France;

- <sup>3</sup> CNRS-Laboratoire de Physique Théorique de l'ENS, 24 rue Lhomond, 75005 Paris, France;
- <sup>4</sup> CNRS-Laboratoire de Physique Théorique, 3 rue de l'Université, 67000 Strasbourg, France.
  (March 22, 2022)

A constructive scheme for determining pure states (clusters) at very low temperature in the 3-spins glass model on a random lattice is provided, in full agreement with Parisi's one step replica symmetry breaking (RSB) scheme. Proof is based on the analysis of an exact decimation procedure. When the number c of couplings per spin is smaller than some critical value  $c_d$ , all spins are eliminated at the end of decimation (RS phase). In the range  $c_d < c < c_s$ , a reduced Hamiltonian is left; each ground state (GS) of the latter is a "seed" from which a cluster of GS of the original Hamiltonian can be reconstructed. Above  $c_s$ , GS are frustrated with an energy per spin larger than -c. The number of GS in each cluster, the number of clusters, the distances between GS are calculated and correspond to RSB predictions.

Parisi's replica symmetry breaking (RSB) theory and its physical interpretation have turned out to be very fruitful for the investigation of disordered systems over the last twenty years [1]. Unfortunately, the mathematical basis for RSB is rather weak. Rigorous studies confirming RSB predictions have been limited to few mean-field models so far [2]. One of the most striking assumptions in RSB theory, the existence of numerous pure states, or clusters, in phase space on which Gibbs measure becomes concentrated at low temperature is still not fully understood even at the mean field level despite recent progresses [2], not to speak about its applicability to finite dimensional systems.

In this Letter, we present a rigorous study of a spin glass model which allows us to identify explicitly pure states for a given sample. Our analysis consists in decimating well chosen spins appearing in the original Hamiltonian H. When decimation stops, two cases may occur depending on the value of control parameters. If no spin is left, the partition function is entirely known, as well as the properties of H; this situation corresponds to the existence of a single pure state and replica symmetry (RS). Otherwise, some reduced Hamiltonian H' involving a subset S' of the original set of spins S has to be treated. The ground states (GS) of H' can be interpreted as seeds for the (low temperature) pure states of H. More precisely, all GS in a pure state of H can be reconstructed when backtracking the original decimation procedure from the seed of this cluster. Analysis of the statistical properties of seeds in the S' space, and of the reconstruction process provides a full characterization of the structure of GS in the S space.

The model we consider is the so-called 3-spins Ising spin glass. M triplets of distinct integers  $i_m < j_m < k_m$  are randomly chosen in the range 1, ..., N; plaquette m, formed by the attached spins, is associated a coupling  $J_m$  equal to  $\pm 1$  with equal probabilities. The Hamiltonian

$$H = -\sum_{m=1}^{M} J_m S_{i_m} S_{j_m} S_{k_m} . (1)$$

equals -M plus twice the number of frustrated plaquettes. We shall use c to denote the number of plaquettes per spin, M/N. The thermodynamical properties of model (1) were first investigated when all spins interact together i.e. in the limit of large ratios c [3,4]. Three phases were found. When the temperature T is larger than  $T_d(c) \sim 0.68\sqrt{c}$ , the system is paramagnetic (RS phase) [4]. At low temperatures  $T < T_s(c) \sim 0.65\sqrt{c}$  [3], the system is trapped in one of the few existing glassy pure states. In the intermediate range  $T_s < T < T_d$ , there exist an exponential number of glassy pure states, separated by infinite barriers [4]. The onset of ergodicity breaking at  $T_d$ , well above the equilibrium transition taking place at  $T_s$ , has made Hamiltonian (1) a sensible mean field model of structural glass, and led to intense investigations of its out-of-equilibrium dynamical properties [4,5].

As the ratio c of plaquettes (interactions) per spin decreases, so do the temperatures  $T_d$  and  $T_s$ . The ratios  $c_d \simeq 0.818$  and  $c_s \simeq 0.918$  at which they respectively vanish were recently calculated in the framework of one step RSB theory [6], with the following zero temperature picture [7]. For  $c < c_s$  (respectively  $c > c_s$ ), the ground state (GS) of Hamiltonian (1) are unfrustrated (resp. frustrated) with an energy per spin equal to (resp. larger than) -c. In the unfrustrated phase, the number of GS scales as  $2^{Ns}$  where the zero temperature entropy simply equals s = 1 - c (base 2 logarithm) (Fig. 1). With high probability, two GS differ by a number of spins equal to Nd with d = 1/2. The spatial organization of GS in the space of configurations S (N-dimensional hypercube) undergoes a

drastic change at  $c_d$  (Fig. 1), reminiscent of the ergodicity breaking taking place at  $T_d(c)$ . The set of GS breaks into a large number,  $2^{Ns_0}$ , of clusters, each containing an exponential number,  $2^{Ns_1}$ , of GS. Two GS belonging to different clusters lie apart at a Hamming distance  $d_0 = d = 1/2$  while, inside a cluster, the distance is smaller, and equal to  $d_1 = (1-b)/2$ . b, the largest root of

$$b = 1 - e^{-3cb^2} \quad , \tag{2}$$

measures the size of the cluster backbone, *i.e.* the fraction of spins common to all GS in a cluster. The entropies of clusters,  $s_0 = b - 3cb^2 + 2cb^3$ , and GS in a cluster,  $s_1 = s - s_0$ , have been computed within the RSB framework [6]. The corresponding curves are shown on Fig. 1. At  $c_d$ , the total entropy s is analytic in c, while the order parameter b, the entropies  $s_0$ ,  $s_1$  undergo discontinuous (first order) jumps e.g. from  $b_d^- = 0$  to  $b_d^+ \simeq 0.71$ .

We now sketch how the above results may found back rigorously. Full proofs will be given in an extended publication in a mathematical journal. The techniques used are borrowed from probability theory, and the analysis of algorithms. Their use was suggested from the close relationship between Hamiltonian (1) and the random 3-XORSAT optimization problem [6,8,9]. Let us call  $\ell$ -spin a spin which appears in  $\ell$  distinct plaquettes in (1). Plaquettes containing at least a 1-spin are never frustrated. Our decimation procedure consists in a recursive elimination of these plaquettes and attached 1-spins (Fig. 2), until no 1-spin is left [10]. We define the numbers  $N_{\ell}(T)$  of  $\ell$ -spins after T steps of the decimation algorithm, *i.e.* once T plaquettes have been removed, and their set  $\mathcal{N}(T) = \{N_{\ell}(T), \ell \geq 0\}$ . The variations of the  $N_{\ell}$ s during the  $(T+1)^{th}$  step of the algorithm are stochastic variables due to the randomness in (1) and the choice of the 1-spin to be removed, with conditional expectations with respect to  $\mathcal{N}(T)$  given by

$$\mathbf{E}[N_{\ell}(T+1) - N_{\ell}(T)|\mathcal{N}(T)] = 2\,p_{\ell+1}(T) - 2\,p_{\ell}(T) + \delta_{\ell,0} - \delta_{\ell,1} \quad , \tag{3}$$

where  $\delta$  denotes the Kronecker function. When a plaquette is removed, a 1-spin disappears  $(-\delta_{\ell,1}$  term in (3)) to become a 0-spin  $(\delta_{\ell,0})$ . The plaquette contains two other spins. The number of occurrences  $\ell$  of each of these two spins is distributed with probability  $p_{\ell}(T) = \ell N_{\ell}(T)/3/(M-T)$ , and is diminished by one once the plaquette is taken away. For large sizes N, the densities  $n_{\ell} = N_{\ell}/N$  of  $\ell$ -spins becomes self-averaging, and evolve on a long time scale of the order of N [11]. Defining the reduced time t = T/N, the densities obey a set of coupled differential equations which can be deduced from (3),

$$\frac{dn_{\ell}}{dt} = \frac{2\left[(\ell+1)\,n_{\ell+1}(t) - \ell\,n_{\ell}(t)\right]}{3(c-t)} + \delta_{\ell,0} - \delta_{\ell,1} \ . \tag{4}$$

Initially, densities are Poisson distributed:  $n_{\ell}(0) = e^{-3c} (3c)^{\ell}/\ell!$ . Equation (4) may be solved, with the result

$$n_1(t) = 3 c b(t)^2 \left( e^{-3 c b(t)^2} + b(t) - 1 \right) , \qquad (5)$$

where  $b(t) \equiv (1 - t/c)^{1/3}$ , while  $n_{\ell}(t)$  is given by a Poisson distribution of parameter  $3 c b(t)^2$  for  $\ell \geq 2$ . The density of 1-spins is showed on Fig. 3 for various initial plaquettes per spin ratios c. The algorithm stops at the time  $t^*$  for which  $n_1$  vanishes, that is, when no 1-spin is left. From eqn. (5),  $b(t^*)$  coincides with b defined from eqn. (2) [12].

What does the reduced Hamiltonian H' look like once the decimation has stopped? For  $c < c_d$ ,  $t^* = c$  and no spin and plaquette is left. The entropy s of (unfrustrated) GS of H can be computed recursively. Each time a plaquette containing  $v(\ge 1)$  1-spins and these v vertices are removed (Fig. 2), the number of GS gets divided by  $2^{v-1}$ , and the average entropy (base 2 logarithm) of GS decreased by  $\mathbf{E}[v-1|\mathcal{N}(T)] = 2 p_1(T)$ . As no spin is left when the algorithm stops, the final value for the entropy vanishes, giving

$$s = \int_0^{t^*} dt \, \frac{2 \, n_1(t)}{3 \, (c - t)} + e^{-3c} \,\,, \tag{6}$$

where the last term comes from the contribution  $n_0(0)$  of 0-spins. Using eqn. (5) and  $t^* = c$ , we find back s = 1 - c. When  $c_d < c < c_s$ , the decimation procedure stops at  $t^* < c$ , and has not succeeded in eliminating all plaquettes and spins. The remaining fraction of plaquettes per spin,  $c' = (c - t^*)/\sigma$  where  $\sigma = \sum_{\ell \ge 2} n_\ell(t^*)$ , is plotted as a function of c in Inset of Fig. 3. Each GS of H' can be seen as a 'seed' from which a cluster of GS of H in the original configuration space can be reconstructed. To do so, plaquettes which were eliminated during decimation are reintroduced, one after the other, and the spins they contain are assigned all possible values that leave the plaquettes unfrustrated. Combining any of these partial spin assignments with (free) 0-spins assignments, all the GS in a cluster

are obtained. Repeating the argument leading to the calculation of the entropy in the  $c < c_d$  case, we find that the average entropy  $s_1$  of GS in a cluster is precisely given by the r.h.s. of eqn. (6), and agrees with the RSB prediction.

To complete our description of clusters, some statistical knowledge about their seeds is required. The number  $\mathcal{U}'$  of unfrustrated GS of H' can be analyzed by means of the first and second moments method [13], giving respectively some upper and lower bound to the probability  $\Pr(\mathcal{U}' \geq 1)$  of existence of unfrustrated GS,

$$\frac{\mathbf{E} \left(\mathcal{U}'\right)^{2}}{\mathbf{E} \left(\mathcal{U}'^{2}\right)} \leq \Pr\left(\mathcal{U}' \geq 1\right) \leq \mathbf{E} \left(\mathcal{U}'\right) . \tag{7}$$

The right inequality is a consequence of the Markov bound for positive variables,  $\Pr(\mathcal{U}' \geq a) \leq \mathbf{E}(\mathcal{U}')/a$  with a = 1, while the left inequality can be established from the Cauchy-Schwarz inequality,  $\mathbf{E}(\mathcal{U}', \mathcal{V})^2 \leq \mathbf{E}(\mathcal{U}'^2)$ , taking  $\mathcal{V} \equiv 1 - \delta_{\mathcal{U}',0}$ . As shown below, the lower and upper bounds to the threshold  $c'_s$  separating unfrustrated and frustrated phases obtained from eqn. (7) coincide, which allows an exact determination of  $c'_s$ .

In the limit of a large number N' of non-decimated spins, the first moment depends only on the numbers of spins and plaquettes:  $\mathbf{E}(\mathcal{U}') = 2^{N'(1-c')}$ . From (7), we conclude that  $\mathcal{U}'$  almost surely vanishes when c' > 1. On the contrary, the second moment is affected by the existence of contraints on the minimal number (two) of occurrences of spins in H'. Its computation requires a combinatorial analysis of the number of Hamiltonians H, *i.e.* ways of choosing plaquettes and couplings in (1), having a given pair of configurations for GS. As this number depends only on the distance d' between the two configurations,  $\mathbf{E}(\mathcal{U}'^2)$  may be expressed as a combinatorial sum involving level-2 generalized Stirling numbers of the second kind *i.e.* the number of ways to partition objects (spins in plaquettes) into subsets (spin indices) having each at least two elements [9]. Very general asymptotic estimates for these have recently been found, which involve parameters implicitly defined by transcendental saddle-point equations [14]. In the present case and for c' < 1, our sum has just one dominant exponential term, which is precisely  $4^{N'(1-c')}$ , or the square of the first moment. The non-exponential contributions are insufficient to modify this picture. So, for c' < 1 and  $N' \to \infty$ , the l.h.s. of (7) is asymptotically equal to unity, and GS are almost surely unfrustrated. The value  $c_s$  of c giving c' = 1 is found from the analysis of the algorithm (Inset of Fig. 3) to be c' = 0.918. In addition, the entropy  $s'_0 = 1 - c'$  of UGS allows to find back the RSB expression for the entropy of clusters, c' = 0.918.

The self-averageness of  $\mathcal{U}'$ , *i.e.* of the partition function  $Z' \simeq \mathcal{U}' e^{M'/T}$  in the low temperature  $T \to 0$  limit, constrasts with the (sample-to-sample) fluctuations exhibited by  $\mathcal{U}$ . Indeed, a direct application of inequalities (7) to  $\mathcal{U}$  only permits to derive upper  $(c_s \leq 1)$  and lower  $(c_s \geq 0.889)$  bounds to the threshold [8]. Fluctuations of  $\mathcal{U}$  thus essentially come from fluctuations in the numbers  $N_0$  and  $N_1$  of 0- and 1-spins (whose plaquettes form the dangling ends of the graph on Fig. 2) removed by the decimation algorithm. This comes as no surprise since variations of  $N_0$  and  $N_1$  induce drastic changes on the number of GS e.g. the presence of a 0-spin multiply the number of GS by two. Conversely, in H', spins appear at least twice and are more interconnected, giving rise to weaker fluctuations for  $\mathcal{U}'$ .

The reconstruction process allows a complete characterization of GS, in terms of an extensive number of (possibly overlapping) blocks made of few spins, each block being allowed to flip as a whole from a GS to another. When  $c < c_d$ , with high probability, two randomly picked GS differ over a fraction d = 1/2 of spins, but are connected through a sequence of O(N) successive GS differing over O(1) spins only. For  $c_d < c < c_s$ , flippable blocks are juxtaposed to a set of seed-dependent frozen spins. The largest Hamming distance  $d_1^{max}(>d_1)$  between two GS associated to the same seed can be shown to be lower than the smallest possible distance  $d_0^{min}(\le d_0 = 1/2)$  between any two seeds, thus proving the clustering property (Fig. 1).

The above results may be extended to multi p-spins interactions with  $p \neq 3$ , with results in agreement with replica theory: the  $p \geq 4$  case is qualitatively similar to p=3; for p=2,  $c_d=c_s=1/2$  both coincide with the percolation threshold. Another extension regards finite temperature. For  $c < c_d$ , the decimation algorithm allows a complete calculation of the free energy. Whether 1-spins are set to frustrate, or unfrustrate the plaquette they belong to, the energy is increased, or decreased by one. The resulting free energy density equals  $f(T) = -T \ln 2 - cT \ln \cosh(1/T)$  in agreement with the replica paramagnetic calculation [6]. The same expression for f is likely to be established for  $c_d < c < c_s$  through an extension of the above approach. Investigation of the frustrated region,  $c > c_s$ , is currently under way, and would ultimately permit a rigorous construction of the continuous RSB phase. Our results also sheds some light on the observed coincidence between the onset of RSB and the failure of a leaf removal algorithm in the vertex covering of random graphs [15]. Finally, it would be interesting to see how our spin decimation approach could be extended to other distributions of random lattices.

**Acknowledgments.** We thank the organizers of the SAT2002 meeting in Cincinnati (May 2002) during which part of this work was done. Partial financial support was provided by the French Ministry of Research (ACI Jeunes Chercheurs). While writing this work, we became aware of an independent work by M. Mezard, F. Ricci-Tersenghi and R. Zecchina on similar issues [16].

- [1] M. Mézard, G. Parisi, M. Virasoro, Spin glass theory and Beyond, World Scientific, Singapore (1987).
- [2] A. Bovier, G. Picco (eds), Mathematical aspects of spin glasses and neural networks, Progress in Probability 41, Birkhäuser, Boston, MA (1998); S. Ghirlanda, F. Guerra, J. Phys. A 31, 9149 (1998); M. Talagrand, Probab. Theory Related fields 117, 303 (2000); Theor. Comput. Sci. 265, 69 (2001).
- [3] For  $c \to \infty$ , H is asymptotically equal to  $\sqrt{c}$  times the 3-spins Hamiltonian on a complete graph studied by E. Gardner, Nucl. Phys. B **257**, 747 (1985).
- [4] T.R. Kirkpatrick, D. Thirumalai, Phys. Rev. B 36, 5388 (1987).
- [5] T.R. Kirkpatrick, P.G. Wolynes, Phys. Rev. A 35, 3072 (1987); L. Cugliandolo, J. Kurchan, Phys. Rev. Lett. 71, 173 (1993). For recent reviews, see J. Kurchan, cond-mat/0011110 (2000); M. Mézard, cond-mat/0110363 (2001).
- [6] F. Ricci-Tersenghi, M. Weigt, R. Zecchina, Phys. Rev. E 63, 026702 (2001); M. Leone, F. Ricci-Tersenghi, R. Zecchina, J. Phys. A 34, 4615 (2001); S. Franz, M. Leone, F. Ricci-Tersenghi, R. Zecchina, Phys. Rev. Lett. 87, 127209 (2001).
- [7] A similar picture has been found in the context of neural networks, R. Monasson, D. O'Kane, *Europhys. Lett.* **27**, 85 (1994), and random 3-Satisfiability, G. Biroli, R. Monasson, M. Weigt, *Eur. Phys. J. B* **14**, 551 (2000).
- [8] N. Creignou, H. Daudé, Discrete Applied Mathematics 96-97, 41 (1999); N. Creignou, H. Daudé, O. Dubois, preprint (2001).
- [9] O. Dubois, J. Mandler, preprint (2002).
- [10] A.Z. Broder, A.M. Frieze, E. Upfal, in Proc. 4th Annual ACM-SIAM Symp. on Discrete Algorithms, 322 (1993); B. Pittel, J. Spencer, N. Wormald, J. Comb. Theory B 67, 111 (1996).
- [11] N.C. Wormald, Ann. Appl. Probab. 5, 1217 (1995).
- [12]  $n_{\ell}(t^*)$  ( $\ell \geq 2$ ) is the fraction of spins that may be disconnected from the giant component after removal of  $\ell$  plaquettes, *i.e.* submitted to an effective field  $\ell$  in the replica framework [6] (I. Kanter, H. Sompolinsky, *Phys. Rev. Lett.* **58**, 164 (1987)).
- [13] N. Noga Alon, J.H. Spencer, The probabilistic method, Wiley & Sons, New-York (1992).
- [14] F. Hennecart, in Kybernetika, 279 (1994); N.M. Temme, Stud. Appl. Math. 89, 223 (1993).
- [15] A.K. Hartmann, M. Weigt, Theor. Comp. Sci. 265, 199 (2001); M. Bauer, O. Golinelli, Eur. Phys. J. B 24, 339 (2001),
   M. Weigt, cond-mat/0203281, to app. in Eur. Phys. J. B (2002).
- [16] M. Mezard, F. Ricci-Tersenghi, R. Zecchina, Alternative solutions to diluted p-spin models and XORSAT problems, condmat/0207140 (2002).

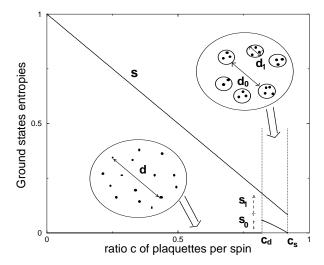


FIG. 1. GS structure and entropies as a function of the ratio c of plaquettes per spin. The total entropy (log. number of unfrustrated GS per spin) is s=1-c for  $c < c_s \simeq 0.918$ . For  $c < c_d \simeq 0.818$ , GS are uniformly scattered on the N-dimensional hypercube, with a typical normalized Hamming distance d=1/2. At  $c_d$ , the GS space discontinuously breaks into disjoint clusters: the Hamming distance  $d_1 \simeq 0.14$  between solutions inside a cluster is much smaller than the typical distance  $d_0=1/2$  between two clusters (RSB transition). The entropy of clusters,  $s_0$ , and of solutions in each cluster,  $s_1$ , are such that  $s_0+s_1=s$ . At  $c_s$ , the number of clusters ceases to be exponentially large ( $s_0=0$ ). Above  $c_s$ , GS are frustrated.

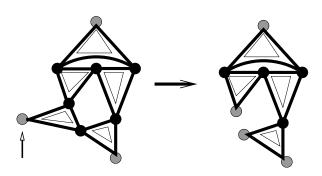


FIG. 2. Graph representation of the 3-spins Hamiltonian. Vertices (spins) are joined by plaquettes (values  $\pm 1$  of couplings are not shown here). A step of decimation consists in listing all 1-spins (gray vertices), choosing randomly one of them (gray vertex pointed by the arrow), and eliminating this spin and its plaquette. New 1-spins may appear. Decimation is repeated until no 1-spin is left.

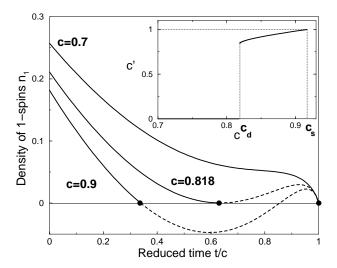


FIG. 3. Evolution of the density of 1-spins  $n_1(t)$  generated by the decimation procedure. For  $c < c_d \simeq 0.818$ ,  $n_1(t)$  remains positive until all the plaquettes are eliminated at  $t^* = c$ . For  $c > c_d$  the decimation procedure stops at the time  $t^*$  for which  $n_1$  vanishes (black dots), and the solution of eqn. (4) is non physical for  $t > t^*$  (dashed part of the curves). Notice that  $t^*$  discontinuously jumps down at  $c = c_d$  (first order transition). Inset: plaquette density c' for the reduced Hamiltonian H' vs. c. At  $c = c_d$ , c' discontinuously jumps to a positive value; the threshold c' = 1 for the disappearance of unfrustrated GS is reached for  $c_s \simeq 0.918$ .