W = 0 Pairing in (N;N) Carbon N anotubes away from Half Filling

Enrico Perfetto, Gianluca Stefanucci and Michele Cini Istituto Nazionale per la Fisica della Materia, Dipartimento di Fisica, Universita' di Roma Tor Vergata, Via della Ricerca Scientica, 1-00133 Roma, Italy

We use the Hubbard Hamiltonian H on the honeycomb lattice to represent the valence bands of carbon single-wall (N;N) nanotubes. A detailed symmetry analysis shows that the model allows W = 0 pairs which we de ne as two-body singlet eigenstates of H with vanishing on-site repulsion. By means of a non-perturbative canonical transform ation we calculate the e ective interaction between the electrons of a W = 0 pair is a bound state for resonable parameter values away from half lling. Exact diagonalization results for the (1,1) nanotube con m the expectations. For (N;N) nanotubes of length 1, the binding energy of the pair depends strongly on the lling and decreases towards a sm all but nonzero value as 1! 1. We observe the existence of an optim al doping when the number of electrons per C atom is in the range 1.2 1.3, and the binding energy is of the order of 0.1 1 meV.

I. IN TRODUCTION

A fler the discovery of carbon nanotubes [1] the interest in such system s has been stim ulated by their anom alous norm alproperties [2] and by the recently reported superconductivity [3]. Indeed there has been growing evidence of superconducting uctuations in single-wall carbon nanotubes placed between superconducting contacts [4] [5] [6] up to the transition temperature of ' 0.5 K [3].

A single-wall carbon nanotube (SW NT) is a graphite sheet wrapped onto a cylinder. The carbon atom gare arranged on the sites of a honeycom b lattice. The two primitive B ravais lattice vectors are a = (d=2)(1;3), where d=3 is the nearest neighbor carbon separation, see Fig.(1). A SW NT is characterized by a pair of integers (N;M) which speci es the wrapping: the cylinder has the axis running perpendicular to N $a_+ + M a_-$, so that atom s separated by N $a_+ + M a_-$ are identiced. Only in recent years, was it possible to study the electronic properties of atom ically resolved SW NT's; it was found [7] that they are strongly dependent on the integers N and M.

From band-structure calculations [8] [9] one predicts that the \arm chair" (N;N) tubes are m etals while the \zig-zag" (N; N) ones [which are the same as the (N;0) tubes] are insulators or sem iconductors. However, the C oulom b interaction cannot be neglected [10] [11]. Due to the quasione-dimensional structure, the SW NT's are believed to exhibit non-Ferm iliquid behaviour [12]. The band structure of the arm chair nanotubes suggests [13] [14] that near half-lling the low energy e ective H am iltonian should be a four-component Luttinger m odel. This theory was developed by the perturbative R enormalization G roup [13] [15] and by the bosonization technique [16] [17] in the weakly doped case, revealing the presence of a superconducting instability for shortranged interactions. Still in a one-dimensional scheme, phonon induced pairing mechanisms have also been reported [18] [19].

On the other hand, in this exploratory paper we consider a di erent scenario in which the electron density is so far from half-lling that any one-dimensional free-ferm ion model with a linear spectrum fails to describe the non-interacting H am iltonian. This is motivated by the expectation [6] that an increased doping by chem ical manipulations and/or external elds could enhance the superconducting transition temperature. In recent years, we proposed a pairing-mechanism [20] [21] in the two-dimensional (one-band and three-bands) repulsive H ubbard model for the C uprates. Here we show that the same idea extends to the case at hand. In our approach bound electron-pairs in SW NT are obtained by a symmetry-driven con guration interaction mechanism in which the transverse direction plays a crucial rôle.

In this paper, we do not (yet) include phonons even if we acknow ledge that their contribution could be relevant. However, on one hand, we wish to explore an electronic mechanism which per se leads to bound pairs. On the other hand, any mechanism in low-dimensional systems, like the Cuprates and nanotubes, must overcome somehow the problem of the repulsion between con ned charges. This is an obvious di erence com pared to the traditional superconductors where pairs have hundredes of Angstrom of space to delocalize. The notion that pairing can arise by a purely electronic mechanism, i.e. from purely repulsive electron-electron

interactions, was put forth by K ohn and Luttinger long ago [22]. They suggested that for large odd values of the relative angular m om entum two electrons could stay enough far apart from each other to take advantage of the Friedel oscillations of the screened C oulom b potential. In our approach, based on a 2d H ubbard m odel, the rst-order C oulom b repulsion is rem oved by sym m etry.

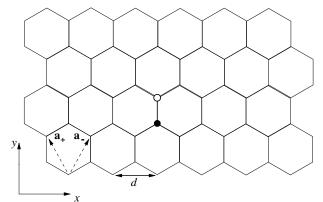


FIG.1. Illustration of the honeycomb lattice. The sites a (empty dots) and b (full dots) constitute the basis of each unit cell. We x the origin in an a site. The (N;M) nanotube is obtained by identifying sites separated by N a_{+} + M a_{-} .

The plan of the paper is the following. In Section II we de ne the Hubbard model Ham iltonian H for the arm chair (N;N) SWNT and we introduce some useful notations. In Section III we use a general theorem to obtain all the two-body singlet eigenstates of H with vanishing Hubbard repulsion (W = 0 pairs). We exploit the Space G roup sym m etry of the system to get all the W = 0 pairs with zero total m om entum . R em arkably, we nd that their wave-function vanishes if the particles have the same x value. In Section IV we propose a non-perturbative canonical transform ation to deal with the e ective interaction between the electrons of a W = 0 pair added to the many-body ground state. Since the two extra particles cannot interact directly by de nition of W = 0 pair, their e ective interaction com es out from virtual electron-hole excitation exchange with the Ferm isea and in principle can be attractive. In Section V we consider the (1;1) nanotube, with length l = 2d. This system has 8 sites and is the sm allest nanotube-like cluster showing the superconducting W = 0pairing. Therefore, it represents a very good probe to test the pairing mechanism described in Section IV, since we can compare exact diagonalization results with the analytic ones. In Section VI we apply the canonical transform ation approach to study the (N;N) nanotubes of nite length and periodic boundary conditions. of the W = 0 pair which is num erically solved W e obtain a Cooper-like equation for the binding energy 6 and length lup to 32d; the results are then extrapolated to study the dependence of on the for 2 N radius of the tube and on the Ferm i energy in the lim it of in nite length. Finally the conclusion are drawn in Section V II.

II.HUBBARD MODEL ON THE SW NT

The four outer-shell electrons of each carbon atom form three sp_2 bonds and a resonant bond with the remaining p_z electron. A simple description consists of a tight-binding H am iltonian where only the p_z orbital is taken into account:

$$\begin{array}{ccc} X & X \\ H_{0} = t & c_{r}^{v} & c_{r^{0}}, + h c:; \\ & & & \\ & & & \\ & & & \\ & & & \\ & & & \\ \end{array}$$
(1)

where c_r^y ; $(c_r;)$ is the creation (annihilation) operator of an electron of spin on the honeycomb site r, the sum runs over the pairs hr; r^0 i of nearest neighbour carbon atom s and t is the hopping parameter. The on-site C oulom b repulsion is

$$W = U \qquad \hat{n}_{r;"} \hat{n}_{r;\#}; \qquad (2)$$

where \hat{n}_r ; $= c_r^y$, c_r ; is the number operator referred to the site r and to the spin . The full H am iltonian reads

$$H = H_0 + W :$$
(3)

A lthough the the point sym m etry G roup of the graphite layer is D $_{6h}$, the sim pli ed H ubbard H am iltonian in Eq.(3) has C $_{6v}$ sym m etry since the ferm ionic operators are taken to be even under rejection with respect to the plane; for a SW NT only C $_{2v}$ point sym m etry remains, due to the wrapping. The C $_{2v}$ G roup is abelian and its table of characters is

ſ	C_{2v}	1	C 2	x	У	Sym m etry
ſ	A_1	1	1	1	1	$x^2 + y^2$
	A_2	1	1	-1	-1	x=y y=x
	Β ₁	1	-1	1	-1	х
	B 2	1	-1	-1	1	У

Table I. Character table of the C_{2v} sym m etry group. Here 1 denotes the identity, C₂ the 180 degrees rotation, x and y the rejections with respect to the x = 0 and y = 0 axes respectively. The C_{2v} sym m etry group is A belian and hence has four one-dimensional irreducible rapresentations (irreps) denoted by A₁, A₂, B₁, B₂. In the last column simple basis functions for each irrep are show n.

Below, we shall diagonalize the kinetic term H₀ and introduce some useful notation. Let us write the position R of the cells in term s of a pair of integers (n;m), R = na₊ + m a . A s illustrated in Figure 1, we set the origin at an a site, and therefore any R translation will take us to another a site; to get a b site one must translate by R $(0\frac{d}{2^{\frac{d}{2}}})$. It is convenient to rename the creation operators on the site r by distinguishing the a sites from the b sites:

$$c_{r}^{V} = \begin{pmatrix} c_{R}^{(a)^{V}} & \text{if } r = R \\ c_{R}^{(b)^{V}} & \text{if } r = R \end{pmatrix} (0_{f_{2}^{D}3}^{d}):$$
(4)

where the spin index is om itted for the sake of sim plicity. Let us introduce the B loch creation operators

$$c_{k}^{(\)^{y}} = \begin{array}{c} X & h \\ u^{(\)} & (k;a)c_{R}^{(a)^{y}} + u^{(\)} & (k;b)c_{R}^{(b)^{y}} e^{ik R}; \\ \end{array} =$$
(5)

with

$$\begin{array}{l} u & (k;a) \\ u & (k;b) \end{array} = \frac{1}{\frac{p}{4N L}} \qquad \begin{array}{c} 1 \\ \frac{j^{A} (k) j}{A (k)} \end{array}$$
(6)

and

A (k) = 1 + 2e
$$\frac{i\frac{d}{2}}{2} (\frac{p}{3k_y}) \cos \frac{dk_x}{2}$$
 : (7)

The kinetic term H $_{\rm 0}$ can be written in a diagonal form as

where

"
$$(k) = t + 4\cos^2 \frac{k_x d}{2} + 4\cos \frac{k_x d}{2} \cos \frac{k_y \overline{3} d}{2}$$
; (9)

are the bonding (-) and antibonding (+) bands.

The Hubbard interaction becomes

$$W = 2N L \qquad U_{1;2;3;4} (k_1; k_2; k_3; k_4) c_{k_1; *}^{(1)^{y}} c_{k_2; *}^{(2)^{y}} c_{k_3; *}^{(3)} c_{k_4; *}^{(4)};$$
(10)

where

$$U_{1;2;3;4}(k_{1};k_{2};k_{3};k_{4}) = U \begin{bmatrix} X \\ u^{(1)} \\ e_{3;b} \end{bmatrix} (k_{1};) u^{(2)} \\ (k_{2};) u^{(3)} \\ (k_{3};) u^{(4)} \\ (k_{4};) \\ (k_{4};) \\ (k_{1}+k_{2}) \\ (k_{1}+k_{$$

and $_{G}$ (k) is 1 if k is a reciprocal lattice vector G and zero otherwise; in the (N;N) nanotubes $G = nG_{+} + mG_{-}$, with n and m integers, and $G = \frac{2}{d} (1; \frac{p^{1}}{p^{3}})$. For the (N;N) nanotubes of length l= Ld and periodic boundary conditions along the x direction the k-vectors are quantized as

$$k_x = \frac{2}{Ld}m_x$$
; $m_x = 0;1;...;L$ 1; $k_y = \frac{2}{P\frac{3}{3Nd}}m_y$; $m_y = 0;1;...;2N$ 1: (12)

For $k = \left(\frac{2}{3d}; \frac{2}{p_{3d}}\right)$ k the bonding and antibonding bands touch each other and " (k) = 0 linearly.

In the next Section we show that the H am iltonian in Eq.(3) adm its two-body singlet eigenstates with no double occupancy on the honeycomb sites and we shall refer to them as W = 0 pairs. W = 0 pairs are therefore eigenstates of the kinetic energy operator in Eq.(8) and of the Hubbard repulsion W of Eq.(10) with vanishing eigenvalue of the latter. The particles form ing a W = 0 pair have no direct interaction and are the m ain candidates to achieve bound states in purely repulsive Hubbard models [20] [21] [23]. Incidentally, we note that such states are involved in the antiferrom agnetic ground state of Hubbard and related models at half lling [24] [25] [26] [27].

III.W = 0 PAIRS IN THE ARM CHAIR (N;N) SW NT

W e obtained [21] [28] a powerful and elegant criterion to get all the W = 0 pairs. W e can do that in terms of the O ptim al G roup G of the H am iltonian, that we de ne as a symmetry G roup which is big enough to justify the degeneracy of the single particle energy levels. By de nition, every one-body eigenstate of H can be classi ed as belonging to one of the irreducible representations (irreps) of G. W e m ay say that an irrep is represented in the one-body spectrum of H if at least one of the one-body levels belongs to . Let E be the set of the irreps of G which are represented in the one-body spectrum of H. Let j i be a two-body eigenstate of the kinetic energy H₀ with spin $S_z = 0$. Then, it holds the

W = 0 Theorem :

$$\neq E, W P^{()} j i = 0$$
(13)

where $P^{()}$ is the projection operator on the irrep \cdot . In other terms, any nonvanishing projection of j i on an irrep not contained in E, is an eigenstate of H₀ with no double occupancy. The singlet component of this state is a W = 0 pair. Conversely, any pair belonging to an irrep represented in the one-body spectrum must have positive W expectation value.

The complete characterization of the symmetry of W = 0 pairs requires the knowledge of the Optimal G roup G. A partial use of the theorem is possible if one does not know G but knows a subgroup. It is then still granted that any pair belonging to an irrep of the subgroup not represented in the spectrum has the W = 0 property. On the other hand, accidental degeneracies occur with a subgroup of the Optimal G roup, because by m ixing degenerate pairs belonging to irreps represented in the spectrum one can nd W = 0 pairs also there. This is illustrated by the example reported in Section V.

Below, we shall apply the W = 0 Theorem in the (N;N) SW NT to obtain W = 0 pairs of zero totalmomentum. Let Di denote the electron vacuum. Exploiting the invariance of the H am iltonian under translations and C_{2v}-operations the determ inantal state $c_{k,n}^{v} c_{k,\#}^{v}$ Di yields nothing if projected onto an irrep of the Space G roup with non-zero momentum. D irect inspection of the B loch functions in Eq.(6) shows that the k = 0 irreps represented in the one-body spectrum are B₂ in the bonding band and A₁ in the antibonding band; hence, W = 0 pairs may be obtained by projecting onto A₂ and B₁. Let us consider the two-electron singlet state of vanishing momentum :

$$\sum_{1;2} (k; R_{1}; R_{2}) = \frac{1}{2} \ln j_{R_{1};*}^{(1)} c_{R_{2};*}^{(2)} [c_{k}^{y}; c_{k,*}^{y} + c_{k,*}^{y}; c_{k,*}^{y}] j D i =$$

$$= \frac{1}{\frac{1}{2}} u (k; 1) u (k; 2) e^{ik (R_{1} R_{2})} + u (k; 2) u (k; 1) e^{ik (R_{1} R_{2})} _{0}; \quad (14)$$

where $_0$ is a singlet spin function and for $i = 1; 2_i = a; b$. The projection onto the irrep of C_{2v} yields

$$\begin{bmatrix} 1 \\ 1; 2 \end{bmatrix} (k; R_1; R_2) = \frac{1}{2} \begin{bmatrix} X \\ 0 \end{bmatrix} (0) = \frac{1}{2} (0) = \frac{1}{2} \begin{bmatrix} X \\ 0 \end{bmatrix} (0) = \frac{1}{2} \begin{bmatrix} 0 \\ 0 \end{bmatrix} (12) = \frac{1$$

where $()(\hat{O})$ is the character in of the operation \hat{O} of C_{2v} . While $\mathbb{B}_{1} = 0$, after some algebra one nds

$$\frac{\left[A_{2}\right]}{P} (k; R_{1}; R_{2}) = \sin (k_{x} (X_{1} X_{2}))$$

$$\frac{1}{P} u (k; _{1})u (k; _{2})e^{ik_{y} (Y_{1} Y_{2})} u (k; _{2})u (k; _{1})e^{ik_{y} (Y_{1} Y_{2})} _{0}; (16)$$

where $R_{i;j} = (X_{i;j}; Y_{i;j})$. We can verify by direct inspection that $\begin{bmatrix} A_2 \\ i \end{bmatrix}_{i,2} (k; R_1; R_2)$ vanishes for $X_1 = X_2$, that is the two-body singlet wavefunction vanishes if the particles lie on the same annulus of the (N; N) tube. As a consequence $\begin{bmatrix} A_2 \\ i \end{bmatrix}_{i,2} (k; R_1; R_2)$ is an eigenstate of the kinetic energy H_0 [with eigenvalue 2"(k))] and of the on-site Hubbard repulsion W with vanishing eigenvalue of the latter, that is $\begin{bmatrix} A_2 \\ i \end{bmatrix}_{i,2} (k; R_1; R_2)$ is a W = 0 pair.

W = 0 pairs of non-vanishing total-m om entum m ay be obtained in a sim ilar way; however, in this prelim in nary work we concentrate on pairs of vanishing total m om entum.

IV . CANON ICAL TRANSFORM AT ION APPROACH TO THE PAIR ING MECHAN ISM

In this Section we intend to study the electric interaction among the electrons of a W = 0 pair added to the n-body interacting ground state j₀(n)i. Since the two extra particles cannot interact directly by de nition of W = 0 pair, their electric interaction comes out from virtual electron-hole excitation exchange with the Ferm i sea and in principle can be attractive.

M any con gurations contribute to the interacting (n + 2)-body ground state $j_0 (n + 2)i$ and we need a complete set S to expand it exactly; as long as it is complete, however, we can design S as we please. We can take the non-interacting n-body Ferm isphere $j_0 (n)i$ as our vacuum and build the complete set in term s of excitations over it. In the subspace with vanishing spin z component, the simplest states that enter the con guration m ixing are those obtained from $j_0 (n)i$ by creating two extra electrons over it; we denote with jn i these states. Similarly, along with the pair m states, we introduce the 4-body states, obtained from $j_0 (n)i$ by creating 2 electrons and 1 electron-hole (e-h) pair. Then S includes the 6-body states having 2 electrons and 2 e-h pairs, and so on. We are using G reek indices for the con gurations containing the electron-hole pairs, which here are playing largely the same rôle as phonons in the C ooper theory. By means of the com plet set S we now expand the interacting ground state

$$X X X X
j_{0}(n+2)i = a_{m}jni + aji + aji + (17)$$

and set up the Schrodinger equation

$$H j_{0} (n + 2)i = E (n + 2)j_{0} (n + 2)i;$$
(18)

W e stress that Eq.(17) is con guration interaction, not a perturbative expansion. W hen the number n of electrons in the system is such that $j_0(n)i$ is a single non-degenerate determ inant (the Ferm i surface is totally led), we can easily and unambiguously de ne and calculate the electric interaction between the two extra electrons since the expansion in Eq.(17) for the interacting ground state is unique: this is done by a canonical transformation [20], [29], [34] from the many-body Ham iltonian of Eq.(3). We consider the electrons of the operators H₀ and W on the term s of $j_0(n + 2)i$. Choosing the m, , , ::: states to be eigenstates of the kinetic energy H₀ we have

$$H_{0}$$
jn i = E_{m} jn i; H_{0} j i = E j i; H_{0} j i = E j i; :::: (19)

Since W can create or destroy up to 2 e-h pairs, its action on an m state yields

The action of W on the states yields

where scattering between 4-body states is allowed by the second term, and so on. In this way we obtain an algebraic system for the coe cients of the con guration interaction of Eq.(17). However to test the instability of the Ferm i liquid towards pairing it is su cient to study the amplitudes a_m of the m states. In the weak coupling lim it this can be done by truncating the expansion in Eq.(17) to the states because, as we have

shown [29], the inclusion of the ; ;::: states produces a E -dependent renorm alization of the matrix elements of higher order in W , leaving the structure of the equations unaltered.

By taking a linear combination of the states in such a way that

$$(H_0 + W)$$
; $o = oE^0$ (22)

the algebraic system reduces to

$$[E_{m} \quad E(n+2)]a_{n} + a_{m} \circ W_{m;m} \circ + a W_{m}; = 0$$
(23)

$$E^{0} = E(n+2) a + a_{m} \circ W = 0:$$
 (24)

Solving for a and substituting in Eq.(23) we exactly decouple the 4-body states as well, ending up with an equation for the dressed pair $j = a_m jn i$. The elective Schrodinger equation for the pair reads

$$(H_0 + W + S[E]) j i H_{pair} j i = E j i$$
 (25)

where

$$(S [E])_{m,m} \circ = \frac{X}{E^{0} E} = \frac{W_{m,m} W_{m,m}}{E^{0} E} :$$
(26)

is the scattering operator. The matrix elements W $_{m,m} \circ$ in Eq.(25) may be written as the sum of two terms representing the direct interaction W $_{m,m}^{(d)} \circ$ among the particles forming the pair and the rst-order self-energy W $_{m}$:

$$W_{m,m} \circ = W_{m,m}^{(d)} \circ + W_{m,m} \circ W_{m}$$
: (27)

A nalogously in S [E] we may recognize two di erent contributions; one is the true electric interaction W $_{e}$ between the electrons of the m states, while the other one is the forward scattering term F

$$S_{m,m} \circ = (W_{e})_{m,m} \circ + F_{m,m,m} \circ :$$
 (28)

The rst-order self-energy and the forward scattering term are diagonal in the indices m and m^0 . W_m and F_m renormalize the non-interacting energy E_m of the m states:

$$E_m ! E_m^{(R)} = E_m + W_m + F_m$$
: (29)

Eq.(25) is of the form of a Schrodinger equation with eigenvalue E (n + 2) for the added pair with the interaction W^(d) + W_e. Here the W = 0 pairs are special because W^(d) vanishes. We interpret a_m as the wave function of the dressed pair, which is acted upon by an elective H am iltonian H_{pair}. This way of looking at Eq.(25) is perfectly consistent, despite the presence of the many-body eigenvalue E (n + 2). Indeed, if the interaction is attractive and produces bound states the spectrum of Eq.(25) contains discrete states below the threshold of the continuum (two-electron Ferm ienergy). This is a clear-cut criterion for pairing, which is exact in principle. The threshold is given by

$$E_{F}^{(R)} = \min_{\text{fm g}} E_{m}^{(R)} (E);$$
(30)

which contains all the pairwise interactions except those between the particles in the pair; it must be determined once Eq.(25) has been solved (since F depends on the solution). The ground state energy E may be conveniently written as $E_F^{(R)}$ + . < 0 indicates a Cooper-like instability of the norm al Ferm i liquid and its magnitude represents the binding energy of the pair.

We emphasize the fact that in principle the canonical transformation is exact because in this way our framework does not require U=t to be small. The next problem is how to india practical estimate of the renormalized Fermi energy. In the numerical calculations, some approximation is needed. In Section V and V I, we shall compute the bare quantities; that is, we shall neglect the 6-body and higher excitations in the calculation of W_e and F. This is a resonable approximation if we compute small corrections to a Fermi liquid background and the exact numerical results in the (1;1) nanotube suggest that this is the case, see Section V.

W e want to stress that once the expansion of j $_0$ (n + 2)i in Eq.(17) is truncated as specified above we do not need to construct a good approximation of the interacting ground state wave function in order to get the a_m amplitudes at weak coupling; in this way we obtain information about pairing.

There is evidence from cluster calculations that pairing can arise in the repulsive H ubbard m odel [23] [30] [31]. In this Section we shall consider the (1;1) nanotube, with l = 2d and periodic boundary conditions, see Fig(2a). This system has 8 sites and is the sm allest nanotube-like cluster showing the superconducting W = 0 pairing. Therefore, it represents a very good probe to test the pairing mechanism shown in Section IV, since we can compare exact diagonalization results with the analytic approximations of the canonical transformation.

Wedene, following Refs. [32] [33],

$$(n + 2) = E(n + 2) + E(n)$$
 2E (n + 1): (31)

where E (n) is the ground state energy with n electrons (referenced to the electron vacuum). $j^{(n + 2)}j$ is one de nition of the pairing energy. This de nition is simple, but requires computing the eigenvalues with great accuracy, and has several drawbacks. It says nothing about the dynam ics which leads to pairing. M oreover, generally a negative $^{\circ}$ does not unam biguously im ply pairing, and further problem s arise since the above de nition depends on the com parison of system s with di erent n.

However, in several studies of W = 0 pairing in nite systems when it was possible to compute ~by exact diagonalization we pointed out [21] [23] [34] that at least at weak coupling it agrees well with as obtained by the canonical transform ation. This supports the application of Eq.(31).

Below we perform a group-theoretical analysis and obtain W = 0 pairs by exploiting the W = 0 Theorem. Next, we compute the interacting ground state energy with 2, 3 and 4 electrons by exact num erical diagonalization in order to get ~(4). Finally the canonical transformation is applied to evaluate (4) which will be compared with ~(4).

A.Sym m etry Properties and W = 0 Pairs

The First B rillouin Zone (FBZ) consists of 4 points and since there are two atoms in the unit cell, two bands result. The symmetry properties of this system are intriguing: it is not only invariant under the operations of the Space G roup (translations and C_{2v} -operations), but also under the dynam ical operation d shown in Fig.(2.b). The dynam ical operation d is rem iniscent of a similar symmetry which must be taken into account to understand the degeneracies in the 4 Hubbard model [21].

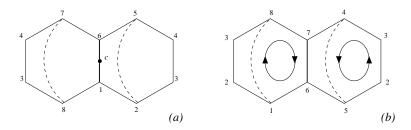


FIG.2. (a) The Hubbard model of the (1,1) nanotube; the dashed lines denote hopping interactions due to the wrapping. (b) Illustration of the dynam ical sym m etry d; the sites 1, 8, 7, 6 undergo a clockwise rotation while the sites 3, 2, 5, 4 a counterclockwise rotation. One can see by direct inspection that the nearest neighbours of each site are the same of Fig.(2.a).

Including d and closing the multiplication table we obtain a symmetry G roup G with 48 elements in 10 classes as shown in Table II.

C_1	C_2	C_3	C_4	C ₅	C ₆	C ₇	C_8	C ₉	C ₁₀
1	C 2	х	У	x t _{1;0}	ť1;0	t1;0	d	C_2d	yd

Table II. Top row: symbols of the 10 classes C_i of G; bottom row: one typical operation for each of the classes; the others can be obtained by conjugation. The operations are: the identity 1, the translation $t_{n,m}$ of n steps along a_+ and

m along a ;d is the dynam ical symmetry. The other operations C_2 , C_4 , x, y are those of the G roup of the rectangle and are referenced to the centre c of F ig (2 a).

In Table III we report the character table of the full sym m etry G roup G of the (1;1) nanotube of length l = 2d.

G	C_1	C_2	C_3	C_4	C_5	C_6	C7	C ₈	C ₉	C_{10}
A_1	1	1	1	1	1	1	1	1	1	1
A_2	1	1	-1	-1	-1	1	-1	1	1	-1
B $_1$	1	-1	1	-1	1	1	-1	7	1	1
B_2	1	-1	-1	1	-1	1	1	7	1	-1
E_1	2	0	2	0	2	2	0	0	-1	-1
E_2	2	0	-2	0	-2	2	0	0	-1	1
T_1	3	1	-1	1	3	-1	-1	7	0	0
T_2	3	-1	-1	-1	3	-1	1	1	0	0
T ₃	3	-1	1	1	Υ	ᅱ	-1	1	0	0
T_4	3	1	1	-1	Ϋ́	-1	1	-1	0	0

Table III. Character table of the 0 ptim algroup G. The irreps A_1 , A_2 , B_1 and B_2 reduce to the corresponding ones of the subgroup C_{2v} if G is broken.

The one-body eigenenergies for t = 1 eV are shown in Table IV together with the irreps of the associated eigenvectors. From Table II and III we see that G is an Optim alG roup as de ned above.

Quasim om entum	Energy (=) Irrep	E nergy (= +)	Irrep
$k_1 = (0;0)$	-3	B ₂	3	A_1
$k_2 = (0; \frac{2}{p_3})$	-1	T_1	1	T ₃
$k_3 = (;0)$	-1	T_1	1	T ₃
$k_4 = (; 0)$	-1	Ti	1	T ₃

Table IV. One-body spectrum for t = 1 eV. The energies are in eV.

In Section III we have shown how to get all the W = 0 pairs of vanishing momentum and belonging to the inrep A₂ of C_{2v}. However, the (1;1) nanotube is too small to achieve this kind of W = 0 pair-states and the projection on the inrep A₂ of C^y_{k,r} C^y_{k,f} Di is identically zero. Nevertheless, this cluster adm its W = 0-pair solutions of di erent type and they may be obtained by applying the W = 0 Theorem [28], which contains a very general prescription to determ in eall the W = 0 pairs, see Section III.

In the (1;1) nanotube W = 0 pairs form ed by particles of the same kinetic energy m ay be obtained in the 3-fold degenerate one-body levels with energies 1 eV by projecting $\sum_{k_j,i}^{Y} c_{k_j,i}^{Y}$ fli with i; j = 2;3;4, onto the irreps which are not represented in the one-body spectrum. In this way we not two singlets

$$j_{1}^{i_{E_{1}}} i = \frac{1}{P_{2}} (c_{k_{3}}^{v}, c_{k_{3}}^{v}, \phi_{k_{4}}^{v}, c_{k_{4}, *}^{v}) j i$$
(32)

$$j_{2}^{i_{E_{1}}} i = \frac{1}{P-6} \left(2 c_{k_{2}}^{v}, c_{k_{2}}^{v}, \# c_{k_{3}}^{v}, c_{k_{4}}^{v}, \# c_{k_{3}}^{v}, \# \right) j D i$$
(33)

and three triplets

$$j_{1}^{3} T_{2} i = \frac{1}{P_{2}} (c_{k_{3}}^{y}, c_{k_{4}}^{y}, c_{k_{4}}^{y}, c_{k_{3}}^{y}, f_{k_{3}}^{y}) J i$$
(34)

$$j_{2}^{3} r_{2} i = \frac{1}{p - \frac{1}{2}} (c_{k_{3}}^{y}, c_{k_{2}}^{y}, c_{k_{3}}^{y}, c_{k_{3}}^{y}, j) Di$$
(35)

$$j_{3}^{3_{T_{2}}} i = \frac{1}{P_{2}} (c_{k_{4}}^{y}, c_{k_{2}}^{y}, c_{k_{2}}^{y}, c_{k_{4}}^{y}, j))$$
(36)

while all the other projections yield nothing.

In the above expressions the B both states $c_{k_1}^{V}$, j) can be taken both in the bonding and the antibonding bands (" = 1 eV respectively). In conclusions we found that the (1;1) nanotube with 8 sites has two W = 0 pairs in each band. As already observed, such pairs have a non-vanishing total-m om entum, contrarily to the W = 0 pairs of Section III.

B.Exact diagonalization data

We have performed the numerical diagonalization of the Hamiltonian in Eq.(3) for the (1;1) nanotube of length 2d and periodic boundary conditions, led with 2; 3 and 4 electrons. The interesting case arises when the number of electrons is n + 2 = 4, since the non-interacting ground state j₀(2) is a non-degenerate singlet with vanishing momentum containing two electrons in the lowest energy level. Therefore, the two added electrons may form a W = 0 pair according to the result of Section V A.

We found that the interacting ground state $j_0(2)i$ with 2 electrons is a totally symmetric singlet with vanishing momentum for any value of the ratio U=t. On the other hand, $j_0(3)i$ is three-fold degenerate in the sector $S_z = \frac{1}{2}$, with momenta $(0;\frac{2}{\sqrt{3}})$, (;0) and (;0), for U=t < 10. It belongs to the irrep T_1 in the weak coupling regime. W ith four electrons (784 con gurations) the ground state is a doubly degenerate singlet, with momenta (0;0), and belongs to the irrep $^{1}E_1$. This is the symmetry of the W = 0 pair; our approach predicts the correct symmetry of the ground state. The rst excited state with 4 electrons is a three-fold degenerate triplet with momenta (0;0), (;0) and (;0), (;0) and (;0) an

In order to study the pairing between the two added electrons, we must compute the quantity $^{(4)} = E(4) + E(2) = 2E(3)$, which is related to the electric interaction according to the discussion made at the beginning of Section V. $^{(4)}$ has been computed in a large range of U=t values, and its trend is shown in Fig.(3).

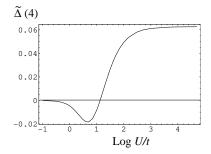


FIG.3. Trend of $^{(4)}$ versus Log U =t for U =t in the range 1 10 5 , $^{(4)}$ is in eV.

For arbitrary sm all values of U = t, $\tilde{(4)}$ is negative and decreases up to a characteristic value of U = t 4 5, where a m inimum is reached; at the m inimum $\tilde{(4)}$ 0.018eV. Thus, as in the model Cu-O clusters [23], $\tilde{(4)}$ is a new energy scale of the system, widely di erent from any of the input parameters. For larger U = t, $\tilde{(4)}$ increases until $\tilde{(4)} = 0$ for U = t 14. As far as U = t ! 1, $\tilde{(4)}$ increases m onotonically up to the asymptotic positive value of 0.063 eV. We emphasize that $\tilde{(4)}$ becomes positive for large values of U = t and hence pairing disappears in the strong coupling regime. Therefore, the above pairing mechanism cannot be related to the ones considered within the fram ework of the t J-like models, where an in nite U is required to forbid double occupation on the same site and pairing is achieved by means of residual attractive interactions.

C.AnalyticalCanonicalTranformation: Pairing Mechanism

In this Section we study the (1;1) nanotube with 8 sites by implementing the canonical transformation described in Section IV but truncated to the -states. We shall compare the analytic results with the numerical data obtained previously. The non-interacting Ferm i sphere j₀(2)i = $c_{k_1}^{y}$, $c_{k_1 *}^{y}$ jDi has two electrons in the lowest level. Since the one-body levels are widely separated the intra-shell interaction is much more important than the inter-shell one. Therefore, we consider only the jm i states having the added pair of electrons in the lowest unoccupied level of energy -1 eV, neglecting the higher-energy orbitals. We recall that in the three-fold degenerate level with energy -1 eV we can write 5 two-body states (2 singlets and 3 triplets) without double occupancy, see Eqs.(32-36). Hence, we may further reduce the set of the m states in the expansion of the interacting ground state j₀ (4)i [see Eq.(17)] by dropping the ones with non-zero direct interaction (which are expected to have wrong symmetries to be the ground state). A convenient basis for the analytic evaluation of

the matrix elements W $_{m,m} \circ$ and (S \mathbb{E}]) $_{m,m} \circ$ (see below) is obtained in terms of the creation operators

$$f_{1;}^{y} = \frac{1}{2} (c_{k_{3};}^{y} + c_{k_{4};}^{y}); \qquad f_{2;}^{y} = \frac{1}{2} (c_{k_{3};}^{y} - c_{k_{4};}^{y}):$$
(37)

The determ inantal states

$$jm_{1}i = f_{1,i}^{y} f_{2,i}^{y} j_{0}(2)i; \qquad jm_{2}i = f_{2,i}^{y} f_{1,i}^{y} j_{0}(2)i$$
(38)

have projection only on the the rst component of E₁ and on the rst component of T₂, and are mixed by the operators W and S E] in Eq.(25). Indeed, the sym metric combination of jm₁i and jm₂i yields $j_1^{1_{E_1}}$ i of Eq.(32), while the antisym metric combination yields $j_1^{3_{T_2}}$ i de ned in Eq.(34). Hence, the eigenvalue Eq.(25) reduces to:

where we have taken into account that $W^{(d)} = 0$ since $jn_1 i$ and $jn_2 i$ have no-direct interaction and that the diagonal part of the elective interaction W_e vanishes due to the Pauli principle¹. We performed the sum in Eq.(26) over the states analytically using non renormalized -state energies, which is justiled at least in the weak-coupling regime. As a consequence of the fact that (W_e)_{m m} = 0 the forward scattering term turns out to be given by

$$F_m = (S [E])_{m,m} = \frac{U^2}{8} \frac{1}{2E} + \frac{1}{E + 4t} \quad f [E]$$
 (40)

and it is independent of the pair index m. The rst-order self-energy W m_1 is equal to W m_2 and we defer the reader to Section VI for the proof in a more general case; here we lim it to write the nal result

$$W_{\rm F} = W_{\rm m_1} = W_{\rm m_2} = \frac{3U}{32}$$
 (41)

The o -diagonal matrix elements (W $_{e}$)m $_{1}$ m $_{2}$ = (W $_{e}$)m $_{2}$ m $_{1}$ we [E] are responsible for a spin- ip-like e ective interaction due to the structure of the states m $_{1}$ and m $_{2}$. Perform ing the sum over the states and taking the bare energies E we get

$$w_{e} \ge] = \frac{U^{2}}{32} \frac{1}{E + 4t}$$
 (42)

Hence, the eigenvectors of Eq.(39) are $\frac{1}{p-2}(1;1)$ and $\frac{1}{p-2}(1;-1)$ and correspond to the states

$$j_{1}^{i_{E_{1}}} i = \frac{1}{p_{2}} (j_{n_{1}}i + j_{n_{2}}i) \quad j_{1}^{i_{E_{1}}}i \quad j_{0} (2)i;$$
(43)

$$j_{1}^{3_{T_{2}}} i = \frac{1}{p_{2}} (jn_{1}i \quad jn_{2}i) \quad j_{1}^{3_{T_{2}}} i \quad j_{0} (2)i:$$
(44)

From the symmetric combination we get the singlet belonging to the irrep 1E_1 and the lowest energy $E_{\rm S}$ satis es the equation

$$8t + W_F + f[E_S] + w_e [E_S] = E_S$$
: (45)

A coording to the treatment described in Section IV we write $E_s = 8t + W_F + f E_S + E_S$ so that

$$[\mathbf{E}_{S}] = \mathbf{w}_{e} \quad [\mathbf{E}_{S}] \tag{46}$$

The antisymmetric combination corresponds to the triplet belonging to the irrep T_2 and the lowest energy E $_{\rm T}$ satis es the equation

$$8t + W_F + f[E_T] = E_T$$
: (47)

In this case $[E_T] = w_e [E_T]$ and it coincides with the modulus of $w_e [E_S]$ in standard second-order perturbation theory [23], see Fig(4a).

¹M one generally, (W_e)_{m ;m} = 0 if the m state is a determ inantal state. Let m = ($'_{1;"}$; $'_{2;\#}$) be a pair index containing two spin-orbitals; drawing the diagram for the elective interaction W_e with incoming $'_{1;"}$ and $'_{2;\#}$ and outgoing $'_{1;"}$ and $'_{2;\#}$ one realizes that one of the two spin-orbitals must be occupied twice.

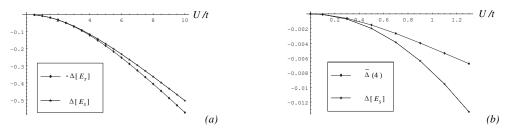


FIG.4. (a) $[E_S]$ and $[E_T]$ versus U=t. We note that for U=t>1 it is evident that $[E_S] \in [E_T]$. (b) Comparison between $[E_S]$ and (4).

In Fig.(4 b) it is reported the comparison between (4), as defined in Eq.(31), and \mathbb{E}_{s} obtained from the canonical transformation. We have exactly tited the 8 points for (4) and \mathbb{E}_{s} by using a polynomial of order 7 in U=t. The ratio r between the quadratic coefficient of \mathbb{E}_{s} and the quadratic coefficient of (4) is r = 1.00003, while the linear coefficients are essentially zero in both cases. We observe that the analytical value j \mathbb{E}_{s} j is 2 times greater than j(4)j for U=t ' 1. This means that the inter-shell interactions and the renormalizations of the state energies have an important weight in determining the right value of \mathbb{E}_{s} . However, what is comfortable is that the analytical approach predicts the right trend of the binding energy: the singlets feel attraction, while triplet repulsion. This is the result we need to apply the canonical transformation to larger and more physical system s.

VI.PAIRING IN NANOTUBE-SUPERCELLS

A.CanonicalTransform ation and Pairing M echanism for (N; N) N anotubes

Recently, Potassium [35] and Lithium [36] have been intercalated in single-and multi-wall carbon nanotubes and a net charge transfer was observed between the alkali-metals and the carbon atoms. Since the intercalation causes a very small structural deformation, we may say that the alkali-metal electrons llthe original bands of the nanotube carrying the system away from half-lling. In this Section we apply the canonical transformation to study the pairing mechanism in the electron-doped ($"_F > 0$) arm chair nanotubes of length l = Ld and periodic boundary conditions. Om itting the band index we choose the m states as determinantal eigenstates of the kinetic energy H₀:

$$c_{k_{1}}^{y}, c_{k_{2}}^{y}; j_{0}(n)i; \quad "(k_{1}); "(k_{2}) > "_{F}$$
(48)

where $_F$ is the Fermi energy and j $_0$ (n)i is the non interacting Fermi sphere with n particles. The rst-order self-energy W $_{\rm m}$ is given by

$$W_{m} = U = a_{jb} k_{jk}^{0} k_{jk}^{0} + \frac{X^{cc}}{k} + \frac{X^{cc}}{j_{1}} (k_{j}^{0};)_{j}^{2} + \frac{X^{cc}}{j_{1}} (k_{j};)_{j}^{2} = U + \frac{n^{2}}{4N L} + \frac{n^{2}}{4N^{2}L^{2}} + \frac{n^{2}}{4N^{2}$$

where $jn i = c_{k_1,i}^y c_{k_2,i}^y j_0(n)i$, the sum s over k and k^0 run over the occupied states and we used the fact that ju(k; j) = 1 = (4N L) for any k and .

W e truncate the expansion of the interacting ground state j $_0$ (n + 2)i of Eq.(17) to the states and a basis for them looks like

$$C_{k_{1}}^{y}, C_{k_{2}}^{y} = C_{k_{3}}, C_{k_{4}}^{y}, j_{0}(n) \downarrow; (k_{1}); (k_{2}); (k_{4}) > T_{F} > T(k_{3}); = T; \# :$$
(50)

In this scheme of approximation, we want to obtain the electric interaction between the electrons forming the W = 0 pairs studied in Section III. Projecting on the interp A_2 the vanishing momentum pair j (k)i $c_{k,m}^{j}c_{k,m}^{j}c_{k,m}^{j}j_{0}$ (n)iwe get from Eq.(26)

$$h^{[\mathbb{A}_{2}]}(k) \not \exists \mathbb{E}] j^{[\mathbb{A}_{2}]}(k^{0}) \dot{i} = 2 (k^{0})^{\frac{N}{2}cc} \not \overset{\mathbb{A}^{c}}{\mathbb{P}} \frac{\binom{\mathbb{W}(k+p-q)}{\mathbb{W}(k+p+q)} (\mathbb{W}(k;p;k+p-q;q))^{\frac{2}{2}}}{\mathbb{W}(k+p+q)} + \frac{\mathbb{W}(k+p+q)}{\mathbb{W}(p)} (\mathbb{W}(p) + \mathbb{W}(q) + \mathbb{W}(k)) = \frac{\mathbb{W}(p)}{\mathbb{W}(p)} + \frac{\mathbb{W}(q)}{\mathbb{W}(p)} + \frac{\mathbb{W}(q)}{\mathbb{W}(q)} = \frac{\mathbb{W}(q)}{\mathbb{W}(q)} + \frac{\mathbb{W}(q)}{\mathbb{W}(q)} + \frac{\mathbb{W}(q)}{\mathbb{W}(q)} + \frac{\mathbb{W}(q)}{\mathbb{W}(q)} + \frac{\mathbb{W}(q)}{\mathbb{W}(q)} + \frac{\mathbb{W}(q)}{\mathbb{W}(q)} = \frac{\mathbb{W}(q)}{\mathbb{W}(q)} + \frac{\mathbb{W}(q$$

where we have taken into account Eq.(50) for the states and we set E⁰ = E, which is justiled at least in the weak-coupling regime. The sum s are over occupied p and empty q. Since $"_F > 0$, we om itted the band index + of the electron eigenenergies ", while we sum over the band index of the virtual hole. The vertex U is given by Eq.(11) where refers to the B bch-function depending on p, while all the other band indices are intended to be +. The rst term on the rhs. of Eq.(51) is the forward scattering contribution F (k), while the second term represents the electric interaction W electric (k;k⁰). We may see that standard perturbation theory yields the arithmetic mean of the two unperturbed lim its E ! 2" (k) and E ! 2" (k⁰). In particular, the forward scattering F in Eq.(51) coincides with the second-order self-energy of the one-particle propagator in the same lim it.

W e em phasize that Eq.(51) is characterized by a sym m etry-induced quantum mechanical interference of several terms. This interference produces a partial cancellation, and the absolute value of the result is typically much smaller than individual contributions. This means that the interaction is dinamically small for W = 0 pairs: they have no direct interactions (that is $W^{(d)}$, de ned in Eq.(27), is zero for W = 0 pairs), and because of the interference the elective interaction is reduced compared to what one could expect by a rough order-of-magnitude estimate. However, the presence of the theta functions and the anisotropy of the integrands prevent a total cancellation. Substituting Eqs.(49-51) into Eq.(25), we cast the result in the form of a Cooper-like Schrödinger equation

$$[2"(k) + W_{F} + F(k)] a_{k} + W_{e} (k;k^{0}) a_{k^{0}} = E a_{k};$$

$$(52)$$

for a self-consistent calculation of E (since W_e and F are E -dependent). The indices k and k⁰ run over 1=4 of the empty part of the FBZ and we denoted such a set of wavevectors as D =4. We are interested in the possibility that $E = 2"_F + W_F + F_{min}(k_F) +$, with a positive binding energy of the W = 0 pair; here $F_{min}(k_F)$ is the minimum value of F (k) among the k_F -wavevectors on the Ferm i surface to be determined self-consistently with the eigenvalue E.

We have performed numerical estimates of by working on supercells of 2N $L = N_c$ cells. Here we solved the Cooper-like equation in a virtually exact way for N up to 6 and L up to 32. The results have been reported in Table V a, V b, V c and V d where the hopping parameter t = 1 eV. As a reasonable value, we have taken U = t = 1.7 which is of the correct order of magnitude for graphite [37] [38]. In line with our previous nding in the small (1,1) cluster, $W = 0 A_2$ singlets show pairing. The calculations are performed with the Fermi energy "F varying between 0.5 eV and 1.2 eV (half lling corresponds to "F = 0). We see that the binding energy of the pairs decreases monotonically both with the radius and the length of the tube.

We need to work away from half lling in order to operate our mechanism; on the other hand, close to half lling the system is a Luttinger liquid down to extrem ely low tem peratures where a gap could open [14].

L N	V	L N	V	LN	
10 2 3	12.0 0.43	10 4	6.3 0.37	10 6	4.0
20 2 3	5.7 0.38	20 4	3.1 0.38	20 6	2.4
32 2 3	3.6 0.35	32 4	2.0 0.35	32 6	1.5

Table V a. D ata at " $_{\rm F}$ = 0.5 eV; is in meV; V is in eV, t = 1 eV and U = 1.7 eV.

L	Ν		V	I	J	Ν		V	L	Ν		V
10	2	11.6	0.42	1	.0	4	6.0	0.40	10	6	4.2	0.38
20	2	6.0	0.40	2	0	4	3.0	0.40	20	6	2.2	0.36
32	2	3.7	0.36	3	32	4	2.0	0.43	32	6	1.1	0.30

Table V b. D ata at "_F = 0:8 eV; is in m eV; V is in eV, t = 1 eV and U = 1:7 eV.

L N V	L N	V	L N	V
10 2 11.1 0.40	10 4	6.5 0.24	10 6	4.4 0.17
20 2 6.0 0.40	20 4	2.9 0.15	20 6	3.5 0.25
32 2 3.9 0.38	32 4	1.8 0.14	32 6	1.6 0.18

Table V.c. Data at " $_{\rm F}$ = 1:0 eV; is in meV; V is in eV, t = 1 eV and U = 1:7 eV.

L	Ν		V
10	2	10.5	0.40
20	2	6.0	0.44
32	2	3.9	0.45

Table V d. D ata at " $_{\rm F}$ = 1:2 eV; is in meV; V is in eV, t = 1 eV and U = 1:7 eV.

B.Extrapolation to large L

W ith supercell sizes $N_c > 400$ num erical calculations become hard. Since we are concerned with the asymptotic behaviour for xed N and L ! 1 and (N;L) depends on N and L in a complicated way, we need a method to make reliable extrapolations of the num erical results. To this end, like in previous work [20], [31] we de ne the A verage E ective Interaction V. This is such that setting in Eq.(52) W_e = $\frac{V}{N_c}$, with a constant V > 0 for all k and k⁰ in D=4, one obtains the correct value of . In other terms, once the binding energy is known by solving Eq.(52), the constant V must be chosen in such a way that

$$\frac{1}{V} = \frac{1}{N_{C}} \frac{X}{\sum_{k \ge D = 4} \frac{1}{[2''(k) + F(k)]} \frac{1}{[2''_{F} + F_{min}(k_{F})]} (N;L)};$$
(53)

In Table V a, V b, V c and V d. we have reported the value of V which remains fairly stable around 0:4 eV and does not drop to 0 in the lim it of large L. Therefore V must be interpreted as a characteristic energy scale of the system which is largely independent on the Ferm i energy and on the radius. W e have num erically observed that $F(k) = F_{m in}(k_F)j$; hence we may extrapolate the asymptotic value of from Eq.(53) by dropping the di erence F(k) = $F_{m in}(k_F)$ and taking the lim it L ! 1. The domain is extended to D and the result is divided by 4. Since k_x is the component along the tube axis, we convert the sum mation into an integral:

$$\frac{1}{V} = \frac{1}{8N} \frac{1}{2} \int_{k_{\rm H}}^{X} dk_{\rm x} \frac{("(k_{\rm x};k_{\rm y}))}{2("(k_{\rm x};k_{\rm y}))} \int_{k_{\rm H}}^{{\rm y}} dk_{\rm x} \frac{((k_{\rm x};k_{\rm y}))}{2(m(k_{\rm x};k_{\rm y}))} \int_{k_{\rm H}}^{{\rm y}} dk_{\rm x} \frac{((k_{\rm x};k_{\rm y}))}{2(m(k_{\rm x};k_{\rm y}))} \int_{k_{\rm H}}^{{\rm y}} dk_{\rm x} \frac{((k_{\rm x};k_{\rm y}))}{2(m(k_{\rm x};k_{\rm y}))} \int_{k_{\rm H}}^{{\rm y}} dk_{\rm x} \frac{((k_{\rm x};k_{\rm y}))}{2(m(k_{\rm x};k_{\rm y}))} \int_{k_{\rm H}}^{{\rm y}} dk_{\rm x} \frac{(k_{\rm x};k_{\rm y})}{2(m(k_{\rm x};k_{\rm y}))} \int_{k_{\rm H}}^{{\rm y}} dk_{\rm x} \frac{(k_{\rm x};k_{\rm y})}{2(m(k_{\rm x};k_{\rm y}))} \int_{k_{\rm H}}^{{\rm y}} dk_{\rm x} \frac{(k_{\rm x};k_{\rm y})}{2(m(k_{\rm x};k_{\rm y}))} \int_{k_{\rm y}}^{{\rm y}} dk_{\rm x} \frac{(k_{\rm x};k_{\rm y})}{2(m(k_{\rm x};k_{\rm y}))} \int_{k_{\rm y}}^{{\rm y}} dk_{\rm x} \frac{(k_{\rm y};k_{\rm y})}{2(m(k_{\rm x};k_{\rm y}))} \int_{k_{\rm y}}^{{\rm y}} dk_{\rm x} \frac{(k_{\rm y};k_{\rm y})}{2(m(k_{\rm x};k_{\rm y}))} \int_{k_{\rm y}}^{{\rm y}} dk_{\rm x} \frac{(k_{\rm y};k_{\rm y})}{2(m(k_{\rm x};k_{\rm y}))} \int_{k_{\rm y}}^{{\rm y}} dk_{\rm y} \frac{(k_{\rm y};k_{\rm y})}{2(m(k_{\rm x};k_{\rm y}))} \frac{(k_{\rm y};k_{\rm y})}{2(m(k_{\rm x};k_{\rm y}))} \int_{k_{\rm y}}^{{\rm y}} dk_{\rm y} \frac{(k_{\rm y};k_{\rm y})}{2(m(k_{\rm y};k_{\rm y}))} \frac{(k_{\rm y};k_{\rm y})}{2(m(k_{\rm y};k_{\rm y})} \frac{(k_{\rm y};k_{\rm y})}{2(m(k_{\rm y};k_{\rm y}))} \frac{(k_{\rm y};k_{\rm y})}{2(m(k_{\rm y};k_{\rm y}))} \frac{(k_{\rm y};k_{\rm y})}{2(m(k_{\rm y};k_{\rm y})} \frac{(k_{\rm y};k_{\rm y})}{2(m(k_{\rm y};k_{\rm y}))} \frac{(k_{\rm y};k_{\rm y})}{2(m(k_{\rm y};k_{\rm y})} \frac{(k_{\rm y};k_{\rm y})}{2(m(k_{\rm y};k_{\rm y}))} \frac{(k_{\rm y};k_{\rm y})}{2(m(k_{\rm y};k_{\rm y})} \frac{(k_{\rm y};k_{\rm y})}{2(m(k_{\rm y};k_{\rm y})} \frac{(k_{\rm y};k_{\rm y})}{2(m(k_{\rm y};k_{\rm y}))} \frac{(k_{\rm y};k_{\rm y})}{2(m($$

with $_{asym \, pt}(N) = \lim_{L \mid 1} (N; L)$. We solved the above equation for the unknown $_{asym \, pt}(N)$ for several values of N and "_F, using a typical value V 0:4 eV obtained from the calculations in supercells. We found that $_{asym \, pt}$ is strongly dependent on the lling at xed N. Rem arkably, there exists an optimal doping at the Fermi energy "_F ' 1 eV where $_{asym \, pt}(N)$ is appreciably di erent from zero, while $_{asym \, pt}$ is strongly suppressed far from it for N > 4, see Fig.(5.a).

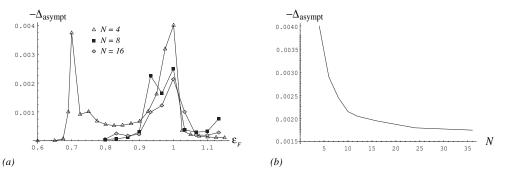


FIG.5. Results of the canonical transform ation approach with t = 1 eV and U = 1:7 eV. (a) $_{asym\,pt}$ as a function of the Ferm i energy "_F for N = 4 (em pty triangles), N = 8 (black boxes) and N = 16 (grey diamonds). The Ferm i energy varies in the range 0:6 1:2. (b) $_{asym\,pt}$ as a function of N for N in the range 4 36 and "_F = 1 eV.

The existence of an optim al doping can be understood by looking at the density of states (") and at the integrand $1=[2(" "_F) _{asym\,pt}] g(")$ in Eq.(54). From Fig.(6) we see that (") has an absolute maximum at " = 1 eV, which is rem in scent of the Van H ove singularity in the graphite sheet, and exhibits well-de ned oscillations as a function of the nanotube radius [39]. On the other hand, g(") is peaked at " = "_F. Therefore, for "_F' 1 eV we have a synergy which leads to an absolute maximum of _____asym_pt. The prediction of

an optim alloping follows from Eq.(54) and is therefore largely mechanism-independent. A trend sim ilar to the one shown in Fig.(5b) was reported by Benedict et al. [40], although they considered a phonon-driven mechanism.

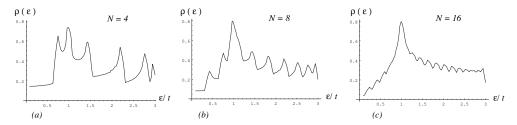


FIG.6. Density of states in the (4;4) (a), (8;8) (b) and (16;16) (c) nanotube. (") is in eV 1 .

 $a_{asym pt}$ (N) decreases m onotonically as the radius $p_{\overline{3}dN} = 2$ of the At the optim aldoping we observe that tube increases, see Fig.(5 b). However, in the limit of large N , $_{asym pt}$ (N) remains stable around 1.7 meV and may be interpreted as the binding energy of the W = 0 pair in an optimally doped graphite sheet. By a rough order of m agnitude estim ate, we may say that the superconducting critical Tem perature predicted by our approach at " $_{\rm F}$ = 1 eV (which corresponds to a number of electrons per graphite atom of 1.25) is asympt (1) 10 20 K. These results m ay be compared with the available experimental data on the T alkali-graphite intercalation compounds (GIC). There is experimental evidence that the critical Temperature T_c in a kali-G IC $C_x M$ (where M is a given a kalimetal) grows as x decreases [41]. The number of electrons per graphite atom f is related to x by an empirical form ula [42] f = -x where is the fractional charge transfer. A typical value for is 0.5 0.6 [43] and hence the lling f = 1.25 corresponds to the alkali-G IC 's C_2M . Under high-pressure, high m etal concentration samples such as C₆K, C₃K, C₄Na, C₂Na, C₂Na, C₂Li have been synthesized; for C_2N a the value of T_c is 5 K while for C_2Li , $T_c=1.9$ K; in both cases the superconducting critical Tem perature is of the same order of m agnitude of $_{asympt}$ (1). Quite recently Potassium [35] and Lithium [36] have been intercalated also in single- and multi-wall carbon nanotubes up to high concentration (the highest m etal concentration was obtained with Lithium in C_2Li). Our mechanism predicts that the binding energy of the W = 0 pairs is bigger in nanotubes than in graphite sheets and this suggests a higher critical Tem perature for the form er, see Fig(5 b). This is also supported by the measurements of a T_{\circ} 15 K in the 4 Angstrom SW NT by Tang et al. [5].

V II. C O N C LU S IO N S

Currently, carbon nanotubes superconduct at much lower tem peratures than high- T_c Cuprates and the two kinds of materials are apparently quite di erent. However, symmetry arguments based on the W = 0 theorem tell us that, despite the obvious di erences, part of the story must be the same, i.e. by a suitable choice of D irac's characters the on-site C oulom b interaction is utterly turned o . This produces the singlet pairing and constrains the ground state spin-orbital symmetry of the interacting system . We presented analytic expressions for the elective interaction and obtained the binding energy for (N;N) arm chair nanotubes; in the case N = 1 we veried these predictions numerically and got high-precision agreement.

A lthough the results presented in this paper cannot be quantitatively compared with the experim etal data, the order of magnitude of the pair binding energy agrees with experiment. Furthermore, the decreasing of the binding energy with N is suggested by recent measurements on nanotubes with diameter of few Angstrom [5].

The paired state we have obtained here is essentially two-dimensional, that is the transverse direction is crucial to have a non-Abelian sym metry group and hence W = 0 pairs; the pairing mechanism uses degenerate electronic states that exist in 2d away from half lling. This opens up the interesting possibility that two distinct superconducting order parameters appear in the phase diagram, if it turns out that close to half-lling there is another one due to a breakdown of the Luttinger liquid.

REFERENCES

- [1] S. Lijim a, Nature (London) 354, 56 (1991).
- [2] M. Bockrath, D. H. Cobden, J. Lu, A. G. Rinzler, R. E. Sm alley, L. Balents and P. L. M œ uen, Nature (London) 397, 598 (1999); Z. Yao, H. W. C. Postma, L. Balents and C. Dekker, Nature (London) 402, 271 (1999); H. W. C. Postma, M. de Jonge, Z. Yao and C. Dekker, Phys. Rev. B 62, R10653 (2000).
- [3] A.Y.Kasum ov, R.Deblock, M.Kociak, B.Reulet, H.Boukiat, I.I.Khodos, Yu.B.Gorbatov, V.T. Volkov, C.Journet and M.Burghard, Science 284, 1508 (1999); see also A.Yu.Kasum ov, in Proceedigs of the School and W orkshop on Nanotubes and Nanostructures 2000, Santa Margherita diPula (Ca), Italy.
 [4] A.F.Morpurgo, J.Kong, C.M. Marcus and H.Dai Science 286, 263 (1999).
- [5] Z.K. Tang, Lingyum Zhang, N.W ang, X.X. Zhang, G.H.W en, G.D. Lee, J.N.W ang, C.T. Chan and
- Ping Sheng, Science 292, 2462 (2001).
- [6] M. Kociak, A. Yu. Kasum ov, S. Gue'ron, B. Reulet, I. I. Khodos, Yu. B. Gorbatov, V. T. Volkov, L. Vaccarini and H. Bouchiat, Phys. Rev. Lett. 86, 2416 (2001).
- [7] Jeroen W. G. Wildoer, L.C. Venem a, A.G. Rinzler, R.E. Sm alley and C.Dekker, Nature (London) 391, 59 (1998); T.W. Odom, J.Huang, P.Kim and C.M. Lieber, Nature (London) 391, 62 (1998).
- [8] N. Ham ada, S. Sawada and A. O schiyam a, Phys. Rev. Lett. 68, 1579 (1992).
- [9] X.Blase, Lorin X.Benedict, Eric L.Shirley, and Steven G.Louie, Phys. Rev. Lett. 72, 1878 (1994); C.
 L.K ane and E.J.M ele, ibid, 78, 1932 (1997).
- [10] S. J. Tans, M. H. Devoret, H. J. Dai, A. Thess, R. E. Smalley, L. J. Geerligs and C. Dekker, Nature (London) 386, 474 (1997).
- [11] Marc Bockrath, David H. Cobden, Paul L. McEuen, Nasreen G. Chopra, A. Zettl, Andreas Thess, and R.E. Sm alley, Science 275, 1922 (1997).
- [12] S.Bellucci and J.Gonzalez, Phys. Rev. B 64, 201106 (2001).
- [13] L.Balents and M.P.A.Fisher, Phys. Rev. B 55, R 11973 (1997).
- [14] Jeno Solyom, in Proceedigs of the School and W orkshop on N anotubes and N anostructures 2000, Santa M argherita di Pula (Ca), Italy.
- [15] Y.A.Krotov, D.H.Læ and S.G.Louie, Phys. Rev. Lett. 78, 4245 (1997).
- [16] R.Egger and A.O.Gogolin, Phys. Rev. Lett. 79, 5082 (1997).
- [17] H.Yoshioka and A.A.Odintsov Phys. Rev. Lett. 82, 374 (1999).
- [18] A. Sedeky, L.G. Caron and C. Bourbonnais, Phys. Rev. B 65, 140515 (2002).
- [19] J.G onzalez, cond-m at/0204171.
- [20] M ichele C ini, G ian luca Stefanucci and A dalberto Balzarotti, Eur. Phys. J. B 10, 293 (1999).
- [21] Michele Cini, Enrico Perfetto and Gianluca Stefanucci, Eur. Phys. J. B 20, 91 (2001).
- [22] W .Kohn and J.M .Luttinger, Phys. Rev. Lett. 15, 524 (1965).
- [23] Michele Cini and Adalberto Balzarotti, Phys. Rev. B 56, 14711 (1997).
- [24] M ichele C ini and G ianluca Stefanucci, J. Phys.: Condens. M atter 13, 1279 (2001).
- [25] M ichele C ini and G ianluca Stefanucci, Solid State Commun. 117, 451 (2001).
- [26] Gianluca Stefanucci and Michele Cini, J. Phys.: Condens. Matter 14, 2653 (2002).
- [27] G ianluca Stefanucci and M ichele C ini, accepted by the Phys. Rev. B .
- [28] M ichele C ini, A dalberto Balzarotti, R a aella Brunetti, M aria G in elli and G ianluca Stefanucci, Int. J. M od. Phys. B 14, 2994 (2000).
- [29] Michele Cini, Gianluca Stefanucci and A. Balzarotti, Solid State Commun. 109, 229 (1999).
- [30] R.Citro and M.Marinaro, Z.Phys.B 103 153 (1997).
- [31] W .Fettes and I.M orgenstern, Eur. Phys. J.B 9, 9509 (1996).
- [32] J.E.Hirsch, S.Tang, E.Loh and D.J.Scalapino, Phys. Rev. Lett. 60, 1668 (1988).
- [33] C.A.Balseiro, A.G.Rojo, E.R.Gagliano and A.Alascio, Phys. Rev. B 38, 9315 (1988).
- [34] M ichele C ini, A dalberto Balzarotti and G ianluca Stefanucci, Eur. Phys. J. B 14, 269 (2000).
- [35] M.Bockrath, J.Hone, H.Zettl, P.L.M Œuen, A.G.Rinzler and R.E.Sm alley, Phys. Rev. B 61, R10606 (2000).
- [36] B.Gao, A.Kleinhammes, X.P.Tang, C.Bower, L.Fleming, Y.Wu and O.Zhou, Chem. Phys. Lett. 307, 153 (1999); J.Zhao, A.Buldum, J.Han and J.Ping Lu, Phys. Rev. Lett. 85, 1706 (2000).
- [37] M.P.Lopez Sancho, M.C.M unoz and L.Chico, Phys. Rev. B 63, 165419 (2001).

- [38] A.L.Tchougreef and R.Ho man, J.Phys.Chem. 96, 8993 (1992).
- [39] M.S.Ferreira, T.G.Dargam, R.B.M uniz and A.Latge', Phys. Rev. B 63, 245111 (2001).
- [40] Lorin X. Benedict, V incent H. Crespi, Steven G. Louie and Marvin L. Cohen Phys. Rev. B 52, 14935 (1995).
- [41] J.T.Belash, O.V.Zharikov and A.V.Pal'nichenko, Solid State Comm. 63, 153 (1987); J.T.Belash, A.
 D.Bronnikov, O.V.Zharikov and A.V.Pal'nichenko, Solid State Comm. 64, 1445 (1987); J.T.Belash,
 A.D.Bronnikov, O.V.Zharikov and A.V.Pal'nichenko, Solid State Comm. 69, 921 (1989).
- [42] U.M izutani, T.Kondow and T.B.M assalski, Phys. Rev. B 17, 3165 (1978).
- [43] R.A.Jishi, M.S.D resselhaus, Phys. Rev. B 21, 12465 (1992).
- [44] Hannay et al. Phys. Rev. 14, 225 (1965)