Controlling collapse in Bose-E instein condensates by tem poralm odulation of the scattering length

Fatkhulla Kh. Abdullaev^{1;2}, Jean Guy Caputo^{3;4}, Roberto A. Kraenkel¹, and Boris A. M alom $ed^{1;5}$

¹ Instituto de Fisica Teorica { UNESP, R. Pam plona 145, 01405-900 Sao Paulo, Brazil

² Physical-Technical Institute, U zbek A cadem y of Sciences, 2-b M avlyanov str., 700084 Tashkent, U zbekistan ¹

³ Laboratoire de M athem atiques IN SA de Rouen, BP 8, 76131 M ont-Saint-A ignan cedex, France²

⁴ Laboratoire de Physique theorique et m odelisation, Universite de Cergy-Pontoise and C N R S.

⁵D epartm ent of Interdisciplinary Studies, Faculty of Engineering, TelAviv University, TelAviv 69978, Israel³

A bstract

We consider, by means of the variational approximation (VA) and direct numerical simulations of the Gross-Pitaevskii (GP) equation, the dynamics of 2D and 3D condensates with a scattering length containing constant and harmonically varying parts, which can be achieved with an acmagnetic eld tuned to the Feshbach resonance. For a rapid time modulation, we develop an approach based on the direct averaging of the GP equation, without using the VA. In the 2D case, both VA and direct simulations, as well as the averaging method, reveal the existence of stable self-con ned condensates without an external trap, in agreement with qualitatively similar results recently reported for spatial solitons in nonlinear optics. In the 3D case, the VA again predicts the existence of a stable self-con ned condensate without a trap. In this case, direct simulations demonstrate that the stability is limited in time, eventually switching into collapse, even though the constant part of the scattering length is positive (but not too large). Thus a spatially uniform acmagnetic eld, resonantly tuned to control the scattering length, may play the role of an elective trap con ning the condensate, and sometimes causing its collapse.

¹ perm anent address

² perm anent address

³ perm anent address

1 Introduction

C ollisions between atom s play a crucially in portant role in the dynam ics of B ose-E instein condensates (BECs). As is commonly known, the collisions are accounted for by the cubic term in the corresponding G ross-P itaevskii (GP) equation that describes BEC dynam ics in the mean-eld approximation. The coe cient in front of the cubic term, proportional to the collision scattering length, may be both positive and negative, which corresponds, respectively, to repulsive and attractive interactions between the atom s [1]. In the case of an attractive interaction, a soliton may be formed in an electively one-dimensional (1D) condensate [2]; however, in 2D and 3D cases the attraction results in the collapse of the condensate (weak and strong collapse, respectively [3]) if the number of atom s exceeds a critical value [1].

Recently developed experimental techniques [4] make it possible to electively control the sign of the scattering length using an external magnetic eld because the interaction constant can be changed through the Feshbach resonance [5]. This technique makes it possible to quickly reverse (in time) the sign of the interaction from repulsion to attraction, which gives rise, via the onset of collapse, to an abrupt shrinkage of the condensate, followed by a burst of emitted atom s and the form ation of a stable residual condensate [4].

A natural generalization of this approach for controlling the strength and sign of the interaction between atom s and, thus, the coe cient in front of the cubic term in the corresponding GP equation, is the application of a magnetic eld resonantly coupled to the atom s and consisting, in the general case of dc and ac com ponents. The dynam ical behavior of 2D and 3D condensates in this case is then an issue of straightforw and physical interest, as it m ay be readily in plem ented in experim ents. This is the subject of the present work.

It is noteworthy that, in the 2D case, this issue is similar to a problem which was recently considered in nonlinear optics for (2+1)D spatial solitons (i.e., self-con ned cylindrical light beam s) propagating across a nonlinear bulk medium with a layered structure, so that the size [6] and, possibly, the sign [7] of the Kerr (nonlinear) coe cient are subject to a periodic variation along the propagation distance (it plays the role of the evolutional variable, instead of time, in the description of optical spatial solitons). The same optical model makes also sense in the (3+1)D case, because it applies to the propagation of \light bullets" (3D spatiotem poral solitons [8]) through the layered medium [7]. We will dem onstrate below that the results obtained for the BEC dynam ics in the GP equation involving both a dc and ac nonlinearity are indeed similar to ndings reported in the fram ework of the abovem entioned opticalm odel. To the best of our know ledge, a GP equation with a rapid time-periodic modulation of this type is proposed in this work for the rst time. P reviously, a quasi-1D m odel was considered in which the BEC stability was a ected by a rapid tem poralm odulation applied to the trapping potential (rather than to the spatially uniform nonlinearity coe cient) [9] and the macroscopic quantum interference and resonances have been studied in [10]. Resonances in 2D and 3D BEC with periodically varying atom ic scattering length has been considered in [11, 12].

The paper is organized as follows. In section 2, we form ulate the model to be considered in this work and VA which will be employed to analyze the model. In section 3, variational and num erical results are presented for the 2D case (the analysis based on VA also employs the K apitsa averaging procedure). Both approaches demonstrate the existence of a stable self-sustained condensate, in a certain region of parameter space, so that the condensate can be electively conned and maintained by means of a spatially uniform resonant ac magnetic eld, without any trapping potential. In section 3, we also develop an alternative analytical approach, based on the application of the averaging procedure directly to the GP equation, without using the VA. Results produced by this approach connet those obtained by means of VA. In section 4, we show that the results for the 3D case are essentially di erent from the ones in the 2D case. Here VA also predicts the possibility of a stable condensate, while direct simulations demonstrate that the stability is limited in time, nally giving way to collapse; a noteworthy fact is that, while VA per se still provides reasonable results in the 3D case, the averaging procedure, if com – bined with VA, may yield completely wrong predictions in this case. A nontrivial feature demonstrated by direct simulations in the 3D case is that the ac component of the nonlinearity may give rise to collapse even in the case when the dc (constant) component corresponds to repulsion. The paper is concluded by section 5.

2 The model and variational approximation

 ${\tt W}$ e take the mean-eld GP equation for the single-particle wave function in its usual form ,

$$i\hbar\frac{\theta}{\theta t} = \frac{\hbar^2}{2m} + gjj^2 ; \qquad (1)$$

where is the 2D or 3D Laplacian, r is the corresponding radial variable and $g = 4 h^2 a_s = m$, where a_s , m are respectively the atom is scattering length and m ass. A s indicated above we will assume the scattering length to be time modulated so that the nonlinear coecient in Eq. (1) takes the form $g = g_0 + g_1 \sin(t)$, where a_0 and a_1 are the amplitudes of dc and ac parts, and is the ac-modulation frequency.

U sually an external trapping potential is included to stabilize the condensate. We have om itted it because it does not play an essential role. This is also the case in some other situations, e.g., the form ation of a stable Skyrm ion in a two-component condensate [13]. In fact, we will demonstrate that the temporal modulation of the nonlinear coe cient, com bining the dc and ac parts as in Eq. (2) may, in a certain sense, replace the trapping potential. A nother caveat concerning the present model is that the frequency of the ac drive must be chosen far enough from resonance with any transition between the ground state of the condensate and excited states, otherw ise the mean- eld description based on the GP equation will not be adequate.

We now cast Eq. (1) in a norm alized form by introducing a typical frequency $2gn_0=h$, where n_0 is the condensate density and rescale the time and space variables as $t^0 = tr^0 = r 2m = h$. This leads to the following equation where the ⁰ have been om itted

$$i\frac{\theta}{\theta t} = \frac{\theta^2}{\theta r^2} + \frac{D}{r} \frac{1}{\theta r} \frac{\theta}{\theta r} \qquad [0 + 1\sin(t)]j\hat{j}; \qquad (2)$$

in which it is implied that depends only on t and r, D = 2 or 3 is the spatial dimension, $_{0;1}$ $g_{0;1} = (h), ! = .$

Note that $_0 > 0$ and $_0 < 0$ in Eq. (2) correspond, respectively, to the self-focusing and self-defocusing nonlinearity. Rescaling the eld , we will set j_0 j 1, so that $_0$ remains a sign-de ning parameter.

The next step is to apply the VA to Eq. (2). This approximation was originally proposed [14] and developed in nonlinear optics, rst for 1D problem s and, later for multi-dimensional models (see a recent review [15]). A similar technique was elaborated for the description of the multidimensional BEC dynamics based on the GP equation. [16].

To apply VA in the present case, we notice that the Lagrangian density generating Eq. (2) is

L() =
$$\frac{i}{2} \frac{0}{0t} \frac{0}{0t} \frac{0}{0t} \frac{0}{0t} + \frac{1}{2} (t)j\frac{1}{j};$$
 (3)

where (t) $_0 + _1 \sin (!t)$, and the asterisk stands for the complex conjugation. The variational ansatz for the wave function of the condensate is chosen as the G aussian [14],

$$_{g}(r;t) = A(t) \exp \frac{r^{2}}{2a^{2}(t)} + \frac{1}{2}ib(t)r^{2} + i(t);$$
 (4)

where A;a;b and are, respectively, the amplitude, width, chirp and overall phase, which are assumed to be real functions of time. We did not include the degree of freedom related to the coordinate of the condensate's center, as the trapping potential, although not explicitly included into the model, is assumed to prevent the motion of the condensate as a whole.

Following the standard procedure [15], we insert the ansatz into the density (3) and calculate the elective Lagrangian,

$$L_{e} = C_{D} \qquad L(g) r^{D-1} dr;$$
(5)

where $C_D = 2$ or 4 in the 2D or 3D cases, respectively. Finally the evolution equations for the time-dependent parameters of the ansatz (4) are derived from L_e using the corresponding Euler – Lagrange equations. Subsequent analysis, as well as the results of direct num erical simulations, are presented separately for the 2D and 3D cases in the two following sections.

3 The two-dim ensional case

3.1 Variational approximation

In the 2D case, the calculation of the e ective Lagrangian (5) yields

$$L_{e}^{(2D)} = \left(\frac{1}{2}a^{4}A^{2}b a^{2}A^{2} - A^{2} a^{4}A^{2}b^{2} + \frac{1}{4}(t)a^{2}A^{4}\right);$$
(6)

where the overdot stands for the time derivative. The Euler-Lagrange equations following from this Lagrangian yield, the conservation of the number of atom sN in the condensate,

$$A^2 a^2 \quad N = const; \tag{7}$$

an expressions for the chirp and the width,

a = 2ab; b =
$$\frac{2}{a^4}$$
 2b² $\frac{(t)N}{2a^4}$;

and a closed-form evolution equation for the width:

$$\frac{d^2 a}{dt^2} = \frac{2(2 \quad (t)N = 2)}{a^3};$$
(8)

which we rewrite as

$$\frac{d^2 a}{dt^2} = \frac{+\sin(!t)}{a^3};$$
(9)

2 (
$$_{0}N = (2)$$
 2); $_{1}N = :$ (10)

In the absence of an ac component, = 0, Eq. (9) conserves the energy $E_{2D} = \underline{a}^2$ a 2 =2. Obviously, E_{2D} ! 1 as a ! 0, if > 0, and E_{2D} ! +1 as a ! 0, if < 0. This means that, in the absence of the ac component, the 2D pulse is expected to collapse if > 0, and to spread out if < 0. The case = 0 corresponds to the critical num ber of particles in the condensate (the so-called \Tow nes soliton"). Note that a num erically exact value of the critical num ber is (in the present notation) N = 1:862 [3], while the variational equation (10) yields N = 2 (if $_0 = +1$).

It is natural to specially consider the case when the ac component of the nonlinear coe cient oscillates at a high frequency. In this case, Eq. (9) can be treated analytically by means of the K apitsa averaging method. To this end, we set a(t) = a + a, with j a j < j a j where a varies on a slow time scale and a is a rapidly varying function with a zero mean value. A first straightforward manipulations, we derive the following equations for the slow and rapid variables,

$$\frac{d^2}{dt^2}a = (a^3 + 6a^5 a^2) 3 hasin(!t)ia^4;$$
(11)

$$\frac{d^2}{dt^2} a = 3 a a^4 + \sin(!t) a^3:$$
(12)

where h::: i stands for averaging over the period $2 = ! \cdot A$ solution to Eq. (12) is

$$a(t) = \frac{\sin(!t)}{a^3(!^2 + 3a^4)};$$
(13)

the substitution of which into Eq. (11) yields the nalevolution equation for the slow variable,

$$\frac{d^2}{dt^2}a = a^3 \qquad \frac{3^2}{(!^2a^4+3)^2} + \frac{3}{2}\frac{2}{!^2a^4+3} :$$
(14)

To exam ine whether collapse is enforced or inhibited by the ac component of the nonlinearity, one may consider Eq. (14) in the limit a ! 0. In this limit, the equation reduces to

$$\frac{d^2}{dt^2}a = (+ \frac{2}{6})a^3:$$
(15)

It im m ediately follows from Eq. (15) that, if the amplitude of the high-frequency ac component is large enough, $^2 > 6^{-2}$, the behavior of the condensate (in the lim it of sm all a) is exactly opposite to that which would be expected in the presence of the dc component only: in the case > 0, bounce should occur rather than collapse, and vice versa in the case < 0.

On the other hand, in the limit of large a, Eq. (14) takes the asymptotic form $d^2a=dt^2 = a^3$, which shows that the condensate remains self-con ned

in the case > 0 i.e., if the number of atom s exceeds the critical value. This consideration is relevant if a though being large remains smaller than the lim it im posed by an external trapping potential, should it be added to the model. Thus, these asymptotic results guarantee that Eq. (14) gives rise to a stable behavior of the condensate, both the collapse and decay (spreading out) being ruled out if

$$> \frac{p}{6} > 0:$$
 (16)

In the experiments with for example with ⁷Li with the critical number 1500 atoms if we have initially 1800 atoms (i.e. N = 2 = 2.2) to stabilize the condensate this means that the atom is scattering length for $_0 = 1$ should be harmonically modulated with the amplitude = 0.98. In fact, the conditions (16) ensure that the right-hand side of Eq. (14) is positive for smalla and negative for large a. This implies that Eq. (14) must give rise to a stable xed point (FP). Indeed, when the conditions (16) hold, the right-hand side of Eq. (14) vanishes at exactly one FP,

$$!^{2}a^{4} = \frac{3^{2}}{4} + \frac{3}{3} \frac{3^{4}}{16^{2}} + \frac{3}{3} \frac{3^{4}}{16^{2}} + \frac{3}{3} \frac{3}{16} (17)$$

which can be easily checked to be stable through the calculation of an eigenfrequency of sm all oscillations around it.

D irect num erical simulations of Eq. (9) produce results (not shown here) which are in exact correspondence with those provided by the averaging method, i.e., a stable state with a (t) performing sm all oscillations around the point (17). The 3D situation shows a drastic di erence because this correspondence breaks down, as shown in the next section.

For the sake of comparison with the results obtained by m eans of an alternative approach in the next subsection, we also need an approximate form of Eq. (14) valid in the limit of small (i.e., when the number of atoms in the condensate is close to the critical value) and very large !:

$$\frac{d^2}{dt^2}a = -\frac{1}{a^3} + \frac{3}{2}\frac{2}{!^2a^7} :$$
(18)

To estim ate the value of the amplitude of the high-frequency ac component necessary to stop the collapse, we note that a characteristic trap frequency is 100 Hz. So, for a modulation frequency 3 kHz, which may be regarded as a typical high modulation frequency", the dimensionless ! is 30. If the initial dimensionless number of atoms is, for example, N = 2 = 22 so that according to Eq. (10), = 0.4 (this corresponds to the ⁷Li condensate with 1800 atoms, the critical number being 1500), and the parameters of modulation are $_0 = 1$; $_1 = 2.3$; = 10, then the stationary value of the condensate width found from (17) is $a_{st} = 0.81$, where l = 20 m = h is the healing length.

Thus our analytical approach, based on the VA and the subsequent use of the assumption that the number of atom s slightly exceeds the critical value, leads to an important prediction: in the 2D case, the ac component of the nonlinearity, acting jointly with the dc one corresponding to attraction, may give rise not to collapse, but rather to a stable soliton-like oscillatory condensate state which con nes itself without the trapping potential. It is relevant to mention that a qualitatively similar result, viz., the existence of stable periodically oscillating spatial cylindrical solitons in a bulk nonlinear-optical medium consisting of alternating layers with opposite signs of the K err coe cient, was reported in R ef. [7], where this result was obtained in a completely analytical form on the basis of the VA, and was con med by direct num erical simulations.

3.2 A veraging of the G ross-P itaevskii equation and H am iltonian

In the case of a high-frequency m odulation, there is a possibility to apply the averaging m ethod directly to the 2D equation (2), w ithout using the VA. Note that direct averaging was applied to the 2D nonlinear Schrödinger equation (NLS) with a potential rapidly varying in space, rather than in time, in Ref. [17], where the main results were a renorm alization of the parameters of the 2D NLS equation and a shift of the collapse threshold. A swe will see below, a rapid tem poralm odulation of the nonlinear term in the GP equation leads to new e ects, which do not reduce to a renorm alization. N am ely, new nonlinear-dispersive and higher-order nonlinear term s will appear in the corresponding e ective NLS equation [see Eq. (22) below]. These terms sessentially a ect the dynam ics of the collapsing condensate.

A ssum ing that the ac frequency $!\,$ is large, we rew rite the 2D equation (2) in a more general form ,

$$i\theta = \theta t + + (!t)j j^2 = 0;$$
 (19)

where is the 2D Laplacian. To derive an equation governing the slow variations of the eld, we use the multiscale approach, writing the solution as an expansion in powers of 1=! and introducing the slow tem poralvariables, T_k ! k = 0;1;2:::, while the fast time is !t. Thus, the solution is sought for as

$$(\mathbf{r};\mathbf{t}) = \mathbf{A} (\mathbf{r};\mathbf{T}_{k}) + ! ^{1} \mathbf{u}_{1} (;\mathbf{A}) + ! ^{2} \mathbf{u}_{2} (;\mathbf{A}) + :::;$$
(20)

with $hu_k i = 0$, where h::: is stands for the average over the period of the rapid modulation, and we assume that $_0 = +1$ (i.e., the dc part of the nonlinear coe cient corresponds to attraction between the atom s).

Following a procedure developed, for a similar problem, in Ref. [18], we rst nd the rst and second corrections,

$$u_{1} = i \begin{bmatrix} 1 & h_{1} \\ 1 & h_{1} \end{bmatrix} \hat{A} \hat{f} \hat{A}; 1 \qquad [() & h_{1} \\ 1 & h_{1} \end{bmatrix} \hat{A};$$
(21)

$$u_{2} = [2 h_{2}i][2iA_{1}^{2}A_{t} + iA^{2}A_{t} + (A_{1}^{2}A_{1}^{2})]$$

$$A_{1}^{4}A [\frac{1}{2}[(1 h_{1}i)^{2} 2M] + hi(2 h_{2}i)]:$$

Here $_{2} = {R \atop 0} (1 < _{1} >) ds; M = (1=2) (< {2 \atop 1} > < _{1} >^{2}) = (1=2) (< ^{2} > 1)$ (recall we have set $j_{0}j=1$). Using these results, we obtain the following evolution equation for the slow ly varying eld A (x; T₀), derived at the order ! ²:

$$i\frac{\partial A}{\partial t} + A + \frac{1}{A}j^{2}A + 2M - \frac{1}{!}^{2} [A j^{4}A + 2A j^{2} (A j^{2}A) + A^{2} (A j^{2}A] = 0; \qquad (22)$$

where is the sam e am plitude of the ac component as in Eq. (10). We stress that Eq. (22) is valid in both 2D and 3D cases. In either case, it can be represented in the quasi-H am iltonian form,

$$1 + 6M = \frac{1}{2} j_{A} j_{J}^{A} = i - \frac{H_{q}}{A};$$
 (23)

$$H_{q} = dV jr A_{j}^{2} 2M - \frac{1}{!} jA_{j}^{8} - \frac{1}{2} jA_{j}^{4} + 4M - \frac{1}{!} r jA_{j}^{2} A^{2}; (24)$$

where dV is the in nitesimal volume in the 2D or 3D space. To cast this result in a canonical Ham iltonian representation, one needs to properly de ne the corresponding symplectic structure (Poisson's brackets), which is not our aim here. However, we notice that, as it im mediately follows from Eq. (23) and the reality of the (quasi-)Ham iltonian (24), H_q is an integral of motion, i.e., $dH_q=dt=0$.

For a further analysis of the 2D case, we apply a modulation theory developed in Ref. [19]. A coording to this theory, the solution is searched for in the form of a modulated Townes soliton. The (above-mentioned) Townes soliton is a solution to the 2D NLS equation in the form $(r;t) = e^{it}R_T(r)$, where the function $R_T(r)$ satis es the boundary value problem

$$R_{T}^{00} + r^{1}R_{T}^{0} = R_{T} + R_{T}^{3} = 0; R_{T}^{0}(0) = 0; R_{T}(1) = 0:$$
 (25)

For this solution, the norm N and the Ham iltonian H take the well-known values,

$$N_{T} = \begin{bmatrix} Z_{1} \\ R_{T}^{2} \\ r \end{bmatrix} r dr = N_{c} = 1.862; H_{T} = \begin{bmatrix} Z_{1} \\ R_{T}^{0} \end{bmatrix}^{2} = \frac{1}{2} R_{T}^{4} (r) r dr = 0: (26)$$

The averaged variational equation (22) indicates an increase of the critical num – ber of atom s for the collapse, as opposed to the classical value (26). Using the relation (20), we nd

$$N_{crit} = \int_{0}^{Z_{1}} j j^{2} r dr = N_{T} + 2M \left(\frac{1}{!}\right)^{2} I_{6};$$

where $I_6 = 11:178$ (see Appendix 1). This increase in the critical number of atom s is similar to the well-known energy enhancement of dispersion-managed solitons in optical bers with periodically modulated dispersion [20, 21].

A nother nontrivial perturbative e ect is the appearance of a nonzero value of the phase chirp inside the stationary soliton. We de ne the mean value of the chirp as $${}_{\rm R}$$

$$b = \frac{\bigcap_{0}^{R_{1}} \operatorname{Im} \frac{\theta}{\theta r} \operatorname{rdr}}{\bigcap_{0}^{R_{1}} r^{2} \operatorname{drj} f}:$$

Making use of the expression (21) for the rst correction, we nd

b =
$$\frac{-BM}{!}$$
 (1 h1i); B $3\frac{\frac{K_{+1}}{0} rdrR^2 (R^0)^2}{\frac{K_{+1}}{0} r^2 drR^2} = 0:596:$

To develop a general analysis, we assume that the solution with the number of atom s close to the critical value m ay be approximated as a modulated Townes solution, i.e.

A (r;t) [a (t)]
$${}^{1}R_{T}$$
 (r=a (t)) e^{iS} ; S = (t) + $\frac{ar^{2}}{4a}$; _= a 2 (27)

with some function a(t) (where the overdot stands for d=dt). If the initial power is close to the critical value, i.e., when $N_cj << N_c$ and the perturbation is conservative, i.e. Z

$$Im \quad dV [A F (A)] = 0$$

as in our case, a method worked out in Ref. [19] makes it possible to derive an evolution equation for the function a (t), starting from the approximation (27). The

equation of m odulation theory for width is

$$a^{3}a_{tt} = {}_{0} + \frac{{}^{2}}{4M_{0}!^{2}}f_{1}(t);$$
 (28)

where

$$_{0} = (0) \quad \frac{{}^{2} f_{1}(0)}{(4M_{0})!^{2}}; \quad (0) = \frac{(N N_{c})}{M_{0}};$$

and M₀ (1=4) $\binom{R_1}{0}$ r³ drR_T² 0:55. The auxiliary function is given by

$$f_1(t) = 2a(t)Re[\frac{1}{2} dxdyF(A_T)e^{iS}(R_T + rR_T())]$$
: (29)

In the lowest-order approximation, the equation takes the form (for the harm onic modulation) $\$

$$\frac{d^2a}{dt^2} = -\frac{1}{a^3} + \frac{C^2}{!^2a^7};$$
(30)

where
$$_{1} = (N \quad N_{c}) = M_{0} \quad C^{2} = (!^{2}a_{0}^{4}) \text{ and } C \text{ is}$$

 $C \quad \frac{3}{M_{0}} \int_{0}^{Z_{1}} d [2 R_{T}^{4} (R_{T}^{0})^{2} \quad {}^{2}R_{T}^{3} (R_{T}^{0})^{3} \quad \frac{1}{8} R_{T}^{8}] \quad 39:$ (31)

Values of integrals are given in the Appendix 1. Thus the averaged equation predicts the arrest of collapse by the rapid m odulations of the nonlinear term in the 2D G P equation. The comparison of Eq. (30) with its counterpart (18), which was derived by m eans of averaging the VA-generated equation (9), shows that both approaches lead to the same behavior near the collapse threshold. The num erical coe cients in the second term s are di erent due to the di erent pro les of the G aussian and Tow nes soliton. In this connection, it is relevant to m ention a recent work [22], which has demonstrated that, generally, one m ay indeed expect good agreem ent between results for 2D solitons produced by VA and by the m ethod based on the m odulated Tow nes soliton.

Let us estimate the value of the xed point for the numerical simulations performed in Ref.[6]. In this work the stable propagation of soliton has been observed for two step modulation of the nonlinear coe cient in 2D NLSE. The modulation of the nonlinear coe cient in 2D NLSE. The modulation of the nonlinear coe cient was = 1 + if T > t > 0, and = 1 for 2T > t > T. The parameters in the numerical simulations has been taken as T = -0.1; N = (2) = 11:726 = (2), with the critical number as $N_c = -0.49$, that agreed with the value $a_c = -0.56$ following from the numerical experiment.

Instead of averaging Eq. (2), one can apply the averaging procedure, also based on the representation (20) for the wave function, directly to the H am iltonian of Eq. (2). As a result, the averaged H am iltonian is found in the form

$$H = dxdy[jr A j^{2} + 2M (-)^{2} jr (jA j^{2} A) j^{2} - \frac{1}{2} jA j^{4} = 6M (-)^{2} jA j^{3}]; \quad (32)$$

A possibility to stop the collapse, in the presence of a rapid periodic m odulation of the atom ic scattering length, can be explained on the basis of this H am iltonian. To this end, following the pattern of the usual virial estimates [3], we note that, if a given eld con guration has compressed itself to a spot with a size , where the am plitude of the A - eld is (0, the conservation of the num ber of particles N [which m ay be applied to the A - eld through the relation (20)] yields the relation

$$(e^{2} D N)$$
 (33)

(recall D is the space dimension). On the other hand, the same estimate for the strongest collapse-driving and collapse-stopping terms [the fourth and second terms, respectively, in expression (32)] H and H_+ in the Ham iltonian yields

$$H = \frac{1}{!}^{2} (e^{8})^{D}; H_{+} = \frac{1}{!}^{2} (e^{6})^{D} (e^{2})^{2}; \qquad (34)$$

E lim inating the amplitude from Eqs. (34) by m eans of the relation (33), we conclude that, in the case of the catastrophic self-compression of the eld in the 2D space,

! 0, both terms H take the same asymptotic form, 6 , hence the collapse may be stopped, depending on details of the con guration. However, in the 3D case the collapse-driving term diverges as 9 , while the collapse-stopping term has the asymptotic form 8 , for ! 0, hence in this case the collapse, generally speaking, cannot be prevented.

Lastly, it is relevant to m ention that, although the quasi-H am iltonian (24) is not identical to the averaged H am iltonian (32), the virial estim at applied to H $_q$ yields exactly the same result: the collapse can be stopped in the 2D but not in the 3D situation.

3.3 Direct num erical results

The existence of stable self-con ned soliton-like oscillating condensate states, predicted above by means of analytical approximations for the case (16), when the dc part of the nonlinearity corresponds to attraction between the atom s, and the amplitude of the ac component is not too small, must be checked against direct sim – ulations of the 2D equation (2). In fact, it was quite easy to con m this prediction [in the case $_0 = -1$, i.e., when the dc component of the nonlinearity corresponds to repulsion, the direct simulations always show a decay (spreading out) of the condensate, which also agrees with the above predictions].

A typical example of the form ation of a self-con ned condensate, supported by the combination of the self-focusing dc and su ciently strong ac components of the nonlinearity in the absence of an external trap, is displayed in Fig. 1. On the left panel we show the pulse collapse at t 0.3 in the absence of m odulation. In the presence of m odulation the pulse is stabilized for about 40 periods after which it decays. Note the presence of radiation as the pulse adjusts to the m odulation.

4 The three-dim ensional case

4.1 The variational approxim ation and averaging

The calculation of the e ective Lagrangian (5) in the 3D case yields

$$L_{e}^{(3D)} = \frac{1}{2} \, {}^{3=2}A^{2}a^{3} - \frac{3}{2}ba^{2} - \frac{1}{2}p - \frac{1}{2}(t)A^{2} - \frac{3}{a^{2}} - 3b^{2}a^{2}; \quad (35)$$

cf. Eq. (6). The Euler-Lagrange equations applied to this Lagrangian yield the mass conservation, 3=2-2-3

$$^{2}A^{2}a^{3}$$
 N = const;

an expressions for the chirp,

a = 2ab; b=
$$\frac{2}{a^4}$$
 2b² $\frac{(t)N}{2^{p}\overline{2}^{3=2}a^{5}}$;

and the evolution equation for the width of the condensate,

$$\frac{d^2 a}{dt^2} = \frac{4}{a^3} \qquad \frac{p(t)}{2} \frac{N}{3^{-2}} \frac{1}{a^4} :$$
(36)

Note the di erence of Eq. (36) from its 2D counterpart (8).

As in the 2D case, we renorm alize the amplitudes of the dc and ac components of the nonlinearity, $2^{1=2} {}^{3=2} {}_{0}N$ and $2^{1=2} {}^{3=2} {}_{1}N$, and cast Eq. (36) in the norm alized form,

$$\frac{d^2 a}{dt^2} = \frac{4}{a^3} + \frac{+\sin(!t)}{a^4} :$$
(37)

In the absence of the ac term , = 0, Eq. (37) conserves the energy

$$E_{3D} = \frac{1}{2}a^2 + 2a^2 - \frac{1}{3}a^3$$
:

O by iously, E_{3D} ! 1 as a ! 0, if > 0, and E_{3D} ! +1 if < 0, hence one will have collapse or decay (spreading out) of the pulse, respectively, in these two cases.

Prior to applying the averaging procedure (as it was done above in the 2D case), we solved Eq. (37) num erically, without averaging, to show that (within the fram ework of VA) there is a region in parameter space where the condensate, that would decay under the action of the repulsive dc nonlinearity (< 0), may be stabilized by the ac component of the nonlinearity, provided that its amplitude is su ciently large. To this end, we employed the variable-step ordinary di erential equation (ODE) solver DOPR IS [23], which is a combination of the Runge-K utta algorithm of the fourth and fth orders, so that the instantaneous truncation error can be controlled.

In Fig. 2 we show the dynam ical behavior of solutions to Eq. (37), in terms of the Poincare section in the plane (a; a), obtained for = 1; = 100; $! = 10^4$ and initial conditions a (t = 0) = 0.3, 0.2, or 0:13 and a (t = 0) = 0. As it is obvious from Fig. 2, in all these cases the solution remains bounded and the condensate does not collapse or decay, its width perform ing quasi-periodic oscillations.

In fact, the corresponding stability region in the parameter plane (! = ;) is small, see Fig. 3. It is also seen from Fig. 3 that the frequency and am plitude of the ac component need to be large to yield this stability. Notice that, for frequencies larger than 10^6 , the width of the condensate a (t) assumes very small values in the course of the evolution (as predicted by VA) so that collapse may occur in practice for the solution of the full equation (2).

The stability is predicted by VA only for < 0, i.e., for a repulsive dc component of the nonlinearity. In the opposite case, the VA predict solely collapse.

As! is large enough in the stability region shown in Fig. 3, it seems natural to apply the K apitsa's averaging m ethod to this case too. Doing it the same way as was described in detail in the previous section for the 2D case, we not the rapidly oscillating correction a(t), cf. Eq. (13),

$$a = \frac{\sin(! t)a}{!^2 a^5 12a + 4};$$
(38)

and then arrive at the evolution equation for the slow variable a (t) [cf. Eq. (14)]:

$$\frac{d^{2}a}{dt^{2}} = a^{4} 4a + \frac{2^{2}}{!^{2}a^{5} 12a + 4} + \frac{2}{(!^{2}a^{5} 12a + 4)^{2}} : (39)$$

In the lim it a ! 0, Eq. (39) takes the form

$$\frac{d^2 a}{dt^2} = + \frac{3^2}{16} a^4;$$
(40)

cf. Eq. (15). Equation (40) predicts one property of the 3D m odel correctly, viz., in the case < 0 and with a su ciently large am plitude of the ac component [> 4 = 3] j j as it follows from Eq. (40], collapse takes place instead of spreading out. However, other results following from the averaged equation (39) are wrong, as compared to those following from the direct simulations of the full variational equation (37), which were displayed above, see Figs. 2 and 3. In particular, a detailed analysis of the right of Eq. (39) shows that it does not predict a stable FP for < 0, and does predict it for > 0, exactly opposite to what was revealed by the direct simulations. This failure of the averaging approach (in stark contrast with the 2D case) m ay be explained by the existence of singular points in Eqs. (38) and (39) (for both > 0 and < 0), at which the denominator $!^2a^5 = 12a + 4$ vanishes. Note that, in the 2D case with > 0, for which the stable state was found in the previous section [see Eq. (16)], the corresponding equation (14) did not have singularities.

4.2 Direct simulations of the Gross-Pitaevskii equation in the three-dimensional case

Veri cation of the above results given by VA against direct simulations of the 3D version of the radial equation (2) is necessary. The partial di erential equation simulations were carried out by means of the method of lines in plemented with the DOPRISODE solver and space discretization involving high order nite di erences, see the details in Appendix 2. The relative error in the conservation of the number of atom s was limited by 10⁻⁸. In the absence of the acm odulation, the energy was conserved with a relative error limited by 10⁻⁸.

Quite naturally, in the case = 0 (no ac component) and < 0, the simulations show straightforward decay of the condensate (not displayed here, as the picture is rather trivial). If an ac component of su ciently large amplitude is added, stabilization of the condensate takes place temporarily, roughly the same way as is predicted by the solution of the variational equation (37). How ever, the stabilization is not perm anent: the condensate begins to develop sm all-amplitude short-scale m odulations around its center, and after about 50 periods of the acm odulation, it collapses.

An example of this behavior is displayed in Fig. 4, for which N = 1; = 1 and ! = 10^4 . Figure 4 shows radial proles of the density ju (r)² jat di erent instants of time.

Results presented in Fig. 4 turn out to be quite typical for the 3D case with < 0. The eventual collapse which takes place in this case is a nontrivial feature, as it occurs despite the fact that the dc part of the nonlinearity drives the condensate towards spreading out. Therefore, a basic characteristic of the system is a dependence of the minimum ac amplitude , which gives rise to the collapse at xed = 1, versus the ac frequency ! . Several points marked by stars show this dependence in Fig. 3. It is quite natural that the minimum value of necessary for the collapse grows with ! . On the other hand, for ! not too large, the minimum ac amplitude necessary for the onset of collapse becomes small, as even a small is

su cient to push the condensate into collapse during the relatively long half-period when the sign of the net nonlinearity coe cient (t) is positive, see Eq. (19).

In the case of > 0 we have never been able to prevent the collapse of the pulse. This is in agreement with the analysis developed in the previous section on the basis of the H am iltonian of the averaged version of the GP equation, which showed that the collapse cannot be stopped in the 3D case, provided that the am plitude of the ac component is large enough. Besides that, this eventual result is also in accordance with notings of direct simulations of the propagation of localized 3D pulses in the above-mentioned model of the nonlinear optical medium consisting of alternating layers with opposite signs of the K err coe cient: on the contrary to the stable 2D spatial solitons [7], the 3D spatiotem poral \light bullets" can never be stable in this model [24].

5 Conclusion

In this work, we have studied the dynamics of 2D and 3D Bose-Einstein condensates in the case when the scattering length in the G ross-P itaevskii (GP) equation contains constant (dc) and time-variable (ac) parts. This may be achieved in the experiment by means of a resonantly tuned ac magnetic eld. Using the variational approximation (VA), simulating the GP equation directly, and applying the averaging procedure to the GP equation without the use of VA, we have dem onstrated that, in the 2D case, the ac component of the nonlinearity makes it possible to maintain the condensate in a stable self-con ned state without external traps, which qualitatively agrees with recent results reported for spatial solitons in nonlinear optics. In the 3D case, VA also predicts a stable self-con ned state of the condensate without a trap, provided that the constant part of the nonlinearity corresponds to repulsion between atom s. D irect simulations reveal that, in this case, the stability of the self-con ned condensate is limited in time. Eventually, collapse takes place, despite the fact that the dc com ponent of the nonlinearity is repulsive. Thus, we conclude that the spatially uniform ac magnetic eld, resonantly tuned to a ect the scattering length, may readily play the role of an e ective trap which con nesthe condensate, and som etim es enforces its collapse. These predictions can be veri ed in experim ents.

A cknow ledgem ents

F K A. and B A M. appreciate hospitality of Instituto de Fisica Teorica { UNESP (Sao Paulo, Brazil). The work is partially supported by FAPESP. Authors are grateful to R G alim zyanov for help with the num erical simulations.

6 Appendix 1: calculation of the moments

For the modulation analysis of section 32, we introduce the following integrals involving the Townes soliton.

The boundary value problem (25) has been solved by discretzing using nite di erences and using the shooting method. The solutions give a residual smaller

than 10 7 .

The integrals have been calculated using the trapezoidal rule. As a test the following integrals has been calculated, the norm N (R_s) = 1:862:...and ham iltonian (H (R_s) = 0). For the other integrals we obtain

7 Appendix 2: num erical procedure for solving the partial di erential equation

Following [19], we have solved the cylindrical NLS equation (2) using the method of lines where the solution is advanced in time using an ordinary dierential equation (ODE) solver and the spatial part is discretized using nite dierences. Because of its implicit character, this method allows for great stability and accuracy as well as giving the possibility of implementing directly the cylindrical Laplacian and its associated boundary conditions.

Speci cally we use as ODE solver the variable step Runge-Kutta of order 4-5 DOPR I5 [23]. which enables to control the error made at each step and bound it by a given tolerance. For all the runs presented the relative error at each step is below 10⁸. The cylindrical Laplacian $\ell_r^2 + \ell_r$ 1) ℓ_r =r is approximated at each node n of the grid using the following form ulas

$$r \mathbf{j}_{n} = \frac{1}{12h} (n_{2} \otimes n_{1} + \otimes n_{+1} \otimes n_{+2}) + O(h^{4});$$

$$rr \mathbf{j}_{n} = \frac{1}{12h^{2}} (n_{2} + 16 \otimes n_{1} \otimes 30 \otimes n_{+1} + 16 \otimes n_{+1} \otimes n_{+2}) + O(h^{4});$$

where h is the m esh size. W e have therefore a m ethod to solve (2) that is 0 (dt^4 ; h^4)

The rst node corresponds to r = 0 and to its left we introduce two ctitious points so that $r_r = 0 = 0$. At the right hand side boundary chosen su ciently far from the pulse, was set to be 0, again in two points.

The number of mesh points was 4000 and the tolerance of the integrator set to 10 8 . In all cases the L² norm N was conserved up to 10 8 in relative error as was the Ham iltonian in the absence of modulation. The latter quantity provided an accurate indicator of collapse.

References

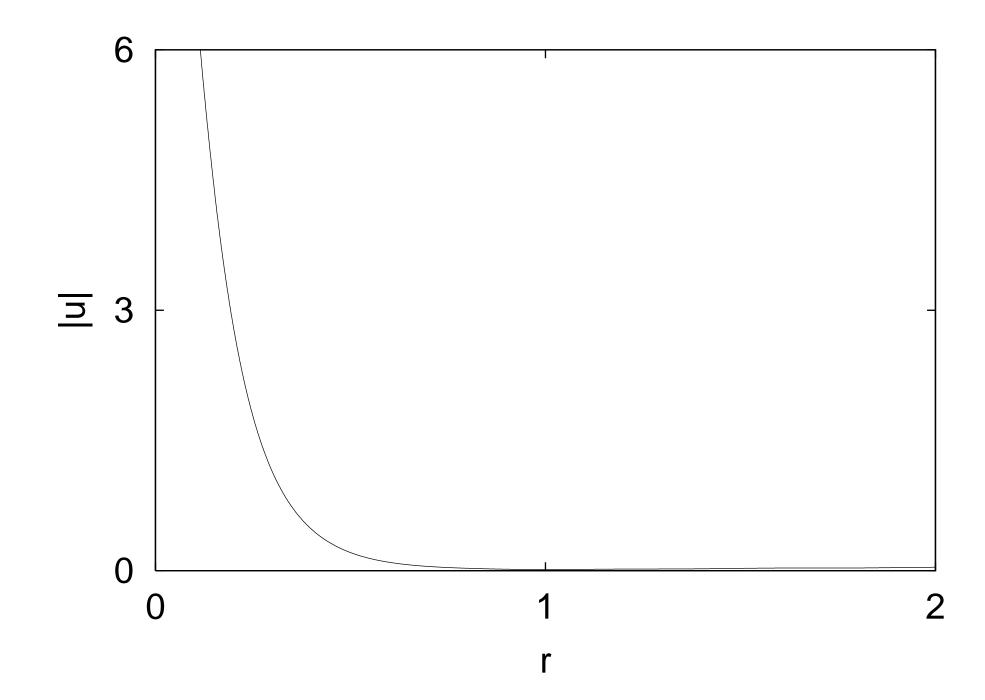
- F.Dalfovo, St.G iorgini, L.P.P itaevskii, and S.Stringari, Rev.M od.Phys.71, 463 (1999).
- [2] L. Khaykovich, F. Schrek, F. Ferrari, T. Bourdel, J. Cubizolles, L D. Carr, Y. Castin, and C. Salom on, Science 296, 1290 (2002); K E. Strecker, G B. Partrage, A G. Truscott, and R G. Hulet, Nature 417, 150 (2002).
- [3] L.Berge, Phys.Rep. 303, 259 (1998).
- [4] SL.Comish, N.R.Claussen, JL.Roberts, EA.Comell, and CE.W iem an, Phys. Rev. Lett. 85, 1795 (2000).
- [5] Y.Kagan, EL.Surkov, and G.V.Shlyapnikov, Phys. Rev. Lett. 79, 2604, 1997.
- [6] L.Berge, V.K.Mezentsev, J.Juul Rasmussen, P.L.Christiansen, and YuB. Gaididei, Opt.Lett. 25, 1037 (2000).
- [7] I. Towers and B A. Malom ed, J. Opt. Soc. Am. 19, 537 (2002).
- [8] Y. Silberberg, Opt. Lett. 15, 1281 (1990); B A. M alom ed, P. D rum m ond, H.
 He, A. Berntson, D. Anderson, and M. Lisak, Phys. Rev. E 56, 4725 (1997).
- [9] R.Dum, A.Sampera, K.Suominen, M.Brewczyk, M.Kus, K.Rzazevski, and M.Lewenstein, Phys. Rev. Lett. 90, 3899 (1998).
- [10] F Kh. Abdullaev and R A. K maenkel, PhysLett. A 272, 395 (2000).
- [11] F Kh. Abdullaev, J. Bronski, and R. Galim zyanov, eprint cond-m at/0205464 (2002).
- [12] S.Adhikari, eprint: cond-m at/0207579 (2002).
- [13] R A. Battye, N R. Cooper, and P M. Sutcli e, Phys. Rev. Lett. 88, 080401 (2002).
- [14] D.Anderson, Phys. Rev. A 27, 1393 (1983).
- [15] B A . M alom ed, P rogress in Optics 43, 69 (2002).
- [16] V M .Perez-Garcia, H.M ichinel, J.I.Cirac, M.Lewenstein, and P.Zoller, Phys. Rev. A 56, 1424 (1997).
- [17] Yu.K ivshar, S.Turitsyn, Phys. Rev. E 49 R 2536 (1994).
- [18] T.S.Yang and W L.Kath, Opt. Lett. 22, 985 (1997).
- [19] G.Fibich and G.C.Papanicolaou, Phys.Lett.A 239,167 (1998); SIAM JournalofAppl.M ath. 60, 183 (1999).
- [20] J.H.B.Nihof, N.J.Doran, W. Forysiak and F.M. Knox, Electron. Lett. 33, 1726 (1997).
- [21] F.Kh.Abdullaev and J.G. Caputo, Phys. Rev. E, 58, 6637, (1998).
- [22] L.Berge and A.Couairon, Physica D 152-153, 752 (2001).
- [23] E.Hairer, S.P.Norsett and G.W anner. Solving ordinary di erential equations I (Springer-Verlag, 1987).
- [24] I. Towers and B A . M alom ed, unpublished.

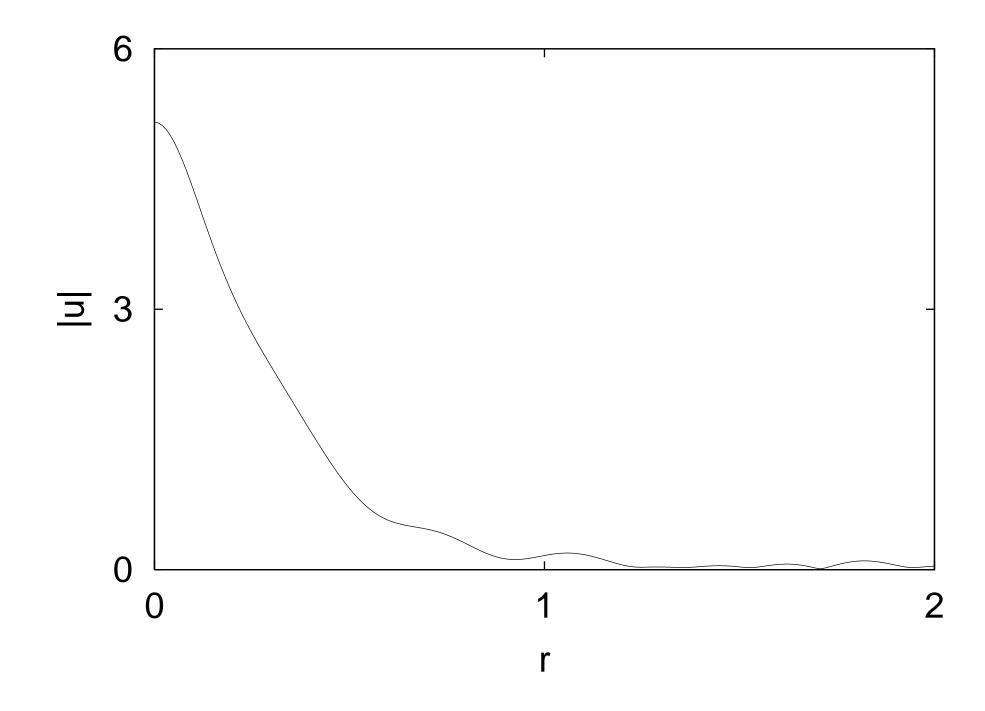
Figure 1: A typical example of the form ation of a self-con ned condensate, revealed from direct simulations of Eq. (2) in the two-dimensional case. The left panel shows s pulse collapse in the absence of modulation fort 0.3. The right panel shows the modulated pulse with the same initial condition fort 0.6. The parameters are $_0 = 2.4$; $_1 = 0.85$! = 100 and N = 5.

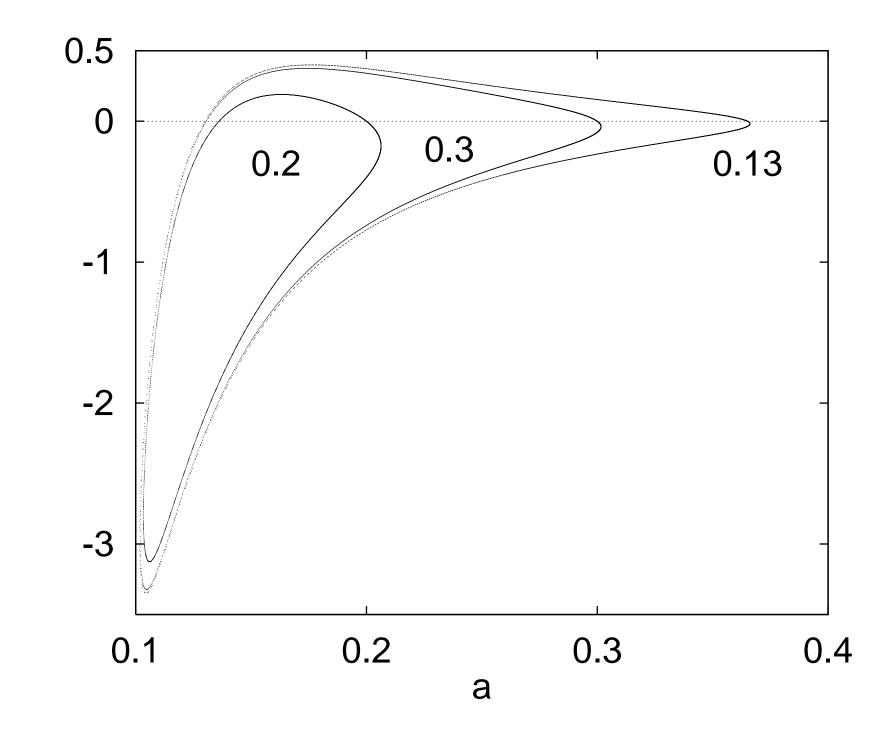
Figure 2: The Poincare section in the plane $(a;\underline{a})$ for = 1; = 100; $! = 10^4$, generated by the num erical solution of the variational equation (37) with di erent initial conditions (see the text).

Figure 3: The region in the (;!=) parameter plane where the numerical solution of Eq. (37) with = 1 predicts stable quasiperiodic solutions in the 3D case. C rosses mark points where stable solutions were actually obtained. Stars correspond to the minimum values of the ac-component's amplitude eventually leading to collapse of the solution of the full partial di erential equation (2) with = 1, see below.

Figure 4: T in e evolution of the condensate's shape $j_1 j^2(r)$ in the presence of the strong and fast acm odulation (! = $10^4_{;}$ = 90). From left to right the pro less of $u^2(r)$ are shown at times t = 0.007;0.01 and 0.015.







ົ

