Tetramerisation of a frustrated spin-1/2 chain

Federico Becca and Frédéric Mila

Institut de Physique Théorique, Université de Lausanne, CH-1015 Lausanne, Switzerland

Didier Poilblanc*

Groupe de Physique Théorique, Laboratoire de Physique Quantique, UMR-CNRS 5626

Université Paul Sabatier, F-31062 Toulouse, France

(Dated: October 18, 2021)

We investigate a model of a frustrated spin-1/2 Heisenberg chain coupled to adiabatic phonons with a general form of magnetoelastic coupling. For large enough frustration and lattice coupling a new tetramerised phase with three different bond lengths is found. We argue that the zig-zag spin-1/2 chain LiV_2O_5 might be a good candidate to observe such a phase.

PACS numbers: 75.10.-b 71.27.+a 75.50.Ee 75.40.Mg

Quasi one-dimensional (1D) quantum antiferromagnets exhibit fascinating magnetic properties at low temperatures. Inorganic compounds such as CuGeO₃ (Ref.1) or LiV₂O₅ (Ref.2) are almost ideal prototypes of the spin-1/2 frustrated chain, the so-called antiferromagnetic (AF) Heisenberg J_1-J_2 chain (see Fig. 1). The chemistry of these compounds enables the synthesis of single crystals much larger than their organic analogs and consequently the achievement of new experimental studies. Recently, the discovery of a spin-Peierls (SP) transition in CuGeO₃ (Ref.3) has drawn both experimental and theoretical interest.

At temperatures larger than the interchain couplings the quasi-1D compounds CuGeO₃ or LiV₂O₅ are well described as independent AF Heisenberg chains including next-nearest neighbor (NNN) interactions responsible for frustration. The nearest neighbor (NN) J_1 and NNN J_2 exchange integrals can be estimated by a fit of the magnetic susceptibility, the high temperature behavior being governed by J_1 and the position of the maximum by the frustration ratio J_2/J_1 . Values such as $J_1 \approx 160$ K and $J_2/J_1 \approx 0.36$ have been proposed for CuGeO₃ (Ref.4). On the other hand, in LiV₂O₅ the spin-1/2 V⁴⁺ ions form double-chains similar to Fig. 1(b) well separated by inert double-chains of V⁵⁺ ions. Quantum chemistry calculations suggest that J_2 could even be larger than J_1 in that case [5].

The SP transition is an instability due to magnetoelastic effects which is characterized (below a critical temperature $T_{\rm SP}$) by the opening of a spin gap and the appearance of a lattice dimerisation. It was first predicted to occur in the non-frustrated S=1/2 chain [6], but the properties of the J_1-J_2 chain suggest that it is also a natural instability in that case since the ground-state of that model is spontaneously dimerized for $J_2/J_1 \gtrsim 0.24$. This is particularly clear at the so-called Majumdar-Ghosh point [7] (MG) $J_2/J_1 = 0.5$, where the ground state (GS) is two-fold degenerate, corresponding to two possible dimerisation patterns formed by a succession of disconnected singlet dimers. However, when J_2/J_1 becomes

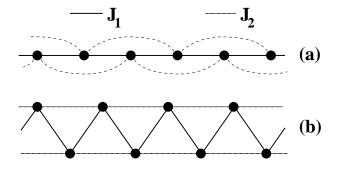


FIG. 1: (a) Linear J_1-J_2 chain; (b) Zig-zag J_1-J_2 chain.

very large, another instability could occur: The J_2 chains are only weakly coupled, and they could undergo a SP transition of their own. The interplay between both instabilities has not been considered so far.

In this Letter, we investigate on equal footings the role of the frustration and of the lattice coupling. Special emphasis is put on the search for new phases which would result from the combination of both effects. The competition between various orderings which could eventually appear simultaneously can only be addressed by going beyond pertubative approaches. Using Exact Diagonalisation techniques we report evidences for a new mixed phase with both dimerisation and tetramerisation amplitudes. Lastly, we discuss our results in the context of the quasi-1D antiferromagnets CuGeO₃ and LiV₂O₅.

The Hamiltonian of a frustated spin chain on L sites coupled to (adiabatic) lattice displacements is written as,

$$\mathcal{H} = \frac{1}{2} K \sum_{i} \delta_{i}^{2} + J_{1} \sum_{i} (1 - A_{1} \delta_{i}) \vec{S}_{i} \cdot \vec{S}_{i+1} + J_{2} \sum_{i} [1 - A_{2} (\delta_{i} + \delta_{i+1})] \vec{S}_{i} \cdot \vec{S}_{i+2}, \qquad (1)$$

where δ_i is the distortion of the bond between site *i* and i + 1, *K* the spring constant and the first term corresponds to the elastic energy loss. In general, this term

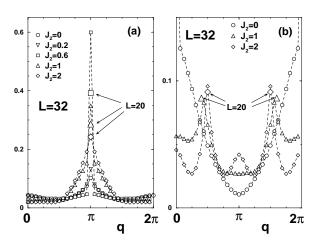


FIG. 2: Generalised dimer susceptibilities as a function of chain momentum q calculated by ED on a 32 site ring. Some peak amplitudes for L = 20 are also shown as indicated on the plot. (a) NN dimer susceptibility (a = 1); (b) NNN dimer susceptibility (a = 2).

might also contain cross-terms such as $\delta_i \delta_{i+1}$ (depending on the underlying geometry of the structure). We have checked that they do not affect the basis physics of this model so that we omit them for simplicity. Unless specified otherwise, J_1 sets the energy scale. The spinlattice couplings A_a are assumed to be dimensionless so that the distortions δ_i are given in units of the lattice spacing. Note also that, as can be seen from a trivial re-definition of the δ_i , the coupling strengths can be redefined by the reduced variables $\tilde{A}_1 = A_1 (J_1/K)^{1/2}$ and $\tilde{A}_2 = A_2 (J_1/K)^{1/2}$ and used to investigate the phase diagram. However, the "physical" values for the modulations δ_i depends on the A_a 's and K separately. Estimations of these parameters can be given on physical grounds as will be discussed later on. Values such that $A_2 = A_1$ and $A_2 = 2A_1$ are relevant for the physical systems we are interested in.

The phase diagram of the frustrated chain in the absence of lattice couplings $(A_1 = A_2 = 0)$ is well known. The GS is uniform for small frustation (with power-law decay of the spin correlations) and becomes dimerized (with a finite spin gap) for J_2/J_1 larger than a critical value [8] j_c which has been determined with great accuracy by numerical methods, $j_c \simeq 0.241167$ (Ref. 9). Interestingly enough, incommensurate spin correlations (away from the AF momentum $q = \pi$) appear for $J_2/J_1 > 0.5$ (Ref. 10).

Before investigating the full Hamiltonian (1), it is instructive to first consider "generalised" dimer susceptibilities of the form,

$$\tilde{S}(q,a) = \left\langle \left(\frac{1}{L}\sum_{j} \vec{S}_{j} \cdot \vec{S}_{j+a} \exp\left(iqr_{j}\right)\right)^{2} \right\rangle_{0}, \qquad (2)$$

where the expectation value $\langle ... \rangle_0$ is taken in the GS

of the $J_1 - J_2$ chain in the absence of lattice coupling. Physically, any instability towards a modulated dimer phase involving dimers at distance a would be signaled by a sharp peak of S(q, a) at a given q associated to the wavevector of the modulation. As seen in Fig. 2 (Ref. 11), sharp peaks are indeed seen in S(q, 1) and $\hat{S}(q,2)$ at momentum $q = \pi$ and $q = \pi/2$ respectively signaling proximity of instabilities toward the formation of dimensied $(q = \pi)$ and tetramerized $(q = \pi/2)$ phases involving NN and NNN dimers respectively. Note that NNN $q = \pi/2$ dimer correlations increase with increasing frustration J_2/J_1 while the maximum NN dimer susceptibility occurs around $J_2/J_1 \simeq 0.5$. Since the order parameter $\left\langle \frac{1}{L} \sum_{j} \vec{S}_{j} \cdot \vec{S}_{j+2} \exp\left(i\frac{\pi}{2}r_{j}\right) \right\rangle$ of the tetramerised phase is directly coupled to A_{2} in Hamiltonian (1), the finite magnetoelastic A_2 coupling is then the key feature of the model.

In order to solve Hamiltonian (1) including the magnetoelastic coupling we use Lanczos diagonalisations of small finite rings of size L with periodic boundary conditions. An iterative procedure is used to determine the displacements δ_i by solving a set of coupled non-linear equations [12],

$$K\delta_{i} - J_{1}A_{1}\langle \vec{S}_{i} \cdot \vec{S}_{i+1} \rangle$$

$$- J_{2}A_{2}(\langle \vec{S}_{i} \cdot \vec{S}_{i+2} \rangle + \langle \vec{S}_{i-1} \cdot \vec{S}_{i+1} \rangle) = 0,$$

$$(3)$$

where $\langle ... \rangle$ is the expectation value in the GS of Hamiltonian (1). Note that no translation symmetry is a priori assumed in order to search for lattice modulations of arbitrary periodicity (compatible with system size). We found that, generically, the lowest energy lattice configuration is obtained for a single or a superposition of the following distortions; (i) a uniform (negative) component $\delta_i = \delta_0$ (which is due to the finite compressibility of the system [13]), (ii) a dimension $\delta_i = \delta_D (-1)^i$ and (iii) a tetramerisation $\delta_i = \delta_T \cos\left(\frac{\pi}{2}i + \phi_T\right)$. Although, the tetramerisation could be either site-centered (with $\phi_T = \pi/4$ or bond-centered (with $\phi_T = 0$), only the second bond-centered type (i.e. a modulation of the bonds like $\delta_T = 0 = (-\delta_T) = 0$ was found. This particular pattern can easily be understood in the large- J_2 limit which consists of two weakly coupled J_2 Heisenberg chains (see Fig. 1(b)). In that limit, the magnetoelastic coupling A_2 tends to produce a dimerisation of each chain so that $(\delta_{2p} + \delta_{2p+1}) \propto (-1)^p$ which can indeed be realized by a tetramerisation of the chain with $\phi_T = 0$.

The domains of stability of the various phases are shown in Fig. 3 for two values of the parameter A_2/A_1 . Data are shown for cyclic rings of size L = 12, 16 and 20 so that tentative phase diagrams can be obtained (see Fig. 4) from a finite size scaling analysis. Various regimes have to be distinguished for these extrapolations. First, when $J_2/J_1 < j_c$, the Heisenberg chain is critical and one expects that a dimerised GS would be stabilized for arbitrary magnetoelastic coupling [6]. Indeed, the

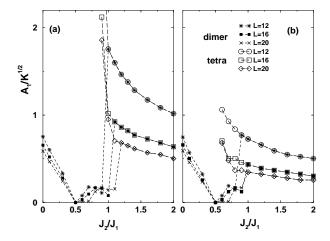


FIG. 3: Phase diagram in the \tilde{A}_1 – frustration plane for different system sizes L. The data points (and the dotted lines) correspond to the critical values of the (reduced) magnetoelastic coupling above which dimerisation and/or tetramerisation (as shown on the plot) appear; (a) $A_2/A_1 = 1$; (b) $A_2/A_1 = 2$. In the latter case, a very small region of uniform phase inside the dimerised phase area (omitted here for clarity) was found but shown to be a spurious finite size effect.

finite critical value of the coupling \tilde{A}_1 exhibits a clear $1/\sqrt{L}$ power-law behavior with system size. In the range $j_c < J_2/J_1 < 0.5$ the system size dependence of the critical value of A_1 becomes exponential signaling the fact that the infinite Heisenberg chain forms singlet dimers, even in the absence of the lattice. Note that at the special MG point $J_2/J_1 = 0.5$ the critical coupling for A_1 vanishes for all sizes. Special care is needed to analyse the data for $J_2/J_1 > 0.5$: In a narrow range of J_2/J_1 , $0.5 < J_2/J_1 < j_{\text{crit},1}$, which depends on the A_2/A_1 ratio the system only dimerises above a small critical value of the coupling A_1 . In a range $j_{\text{crit},1} < J_2/J_1 < j_{\text{crit},2}(L)$ (which extends with increasing system size), when A_1 exceeds a higher critical value, a tetramerisation superposes to the existing dimerisation. For $J_2/J_1 > j_{\text{crit},2}(L)$ dimerisation and tetramerisation occur both for the same critical value of the coupling constant. However, our data are consistent with the fact that $j_{\text{crit},2}(L) \rightarrow \infty$ when $L \to \infty$ so that this last regime seems irrelevant. For $0.5 < J_2/J_1 < j_{\text{crit},2}(L)$, the critical coupling for dimerisation rapidly vanishes with increasingly large system sizes (although some increase has been observed for small sizes). For $J_2/J_1 > j_{crit,1}$ (e.g., $j_{crit,1} \sim 0.85$ for $A_2 = A_1$), the finite size dependence of the critical coupling for tetramerisation is consistent with a rapid exponential behavior converging to a finite value. An estimation of the infinite size phase diagram is then possible with reasonable accuracy as shown in Fig. 4. In summary, our calculations predict that the $J_1 - J_2$ chain is always dimerised once it is coupled to the adiabatic lattice. Tetramerisation, however, occurs only for large enough frustration and when the lattice couplings A_1 and

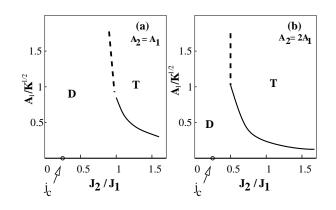


FIG. 4: Tentative phase diagrams in the \tilde{A}_1 – frustration plane obtained from a finite size scaling analysis of the data of Fig. 3. The dimerized and tetramerized phases are labelled by **D** and **T** respectively. Thick dashed (full) lines correspond to first order-like (second order) transition lines. (a) $A_2/A_1 = 1$; (b) $A_2/A_1 = 2$.

 \dot{A}_2 exceeds some critical values which vanish when J_2/J_1 increases to infinity. Interestingly enough, our data also suggest that the nature of the D \rightarrow T transition might change when frustration increases, from first order (with discontinuities in the dimerisation and tetramerisation amplitudes) to a continuous second order-like line at large J_2 . Note that, even for large J_2/J_1 (limit of weakly coupled chains), one still expects finite critical lattice couplings since, in the absence of the lattice, an arbitray small perturbation J_1 introduces an exponentially small gap and a finite spin correlation length.

We finish by discussing some applications of the present study to real materials. The magnetoelastic couplings are generically due to strong dependence of the exchange integrals with respect to distance, typically $J_a(r) \propto r^{-\alpha_a}$, with an exponent α_a in the range 7–15. A small change of length $\delta \vec{r}$ of the bond connecting two sites at distance r_a along some direction \vec{u}_a ($\vec{r} = r_a \vec{u}_a$) leads to a linear change of the AF coupling,

$$J_a(\delta \vec{r}) = J_a(1 - \frac{\alpha_a}{r_a} \vec{u}_a \cdot \delta \vec{r}).$$
(4)

In the case of the linear chain of Fig. 1(a) where the displacements occurs along the chain direction, Eq. (4) predicts $A_2 = A_1/2$ assuming the same values of α_a for the two chemical bonds. In the case of CuGeO₃, the superexchange path giving rise to J_2 involves more intermediate states (in particular Germanium orbitals) so that one expects $\alpha_2 > \alpha_1$ and $A_2 \simeq A_1$ seems more physical in that case. According to the phase diagram of Fig. 4(a), conditions for a small tetramerisation seem clearly not realised in CuGeO₃. Indeed, for a frustration $J_2/J_1 \sim 0.4$ and a small physical value for the dimensionless coupling \tilde{A}_1 , the A_2 coupling becomes irrelevant (apart from producing a tiny overall contraction of the lattice) and we expect a simple dimerisation $\delta_D \propto A_1 J_1/K$. Assuming $A_1 \sim 10$,

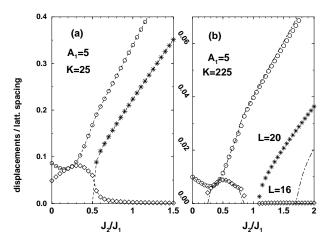


FIG. 5: Amplitudes of the relative bond length change $|\delta_0|$ (open circles), dimerisation δ_D (diamonds) and tetramerisation δ_T (stars) (in units of the lattice spacing) versus frustration calculated on L = 20 site rings for $A_1 = 5$ and $A_2 = 10$. Only non-zero amplitudes are shown; (a) $\tilde{A}_1 = 1$; (b) $\tilde{A}_1 = 1/3$: data for L = 16 (thick dot-dashed lines) are also shown in that case to indicate finite size effects.

 $J_1 \sim 100$ Kelvins and $K \sim 10 \text{ eV}$ a dimension around 0.1-0.3% of the lattice spacing is expected in agreement with X-ray diffraction experiments [14].

We now turn to the case of the LiV_2O_5 compound. If one assumes that atomic displacements in Fig. 1(b) would occur along the zig-zag chain direction and that the exponents α_a are identical for the two bonds, Eq. (4) implies that $A_2 = 2A_1$. As shown in Figs. 4(a-b), the stability of the tetramerised phase increases with increasing ratio A_2/A_1 . Hence, due to larger A_2/A_1 and J_2/J_1 ratios, LiV_2O_5 seems, contrary to CuGeO₃, an interesting candidate for the new tetramerised phase. Typical exponents like $\alpha_1 = \alpha_2 = 10$ gives $A_1 = 5$ and $A_2 = 10$. Assuming a physical value $J_1 = 400$ Kelvins for the exchange constant and choosing $K = 1 \,\mathrm{eV} \ (= 10\,000 \,\mathrm{Kelvins})$ and K = 9 eV (= 90 000 Kelvins), we get $A_1 = 1$ and $\tilde{A}_1 = 1/3$ respectively. The magnitudes of the dimensiation and tetramerisation for these parameters are shown in Fig. 5 as a function of the frustration J_2/J_1 . For rather large magnetoelastic couplings such as the one used in Fig. 5(a) where finite size effects are negligible we observe, for increasing magnetic frustration, a transition from a purely dimerized phase to a new phase with a dominant tetramerisation and a small dimerisation component. For realistic couplings, let's say $K/J_1 > 200$, as seen in Fig. 5(b), finite size effects become large. Neverthe the swe expect a behavior similar to that of Fig. 5(a)although with much smaller lattice displacements. Typically, while δ_T might be of the order of a percent of the lattice spacing, δ_D is expected to remain much smaller.

4

To conclude, from numerical calculations we have obtained the generic properties of the frustrated spin-1/2 chain coupled to adiabatic phonons. Our results are confronted to experimental systems such as the (quasi) linear CuGeO₃ chain and the zig-zag LiV₂O₅ chain. While the observed small dimerisation of the SP phase of CuGeO₃ can easily be accounted for within such a simple model, we argue that LiV₂O₅ is a good candidate to observe a novel tetramerised phase with a doubling of the zig-zag chain periodicity (leading to new superstructure peaks in diffraction experiments) and two (slightly) nonequivalent V⁴⁺ sites, a feature which could be observed in NMR-experiments.

D. P. thanks the *Institut de Physique Théorique* (Université de Lausanne) where part of this work was carried out for hospitality and acknowledges support from the *Fondation Herbette* and the Swiss National Fund. F. B. also thanks L. Capriotti, A. Parola, and S. Sorella for helpful discussions.

- * Electronic address: Didier. Poilblanc@irsamc.ups-tlse.fr
- For a review see e.g. J.P. Boucher and L.P. Regnault, J. Phys. I (Paris) 6, 1939 (1996).
- M. Isobe and Y. Ueda, J. Phys. Soc. Jpn. 65, 3142 (1996);
 N. Fujiwara *et al.*, Phys. Rev. B 55, R11945 (1997).
- [3] M. Hase, I. Terasaki, and K. Uchinokura, Phys. Rev. Lett. **70** 3651 (1993).
- [4] J. Riera and A. Dobry, Phys. Rev. B 51, 16098 (1995); see also G. Castilla, S. Chakravarty, and V.J. Emery, Phys. Rev. Lett. 75, 1823 (1995).
- [5] R. Valenti et al., Phys. Rev. Lett. 86, 5381 (2001).
- [6] M.C. Cross and D.S. Fisher, Phys. Rev. B 19, 402 (1979);
 T. Nakano and H. Fukuyama, J. Phys. Soc. Jpn. 49, 1679 (1980).
- [7] C.K. Majumdar and D.K. Ghosh, J. Math. Phys. 10, 1399 (1969).
- [8] F.D.M. Haldane, Phys. Rev. B 25, 4925 (1982); Phys. Rev. B 26, 5257 (1982).
- [9] S. Eggert, Phys. Rev. B 54, 9612 (1996); see also K.
 Okamoto and K. Nomura, Phys. Lett. A 169, 433 (1992).
- [10] S.R. White and I. Affleck, Phys. Rev. B 54, 9862 (1996).
- [11] Note that, for simplicity, only the $S_i^z S_{i+a}^z$ component have been included.
- [12] For details see A.E. Feiguin *et al.*, Phys. Rev. B **56**, 14 607 (1997); This method has also been applied to investigate impurities in SP systems, see e.g., P. Hansen *et al.*, Phys. Rev. B **59**, 13 557 (1999). We have also used a more polyvalent steepest-gradient method and found identical results.
- [13] A trivial renormalisation (increase) of the bare exchange couplings, $\tilde{J}_1 = J_1(1 + A_1|\delta_0|)$ and $\tilde{J}_2 = J_2(1 + 2A_2|\delta_0|)$ follows.
- [14] J.-P. Pouget et al., Phys. Rev. Lett. 72, 4037 (1994).