# Survival probability of a di using particle in the presence of Poisson-distributed m obile traps

R.A.B lythe<sup>1</sup> and A.J.B ray<sup>1,2</sup>

<sup>1</sup>Departm ent of Physics and Astronom y, University of Manchester, Manchester M 13 9PL, U.K. <sup>2</sup>Laboratoire de Physique Quantique (UMR C 5626 du CNRS), Universite Paul Sabatier, 31062 Toulouse Cedex, France (D ated: Septem ber 16, 2002; Revised: D ecem ber 19, 2002)

The problem of a diusing particle moving among diusing traps is analyzed in general space dimension d. We consider the case where the traps are initially random ly distributed in space, with uniform density , and derive upper and lower bounds for the probability Q (t) (averaged over all particle and trap trajectories) that the particle survives up to time t. We show that, for 2, the bounds converge asymptotically to give Q (t) exp(  $_{d}t^{d=2}$ ) for 1 d d < 2, 1 where  $d = (2 = d) \sin(d = 2) (4 D)^{d=2}$  and D is the diusion constant of the traps, and that 0 (t.) exp(4 D t= ln t) for d = 2. For d > 2 bounds can still be derived, but they no longer converge for large t. For 1 d 2, these asymptotic form are independent of the di usion constant of the particle. The results are compared with simulation results obtained using a new algorithm [V.Mehra and P.Grassberger, Phys. Rev. E 65, 050101 (2002)] which is described in detail. D eviations from the predicted asymptotic forms are found to be large even for very sm all values of Q (t), indicating slow ly decaying corrections whose form is consistent with the bounds. We also present results in d = 1 for the case where the trap densities on either side of the particle are di erent. For this case we can still obtain exact bounds but they no longer converge.

PACS num bers: 05.40.-a, 02.50 Ey, 82.20.-w

#### I. IN TRODUCTION

R eaction-di usion processes represent a large and in – portant class of system s with nonequilibrium dynamics. From a fundam ental physical view point, the interest in these systems lies in the fact that the concentration of reactants is governed, in general, by inreversible reaction events that depend on the spatial distribution of particles rather than through equilibrium uctuations controlled by a chem icalpotential. Such m odel system s have a range of applications, m ost notably to chem icalkinetics [1,2] but also to interfacial grow th [3], dom ain coarsening [4,5] and aggregation [6].

The most intensively studied reactions are singlespecies annihilation (A + A ! ;) and coalescence (A + A ! A) as well as two-species annihilation (A + B ! ;)see, e.g., [7, 8, 9] for reviews. In this paper we focus on the two-species problem. It is known to exhibit two di erent classes of long-tim e behavior depending on whether the initial concentrations of A and B particles are equal or not. (As an aside, we note that a sim ilar dependence on the initial condition also holds for the A + A ! ; reaction when the reactant motion is determ inistic rather than di usive [10, 11]). The reason for this is that when the initial densities of A and B particles are the same, they remain so for all times, whereas if, say, the initial density of A particles  $_{\rm A}$  (0) is less than that of the B particles  $_{\rm B}$  (0), the ratio  $_{\rm A}$  (0)=  $_{\rm B}$  (0) ! 0 ast! 1 and at late tim es one has a few, isolated A particles di using in a background of B particles.

The case of equal initial densities is well understood, and results similar to those for the A + A!; with diusive particle motion have been obtained [12, 13]. In low dimensions, here d < 4, uctuation e ects are important and one nds a density decay  $_{A}(t) = _{B}(t) t^{d=4}$ in this di usion-limited regime. Above the critical dimension  $d > d_{c} = 4$  one nds that the mean-eld result  $_{A;B}(t)$  1=t applies. This result also holds for the A + A !; process above its critical dimension  $d_{c} = 2$ .

By contrast, the density decay forms for the A + B !; process when the initial densities  $_A$  (t) and  $_B$  (t) are not equal are less well understood. In fact, since the exposition of the process as a model of monopole-antim onopole annihilation in the early universe nearly twenty years ago [12], only a few results are known exactly. Most notably, B ram son and Lebow itz [14] proved rigorously that, at large times, the density of the minority species (which we will take to be the A particles) behaves as

$$\begin{array}{c} & & \\ & < \exp{(} & _{d}t^{d=2}{)} & d < 2 \\ & & \\ & & \exp{(} & _{2}\ln{t=t}{)} & d=2 \\ & & \\ & & \\ & & \exp{(} & _{d}t{)} & d > 2 \end{array} \tag{1}$$

revealing d = 2 to be critical in this case. To the best of our know ledge, no predictions for the constants  $_d$  were given until recently [15]. Furtherm ore, there has been no convincing num erical veri cation of the predicted decay even in one-dimension, despite the development of sophisticated simulation techniques [16] that allow the probing of extremely small densities that emerge at large times. In this paper, we expand on the bounding arguments reported in [15] that give rise to precise values of  $_d$  for d 2. We also present a detailed description of the simulation algorithm introduced in [16] and extend it to test our bounding arguments and understand the approach to the asymptopia described by Eq. (1).

As noted above, the late-time regime is characterized

by a few isolated A particles di using in a sea of B particles. Thus it is appropriate to consider the extrem e case of a single A particle in a sea of B particles that has a uniform (Poisson) density. In this case, the quantity  $_{A}$  (t) is just the survival probability of the A particle. Furthermore, if the di usion constants of the A and B particles are the same, one can also view  $_{A}$  (t) as the fraction of particles that have not m et any other particles. Thus the reaction A + B ! ; in the lim it of a low density of A particles has been discussed under the guises of uninfected walkers [17] in which random walkers infect each other on contact, di usion in the presence of traps [16, 18] in which the B particles are considered as traps for the A particles, and predator-prey models [19] in which one asks for the survival of a prey (the A particle) being 'chased' by di using predators (the B particles). To avoid confusion, we shall adopt only the trapping term inology in our discussion.

In this work, we show how the survival probability of a di using particle in the presence of m obile traps can be understood in terms of the target annihilation problem [20, 21, 22] (or rst passage problem [23]) where one asks for the probability that none of the traps has entered a particular region (target) in the d-dimensional space. In tum, the asymptotics of the target annihilation problem are intim ately related to the recurrence or transience of di usion in various dimensions. A process is said to be recurrent if the probability of returning to the initial conquration is unity: in the context of di usion, this im plies that with probability one a walker will visit a particular point in space in nitely often. It is well known (see, e.g., [23, 24]) that di usion is recurrent in dimensions d 2, whereas in more than two dimensions it is transient (i.e. the return probability is less than one). It is precisely this property of di usion that gives rise to the critical dim ension of two for the trapping reaction and hence the asymptotic results (1) for the A + B ! ; process.

The principal result of the paper is the determ ination of the constants  $_d$  in Eq. (1) for d 2, and the derivation of upper and lower bounds for d = 3. A striking feature of the results is that, for d 2, the value of  $_d$  is independent of the di usion constant of the A particle.

We begin in the next section of this paper by de ning the trapping reaction model. Then, in section III we present in detail our analysis of the one-dimensional case, testing our predictions in section IV where we discuss how the modelm ay be simulated e ciently. In section V, we show how the method used to treat the onedimensional case can be extended to general dimensions d > 1.0 nly when the underlying di usion process is recurrent (i.e. for d 2) do our upper and lower bounds converge asymptotically to give exact predictions for d. Finally, in section V I, we present a discussion and sum mary of the results.

# 2

## II. DEFINITION OF THE MODEL

The trapping reaction model we consider is de ned as follows. At time t = 0 a particle is placed at the origin of a d-dimensional coordinate system. Surrounding this particle is a uniform sea of traps whose initial positions  $x_i$  are chosen independently. This initial condition ensures that the distribution of traps is Poisson, i.e. the probability that a volum e V contains N traps is  $[(V)^N = N \cdot] \exp((V)$  in which is the mean number of traps per unit volum e.

The dynamics of the particle and traps can be expressed using the Langevin equation

$$\underline{\mathbf{x}}_{\underline{i}} = \mathbf{x}_{\underline{i}} \quad (t) \tag{2}$$

in which the subscript i = 0 denotes the particle, i > 1one of the traps and the superscript indicates a com – ponent of the position vector  $\mathbf{x}_i$ . The noise  $_i$  (t) is a G aussian white noise with zero m ean and correlator

$$h_{i}(t)_{j}(t^{0})i = 2D_{iij}(t^{0}):$$
 (3)

W e take all the traps to have a di usion constant D and the particle to have a di usion constant D<sup>0</sup>. Hence D<sub>0</sub> = D<sup>0</sup> and D<sub>i</sub> = D for i > 0. The quantity of interest in thism odel is the probability Q (t), averaged over all initial conditions and realizations of the random walks, that the particle has not yet m et any of the di using traps.

## III. ANALYTICAL RESULTS IN ONE D IM ENSION

For clarity, we restrict ourselves initially to the case d = 1. Later, in section V we will explain how the arguments presented in detail here can be generalized to higher dimensions. We begin with a description of the target annihilation problem before moving on to discuss how it applies to the more general problem of a particle's survival in a sea of di using traps. The target annihilation problem can be solved exactly for any d [20, 21, 22]. The asymptotic form of the solution, and the leading corrections to it (for d > 1), play a central role in our bounding arguments. To establish the notation and to make our presentation self-contained, we present in this paper a brief derivation of the main results as a prelude to deriving the bounds.

## A. The target annihilation problem

Consider a one-dimensional line containing a target of length 21 centered on the origin (i.e. lying between x = 1and x = 1). We wish to calculate the probability  $Q_T$  (t) that none of the di using traps initially placed outside this region has hit the target by a time t. This quantity can be calculated if one knows the probability  $Q_1$  (tjy) that a trap initially at position y has not yet entered the target region. Since the target is static and each trap executes independent di usion, we can simply multiply the probabilities for each individual trap together and average over all possible initial positions to nd  $Q_T$  (t).

Let us consider then a trap that has its initial position to the right of the target, i.e. y > 1. The probability  $Q_1$  (ty) that the trap has not reached the target satis es the backward Fokker-P lanck equation

$$\frac{\partial Q_{1}(t \dot{y})}{\partial t} = D \frac{\partial^{2} Q_{1}(t \dot{y})}{\partial y^{2}}$$
(4)

with the boundary conditions  $Q_1$  (tjl) = 0,  $Q_1$  (0 jy) = 1 if y > l and  $Q_1$  (tjl) = 1. These express the facts that the probability that the target has been reached if the trap started at y = 1 is one, that it is reached in zero time from y > 1 is zero and that it is reached from in nity in a nite time is zero respectively. The solution to (4) that satis es these boundary conditions is

$$Q_{1}(t_{y}) = \operatorname{erf} \frac{y \ 1}{p \ 4D \ t}$$
(5)

in which erf(x) is the error function.

Instead of a single trap to the right of the target, consider N independently di using traps, each initially placed at random in the interval  $y_i 2$  [; l+ L]. Then, the probability that none of the traps has reached the target by timet is

\_

$$Q_{N}$$
 (t) =  $\frac{Y_{N}}{\sum_{i=1}^{L} \frac{1}{L}} \frac{1}{\sum_{i=1}^{L} \frac{1}{2}} dy_{i}$  erf  $\frac{Y_{i}}{\frac{1}{4D} t}$  : (6)

It is convenient now to rew rite the error function in terms of the complem entary error function, erf(x) = 1 erfc(x). Then one has

$$Q_{N}$$
 (t) = 1  $\frac{1}{L} \int_{1}^{Z_{l+L}} dy \operatorname{erfc} \frac{y}{p} \frac{1}{4Dt}$  : (7)

Since we wish to consider an in nite sea of traps, we take N = L and then the lim it L ! 1 holding , the density of traps, xed. This yields

$$Q_{1} (t) = \lim_{L^{!} 1} 1 \frac{1}{L} \int_{L^{-1}}^{Z_{1+L}} dy \operatorname{erfc} \frac{y 1}{4Dt}$$
  
= exp  $\frac{2 \frac{p}{Dt}}{2}$ : (8)

This gives the probability that no traps initially positioned on one side of the target have reached the target by time t. Since we have in m ind a target surrounded on both sides by traps, and that the m otion on each side is independent, we obtain the probability that the target has not been annihilated by a trap by squaring (8). That is,

$$Q_{T}$$
 (t) = exp  $\frac{4 \text{ D t}}{\text{p}}$  : (9)

Note that the size of the one-dimensional target 1 does not appear in this exact expression for its survival probability. Later, in section V, we will not that at suitably large times, the size of the target is unimportant for all d < 2 (where di usion is recurrent).

# B. Bounding argument for a di using particle in the presence of mobile traps

We now discuss how to construct upper and lower bounds on the particle's survival probability Q (t) using the result for the target annihilation problem (9) in one dimension. We claim that, on average, a particle surrounded by a uniform, isotropic distribution of traps survives longer if it is stationary than if it is allowed to di use. We eare currently unable to prove this statement rigorously, although it is supported by intuition and numerical data (see section IV below). We also note that when we say \on average" we mean \after averaging over all possible initial trap positions and trajectories of both particle and traps".

If this claim is accepted, we obtain an upper bound  $Q_{\rm U}$  (t) on the particle's survival probability from (9) by noting that requiring the particle to remain stationary is equivalent to having a target region of size l = 0. Then we immediately have that

Q (t) 
$$Q_{\rm U}$$
 (t) = exp  $\frac{4 \, {\rm p} \, {\rm D} \, t}{{\rm p} - {\rm r}}$  : (10)

To derive a lower bound on the survival probability Q (t) we introduce a notional box of size 1 centered on the origin. If we ask for the particle to rem ain inside this box until a time t, and for all the traps to rem ain outside it, the traps and particle m ay never meet and hence the particle survives until time t. There are, of course, other trajectories for which the particle survives, and so those just described form a subset of all possible surviving trajectories [ see Fig. 1. Hence the probability that the particle rem ains within the box and traps outside is a lower bound  $Q_{\rm L}$  (t) on Q (t).

There are three independent contributions to this bound: (i) the probability that there are initially no traps in the box of size 1; (ii) the probability that no traps enter the box up to time t; and (iii) the probability that the particle has not left the box up to time t. The rst two contributions are easily obtained. From the de nition of the P oisson distribution, we have that the probability the box initially contains no traps is exp( 1). Secondly, the probability that no traps enter the box is independent of the box size and is given by (9). The third contribution, the probability that the particle rem ains inside the box, is obtained as follow s.

Since the system is translationally invariant, we can just as easily consider a particle initially sandwiched between absorbing boundaries at x = 0 and x = 1. The probability  $Q_P$  (tjy) that the particle starting at y = 1=2

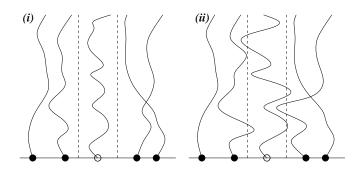


FIG.1: Two walker trajectories (space-tim e plots, with t = 0 at the bottom) for which the particle (un lled) survives contact with a trap. Trajectories of type (i) have the property that the particle rem ains inside a notional box, and the traps outside. This forms a subset of the entire class of surviving trajectories, which includes paths of type (ii) in which the particle leaves the box and the traps enter but nevertheless no particle-trap contact occurs.

has not crossed the absorbing boundaries satis es a backward Fokker-P lanck equation

$$\frac{\partial Q_{P}(t \dot{y})}{\partial t} = D_{0} \frac{\partial^{2} Q_{P}(t \dot{y})}{\partial y^{2}}$$
(11)

subject to the absorbing boundary conditions  $Q_P$  (tj) =  $Q_P$  (tj) = 0 and the initial condition  $Q_P$  (tj) = 1 for 0 < y < 1. The general solution to this equation that satis es the absorbing boundary conditions is obtained by separating the time and space variables in the usual way. O ne obtains the Fourier sine series

$$Q_{P}(t_{y}) = \sum_{k=1}^{X^{1}} a_{k} \exp - \frac{k^{2} 2 D^{0} t}{1^{2}} \sin \frac{k y}{1} : (12)$$

The expansion coe cients a  $_{\rm k}$  are xed through the initial condition. Using the orthogonality of the sine functions one nds

0

$$a_{k} = \frac{\begin{pmatrix} 0 \\ < \\ k \\ \\ 0 \\ k even \end{pmatrix}}{k odd : (13)}$$

For the purposes of the present calculation, we need consider only the long-time form of  $Q_P$  (ty) for a particle that starts at y = l=2. Thus we keep only the longest-lived (k = 1) m ode in the expansion (12) to nd

$$Q_{P}$$
 (tj=2)  $\frac{4}{-} \exp \left( \frac{2D}{12} \right)^{2}$  : (14)

Including this along with the contributions to the lower bound Q  $_{\rm L}$  (t) on the di using particle's survival probability Q (t) discussed above, we have

$$Q(t) \quad Q_{\rm L}(t) = \frac{4}{-1} \exp \left( \frac{{}^{2} {\rm D}^{0} t}{{\rm L}^{2}} - 1 + \frac{4 {}^{2} {}^{2} {\rm D}^{-1} t}{{\rm P}^{-1}} \right)$$
(15)

once the time t is su ciently large. Note that this provides a bound for a particular box size 1. Since the box is an arti cial construct, we can choose its size so that the lower bound is maxim ized at a particular (predetermined) time t. One nds that the corresponding box size is  $1 = (2 \ ^2D^{0}t =)^{1=3}$ . Using this box size in (15) we nd the largest lower bound is given by

$$Q_{\rm L}$$
 (t) =  $\frac{4}{2} \exp \left(\frac{4}{p-1} + \frac{p}{2}\right)^2 = 3 + \frac{2}{4} + \frac{2}{4$ 

Combining this lower bound with the upper bound  $Q_{\rm U}$  (t) of Eq.(10) we nd

$$\frac{4}{p} = \frac{\ln Q (t)}{(^{2}D t)^{1=2}} = \frac{4}{p} + 3 \frac{2}{2} = \frac{2^{-3}}{(^{2}D t)^{1=3}} = (17)$$

This implies that the constant  $_1$  in the expressions of B ram son and Lebow itz (1) is precisely determ ined as

$$_{1} = \lim_{t \le 1} \frac{\ln Q(t)}{\frac{P}{t}} = 4 \frac{D}{t} :$$
 (18)

Note that this constant depends only on the density and di usion constant of the traps, and is independent of the di usion constant of the particle.

## C . $\ensuremath{\mathsf{E}}\xtensions$ to the basic trapping reaction m odel

It is straightforward to incorporate two generalizations of the one-dimensional trapping model dened in section II into the bounding arguments discussed above. The rst of these is to allow the traps to the left and right of the origin at time 0 to have dierent densities. We denote the larger (respectively, smaller) of these densities as \_+ ( ) and their average as  $= \frac{1}{2}(+ + -)$ . Additionally we shall place n particles at the origin at time 0 and study the probability that all survive until a time t.

To obtain an upper bound on the survival probability, we note that the survival probability of the particles can only increase (or remain constant) as either + or is decreased. Hence the survival probability for the case of unequal densities is bounded from above by the case where the density of traps is on both sides equal to  $\cdot$ . For the case of a single di using particle, we argued above that an upper bound on its survival probability is found by setting its di usion constant D  $^{0}$  to 0. C learly, ifD  $^{0} = 0$  the num ber of particles at the origin is irrelevant, and so an upper bound on Q (t) is given by Eq. (10) with =, i.e.,

Q (t) 
$$Q_{U}$$
 (t) = exp  $\frac{4 \frac{p}{Dt}}{p}$ : (19)

To obtain a low erbound on the particles' survival probability we once again introduce a notional box, inside which all the particles must remain and no traps may enter until time t. This time, how ever, we respect the asymmetry of the problem by allowing the box to extend a distance l into the low-density region of traps and l into the high-density region. We will again seek to maxim ize the lower bound by varying 1  $% \left[ 1+1\right] =1$  and  $\left[ 1+1\right] =1$  and  $\left[ 1+1\right] =1$ 

A lower bound Q  $_{\rm L}$  (t) is obtained using an argument analogous to that leading to Eq. (16). Considering once again late times, we  $\,$  nd

$$Q_{L}(t) / \exp \left( \frac{n^{2} D^{0} t}{(1 + 1_{+})^{2}} + (1 + + 1_{+}) - \frac{2 p \overline{Dt}}{p} - \frac{2 p \overline{Dt}}{p} + \frac{2 p \overline{Dt}}{p$$

The number of particles n enters into this expression through the fact that the probability for all of the n particles to remain inside the box of size l = 1 + 1, is simply the n<sup>th</sup> power of the corresponding probability for a single particle.

The maximal lower bound for a prescribed timet is obtained from (20) by setting l<sub>+</sub> to zero (thus discounting particle trajectories that enter the high-density region) and putting l =  $(2n \ ^2D \ ^0t = )^{1=3}$ . Then

Q (t) Q<sub>L</sub> (t) / exp 
$$\frac{4 \text{ p}}{\text{p}}$$
 3  $\frac{n^{2} 2 \text{ D} 0}{4}$  <sup>1=3</sup> : (21)

A long with the upper bound (19) we nd that

$$\frac{4}{P} = \frac{\ln Q}{(^{2} D t)^{1=2}} \qquad \frac{4}{P} = - + \\ 3 \frac{n^{2} D^{0}}{4D} = \frac{1}{(^{2} D t)^{1=6}} : \quad (22)$$

Note that, except for the case where = (which im – plies =  $_{+}$ ) these two bounds do not converge and so we cannot make a precise prediction for when the trap densities are unequal. For the case =  $_{+}$ , how – ever, the bounds converge to  $4=^{-}$ , independent of the number of particles n.

# IV. SIM ULATION ALGORITHM AND RESULTS

A sophisticated algorithm for simulating the trapping reaction in discrete space and time and with a Poisson distribution of traps was recently introduced [16]. The beauty of the algorithm is that it admits (numerically) exact calculation of the survival probability for an arbitrarily long, but xed, trajectory of the particle. A swill be discussed below, the algorithm takes into account all possible paths of the traps, as long as their initial distribution is Poisson. In order to obtain an estimate of the particle survival probability, it is necessary to iterate the algorithm over a sequence of particle paths. We now discuss this algorithm in detail.

## A. An e cient simulation algorithm

In order to simulate the trapping reaction model in one dimension, we construct a discretized version in which each walker follows a path x(t) that has x(t+1) = x(t) = x(t)

1. Since allhops to the left or right occur in parallel, we must ensure that the initial coordinates of all the walkers are even integers so that no two walkers are able to hop over each other.

As a starting point in understanding the simulation algorithm, consider a system comprising the particle, whose trajectory  $x_0$  (t) is predeterm ined, and a single trap, whose trajectory  $x_1$  (t) is stochastic given some initial condition  $x_1$  (0) =  $y_1$ . The probability  $P_1$  (x;t) of nding the trap at site x after time t, given that it has not absorbed the particle, satis es the equation

$$P_{1}(x;t+1) = \frac{1}{2} \mathbb{P}_{1}(x \quad 1;t) + P_{1}(x+1;t)$$
(23)

subject to the initial condition P  $(x;0) = x_{;y_1}$  and the moving absorbing boundary condition P  $(x_0(t);t) = 0$ . Note that (23) is the discrete analogue of the di usion (Fokker-P lanck) equation

$$\frac{\partial P_1(\mathbf{x};t)}{\partial t} = D \frac{\partial^2 P_1(\mathbf{x};t)}{\partial x^2} : \qquad (24)$$

By Taylor expanding (23) we nd the di usion constant of both particle and trap to be  $D = D^{0} = \frac{1}{2}$ .

The solution of the di usion equation with an arbitrary moving absorbing boundary at  $x_0$  (t) is not known analytically. One can obtain it num erically, however, by iterating the following two steps over  $t^0 = 1;2;:::;t$ .

- 1. Construct the probability distribution of the trap's position using the equation  $P_1(x;t^0) = \frac{1}{2} [P_1(x 1;t^0 1) + P_1(x + 1;t^0 1)].$
- 2. Enforce the absorbing boundary condition by subsequently setting  $P_1(x_0(t^0);t^0) = 0$ .

In the simulation, we wish to consider not just a single trap, but a Poisson distribution of traps. This can be achieved as follows. Let  $P_n(x;t)$  be the probability that there are n traps on lattice site x at time t. We shall

assume that this distribution is Poisson, i.e.,

$$P_{n}(x;t) = \frac{[c(x;t)]^{n}}{n!} \exp[-c(x;t)]$$
(25)

in which c(x;t) is the mean number of traps at site x and time t.

Now, if each trap can hop with equal probability to the left or right in one time step, we have

$$P_{n}(x;t+1) = \bigvee_{m=0}^{X^{n}} W_{m}^{+}(x \quad 1;t) W_{nm}(x+1;t) \quad (26)$$

in which  $W_m$  (x;t) is the probability that m particles hop from site x at timet to x 1 at timet + 1. This quantity is given by

$$W_{m}(x;t) = \frac{X}{s=m} \frac{[c(x;t)]^{s}}{s!} \exp[c(x;t)]_{m}^{s} \frac{1}{2^{s}} : (27)$$

Insertion of this expression into (26) and a little algebra reveals that

$$P_{n}(x;t+1) = \frac{[c(x;t)]^{n}}{n!} \exp[-c(x;t)]$$
(28)

in which

$$c(x;t) = \frac{c(x - 1;t) + c(x + 1;t)}{2}$$
: (29)

That is, if the distribution of traps at time t is Poisson the distribution of traps at time t + 1 is also Poisson, with the mean occupation number at each site obeying the discrete di usion equation

$$c(x;t+1) = \frac{1}{2} [c(x - 1;t) + c(x + 1;t)] :$$
 (30)

A swith the case of the single trap described above, we wish to determ ine the probability distribution of traps given that the particle following the predeterm ined path  $x_0$  (t) has not been absorbed until a time t. We must therefore have at each time step  $P_n(x_0(t);t) = n_{;0}$  which can be achieved by enforcing the boundary condition  $c(x_0(t);t) = 0$ . Thus we can evolve the mean occupation numbers for the Poisson distributed sea of traps in exactly the same way as for the single-trap distribution function described above (albeit with a di erent initial condition, to be described shortly).

In the simulations, we wish to calculate the probability that the particle has survived until time t. To obtain an expression for this, consider a particular distribution of traps described by the function c(x;t). The probability that site  $x_0$  contains no traps is just exp( $c[x_0;t]$ ) and so  $Q(t+1) = Q(t) \exp(c[x_0;t])$  where the value of  $c(x_0;t)$  used is that obtained after the di usion step, but before enforcing the boundary condition  $c(x_0;t) = 0$ .

We now give a step-by-step explanation of the algorithm for calculating the particle survival probability for a predeterm ined particle path  $x_0$  (t). One begins by setting up the trap concentration as follows:

$$c(x;t_{0}) = \begin{pmatrix} 8 \\ < 2 \\ L \end{pmatrix} x < x_{0} (0) \\ 0 \\ x = x_{0} (0) \\ \vdots \\ 2 \\ R \end{pmatrix} x > x_{0} (0)$$
(31)

in which  $_{\rm L}$  and  $_{\rm R}$  are the equivalent continuum densities to the left and right of the particle, as used in section IIIC. The factor of 2 em erges because that is the elective lattice spacing in the discrete model. We also set Q (0) = 1 (i.e., we assume there are no traps at the origin to begin with). Then, for each time  $t^0 = 1;2;\ldots;t$  we perform the following steps:

- 1. The trap concentration variables are evolved using  $c(x;t^0) = \frac{1}{2} [c(x \quad 1;t^0 \quad 1) + c(x + 1;t^0 \quad 1)].$
- 2. The cum ulative particle survival probability is calculated using  $Q(t^0) = Q(t^0 - 1) \exp [c(x(t^0);t^0)].$
- 3. The boundary condition is enforced by setting  $c(x_0, (t^0); t^0) = 0$ .

N ote that this algorithm can be run for paths of arbitrary length and that, at a particular time  $t^0$ , the trap density at positions  $x < x_0 \ (0) \quad t^0$  and  $x > x_0 \ (0) + t^0$  is uniform . Hence at each time step, one need deal only with  $t^0 + 1$  concentration variables to simulate the in nite system .

U sing the above algorithm, one obtains the survival probability for a particle following a particular path  $x_0$  (t). To reach an estimate of the particle survival probability averaged over all paths, it is most e cient to perform M onte Carlo sampling. That is, one generates a binom ial random walk by choosing the particle displacement  $x_0$  (t<sup>0</sup>)  $x_0$  (t<sup>0</sup> 1) = f 1;1g with equal probability. Then, one estimates the mean particle survival probability as

Q (t) 
$$\frac{1}{N} \sum_{k=1}^{N} Q^{(k)}$$
 (t) (32)

in which Q<sup>(k)</sup> is the value of the survival probability for the k<sup>th</sup> random walk. One can, of course, estim ate other quantities, such as the m ean and variance of the particle's displacement. A lso, if one is interested only in the short-time behavior, one can obtain the particle survival probability for each possible path. We should also note that the one-dimensional algorithm described here generalizes straightforwardly to higher (integer) dimensions.

## B. Num erical results

We rst investigate the entire set of short particle paths in order to get a feel for those that give rise to the greatest probability of survival. For each time t 28 we foundthat the paths which have the greatest survival probability are those with the sm allest width (de ned as the distance between the extrem a of the path), i.e. the sequences

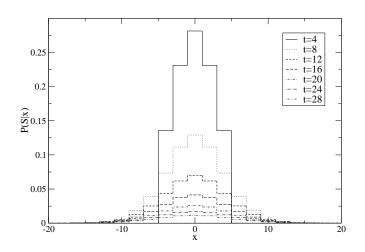


FIG.2: Survival probability P (S;tx) given that the particle is at site x at early times and with  $_{\rm L}$  =  $_{\rm R}$  = 0.5.

x(t) = (0;1;0;1;0;:::) and x(t) = (0; 1;0; 1;0;:::). This result gives support to the supposition in section III that staying still (i.e. a di usion constant D<sup>0</sup> = 0) gives rise to the greatest chance of survival. We also established this to be case for two-dimensional walks up to a time t = 12.

It is a simple matter to use the algorithm presented above to nd the probability P(x;t;5) for the particle to be at coordinate x after timet given that it has survived. Then, an application of Bayes' theorem yields the more telling quantity P(S;t;x), i.e. the probability that the particle has survived to timet given that it ends at coordinate x. The resulting data are plotted in Fig.2 and one sees quite clearly that that the particle is most likely to survive if it is at the origin, at least for times t 28. This gure provides further weight to our assertion that staying still is the best particle survival strategy.

As stated in the previous section, one can obtain estimates of various quantities at later times if one performs M onte C arlo sampling over particle paths. In fact, we produced histograms of P (S;tjx) this way and obtained data very similar to those shown in Fig. 2 (except with poorer statistics). Hence we do not present them here. Instead we concentrate on the survival probabilities for a range of trap densities to com pare with the bounds given by (22).

First we consider the case of equal trap densities either side of the origin and the case of n = 1 and 2 particles starting at the origin. We generated the data for the case n = 1 using the algorithm described above, and densities  $_{\rm L} = _{\rm R} = 0.5$  until a time t = 30000. Bearing in m ind the form of the bounds (22) it is appropriate to plot the quantity (t) =  $\ln Q$  (t)=  $^2$  D t against log time. In all the simulations, D = D<sup>0</sup> =  $\frac{1}{2}$  and in this case,

= 0.5. Hence the upper and low erbounds in (22) converge to the constant (1) = 4 = 1. Fig. 3 shows that, after an initial transient, (t) does fall within the bounds. How ever, even at the late times probed in the simulation,

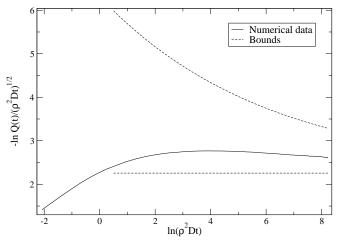


FIG.3: Single particle survival probability and bounds with  $_{\rm L}$  =  $_{\rm R}$  = 0.5.

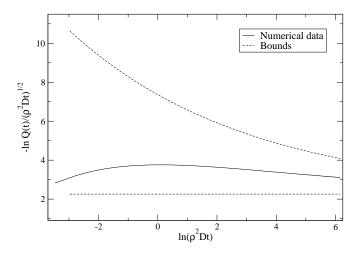


FIG.4: Two particle survival probability taken from [16] and bounds with  $_{\rm L}$  =  $_{\rm R}$  = 0.25.

(t) still seems to be far away from its asymptote. This highlights the fact that the predicted asymptotic form for the particle's survival probability (1) has not yet been observed in simulation, even with sophisticated m ethods at our disposal.

The data for the case n = 2 have been taken from [16] and are plotted with our bounds in Fig. 4. As with the case n = 1 we have from (22) that (1) = 4=<sup>1</sup> and again the convergence to asymptopia is very slow.

In Fig.5 we plot the single particle survival probability for the case where the densities of traps either side of the origin are unequal. Speci cally we have the cases  $_{+}$  = 2;4;8 with  $_{R}$  = 0:5 in each case. Note that the density used to scale the plots is always the sm aller of the two, . Again we see that the numerical data lie within the bounds predicted by Eq. (22). In these cases, how ever, the bounds we have presented do not converge so we have no predictions for the limiting value of (t).

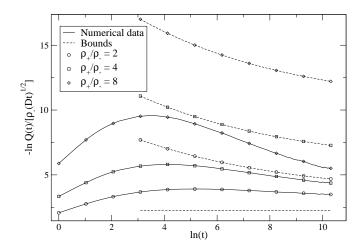


FIG. 5: Single particle survival probability and bounds with  $_{+}$  = 2;4 and 8. The sym bols on the solid lines (representing the num erical data) are included purely for the purpose of identifying each curve with the corresponding density ratio.

## V. ANALYTICAL RESULTS IN GREATER THAN ONE D IM ENSION

The upper and lower bounds on Q (t) derived in d = 1will be now be generalized to all d in the range 1 < d < 2and to d = 2, the latter case requiring a slightly di erent treatment. The case d > 2 will also be discussed.

## A. Upper Bound

Let the particle, with di usion constant D<sup>0</sup>, start at the origin, and the traps, with di usion constant D, be random ly distributed in space with density . A s before, we assert, on intuitive grounds, that the \best strategy" for the particle is to stay at rest at the origin. W ith this assumption (which was veri ed num erically for d = 2, for all times up to t = 12, in the preceding section) the survival probability for D<sup>0</sup> = 0 provides an upper bound on the survival probability for any D<sup>0</sup> > 0. Let Q<sub>1</sub> (tjr) be the probability that a given trap, starting a distance r from the origin, has not yet visited the origin at time t. It obeys the backward Fokker-P lanck equation

00

$$\frac{\partial Q_1}{\partial t} = Dr^2 Q_1$$

$$= D - \frac{\partial^2 Q_1}{\partial r^2} + \frac{d}{r} \frac{1}{\partial r} \frac{\partial Q_1}{\partial r} ; \quad (33)$$

where we have exploited the spherical sym m etry of the problem. The boundary conditions are  $Q_1(tj) = 0$  for allt and  $Q_1(tjl) = 1$  for allt, while the initial condition is  $Q_1(0jr) = 1$  for allr > 0. Since there is no length scale in the problem,  $Q_1(tjr)$  m ust have the scaling form

$$Q_{1}(tjr) = f(r= \frac{p}{Dt}) : \qquad (34)$$

Substituting this form into Eq. (33) gives an ordinary di erential equation for f(x):

$$\frac{d^2 f}{dx^2} + \frac{d}{x} \frac{1}{dx} \frac{df}{dx} + \frac{x}{2} \frac{df}{dx} = 0;$$
(35)

with boundary conditions f(0) = 0, f(1) = 1. The solution is

$$f(x) = \frac{2}{2} \frac{d}{2} \int_{0}^{1} \frac{2 x^{2}}{ds} s^{d=2} e^{s} : \quad (36)$$

For d = 1 our previous result, f(x) = erf(x=2), is recovered. Note that Eq. (36) is only valid for d < 2, since the integral diverges for d = 2. This regime will therefore require a dimension ent.

Eq. (36) gives the survival probability of a stationary particle in the presence of a single di using trap. Consider N traps in a large sphere of volum e V centered on the origin. Each trap starts anywhere in the volum e with equal probability. The average, over the initial positions of the traps, of the probability that none of the traps has yet reached the origin at time t is

$$Q(t) = \frac{1}{V} \bigvee_{v}^{Z} d^{d}rf \frac{pr}{Dt}$$
$$= 1 \frac{1}{V} \bigvee_{v}^{Z} d^{d}r 1 f \frac{pr}{Dt}$$
$$(37)$$

Taking the limit N ! 1, V ! 1, with = N = V held xed, gives

Q (t) = exp 
$$d^d r \ 1 \ f \ \frac{r}{D t}$$
; (38)

where the integral is now over all space. Inserting the function f(x) from Eq. (36) and evaluating the integral gives the nal result, which serves as an upper bound,  $Q_{\rm U}$  (t), for the problem with general D<sup>0</sup> > 0:

$$Q_{U}(t) = \exp[a_{d}(Dt)^{d=2}];$$
 (39)

where

$$a_d = \frac{2}{d} (4)^{d=2} \sin \frac{d}{2}$$
 : (40)

#### B. LowerBound

O ur strategy for constructing a rigorous lower bound follows that employed in one dimension. We construct an imaginary (d-dimensional) sphere of radius loentered on the origin, and calculate the probability that (i) there are no traps inside the sphere at t = 0 (ii) the particle stays inside the sphere up to time t, and (iii) no traps enter the sphere up to time t. As before, the set of trajectories (of particle and traps) selected by these constraints are a subset of all trajectories in which no traps meet the particle, so the probability weight of this subset provides a lower bound on Q (t). We compute these probabilities in turn.

(i) The probability that the sphere initially contains no traps is simply exp( $V_d l^d$ ), where  $V_d = 2^{d=2} = d$  (d=2) is the volume of a d-dimensional unit sphere.

(ii) The probability,  $Q_P$  (tjr;l) that the particle stays inside the sphere up to time t is obtained by solving the backward Fokker-Planck Eq. (33), with D replaced by D<sup>0</sup>, subject to the boundary conditions  $Q_P$  (tjr;l) = 0 and  $Q_P$  (tjr;l) is analytic at r = 0, and the initial condition  $Q_P$  (0jr;l) = 1 for r < l. The solution has the form

$$Q_{P}$$
 (t $\dot{r}$ ; 1) = r  $c_{n} \exp(D^{0}k_{n}^{2}t)J$  ( $k_{n}r$ ); (41)

where J (z) is a Bessel function of the rst kind,

$$= (2 \quad d)=2;$$
 (42)

and  $k_n l = z_n$  is the nth zero of J (z). The coe cients  $c_n$  are obtained from the initial condition, but their precise values are of no interest here. Since the particle starts at r = 0, we need  $Q_P$  (tj); l). Its asymptotic form is

$$Q_{P}$$
 (tj); 1) exp ( $\frac{2}{2}D^{0}t=1^{2}$ ): (43)

(iii) To compute the probability,  $Q_T$  (t), that no trap enters the sphere up to time t (the target annihilation problem) we begin by calculating this probability,  $Q_1$  (tj; l), for a single trap. Then the probability that none of the traps enter the sphere is given by a natural generalization of Eq. (38),

$$Q_{T}$$
 (t) = exp  $d^{d}rf1 \quad Q_{1}$  (tjr; 1)g : (44)

In contrast to the case l = 0 used for the upper bound, there is no simple scaling form analogous to (34) for  $Q_1$  (tjr;l) because l provides an additional length scale.

The function  $Q_1(tj;l)$  obeys the backward Fokker-Plank equation (33), with boundary conditions  $Q_1(tjl;l) = 0$  for all t,  $Q_1(tjl;l) = 1$  for all t, and initial condition  $Q_1(0j;l) = 1$  for r > l. The solution can be found by Laplace transform techniques. The result is [25]

$$Q_{1}(tjr; l) = \frac{2}{l} \frac{r}{l} \frac{dk}{dk} \exp(Dk^{2}t)G(kr; kl);$$
(45)

where

$$G (x;y) = \frac{Y (x)J (y) J (x)Y (y)}{J^{2} (y) + Y^{2} (y)}; \quad (46)$$

and Y  $\ \mbox{(z)}$  is a Bessel functions of the second kind.

Before continuing, we can st simplify Eq. (44) as follows. First de ne

$$F (t) = d^{d}r f1 \quad Q_1 (t \dot{r}; 1)g ; \qquad (47)$$

where F (0) = 0 follows from the initial condition  $Q_1(0;r;l) = 1$  for all r > l. Then we use the backward Fokker-P lanck equation (33) to write

$$\begin{aligned}
\mathcal{Q}_{t}F &= D \quad d^{d}rr^{2}Q_{1}(t\mathbf{j};\mathbf{l}) \\
& Z^{r>1} \\
&= D \quad dA \quad r Q(t\mathbf{j};\mathbf{l}) \\
&= D \quad S_{d}I^{d-1}\mathcal{Q}_{r}Q_{1}(t\mathbf{j};\mathbf{l})\mathbf{j}_{l=1};
\end{aligned}$$
(48)

where A is the surface of the sphere, dA is a surface element directed along the inward norm alto the sphere, and

$$S_d = \frac{2^{d=2}}{(d=2)}$$
 (49)

is the surface area of the unit sphere in d dimensions. Integrating the result (48) with respect to time, with initial condition F(0) = 0, Eq. (44) takes the form [22]

$$Q_{T}(t) = \exp D S_{d} I^{d-1} dt^{0} Q_{T} Q_{1}(t^{0} \dot{j}; l) \dot{j}_{=1}$$
 (50)

W e are interested in the behavior of  $Q_T$  (t) for large t. At this point it is convenient to discuss separately the cases 1 < d < 2, d = 2, and d > 2.

#### 1. The case 1 < d < 2

For 1 < d < 2, the function  $Q_1$  (t*j*; 1), given by Eq. (45), has the large-t expansion [25]

$$Q_{1}(tjr; l) = \frac{r}{l}^{2} 1 \frac{(l+1)}{(l+1)} + \frac{2}{r^{2}(l+1)} \frac{2(l-1)}{(l-2)} + r^{2}(1)$$

where = 4D t= $l^2$  and we recall that =  $(2 \ d)=2$ . Taking the derivative with respect to r, setting r = l, inserting the result into Eq. (50), and evaluating the integrals over  $t^0$ , gives the probability, that the target has not been annihilated by a trap,

$$Q_{T}$$
 (t) = exp[  $a_{d}$  (D t)<sup>d=2</sup>  $b_{d}$  (D t)<sup>d 1</sup>  $l^{2}$  d + ]; (52)

where  $a_d$  is given by Eq. (40) and

$$b_{d} = \frac{2^{2d \ 1 \ d=2} \ (d=2)}{(2 \ d)^{2} \ (1 \ d=2) \ (d)} :$$
 (53)

Note that, as with the case d = 1, the leading term is independent of 1. This phenom enon can be attributed to the recurrence of di usion in dimensions d < 2.

F in ally we assem ble the contributions (i) { (iii) above to obtain a rigorous lower bound on the asymptotic behavior for 1 < d < 2,

$$Q_{L}$$
 (t) exp[  $a$  (D t)<sup>d=2</sup>] exp[  $V_{1}$ <sup>d</sup>  
 $z_{1}^{2}$ D<sup>0</sup>t=1<sup>2</sup>  $b_{2}$  (D t)<sup>d 1</sup>1<sup>2</sup> <sup>d</sup>]: (54)

A susual, for a given time t we choose a sphere radius l to optimize the lower bound. The dominant l-dependent terms for t ! 1 are the naltwo terms in the second exponential. Ignoring constants of order unity, we nd that the value of l that gives the greatest lower bound is

$$1 \qquad \frac{D^{0}}{D^{d-1}} \qquad (t)^{(2 d)=(4 d)} : \qquad (55)$$

Inserting this into (54) the second exponential takes the form

The neglected rst term in the second exponential in (54) behaves as  $l^d = t^{(2 - d)=(4 - d)}$ , which is indeed negligible compared to  $t^{d=(4 - d)}$  for large t (recalling that d > 1 here).

In sum m ary, the best lower bound behaves as

$$Q_{L}(t) = \exp[a(Dt)^{d=2} + O(t^{d=(4 d)})];$$
 (57)

Since  $d=(4 \quad d) < d=2$  for d < 2, the two bounds pinch asymptotically, to give the exact result

$$\lim_{t! = 1} \frac{\ln Q(t)}{(D t)^{d=2}} = a_d; 1 \quad d < 2;$$
 (58)

where we recall that  $a_d$  is given be Eq. (40). The constant d in Eq. (1) is therefore given by

$$_{d} = \frac{2}{d} \sin \frac{d}{2} (4 D)^{d=2}$$
; 1 d< 2: (59)

N ote that the subdom inant term in (57) decays more slow ly relative to the leading term as d! 2, signaling a change of behavior at d = 2. N ote also that the coe cient  $a_d$  vanishes at d = 2, suggesting a slower decay than a sim ple exponential in two dimensions. We now show that this expectation is correct, and determ ine the constant  $_2$  in Eq. (1).

## 2. The case d = 2

For d = 2 the asymptotic form of  $Q_1$  (tjr; 1) is [25]

$$Q_{1}(t_{r}; 1) = 2 \ln \frac{r}{1} \frac{1}{\ln} + 0 \frac{1}{\ln^{2}}$$
; (60)

where =  $4D t=1^2$  as before. Inserting this into Eq. (50), with d = 2, gives the probability that no trap has entered the circle of radius lup to time t:

$$Q_{T}(t) = \exp \left(\frac{4 \text{ D t}}{\ln (4\text{D t} = 1^{2})} + 0 \frac{t}{\ln^{2} t}\right)$$
 (61)

Following our previous procedure, the asymptotic lower bound is given by

$$Q_{L}$$
 (t) exp  $\frac{4 \text{ D t}}{\ln (4\text{D t}=1^{2})} + 0 \frac{t}{\ln^{2} t}$   
 $1^{2} z_{1}^{2} \frac{D^{0} t}{1^{2}}$ ; (62)

where  $z_1$  is now the smallest zero of  $J_0\left(z\right)$ . The dom inant term s in the exponential for large tare the rst and last term s. Extrem izing this bound with respect to lat some xed t gives

$$1 \qquad z_{1} = \frac{D^{0}}{4 D} \qquad \ln = \frac{D^{2}t}{D^{0}}$$
(63)

to leading order, and

$$Q_{L}$$
 (t) exp  $\frac{4 \text{ Dt}}{\ln (D^{2} \text{t=} D^{0})} + O = \frac{t \ln (\ln t)}{\ln^{2} t}$  : (64)

As far as the upper bound is concerned, Eq. (39) is not useful in d = 2, since  $a_2 = 0$ . This tells us that the probability that a trap will reach a speci ed region of zero volume (i.e. a speci ed point) is zero in two dimensions. The A particle has to be given a non-zero size (or the system put on a lattice) for a non-zero trapping probability. We therefore assign the particle a non-zero radius a, but still treat it as stationary for the upper bound. The traps will, for them oment, continue to be treated as point particles. W ith the de nition that trapping occurs if a trap enters within the particle's radius (so that a is an interaction range), our upper bound is just given by the probability  $Q_T$  (t), Eq. (61), but with 1 replaced by a, to give

$$Q_{\rm U}$$
 (t) exp  $\frac{4 \, {\rm Dt}}{\ln (4 {\rm Dt} = {\rm a}^2)} + {\rm O} \, \frac{{\rm t}}{\ln^2 {\rm t}}$  : (65)

In the limit t ! 1 , the bounds converge to give the asymptotic result Q (t) exp( 4 D t= lnt) or, equivalently

$$\lim_{t \le 1} \frac{\ln t \ln Q(t)}{Dt} = 4 :$$
 (66)

This gives the constant  $_2$  in Eq. (1) as

$$_2 = 4$$
 D : (67)

As noted previously, the algorithm described in Section IV can be used to simulate the trapping reaction in any integer dim ension. Num erical results for the twodimensional system were presented in [16] and we com pare these data with the asymptotic result (66) in Fig. 6. We nd that the deviation of the num erical results from the asymptote is even more marked in two dimensions than in one (see Fig. 3). Part of the reason for this is, presumably, that the increased number of sites in two dimensions means that one cannot probe such late times. A second, and perhaps more important, reason is the very large corrections to scaling evident from our bounding arguments. The relative size of the subleading term in Eq. (65) is  $O(1=\ln t)$ , while the subleading term for the lower bound, Eq. (64), is even larger, of relative size 0  $(\ln [\ln t] = \ln t)$ . This suggests that convergence to asymptopia will be extremely slow in two dimensions. Note also that the particle's survival probability

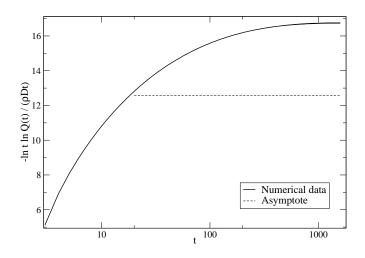


FIG. 6: Num erical data for the two-dim ensional trapping reaction taken from [16]. In the simulation, the trap density = 1=4 and the di usion constants  $D = D^0 = 1=4$ . The asymptote given by Eq. (66) is plotted for comparison.

was found to decay to  $10^{99}$  after t = 1600 time steps. This emphasizes the importance of determining the corrections to asymptopia in order to determine the form of the survival probability in num erically (and, indeed, experimentally) accessible regimes.

# 3. The case d > 2

The same bounding arguments can be applied equally well in d > 2. The main difference from d = 2 is that the bounds no longer converge, so it is not possible to determine determined exactly (except for divery close to 2) see below). The basic idea is the same as for d = 2, except that the particles must be given non-zero sizes (or, equivalently, a non-zero range of interaction). We let the particle have radius a, and the traps radius b. A reaction is deemed to have occurred if there is an overlap between the particle and any trap, i.e. if the centers approach more closely than a distance R = a + b, which is the range of interaction. (Note, however, that we continue to assume that the traps do not interact with each other. In particular, there is no excluded volume interaction between traps.)

The upper bound is obtained from the target annihilation problem with target radius R.Ford > 2, the singletrap survival probability,  $Q_1$  (tjr; R), has a non-vanishing larget lim it given by the well-known result

$$Q_1(1 j_r; R) = 1$$
 (R=r)<sup>d 2</sup>; (68)

which is easily obtained from Eq. (33) on setting the left side to zero, and in posing the boundary conditions  $Q_1(1 \ R; R) = 0, Q_1(1 \ J ; R) = 1$  on the resulting ordinary di erential equation. Inserting this form in Eq. (50), with l = R, and evaluating the time integral, gives an upper bound with the leading large-t behavior

The lower bound is obtained in a similar fashion, following the pattern established for d 2.0 ne constructs a notional sphere of radius 1, centered on the initial position of the particle. The bound is given by the subset of trajectories in which (i) there are no traps initially within the sphere, (ii) the center of the particle remains within a sphere of radius 1 a, so that the particle remains entirely inside the sphere of radius 1, and (iii) the center of every trap remains outside a sphere of radius 1+ b, so that every trap remains entirely outside the sphere of radius 1.

The probability of (i) is  $\exp[V_d (l+b)^d]$ . The probability of (ii) has the asymptotic form  $\exp[z_1^2 D^{0}t=(l-a)^2]$ , where  $z_1$  is the rst zero of J (z) =  $J_{(d-2)=2}(z)$ . The probability of (iii) is given, for large t, by Eq. (69) with R replaced by l+ b. A seem bling these three contributions gives the asymptotic lower bound

$$Q_{L}$$
 (t) exp[ (d 2)  $(1+b)^{d^{2}}$  Dt  $(1+2)^{d^{2}}$  = (1 a)<sup>2</sup>  
 $V_{d}$  (1+b)<sup>d</sup>]: (70)

This has to be maxim ized with respect to l. Fort! 1, the rst two terms in the exponent dom inate, and the nalterm is negligible. Setting l = a + x, and maxim izing with respect to x, gives the equation

$$(d 2)^{2}S_{d} D (x + R)^{d 3} = 2z_{1}^{2}D^{0} = x^{3};$$
(71)

where R = a + b as before. This equation cannot be solved analytically for general d, so we concentrate on two soluble cases | the physically interesting case d = 3, and the lim it d ! 2+.

For d = 3, we have  $\rm S_d$  = 4 and  $\rm z_1$  = , giving x = ( D  $^0\!\!=\!\!2$  D )  $^{1=3}$  and

$$Q_{\rm L}$$
 (t) exp[4 DRt 3(2<sup>2</sup> D<sup>D</sup>  $\overline{D^{0}}$ )<sup>2=3</sup>t]: (72)

Combining the two bounds, we obtain the asymptotic form  $Q(t) = \exp(3t)$ , as in Eq. (1), with the bounds

4 DR <sub>3</sub> 4 DR + 3(2 <sup>2</sup> D <sup>p</sup>
$$\overline{D^{0}}$$
)<sup>2=3</sup>; d = 3:  
(73)

It is worth noting that the second term on the right is negligible compared to the rst if  $D^0=D$  R<sup>3</sup>, i.e. when  $D^0=D$  is small compared to the number of traps per interaction volum e.

For d = 2 +, Eq. (71) has the solution

$$\mathbf{x} = \frac{1}{D} - \frac{z_1^2 D^0}{D} ; \qquad (74)$$

to leading order for ! 0, giving the lower bound  $Q_L$  (t) exp[2 Dt] to leading order in . In the same lim it, the upper bound (69) has exactly the same form, giving the result Q (t) exp(dt) with

$$_{\rm d} = 2 D +$$
: (75)

Hence the bounds pinch to leading order in , but not for generald.

To conclude this section, we consider again the case where n particles start from the origin, and we want the probability that all survive until time t. As noted in the discussion of the one-dimensional case, n only enters in the calculation of the lower bound, in the term giving the probability for the particle to stay inside the notional box (d = 1), or sphere (d > 1), of size 1. This probability behaves as  $\exp(\cosh t = l^2)$ , so having n particles simply requires raising this factor to the powern, which is equivalent to replacing D<sup>0</sup> by nD<sup>0</sup>. Since the asym ptotic form swe derive do not depend on D<sup>0</sup> for d 2. it follows that our results are independent of n in this regime. For d > 2, how ever, our results do depend on D<sup>0</sup> (see Eq. (73)). In this regime, therefore, the generalization to arbitrary n is achieved through the replacem ent  $D^{0}! nD^{0}$ .

#### VI. DISCUSSION AND SUMMARY

In this paper we have derived a number of results for the asymptotic survival probability of a particle di using am ong random ly distributed di using traps with density . We allow the particle and traps to have di erent di usion constants, D<sup>0</sup> and D respectively. Our results take the form s originally derived by B ram son and Lebow itz [14], as expressed in Eq. (1). With one assumption, supported by numerical evidence, we have obtained exact results for the coe cients d in (1) for dimensions d 2, and an exact inequality for dimensions d > 2. These results are given by Eqs. (18), (59), and (73). For d 2 the results for d are independent of the di usion constant D<sup>0</sup> of the particle.

The results are obtained by deriving upper and lower bounds for d, and showing these coincide for d 2. W hilst our lower bound is rigorous, we had to assume that the particle's survival probability for  $D^{0} = 0$  provides an upper bound on its survival probability when  $D^{0} > 0$  when the trap distribution is symmetric. Indeed, for the d = 1 system with di erent densities of traps to the left and right of the particle, it was found that staying still is not the particle's best strategy. Instead, trajectories that survive for long tim estend to be those in which the particle drifts to the side with the lower trap density. This emphasizes the crucial role of the symmetry of the trap distribution, an observation supported by perturbative studies for a system with a nite number of traps [15, 26].

In all cases the particle and traps are assumed to move in a continuous space, and to have zero size for d < 2. For d = 2 is is necessary for the particle and/or the traps to have non-zero size (otherwise the survival probability, form otion on a continuous space, is one for all time). We also take the traps to be random ly distributed in space at time t = 0, with uniform density . This raises the question of the extent to which the results are \universal", i.e. independent of the microscopic details of the model, a question which we now address.

W e argue that, for d 2, the results do indeed have a degree of universality. In d = 1, the optim albox size used to obtain the lower bound on Q (t) is large, 1 t<sup>=3</sup>, ast! 1, so the e ect of the particle having a nite size when con ned to this box is negligible. W ith a little thought one sees that the sam e is true for all d 2.The optim al length scale for the low er bound grows with time  $t^{(2 d)=(4 d)}$  (d < 2) or 1 as l lnt (d=2), and the results are independent of the particle and trap sizes, as far as the leading-order results are concerned. The same is true of the upper bound the nite-size corrections com e in at subleading order.

The dom inance of large length scales at late times, for 2, also suggests that the asym ptotic results are inded pendent of whether the model is de ned on the continuum (as here) or on a lattice, an assumption implicitly made earlier when we compared our theoretical predictions to num erical results obtained from lattice simulations. For d > 2, however the dom inant value of 1 that determ ines the lower bound is tim e-independent. Therefore we expect a lack of universality in this case. The explicit dependence on the interaction range R in Eq. (73) is a signature of this e ect. Note, how ever, that to leading order in = d 2, d is independent of R (see Eq. (75)) and we expect the result to be universal to this order. Physically, this is because the length scale l = a + xdiverges as ! 0 (see Eq. (74)).

A further universality question concerns universality with respect to the initial conditions. We have taken Poissonian initial conditions, where the probability  $P_N$  (V) of having N traps in a volume V is given by  $P_N$  (V) =  $[(V)^N = N !] exp(V)$  for any V. The lattice simulations, where the num ber of traps on each site has a Poisson distribution (with mean , say) has this property, namely the num ber of traps on m sites has a Poisson distribution with mean m . W hether there is a larger class of initial conditions sharing the same asymptotic behavior is a question deserving further study.

W e conclude by discussing som e recent papers related to the present work, and directions for future work. The coe cient d in Eq. (1) has recently been calculated using a diagram matic method [27] to rst order in (2 d). The quoted result, how ever, exceeds our rigorous upper bound for d (corresponding to the lower bound for Q (t)) by a factor of two. This is because in [27] depends on D and D<sup>0</sup> only through their sum D + D<sup>0</sup> [28] whereas our rigorous upper bound on depends solely on D. It is interesting to note that in the related process A + B ! A where the single A particle acts as a trap for the B particles, certain properties of the B-particle distribution can be expressed as functions of  $D + D^{0}$  [29]. However, we stress that for the A + B ! B reaction studied here, the asymptotics are entirely governed by the B-particle di usion constant for d 2.

In a very recent work [30] our approach, as outlined in [15], has been generalized to di usion on fractals for the case where the fractal dim ension of the traps' trajectories is greater that the physical dimension (this condition is

the analog of the condition d < 2 in the present work). It should be noted, how ever, that in Ref. [30] the optimal lower bound on Q (t) is not obtained. For d < 2, only the subdom inant corrections to the leading terms are a ected, and the upper and lower bounds still pinch asymptotically. For d = 2, how ever, the approach used in [30] yields bounds that no longer converge at large t, so the exact result (67) for  $_2$  is m issed.

In this paper and our earlier work [15] we noted that the extant simulation data [16] fail to reach the asymptotic regime even though survival probabilities are so sm all that they can only be measured using sophisticated methods. Perhaps the most important challenge, therefore, is to obtain a better understanding of the correc-

- [1] S. W. Benson, The foundations of chemical kinetics (M cG raw-H ill, New York, 1960).
- [2] S.A.Rice, Di usion-limited reactions (Elsevier, Amsterdam, 1985).
- [3] J. Krug and H. Spohn, in Solids far from equilibrium, edited by C. Godreche (Cambridge University Press, Cambridge, 1991).
- [4] A.J.Bray, Adv. Phys. 43, 357 (1994).
- [5] B.Demida and R.Zeitak, Phys.Rev.E 54, 2513 (1996).
- [6] J.L.Spouge, Phys. Rev. Lett. 60, 871 (1988).
- [7] S.Redner, in Nonequilibrium statistical mechanics in one dimension, edited by V.Privman (Cambridge University Press, Cambridge, 1997), chap.1.
- [8] D. ben Avraham, in Nonequilibrium statistical mechanics in one dimension, edited by V.Privm an (Cambridge University Press, Cambridge, 1997), chap.2.
- [9] D. ben Avraham and S. Havlin Di usion and reactions in fractals and disordered systems (CUP, Cambridge, 2000).
- [10] Y. Elskens and H. L. Frisch, Phys. Rev. A 31, 3812 (1985).
- [11] R.A.Blythe, M.R.Evans, and Y.Kafri, Phys. Rev. Lett. 85, 3750 (2000).
- [12] D. Toussaint and F.W ilczek, J. Chem. Phys. 78, 2642 (1983).
- [13] B.P.Læ and J.L.Cardy, J.Stat. Phys. 80, 971 (1995).
- [14] M. Bram son and J. L. Lebow itz, Phys. Rev. Lett. 61, 2397 (1988).
- [15] A.J.Bray and R.A.B lythe, Phys. Rev. Lett. 89, 150601 (2002).

tions to asymptopia in order to make testable, quantitative predictions. O ther directions for future work include exploring further the extent to which our results are universal, and establishing rigorously the validity of our upper bound.

#### A cknow ledgm ents

W e thank F.van W ijland and G.O shanin for discussions, and N.Agm on for drawing our attention to reference [25]. RAB.thanks the EPSRC for nancial support under grant GR/R 53197.

- [16] V.Mehra and P.G rassberger, Phys. Rev. E 65, 050101 (2002).
- [17] S. J. O'Donoghue and A. J. Bray, Phys. Rev. E 65, 051114 (2002).
- [18] M.Donsker and S.R.S.Varadhan, Commun.Pure Appl. M ath. 28, 525 (1975).
- [19] S.Redner and P.L.Krapivsky, Am. J. Phys. 67, 1277 (1999).
- [20] A. Blum en, G. Zum ofen, and J. K lafter, Phys. Rev. B 30, 5379 (1984).
- [21] M. Tachiya, Radiat. Phys. Chem. 21, 167 (1983).
- [22] S.F.Burlatsky, and A.A.Ovchinnikov, Zh.Eksp.Teor. Fiz. 92, 1618 (1987) [Sov.Phys.JETP 65, 908 (1987)].
- [23] S.Redner, A guide to rst-passage processes (CUP, Cam bridge, 2001).
- [24] G.H.W eiss, A spects and applications of the random walk (N orth-H olland, Am sterdam, 1994).
- [25] A.V.Barzykin and M.Tachiya, J.Chem . Phys. 99, 9591 (1993).
- [26] R.A.Blythe and A.J.Bray, J.Phys.A: Math.Gen.35, 10503 (2002).
- [27] F.van W ijland, J.Phys.A: Math.Gen. 35, 5391 (2002).
- [28] F. van W ijland, private com m unication.
- [29] A.D. Sanchez, M.A.Rodriguez, and H.S.W io, Phys. Rev.E 57, 6390 (1998).
- [30] G. O shanin, O. Benichou, M. Coppey, and M. Moreau, Preprint (2002), cond-m at/0209133.