Observation of stochastic resonance in percolative Josephson media

A.M.Glukhov and A.G.Sivakov

B. Verkin Institute for Low Temperature Physics and Engineering, 61103 Kharkov, Ukraine

A.V.Ustinov

Physikalisches Institut III, Universitat Erlangen-Numberg, D-91058 Erlangen, Germany (Dated: April 14, 2024)

M easurements of the electrical response of granular Sn-G e thin Ims below the superconducting transition temperature are reported. The addition of an external noise to the magnetic eld applied to the sample is found to increase the sample voltage response to a small externally applied ac signal. The gain coe cient for this signal and the signal-to-noise ratio display clear maxima at particular noise levels. We interpret these observations as a stochastic resonance in the percolative Josephson media which occurs close to the percolation threshold.

PACS num bers: 74.40. + k, 74.80 B j, 64.40 A k

1. Introduction

The phenomenon of stochastic resonance has been discussed in relation to diverse problems in nonlinear science, physics, chem istry and biology [1]. Generally speaking, stochastic resonance is the enhancement of the output signal-to-noise ratio caused by the injection of an optimal amount of noise into a periodically driven nonlinear system. This kind of behavior is often thought as counterintuitive, since here a stochastic force amplies a small periodic signal. Its mechanism is usually explained in terms of motion of a particle in a double-well potential subjected to noise, in the presence of a time-periodic force. The periodic forcing leads to noise-enhanced transitions between the two wells and thus to an enhanced output of the forcing signal.

A clear example of nonlinear systems with few degrees of freedom is a superconducting loop with a Josephson junction, well known as a superconducting quantum interferom eter (SQUD). With a proper choice of the size of the loop, this system undergoes bistable dynamics for magnetic ux trapped in the loop. There have already been experiments that reported operating SQUDDs under stochastic resonance conditions, both with external noise injection [2] and with them ally generated intrinsic noise [3]. The stochastic resonance e ect can be considerably enhanced in a system of coupled bistable oscillators (see, e.g., Ref. [4]). Therefore, it is interesting to study stochastic amplication for a Josephson media consisting of many superconducting contours with Josephson junctions.

Earlier we observed quantum interference e ects in macroscopically inhomogeneous superconducting Sn-Gethin-Imcomposites near the percolation threshold [5]. This system exhibits a considerable voltage noise under dccurrent bias and a rectication of accurrent, which arise below the superconducting transition temperature. A coording to Ref. [6], a dc voltage is observed when an accurrent larger than the critical current passes through

a system of two superconductors weakly connected by an asym metric double point contact, i.e., the magnetic ux quantization induces the critical current oscillations and the respective voltage oscillations. We have argued [5], that the oscillatory dependence $V_{\rm dc}$ (H) in Sn-G e thinhm composites is related to quantum interference in random ly distributed asym metric superconducting contours interrupted by Josephson weak links.

In Ref. [5] we reported measurements of the $V_{\mbox{\scriptsize dc}}$ (H) dependence for various orientations of the Im relative to the eld. The scale of the oscillatory structure in V_{dc} (H) is inversely proportional to the cosine of the angle between the applied magnetic eld and the normal to the sam ple plane. The em ergence of the norm alm agnetic eld component alone and also the antisymmetry of the oscillatory structure relative to H = 0 indicate a quantum -interference origin of V_{dc} (H). M oreover, it appears feasible to relate these active contours to the percolative cluster that has a well-known fractal structure. The existence of a wide and self-sim ilar distribution of Josephson contour areas leads to a fractal character of the dependence V_{dc} (H). We have suggested and veri ed a model for the origin of the 1=f voltage noise by a passive transform ation of magnetic eld oscillations with a fractal transfer function V_{dc} (H) [5].

In the present paper, we study the noise-induced electrical response of granular Sn-Ge thin- Im composites. We argue that a distributed network containing many superconducting loops with Josephson junctions may show a cooperative behavior as stochastically resonating media.

2. Experim ental details and results

Josephson networks may occur naturally, e.g., in nonuniform superconducting materials such as granular thin lms.Weprepare granular Sn-Gethin-lmcomposites having monotonically varying structure by vacuum




FIG.1: E lectron m icrograph of Sn-G e sam p le prepared close to the percolation threshold. B lack regions correspond to the m etallic phase.

condensation of Sn on a long (60 mm) substrate along which a temperature gradient is created. Sn is deposited on the previously prepared 50 nm thick Ge layer. The thickness of the Sn layer is 60 nm. The metallic condensate is covered from the top with amorphous Ge. The structural change results in variation of the composite properties from metallic to insulating over the substrate. This crossover in properties is observed on a series consisting of 30 samples cut from dierent parts of the substrate. For the present investigations, we chose samples with properties near the percolation threshold, with a characteristic structure depicted in Fig. 1.

During the measurements, the samples were kept in exchange gas inside a superconducting solenoid. The electrical measurements were carried out according to the standard four-probe technique. A sinusoidal ac current of frequency f_{I} = 100 kH z and am plitude I_{ac} = 0:8 m A was produced by an HP 3245A universal source connected to the current leads through a dc-decoupling transform er. Fast Fourier transform ation spectra of the output voltage are measured by using an SR 770 spectrum analyzer with a Blackman-Harriswindow function. We used the signal-to-noise ratio (SNR) as the major characteristic of stochastic resonance. The SNR wasmeasured as the ratio of the voltage am plitude of the spectral line to the voltage noise level below it. The noise background in the signal bin is estimated by performing a linear to the peak clipped spectrum. The noise intensity (noise level) denotes the standard deviation $_{
m N}$ of the G aussian white noise signal, which was supplied by the internal SR 770 generator.

The transition of a sample into the superconducting

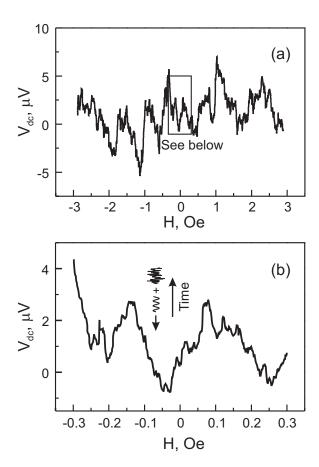


FIG .2: (a) O scillatory behavior of the recti $\,$ ed voltage across the Sn-G e sam ple versus dc m agnetic $\,$ eld: T = 3:0 K , $f_{\! 1}$ = 100 kH z and $I_{a\,c}$ = 0:8 m A . (b) Illustration of the stochastic resonance detection schem e. M agnetic $\,$ eld com ponents $H_{a\,c}$ and H $_{n\,o\,ise}$ are added to dc m agnetic $\,$ eld H $\,$.

state is sm eared over 1.0 K w ith the center of the resistive transition at $T_0=3\,$ % K . At tem peratures below T_0 and w ith ac current I_{ac} applied through the sample, we observed a recti ed dc voltage V_{dc} , the magnitude of which oscillated as a function of the dcm agnetic eld H applied perpendicular to the substrate (Fig. 2a). The amplitude and frequency of the current I_{ac} did not signicantly affect the general features of the V_{dc} (H) dependence. The results could be always readily reproduced.

To observe the phenom enon of stochastic resonance, we study the recti ed voltage dependence on magnetic eld. The applied magnetic eld consisted of three components (Fig. 2b): (i) a dc eld H, which varied in the range between 300 and +300 mOe, (ii) a small accomponent with a frequency $f_{\rm H}$ between 5 and 60 Hz and an amplitude H $_{\rm ac}=20$ mOe, and (iii) Gaussian white noise H $_{\rm noise}$ with the intensity $_{\rm N}$ ranging up to 70 mOe. The Fourier spectra of voltage response are shown in Fig. 3 together with oscillogram softhe input signal H $_{\rm ac}$ + H $_{\rm noise}$. Figure 4 shows the dependence of the output SNR for the rst harmonic of $f_{\rm H}$ on the intensity of input noise

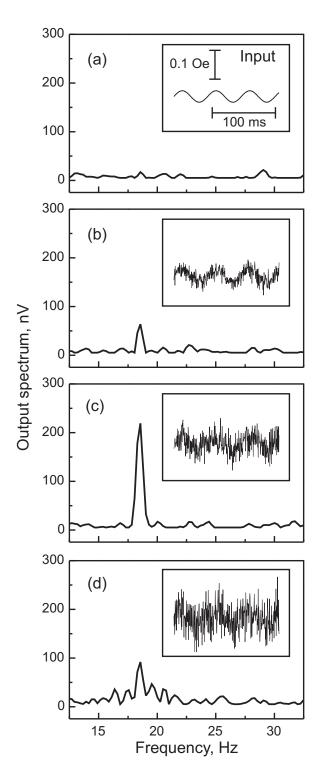


FIG. 3: Input signal H $_{ac}$ + H $_{noise}$ (insets) and the Fourier spectrum of the output voltage for di erent levels of input noise $_{\rm N}$, m O e: 0 (a), 16 (b), 31 (c), 47 (d). The input signal amplitude remains constant at H $_{ac}$ = 20 m O e. Signal frequency f_H = 18.5 Hz, dc magnetic eld H = 0.17 O e.

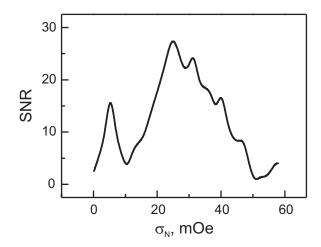


FIG .4:0 utput signal-to-noise ratio (SNR) versus input noise level $_{\rm N}$ for the $\,$ rst harm onic of the input signal frequency $f_{\rm H}$ = 185 Hz.M agnetic $\,$ eld H = 0:170e.

H $_{
m noise}$. One can see that increasing the noise am plitude at rst increases the SNR and then decreases it. Such m axim a are rather characteristic for the phenom enon of stochastic resonance. Sim ilarm easurem ents taken at different m agnetic elds and frequencies often showed multiple m axim a such as those shown in Fig. 5.

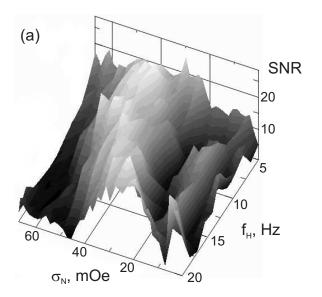
3. D iscussion

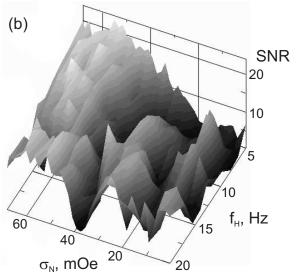
In sum mary, our experiments demonstrate the characteristic feature of the phenomenon of stochastic resonance, namely the nonmonotonic behavior of the SNR. At the optimum noise level the SNR increases up to 40. The presence of multiple maxima (Fig. 4 and 5) can be due to the elect of dierent Josephson contours in our structure, which is operated at the border of the percolation threshold.

We suppose that the nonmonotonic dependence of the SNR on frequency $f_{\rm H}$ (Fig. 5) excludes other possible explanations (such as, e.g., a simple rectication e ect due to a nonlinearity of the response) for the observed gain of a small input signal.

D etailed m easurem ents taken at di erent frequencies, shown in Fig.5 indicate, at least in some ranges of the dc magnetic eld, the existence of parameter regions characterized by a signi cant gain for a relatively broadband signal. We interpret this behavior as a property of percolative Josephson media with a wide range of self-similar loops. The SNR gain in our system can be tuned to a desired operation frequency $f_{\rm H}\,$ by changing the dcm agnetic eld H .

The nature of the stochastic resonance in the system studied can be related to the commonly known bistable oscillator behavior of the magnetic ux quantization loops. Moreover, in the presence of current bias





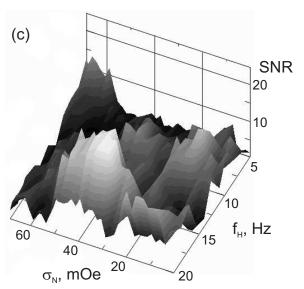


FIG. 5: SNR dependence on input noise level $_{\rm N}$ and input signal frequency $_{\rm H}$ at di erent dc magnetic elds H , Oe: 0.17 (a), 0.18 (b), 0.19 (c).

 $I_{\rm ac}$ at relatively high frequency (at $f_{\rm I}$ about 100 kHz) with amplitude larger than critical, our samples exhibit dynamical chaos. Such a regime is commonly characterized by a coexistence of multiple attractors in the phase space. Indeed, calculation of Lyapunov exponents from the time evolution of the voltage measured at constant current indicates presence of chaos in our system [7]. In this case, the "phase trajectory" of the system may stay long time in any of the attractors and perform irregular transitions between them . Synchronization of such intermittent transitions by a small input signal may lead to stochastic resonance as well [8]. Yet, these speculations require further investigations to be my justified.

This work was supported by the German-Ukrainian collaboration grant of the Bundesm inisterium fur Bildung, Wissenschaft, Forschung und Technologie (BMBF) No. UKR-003-99.

E lectronic address: glukhov@ ilt.kharkov.ua

L. Gam m aitoni, P. Hanggi, P. Jung, and F. M archesoni, Rev. M od. Phys. 70, 223 (1998).

^[2] A.D. Hibbs, A.L. Singsaas, E.W. Jacobs, A.R. Bulsara, J. J. Bekkedahl, and F. Moss, J. Appl. Phys. 77, 2582 (1995).

^[3] R. Rouse, S. Han, and J. E. Lukens, Appl. Phys. Lett. 66, 108 (1995).

^[4] J.F. Lindner, B.K. Meadows, W. L.Ditto, M. E. Ichiosa, and A.R. Bulsara, Phys. Rev. Lett. 75, 3 (1995).

^[5] A. M. Glukhov, A. S. Pokhila, I. M. Dm itrenko, A. E. Kolinko, and A. P. Panchekha, Physica B 24, 242 (1997), e-print cond-m at/9801257.

^[6] A. Th.A.M. DeW aele and R. DeBruyn Ouboter, Physica 41, 225 (1969).

^[7] A. M. Glukhov, I. M. Dmitrenko, A. E. Kolinko, A. S. Pokhila, and O. G. Turutanov, XXII International Conference on Low Temperature Physics-1999, Finland.

^[8] V. S. Anischenko, A. B. Neiman, F. Moss, and L. Schimansky-Geier, Usp. Fiz. Nauk 169, 7 (1999).