Interface M otion and P inning in Sm all W orld N etworks

Denis Bover and Octavio M iram ontes

Instituto de F sica, Universidad Nacional Autonom a de Mexico, Apartado Postal 20-364, 01000 Mexico D.F., Mexico (April 14, 2024)

W e show that the nonequilibrium dynamics of system s with m any interacting elements located on a small-world network can be much slower than on regular networks. As an example, we study the phase ordering dynamics of the Ising model on a W atts-Strogatz network, after a quench in the ferrom agnetic phase at zero tem perature. In one and two dimensions, sm all-world features produce dynam ically frozen con gurations, disordered at large length scales, analogous of random eld models. This picture di ers from the common knowledge (supported by equilibrium results) that ferrom agnetic short-cuts connections favor order and uniform ity. We brie y discuss some in plications of these results regarding the dynam ics of social changes.

Sm all-world networks have received a great deal of attention in the past few years, in particular for their realistic description of the topology of the interactions that take place am ong populations in various biological, social or econom ical system s [1]. An important feature of sm all worlds, that is not shared neither by regular lattices nor random networks, is the interplay that exists between local (or \physical") interactions, e.g. between nearest-neighbors, and non-local ones, involving nodes (or agents) separated by large distances but connected through short-cuts. Am ong other outstanding topological properties, the e ective space dimension of such networks grows linearly with their size [2], even if the fraction of sites with short cuts is very sm all.

The strong connectivity of small worlds usually enhances dram atically cooperative e ects, as predicted by epidem ic models of spreading of diseases [4], or of propagation of conventions or rum ors in social system s [5]. Naturally, many models of social dynamics have been inspired from the Ising model [6]. The Ising model on a small world exhibits ferrom agnetic order at low tem peratures even in one dimension [7], while, in higher dim ensions, the critical tem perature is increased com pared with that of the regular lattice [8]. In addition, the fact that the transition is of mean-eld nature agrees with the intuitive argum ent that each site is e ectively close to a large num ber of sites due to the short-cuts of the lattice.

However, because of their inherent random topology, one m ay ask whether in som e situations sm all-world networks would not rather exhibit features characteristic of disordered system s. In this work, we study as a basic example the nonequilibrium dynamics of the Ising model, as observed after a rapid quench from the high tem perature phase to the ferrom agnetic phase. W e show that the random (all ferrom agnetic) connections that enhance ordered states at therm odynam ic equilibrium , are responsible in the present case for very slow dynam ics and stabilize at large times con gurations that, instead of being uniform, are spatially heterogeneous. At zero tem perature, system s do not perform long range order dynam ically, but remain asymptotically trapped in metastable states characterized by a nite domain size. These fea-

tures are rem in iscent of nonequilibrium processes in the eld Ising m odel (RFIM) [9], in binary m ixtures random with xed impurities [10], as well as in a few social models on regular lattices like the voter model [11]. This has to be contrasted with the much more e cient phase ordering kinetics of the Ising model on regular lattices (or ModelA in the lexicon of Hohenberg and Halperin [12]), where the mean size of ordered dom ains grows with time as $t^{1=2}$ [13]. Our present analysis focuses on the motion of dom ain walls between \up" and \down" dom ains, and show sevidence of competing e ects between surface tension and pinning (or localizing) e ects.

We use a standard model of sm all-world network [14] consisting of a regular square lattice (or a chain in 1D) composed of N nodes connected to their nearest neighbors. For each site, we then establish with a probability p an additional connection, or short-cut, linking the considered site to an other site chosen at random in the lattice. (W e do not rem ove the nearest neighbors connections.) For p = 0, the lattice is regular, while for p = 1, the network is strongly disordered. Here, we will consider only the so-called \sm allw orld" lim it, that corresponds to the 1, where connections are mainly local and only casep long-ranged for a sm all fraction of nodes.

xed network, we then assign to each node a Ona spin-like variable $S_i =$ 1: it represents a social convention, initially chosen at random for each node. At each tim e step, each node updates its convention in order to reach a better consensus with the nodes it is connected to. In other words, the system follows a zero tem peragure G lauber dynam ics with the Ham iltonian $_{\rm hi;ji}\,J_{\rm ij}S_{\rm i}S_{\rm j}$, where the sum $% J_{\rm ij}S_{\rm i}S_{\rm j}$ is performed over H =all possible pairs of nodes. $J_{ij} = 1$ if sites i and j are connected, $J_{ij} = 0$ otherw ise. At each step, a spin is thus chosen at random and ipped. If H decreases, does not change, or increases, the new con guration is accepted with probability 1, 1=2 and 0, respectively.

In regular networks (p = 0), the system evolves toward a minimum of H (all S_i 's equal to +1 or 1). Transient con gurations are characterized by the presence of growing and competing ordered dom ains of \up" and \down" spins. The large time dynam ics is controlled

by the motion and annihilation of interfaces (or domain walls) that separate these domains. As for many other systems ordering in phases with broken symmetries, its time evolution is self-similar: The two-point correlation function, C (r;t) = $h_{\rm S_i}(t)S_{\rm i+r}(t)i$, obeys a scaling relation C (r;t) = f (r= (t)), where f is a scaling function, while , the domain size, grows as t^{1-2} [13].

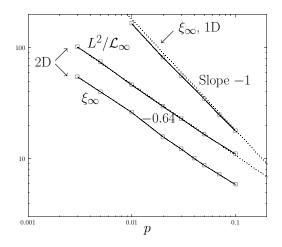


FIG.1. A symptotic correlation length $_{\rm 0}$ in lattice spacing units as a function of the reconnection probability p, in 1D and 2D $.\,L^2=L_1$ is the interface characteristic length in 2D .

On the contrary, in small-world networks (p 6 0, p 1) one observes after some time that the typical domain size of ordered spins saturates to a nite value, which decreases when the density of short-cuts (p) increases. For a one dimensional chain (of length L = 10^5), we plot (t = 1) as a function of p in Figure 1. The correlation length is determined from the half-width of C averaged over 10 networks and initial conditions. A behavior (t = 1) / 1=p can be observed. 1=p represents the characteristic size of the one dimensional network, i.e. the average distance between two nodes that have long range connections (or \in uent" nodes).

In uent sites strongly a ect the motion of interfaces. At low p, most of these nodes are characterized by one additional connection. On Figure 2a, two nodes far apart, A and B, are connected, and $S_A = S_B$. Any interface I passing through node A leftward can not jump back toward the right, since it is energetically unfavorable. Therefore, at large times, through interface motion, in uent nodes will tend to be (irreversibly) connected to nodes that have the same spin (a situation analogous to assortative mixing, as observed in some real life networks [3]).

This argument can be extended to a succession of domains. Figure 2b illustrates a typical large time conguration: In this example, interface I_1 stands between two in uent nodes A and B with opposite spins: for the reason mentioned above, I_1 can not jump to the left of A, nor to the right of B. The interface is then localized, i.e. restricted to perform a random walk within the interval $[\![A],B]$. Interface I_1 is therefore unable to annihilate with interface I_2 , that is localized between C and D. Hence, the two disjoint black domains can not merge to form a bigger one, what would happen in the standard Ising model. The domain size, or correlation length , does not exceed the distance, of order 1=p, that separates in uent unlike (antagonist) successive nodes.

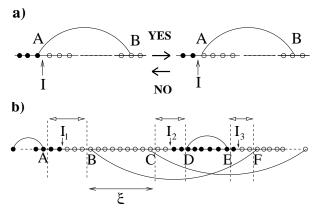


FIG.2. Up and down domains. Domain walls I_n become localized in 1D .

We also nd that the structure of frozen con gurations obeys a scaling relation with p, i.e. that they are statistically independent of p via proper length rescaling. The asymptotic correlation function C (r;t=1) is plotted in Figure 3 as a function of the reduced variable r = 1 (p), for various values of p. Data collapse rather well on a single curve. At short times, the kinetics is not a ected by the smallworld structure of the lattice, and that (t) starts growing as $t^{1=2}$. When interfaces become localized, the structure can be roughly seen as the one given by the standard G lauber dynam ics of the 1D Ising m odel stopped at a time $(1=p)^2$. Since that problem obeys dynam ical scaling, frozen con guration should scale with param eter p. However, this picture is not quantitatively correct, as the scaling functions in both problem s slightly di er.

Finite, low temperature e ects are quite subtle in one dim ensional sm all-worlds since they do not destroy the ferrom agnetic order observed at T = 0, unlike in usual Ising chains. One can interpret here the order/disorder transition tem perature T_c as the tem perature where ordering via interface jumps over localizing barriers (that enable further domain merging) no longer overcomes disordering happening within domains (subdom ain creation). In Figure 2b, interface I_2 (or I_1) can jump in interval [B,C] at a rate $r_a = \exp(2=T)$. Besides, the rate at which any spin among the p 1 spins of interval D_{F}] would ip is $p = p^{1} \exp((4=T)$: it is roughly the rate at which a white dom ain is created and can start to grow. Qualitatively, the order/disorder transition occurs when $r_a = r_b$. This gives: $T_c ' = \ln p_i a$ expression derived (with a / sign) in ref. [7] using the replicam ethod.

The above relation m ay be exact as p! 0 (as the num erical prefactors in the di erent rates become irrelevant). Simulation results (not shown) give $T_c = 2.3 = \ln p$ for p = 0.03.

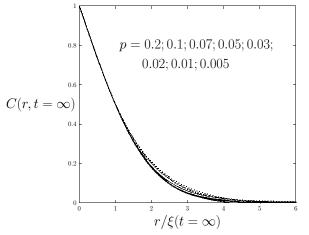


FIG.3. Two point correlation function in 1D (dotted lines) and 2D (solid lines) as a function of r = 1, for various p.




FIG.4. Frozen domains (in gray) for p = 0.05 (6% of the system total area). The white and black dots represent the \like" and \unlike" in uent nodes, respectively.

In two dimensions, one also observes that random initial con gurations freeze at large tim es. Figure 1 displays as a function of p the asymptotic correlation length (determ ined from C (r;t = 1) averaged over 8 networks with 1500^2 spins), as well as the length associated with interface density. The latter is de ned as $L^2 = L$, where L is the system linear extend and L the total length of all boundaries. Both length scales remain proportional to each other when varying p, suggesting that frozen con gurations can be characterized by one characteristic length scale, referred to as the $\dom ain size", R_1$ (p). Num erical results suggest that R₁ varies as an inverse power-law of p, with an non-trivial exponent close to 2=3 over nearly two decades. Surprisingly, R_1 does not scale as $p^{1=2}$, the characteristic length scale of the network [2]. Once again, the spin-spin correlation function at t = 1 scales rather well as C (r) = f (r= $_1$ (p)), see F igure 3.

Figure 4 shows a typical frozen pattern at p = 0.05. The positions of the \in uent" spins are marked by dots: in white, those which are connected to an other in uent spin of same sign (\like" pairs, of number density n_1), in black those connected to a spin of opposite sign (\unlike" pairs, number density n_u). Initially, $n_1 ' n_u$, but as coarsening proceeds, \unlike" dots turn more easily to \like" than the contrary, as in one dimension (Fig. 2a). Once again, mixing tends to be assortative $(n_1 > n_u)$, but with the increase of n_1 , at some point, there are no more possible moves toward better consensus. We nd numerically that coarsening stops and interfaces get pinned when $n_1 ' 1.86 n_u$.

The nite domain size can be interpreted as the result of competing e ects between surface tension (the driving force for domain growth) and energy barriers created by the multiplication of in uent \like" sites. We picture the system as a collection of $L^2 = R^2$ domains of radius R, and estimate its energy change when domains coarsen from R to R + dR (dR > 0). The usual contribution from surface tension is $E_I / 2L^2 dR = R^2$. Meanwhile, the number of in uent nodes that ip spin is proportional to $2pR dR (L^2 = R^2)$. \Like" nodes turn to \unlike" (with an energy decrease of -2). The total energy di erence thus reads

$$E / \frac{2}{R^2} + \frac{n_1 n_u}{n_1 + n_u} \frac{4p}{R} L^2 dR$$
: (1)

The second term is positive and dominate at large R. Hence, coarsening is arrested when E = 0, or R_1 p^1 . This argument is somehow similar to the (equilibrium) Im ry-M a argument for the RFIM [15]. Yet, an important di erence is that here the average magnetic eld felt on in uent nodes (or \impurities") is not zero, but has been biased ($n_1 \in n_u$) due to previous spin ips. The above continuous Im ry-M a-like argument quali-

tatively explains frozen states, but over-estimates R1 p^1 instead of $p^{2=3}$). The exponent 2=3 can be (explained as an e ect of the square lattice. As shown on Figure 5a, a single in uent \like" node located at a dom ain corner can disappear through the di usive motion of a step. Figure 5b represents then the simplest distribution of \like" nodes such that the hatched domain can not shrink. It is composed of two right-angle corners $fA_1; A_2 q$ and $fB_1; B_2 q$ de ning a square r r. If the otherwhite nodes fD_1 ; D_n g contained in the square do not form any right-angle corners, then this region encloses the sm allest (or \critical") pinned dom ain: any bubble of hatched region comprised in the square and that does not contain both corners $fA_{1};A_{2}g$ and fB;B1;B2g will shrink. Any larger bubble will not. We now calculate the probability $P_{\text{freeze}}(r)$ that a con guration such as represented in Fig. 5b has a size r, and then identify r such that P freeze (r) is maxim alw ith the asymptotic domain size R_1 in the disordered medium .

Given the node A located at the origin, the probability that there is at least one white dot (A_1) on the same line within a distance r is $P_1(r) = 1$ $(1 p)^r$, with $p_1=p = n_1=(n_1+n_u)$ the fraction of in uent nodes that are \like" (here, the numerical value of this ratio close to 0.65 is unin portant and could be set to 1). Therefore, $P_{\rm freeze}(\mathbf{r}) = p_1 [P_1(\mathbf{r})]^4 P_2(\mathbf{r})$, with P_2 the probability that the D_n's do not form right-angle corners, i.e. that each node D_i is at least located on a line or a column not occupied by an other D_j (see the dotted lines in Fig. 5b). P_2 can be approximated as

$$P_{2}(\mathbf{r}) \cdot \left(\begin{array}{c} (\mathbf{x}X^{2})^{2} \\ \mathbf{n} = 0 \end{array} \right)^{(\mathbf{r} - 2)^{2} - \mathbf{n}} p_{1}^{\mathbf{n}} \mathbb{C}_{(\mathbf{r} - 2)^{2}}^{\mathbf{n}} \left[1 \qquad P_{1}(\mathbf{r}) \right]^{\mathbf{n}}; (2)$$

or P_2 (r) ' (1 pP_1 (r))^{(r 2)²}. In the sum (2) we have multiplied the probability of having n white dots inside the square by the probability [] P_1 (r)]ⁿ that n independent dots have no neighbors on the same line within r. For n small, no or few corners can be formed anyway, so that relation (2) slightly under-estimated P_2 , since a small fraction of empty sites are counted twice $P_1(r)$ ⁿ < 1). For n large, on the contrary, rela-([1 tion (2) over-estim ates P_2 , since it is impossible to locate m any dots without form ing corners (while [1 $P_1(r)$ ⁿ is sm all but € 0). W e suppose that both errors com pensate. This factorization enable us to compute the most probable square size r analytically. $P_1(r)$ increases with r, P_2 (r) decreases with r, and P_{freeze} (r) has one single maximum. Assuming p 1, r 1, rp 1, we nd that $r = p_1^{2=3} / p^{2=3}$, in agreement with the num erical results.

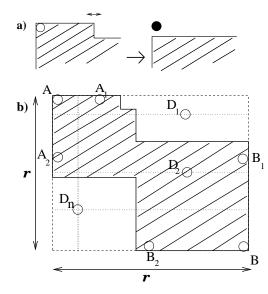


FIG.5. a) Free and b) pinned dom ain in presence of \like" in uent nodes.

To sum m arize, we have shown on an example that assortative m ixing in small world networks can dynam ically generate frozen m etastable states : At large times, some in uent nodes have simply no immediate interest to evolve. These results suggest that long term dynam ics in highly connected social system s can produce spatial heterogeneities (or segregation), despite that these con-

gurations are not the most desired ones by individual agents. A similar picture, in agreement with some empirical observations, was drawn recently from antiferromagnetic models on scale-free networks [16]. Right after strong political changes (in Eastern European countries in 1989, in M exico in 2000) the evolution of reforms can be fast, but rapidly social inertia takes over and renders further adjustments di cult or null. Physically speaking, the response of social systems to external forcings (i.e. large-scale policies) is susceptible to exhibit som e of the interesting features known for disordered systems [9].

W hile revising the manuscript, we became aware of a similar study on the voter model on small-worlds [17]. W e acknowledge fruitful discussions with G.Cocho, J. Vinals and R.Boyer.

- [1] S.H. Strogatz, Nature 410, 268 (2001).
- [2] M E J.Newman and D J.W atts, Phys.Rev.E 60, 7332 (1999).
- [3] M E J.Newman, Phys.Rev.Lett. 89, 208701 (2002).
- [4] R. Pastor-Satorras, A. Vespignani, Phys. Rev. E 63
 066117 (2001); O. M iram ontes and B. Luque, Physica
 D 168-169, 379 (2002)
- [5] D.H.Zanette, Phys.Rev.E 64, R050901 (2001).
- [6] Social Dynamics, SM. Durlauf and P. Young, Eds., (Brookings Institution, Cambridge, 2001).
- [7] A.Barrat and M.W eigt, Eur. Phys. J.B 13, 547 (2000).
- [8] C.P.Herrero, Phys.Rev.E 65, 066110 (2002); H.Hong,
 B.J.Kim, M.Y.Choi, Phys.Rev.E 66, 018101 (2002).
- [9] T. Nattermann, in Spin Glasses and Random Fields (World Scientic, Singapore, 1998), p. 277.
- [10] F. Qiu, G. Peng, V. Ginzburg, A. Balazc, H.-Y. Chen and D. Jasnow, J. Chem. Phys. 115, 3779 (2001).
- [11] I. Domic, H. Chate, J. Chave and H. Hinrichsen, Phys. Rev.Lett.87,045701 (2001); F.Vazquez, P.L.K rapivsky and S.Redner, preprint cond-m at/0209445.
- [12] P.Hohenberg and B.Halperin, Rev.M od. Phys. 49, 435 (1977).
- [13] A. Bray, Adv. Phys. 43, 357 (1994); J. Gunton, M. San M iguel and P, Sahni, in Phase Transitions and Critical Phenomena, edited by C. Domb and J. Lebow itz (A cadem ic, London, 1983), Vol. 8.
- [14] D J.W atts and S.H. Strogatz, Nature 393, 440 (1998).
- [15] Y. Im ry and S.K. Ma, Phys. Rev. Lett. 35, 1399 (1975).
- [16] D. Stau er and K. Kulakowski, preprint condmat/0210225.
- [17] C. Castellano, D. Vilone and A. Vespignani, preprint cond-m at/0210465.