Correlations and Semimetallic Behaviors in Pyrochlore Oxide Cd, Re, O₇

Zenji HIROI*, Masafumi HANAWA, Yuji MURAOKA and Hisatomo HARIMA¹

Institute for Solid State Physics, University of Tokyo, Kashiwa, Chiba 277-8581, Japan ¹ISIR-Sanken, Osaka University, Ibaraki, Osaka 567-0047, Japan

(Received)

Electronic properties of the metallic pyrochlore oxide $Cd_2Re_2O_7$ are studied by means of electrical resistivity and Hall measurements. Semimetallic band structures are revealed as expected from band structure calculations. It is found that large changes in carrier density and mass occur at the structural phase transition at $T_{s1} = 200$ K. A large mass enhancement is observed, particularly for the high-temperature phase with the ideal pyrochlore structure, suggesting that an anomalous correlation has an important effect on the itinerant electrons in the pyrochlore lattice.

KEYWORDS: pyrochlore oxide, $Cd_{A}Re_{2}O_{2}$, semimetal, phase transition, electrical resistivity, Hall resistivity

*E-mail address: hiroi@issp.u-tokyo.ac.jp

Superconductivity below a critical temperature $T_c = 1.0 \text{ K}$ was found recently in pyrochlore oxide $Cd_2Re_2O_2^{-1-3)}$ The superconductivity is a conventional, being a weak-coupling Bardeen-Cooper-Schrieffer (BCS) type with ordinary superconducting parameters.^{1,4-6)} However, unusual successive structural phase transitions have been found at $T_{s1} = 200 \text{ K}^{7, 8)}$ and $T_{s2} = 120$ K,⁹⁾ which apparently reflect an intriguing interplay between the crystal and electronic structures for the itinerant electron system on the pyrochlore lattice. Three phases identified are phase I above T_{s1} with the ideal pyrochlore structure, phase II at the intermediate temperature range, and phase III below T_{s2} . The two low-temperature phases possess slightly distorted pyrochlore structures.^{7, 10)} Applying high pressure effectively stabilizes the high-temperature phases, and superconductivity seems to disappear above a critical pressure of 3.5 GPa where T_{s1} drops to T = 0.11 Structural deformations seem to be necessary for the occurrence of superconductivity at low temperature.

According to recent band structure calculations by Harima¹²⁾ and Singh *et al.*,¹³⁾ phase I is a compensated semimetal with low carrier density: there are electron pockets at the Γ point and hole pockets at the *K* point in the momentum space. Here, we present experimental evidence of semimetallic band structures for phase I as well as phase III.

Single crystals of $Cd_2Re_2O_7$ prepared as reported previously^{1.} ⁴⁾ were used for all measurements. Electrical resistivity ρ was measured between 2 and 300 K in magnetic fields up to 14 T by the standard four-probe method in a Quantum Design PPMS system. Magnetoresistance was measured by rotating a sample in a magnetic field of 14 T applied along the [001], [110], and [111] directions of the cubic unit cell, while keeping as constant the current flow perpendicular to the field. Hall measurements were carried out using reversed field sweeps up to 14 T at constant temperatures between 5 and 260 K. Hall voltage V_H was obtained from the even component of the transverse voltage. For the measurements we used a polished crystal with dimensions of 1.5 mm x 3.0 mm x 90 µm.

As reported previously, phase I above $T_{s1} = 200$ K is a poor metal, while the low-temperature phases II and III are good metals.¹⁾ The resistivity measured at a critical pressure of 3.5

GPa presents the intrinsic temperature dependence of resistivity for phase I, which is shown in Fig. 1.¹¹⁾ By comparing the two resistivity curves for phases I and III at low temperature, it is found that the residual resistivity ρ_0 is one order larger in phase I than in phase III. Various electronic parameters for these phases are summarized in Table I. Jin *et al.* reported that the ρ of Cd₂Re₂O₇ crystals at ambient pressure showed a quadratic temperature dependence in a wide range between 2 and 60 K.³¹ However, our result consistently shows a much narrower temperature window ($T \le 5$ K) for a T^2 behavior, and is

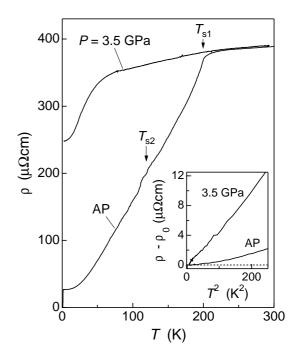


Fig. 1. Temperature dependence of electrical resistivity (ρ) measured in a Cd₂Re₂O₇ single crystal at ambient pressure (AP) and high pressure of 3.5 GPa. The latter presents an intrinsic behavior for the high-temperature phase I. T_{s1} and T_{s2} are structural transition temperatures. The inset shows the ρ - ρ_0 plot against T^2 , where ρ_0 is the residual resistivity (26.7 $\mu\Omega$ cm for AP and 247.4 $\mu\Omega$ cm for 3.5 GPa).

approximately proportional to T^3 below 20 K. This is independent of the value of residual resistivity. Since the system is a low-carrier semimetal with small Fermi energy $E_{\rm F}$ as will be discussed later, the temperature window for the quadratic behavior characteristic of Fermi liquid should be narrow $(k_{\rm p}T)$ $\langle E_{\rm E} \rangle$. The coefficient A of the quadratic term for phase III was determined to be 4.0 x $10^{-3} \mu\Omega cm/K^2$ using the data from the best crystal with the lowest ρ_0 of 11.5 $\mu\Omega$ cm.⁴ This A value is much smaller than that reported by Jin et al. (2.4 x $10^{-2} \,\mu\Omega cm/$ K²).³⁾ From a Sommerfeld coefficient γ of 15.1 mJ/K² mol Re obtained by heat capacity measurements,¹⁾ a Kadowaki-Woods ratio A/γ^2 is evaluated to be 1.75 x 10⁻⁵ $\mu\Omega$ cm/(mJ/K mol Re)², which is close to the universal value of $a_0 = 1.0 \text{ x } 10^{-5} \mu\Omega \text{cm}/$ $(mJ/K mol)^2$ for heavy Fermion systems. On the other hand, as shown in the inset in Fig. 1, the ρ of phase I exhibits an apparent quadratic temperature dependence in a wider temperature range with a much larger A value of 4.5 x $10^{-2} \mu\Omega \text{cm/K}^2$ than that of ρ of phase III. This implies heavier carriers existing in phase I.

Figure 2 shows the temperature dependence of Hall coefficient $R_{\rm H}$. Hall voltage $V_{\rm H}$ was very small and proportional to the magnitude of applied fields up to 14 T, as shown in the inset in Fig. 2. $R_{\rm H}$ was determined from the slope at each temperature. It is small and positive around room temperature, changes its sign near 200 K, and becomes larger below 120 K with a negative sign. Then, its temperature dependence is saturated below 50 K with $R_{\rm H} = -3.2 \text{ x } 10^{-10} \text{ m}^3/\text{C}$ at T = 2 K. In contrast, Jin et al. reported a substantially different temperature dependence for $R_{\rm H}$ with a much larger value of approximately -8 x 10⁻¹⁰ m³/C at T = 2 K.⁸⁾ It is noted that the two $R_{\rm H}$ values previously measured by Sleight (marked by cross in Fig. 2) are in good agreement with our data. The obtained small R_{μ} and unusually large temperature dependence are actually consistent with such a semimetallic band structure as expected from the calculations.12, 13)

We have measured the transverse magnetoresistance $\Delta\rho$ for $Cd_2Re_2O_7$ under magnetic fields up to 14 T. Figure 3(a) shows its field dependence along the three crystallographic directions measured at T = 2 K. The magnetoresistance increases quadratically at first with increasing field, and further increases

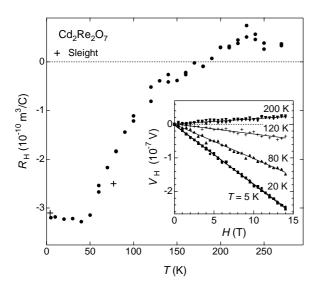


Fig. 2. Temperature dependence of Hall coefficient $R_{\rm H}$. The two crosses present the data given by Sleight. The inset shows the field dependence of Hall voltage $V_{\rm H}$.

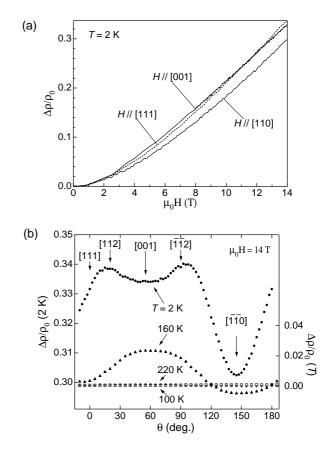


Fig. 3. (a) Magnetoresistance $\Delta \rho$ divided by ρ_0 (12.23 $\mu\Omega$ cm) measured at T = 2 K in magnetic fields applied along the [001], [110], and [111] directions. (b) Angle dependence of $\Delta \rho / \rho_0$ measured in a field $\mu_0 H = 14$ T at T = 2 K (left axis) and T = 100 K, 160 K, and 220 K (right axis). The electrical current flowed along the [110] direction which was always perpendicular to the field.

gradually up to $\mu_0 H = 14$ T without any signs of saturation. In general, $\Delta \rho$ increases at a high magnetic field in the case of a band structure with an open Fermi surface, while it tends to be saturated in the case of a band structure with a closed Fermi surface. Since no saturations are detected along the three major directions in the present case, the possibility for open orbits must be small. Assuming a compensated semimetal gives an alternative explanation for such an increase in $\Delta \rho$ as observed here. This suggests that low-temperature phase III, as well as high-temperature phase I, is also a semimetal. Probably the small and round electron-like Fermi surface at the zone center predicted for phase I dominates the transport properties at low temperature.¹²⁾ The angular dependence of $\Delta \rho$ exhibits a small but significant anisotropy possibly reflecting the topology of the Fermi surface (Fig. 3(b)). It shows a marked valley when the field is parallel to the [110] direction. To be noted is that $\Delta \rho$ decreases steeply on heating and almost vanishes near the critical temperatures T_{s1} and T_{s2} .⁹ However, it recovers at intermediate temperatures between 120 and 200 K, namely, for phase II it is positive in [001], almost zero in [111], and negative in [110] directions. These temperature dependences indicate that marked changes in the Fermi surface take place successively at T_{s1} and T_{s2} .

We have estimated the carrier density of phase III assuming a compensated semimetal. For a compensated metal, resistivity ρ , Hall coefficient $R_{\rm H}$, and magnetoresistance $\Delta \rho / \rho_0$ are given

$$\frac{1}{\rho} = ne(\mu_e + \mu_h) \to (1),$$

$$R_{\rm H} = \frac{1}{ne} \frac{\mu_h - \mu_e}{\mu_e + \mu_h} \to (2),$$

$$\Delta \rho / \rho_0 = \mu_e \mu_h H^2 \to (3),$$

where *n* is the carrier density of electrons or holes, and μ_e and μ_h are electron and hole mobilities, respectively. The last equation is valid in the high-field limit. From the present experimental data ($\rho = 11.5 \ \mu\Omega \text{cm}$, $R_{\text{H}} = -3.2 \ \text{x} \ 10^{-10} \ \text{m}^3/\text{C}$ at $T = 2 \ \text{K}$, and $\Delta \rho / \rho_0 = 1.13 \ \text{x} \ 10^5 \ \text{Vscm}^{-2}$ at $T = 5 \ \text{K}$), we obtained $n = 8.1 \ \text{x} \ 10^{20} \ \text{cm}^{-3}$ (0.055/Re), $\mu_e = 350 \ \text{cm}^2 \text{V}^{-1} \text{s}^{-1}$, and $\mu_h = 323 \ \text{cm}^2 \text{V}^{-1} \text{s}^{-1}$. This carrier density is considerably larger than that of conventional semimetals such as Sb ($n = 5.5 \ \text{x} \ 10^{19} \ \text{cm}^{-3}$) and Bi ($n = 2.8 \ \text{x} \ 10^{17} \ \text{cm}^{-3}$), while the mobility is small. The negative sign of R_{H} observed at 2 K comes from the slightly larger electron mobility, and the much smaller positive R_{H} above 200 K indicates that $\mu_e \sim \mu_h$. We have estimated also the mean-free-path l at $T = 2 \ \text{K}$ to be 81 nm using

$$\rho_0 = \frac{h(3\pi^2)^{\frac{1}{3}}}{e^2 1} n^{-\frac{2}{3}} \to (4) \cdot$$

With regard to the carrier density for phase I, the observed large residual resistivity under high pressure indicates that the carrier density in phase I is much smaller than that in phase III. Using eq. (1), by assuming the same values for mobility, n = $3.6 \times 10^{19} \text{ cm}^{-3}$. On the other hand, band structure calculations, which were carried out by using the positional parameter of the 48f oxygen (x) determined by means of powder neutron diffraction (x = 0.31728), yield 1.5 x 10²⁰ cm⁻³.¹⁴) In all cases the carrier density of phase I is markedly reduced compared with that of phase III (Table I). This is one of the reasons why the resistivity is reduced markedly at T_{s1} . The observed dramatic changes in the electronic structure imply a strong coupling between the crystal and electronic structures. This must be related to instability inherent to the itinerant electrons on the pyrochlore lattice. The band structure calculations for phase I revealed a semimetallic band structure with a Fermi surface consisting of two kinds of electron-like bands centered at the Γ point and one kind of hole-like bands at the K point, as schematically shown in Fig. 4.12,13) To be noted is that unusually large (twelvefold) degeneracy exists for the latter, which must come from the high symmetry of the pyrochlore structure. As a result, the hole-like bands make a larger contribution to the density-of-state (DOS) (4.51 mJ/K² mol Re) than the electronlike bands (1.22 mJ/K² mol Re). The experimental result that phase I with lower carrier density exhibits a larger DOS than

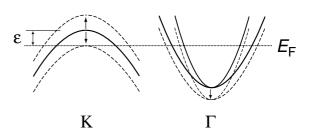


Fig. 4. Schematic representation of the semimetallic band structure for $Cd_2Re_2O_7$ above (solid lines) and below (broken lines) T_{s1} . On the basis of the band structure calculations, there are two kinds of electron-like bands at the Γ point and one kind of hole-like bands at the *K* point. The latter possesses twelvefold degeneracy, which may be lifted partially below T_{s1} due to the band Jahn-Teller effect.

phase III implies that the degeneracy of the hole bands is lifted partially below the structural transition at $T_{\rm s1}$ and a fraction of the hole bands sink below the Fermi level. Harima suggested that a certain lattice deformation would give rise to such a change in the band structure.¹²⁾ In this sense the transition at $T_{\rm s1}$ can be regarded as a band Jahn-Teller transition.

Figure 4 illustrates a simplified semimetallic band structure and its possible modification below T_{s1} . In general, when a conduction band has multivalleys, the energy of the top or bottom of the band from the Fermi energy, ε , is given by

$$\varepsilon = \frac{h^2}{2m_0} \left(3\pi^2 \frac{n}{\nu} \right)^{\frac{2}{3}}$$
, where ν is the number of valleys.

Therefore, *n* is proportional to $\frac{3}{V\mathcal{E}^2}$, while γ (DOS) is

proportional to $v\varepsilon^{\frac{1}{2}}(\gamma \propto \frac{\partial n}{\partial \varepsilon})$. It is intuitive to consider how *n*

and γ change, when the hole bands split into two due to the band Jahn-Teller effect. For example, in the case that half of the hole bands shift upward to $\varepsilon' = 2\varepsilon$ and the other half downward to $\varepsilon'' = 0$, v' = v/2. Such a change would increase *n* by a factor of $\sqrt{2}$, while γ would decrease by $1/\sqrt{2}$. Therefore, the experimental observations are explained qualitatively by this band Jahn-Teller concept. Quantitative discussions require structural data below T_{s1} and the following band structure calculations for phases II and III.

In order to understand the fundamental physics of the present compound, it is crucial to estimate the mass enhancement of carriers. First we discuss phase III. There are no band calculations to be compared with the experimental value for γ (15.1 mJ/K² mol Re).¹⁾ One measure for electron correlations

is the Wilson ratio,
$$R_{\rm W} = \frac{\pi^2}{3} \left(\frac{k_{\rm B}}{\mu_{\rm B}}\right)^2 \left(\frac{\chi_s}{\gamma}\right)$$
, which is unity for

Table I Electronic parameters for phases I and III of Cd₂Re₂O₇

$\begin{array}{cccc} \rho_{0} \left(\mu\Omega cm\right) & A \left(10^{-2} \ \mu\Omega cm/K^{2}\right) & n \left(10^{20} \ cm^{-3}\right) & \gamma_{exp}/\gamma_{band} \left(mJ/K^{2} \ mol \ Re\right) & \chi_{s} \left(10^{-4} \ Phase \ I & 247.4 & 4.5 & 1.47^{a} & 30 \sim 50/5.73 & 1.65 \\ Phase \ III & 26.7 \left(11.5\right)^{b} & 0.40 & 8.1 & 15.1/- & 0.75 \end{array}$	(10 ⁻⁴ cm ³ /mol Re) 65 75
---	--

^aFrom the band structure calculations.

^bThe lowest value thus far obtained.

free electrons and two for strongly correlated electrons. Using the experimental value of spin susceptibility χ_s (7.5 x 10⁻⁵ cm³/ mol Re), we obtained an unusually small value of 0.34 for R_w .¹⁵⁾ This indicates that the correlation here enhances mainly γ , and thus, it is not a conventional electron correlation. Electronphonon interactions must have a minor contribution, because the superconductivity of Cd₂Re₂O₇ is understood well within the framework of the weak-coupling BCS theory. Vyaselev *et al.* reported that the Re relaxation rate is unexpectedly larger than the Cd one.¹⁵⁾ This suggests that a fluctuation relevant to Re 5d electrons is crucial. Since there are two electrons in the t_{2g} orbital and the orbital degree of freedom may remain, it is possible to assume that orbital fluctuations cause the formation of heavy carriers in Cd₂Re₂O₇.

For the high-temperature phases, no specific heat data is available to directly determine the γ value. However, we can estimate it from the susceptibility or resistivity data. As already reported, the change at T_{c2} is relatively small, suggesting similar DOS for phases II and III. On the other hand, χ_{c} increases rapidly on heating near T_{s1} , and takes a value of 1.65 x 10⁻⁴ cm³/ mol Re above 200 K.^{1, $\frac{1}{5}$} It has been found that this large enhancement is due to the increase of DOS.⁵⁾ Therefore, assuming that $\chi_{\rm r}$ is proportional to γ , we obtained $\gamma = 33 \text{ mJ/K}^2$ mol Re for phase I. In an alternative method, assuming that the Kadowaki-Woods ratio is the same for phases I and III leads us to a γ value of 51 mJ/K² mol Re. It is likely that the mass enhancement in phase I is much larger than that in phase III. The band structure calculations using x = 0.31728 gave $\gamma =$ 5.73 mJ/K^2 mol Re for phase I. Therefore, a large mass enhancement by a factor $5 \sim 8$ may be realized in phase I. As already mentioned, the degeneracy of the hole bands must be larger in phase I than in phase II. It is plausible that orbital fluctuations are enhanced in phase I due to this large band degeneracy.

In conclusion, we have characterized the electronic properties of $Cd_2Re_2O_7$. The results obtained have indicated a semimetallic band structure with low carrier density for the high-temperature phase I with the ideal pyrochlore structure, in good agreement with the band structure calculations. It is found, moreover, that low-temperature phase III with a slightly distorted structure is also a semimetal with significantly smaller DOS and larger carrier density. A large mass enhancement is revealed for the two phases, particularly for phase I.

Most metallic pyrochlore oxides in the absence of structural deformations are poor metals. In addition, an intermetallic compound $YInCu_4$, which constitutes the phyrochlore lattice of Cu, is a semimetal showing a peculiar temperature dependence of resistivity.¹⁶⁾ It seems that there is a common electronic feature among these pyrochlore systems. $Cd_2Re_2O_7$ exists near the boundary between poor and good metals and thus exhibits characteristic symmetry-breaking transitions as a function of temperature.

Acknowledgments

We are grateful to M. Takigawa and K. Miyake for helpful discussions. We thank A.W. Sleight for providing us with his unpublished specific heat data. This research was supported by a Grant-in-Aid for Scientific Research on Priority Areas (A) and a Grant-in-Aid for Creative Scientific Research provided by the Ministry of Education, Culture, Sports, Science and Technology, Japan.

- M. Hanawa, Y. Muraoka, T. Tayama, T. Sakakibara, J. Yamaura and Z. Hiroi: Phys. Rev. Lett. 87 (2001) 187001.
- 2) H. Sakai, K. Yoshimura, H. Ohno, H. Kato, S. Kambe, R. E. Walstedt, T. D. Matsuda, Y. Haga and Y. Onuki: J. Phys. Condens. Matter 13 (2001) L785.
- 3) R. Jin, J. He, S. McCall, C. S. Alexander, F. Drymiotis and D. Mandrus: Phys. Rev. B 64 (2001) 180503.
- 4) Z. Hiroi and M. Hanawa: J. Phys. Chem. Solids 63 (2002) 1021.
- O. Vyaselev, K. Arai, K. Kobayashi, J. Yamazaki, K. Kodama, M. Takigawa, M. Hanawa and Z. Hiroi: Phys. Rev. Lett. 89 (2002) 017001.
- R. Kadono, W. Higemoto, A. Koda, Y. Kawasaki, M. Hanawa and Z. Hiroi: J. Phys. Soc. Jpn. **71** (2002) 709.
- 7) M. Hanawa, J. Yamaura, Y. Muraoka, F. Sakai and Z. Hiroi: J. Phys. Chem. Solids 63 (2002) 1027.
- 8) R. Jin, J. He, J. R. Thompson, M. F. Chisholm, B. C. Sales and D. Mandrus: J. Phys.: Condens. Matter 14 (2002) L117.
- Z. Hiroi, J. Yamaura, Y. Muraoka and M. Hanawa: J. Phys. Soc. Jpn. 71 (2002) 1634.
- 10) J. Yamaura and Z. Hiroi: J. Phys. Soc. Jpn. 71 (2002) 2598.
- Z. Hiroi, T. Yamauchi, T. Yamada, M. Hanawa, Y. Ohishi, O. Shimomura, M. Abliz, M. Hedo and Y. Uwatoko: J. Phys. Soc. Jpn. 71 (2002) 1553.
- 12) H. Harima: J. Phys. Chem. Solids 63 (2002) 1035.
- 13) D. J. Singh, P. Blaha, K. Schwarz and J. O. Sofo: Phys. Rev. B 65 (2002) 155109.
- 14) T. Kamiyama: in preparation.
- 15) O. Vyaselev, K. Kobayashi, K. Arai, J. Yamazaki, K. Kodama, M. Takigawa, M. Hanawa and Z. Hiroi: J. Phys. Chem. Solids 63 (2002) 1031.
- 16) H. Nakamura, K. Ito and M. Shiga: J. Phys.: Condens. Matter 6 (1994) 9201.