Equilibrium swelling and universal ratios in dilute polymer solutions: Exact B rownian dynamics simulations for a delta function excluded volume potential

K. Satheesh Kum ar and J. Ravi Prakash

Department of Chemical Engineering, Monash University, Clayton, Victoria (3168, Australia

(D ated: M arch 22, 2022)

A narrow G aussian excluded volum e potential, which tends to a -function repulsive potential in the lim it of a width parameter d going to zero, has been used to exam ine the universal consequences of excluded volum e interactions on the equilibrium and linear viscoelastic properties of dilute polymer solutions. B rownian dynamics simulations data, acquired for chains of nite length, has been extrapolated to the lim it of in nite chain length to obtain model independent predictions. The success of the method in predicting well known aspects of static solution properties suggests that it can be used as a system atic means by which the in uence of solvent quality on both equilibrium and non-equilibrium properties can be studied.

PACS num bers: 83.10 M j, 61.25 Hq, 83.60 Bc, 83.80 Rs

There is a growing recognition of the importance of solvent quality in determ ining the rheological properties of dilute polym er solutions. Though there are relatively few system atic experim ental investigations of the in uence of solvent quality, nevertheless there is su cient evidence that material functions, in both shear and extensional ows, are signi cantly di erent from each other in good and -solvents [1, 2, 3]. W hile the theoretical description of the in uence of solvent quality on the equilibrium behavior of dilute polymer solutions has been a major area of research [4], the description of its in uence on non-equilibrium behavior is still in its infancy. Most current non-equilibrium theories do not attempt to develop a uni ed fram ework that is also applicable at equilibrium, and the wealth of experience and insight that has been gained so far in the developm ent of static theories is rarely used in the description of dynam ic behavior. In this paper, we introduce an approach that provides a consistent m eans of describing both regim es of behavior, and as a rst step towards establishing the usefulness of the m ethodology, we dem on strate that the m ethod is capable of reproducing well known universal static results. W e also show that, even in the case of well established results, the method is capable of providing new and additional insights. Furtherm ore, as an example of the versatility of the approach, the in uence of solvent quality on a universal ratio of linear viscoelastic properties, is reported here for the rst time.

O ne of the m ost im portant results of the experim ental investigation of the static behavior of dilute polym er solutions, has been the discovery that various properties both in -solvents and in good solvents exhibit power law behavior when the m olecular weight of the dissolved polym er is su ciently large. It is perhaps less com m only known that even when the m olecular weight is not very large, a type of scaling still persists, which enables the description of behavior with the help of a single param eter. An illustrative example is the behavior of the root m ean square radius of gyration, R_g . Light scat-

tering m easurem ents indicate that for m olecules of su ciently largem olecularweight M, R_g obeysthe power law $R_{\alpha} = aM$, where the pre-factor a depends on the particular polymer-solvent system, but the exponent does not. In a -solvent, the universal exponent has a value, = 0.5, while in a good solvent, = 0.592 0.003 [5]. A rem arkable experim ental observation is that, away from the large m olecular weight asymptotic lim it, the dependence of the mean size of the polymermolecule on both the tem perature, T, of the solution and M, can be com bined into a single variable, (T) M, where, (T) is a simple function of temperature, = (1 T = T), with T denoting the -tem perature. A vast amount of equilibrium data for a variety of polymer solvent systems reveals that, when the swelling g of a polymerm olecule de ned as the ratio of the radius of gyration in a good solvent to the radius of gyration in a -solvent is plotted M (with each polymer-solvent system as a function of being shifted horizontally by a suitable constant factor), universalbehavior is displayed, for all values of the molecularweight M, and tem perature T > T [5, 6, 7].

The entire range of behavior exhibited by static solution properties has been successfully predicted by applying renorm alization group (RG) methods [4]. In these theories, the macrom olecule is frequently represented by a coarse-grained model, such as a bead-spring chain, consisting of N beads connected together by (N 1) Hookean springs (with a spring constant H). The presence of excluded volume interactions is then taken into account by assuming the existence of a D irac delta function repulsive potential, that acts pairwise between the beads of the chain [8],

$$E(r) = v(T) k_B T(r)$$
 (1)

where, v(T) is the excluded volume parameter, k_B is Boltzmann's constant, and r is the vector connecting beads and . In the limit T ! T, it can be shown that v depends on T through the relation, v(T) = v₀ (T), where v₀ is a constant [8]. If a length scale, ' = $P_{K_B}T=H$, and a non-dimensional strength of excluded volume interactions, $z = v 2^{-v^2}$ are dened, then both the temperature and the chain length dependence can be combined into the single non-dimensional parameter, z = z - N. Completely consistent with experimental observations (since z / - M), RG theories predict the existence of power laws in the limit z ! 0 (corresponding to -solvents), and the excluded volume limit z ! 1(corresponding to good solvents), and the existence of scaling functions, that depend only on the parameter z, which accurately describe the crossover behavior between these two asymptotic limits [4].

In spite of the success of RG theories, it must be borne in m ind that they are approxim ate theories, dependent to some extent on the order of the original perturbation calculation on which they are based. Exact num erical results for the excluded volum e problem can, on the other hand, be obtained by either M onte C arlo simulations of self avoiding walks on lattices [9, 10], or by o -lattice Monte Carlo simulations [11]. Since -functions cannot be used in num erical investigations, o -lattice M onte Carlo simulations are typically based on excluded volum e potentials with a nite range of excluded volum e interactions, such as the Lennard-Jones potential. An important point to be noted, however, is that the parameter z, which is the true measure of solvent quality, does not appear naturally when potentials like the Lennard-Jones potentials are used. Instead, simulation results are functions of the param eters that characterize the potential. It is possible, however, to infer the value of z from sim ulation results by carrying out a data shifting procedure sim ilar to that used to bring experim ental data onto a universal curve, i.e., data for various values of chain length N, and various distances from the -tem perature, can be brought to lie on a master curve [11]. The procedure is quite involved and even the -tem perature must rst be estimated from simulations. Furthermore, Monte Carlo methods cannot be used to estimate rheological properties in general ow elds, and so it is not clear how this procedure can be extended to system atically exam ine the in uence of solvent quality on non-equilibrium properties.

The self-sim ilar character of polymer molecules, which is responsible for the universal behavior exhibited by polymer solutions at equilibrium, is also responsible for the universal behavior displayed away from equilibrium [8]. An important and fundamental challenge for molecular theories is to verify the existence of this universal behavior. The universal consequences of excluded volume e ects away from equilibrium has been exam ined by Ottinger and co-workers [12, 13] with the help of RG methods. Since these methods lead to approximate predictions, it is important to be able to assess their accuracy. Further, these papers were focussed on predicting the universal behavior in the excluded volume limit, and cross-over scaling functions for rheological properties were not reported.

In this paper, we introduce a procedure by which universal cross-over scaling functions and asymptotic behavior in the excluded volum e lim it can be obtained for a -function excluded volum e potential, both at equilibrium and away from it. In other words, a means has been obtained by which an exact numerical solution to the E dwards model, which is of fundam ental importance to polymer physics, can be found. Using the suggested methodology, provided su cient computational time is used, properties predicted by the E dwards model can be found to a high degree of accuracy. As a result, the inuence of solvent quality, measured directly in terms of the parameter z, can be system atically exam ined, and results obtained by approximate RG calculations may be veri ed.

A detailed discussion of the theoretical fram ework used here m ay be found in earlier papers by P rakash [14, 15]. E ssentially, m acroscopic properties are obtained by exploiting the m athem atical equivalence of di usion equations in polym er con guration space and stochastic differential equations for the polym er con guration. Since averages calculated from stochastic trajectories are identical to averages calculated from distribution functions, stochastic trajectories are generated by num erically integrating the appropriate stochastic di erential equation with the help of B rownian dynam ics simulations (BDS) [16].

A key ingredient in our approach is the use of a narrow G aussian potential (N G P),

E (r) =
$$\frac{z}{d^3}$$
 k_B T exp $\frac{H}{2k_BT} \frac{r^2}{d^2}$ (2)

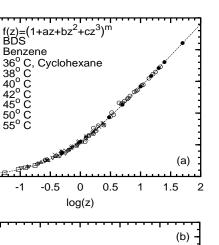
where, d is an additional non-dimensional parameter that m easures the range of excluded volum e interaction. The NGP is a means of regularizing the -function potential since it reduces to the -potential in the lim it of d! 0. The central hypothesis behind the use of this potential is that when data accumulated for chains of nite length is extrapolated to the in nite chain length lim it, universal consequences of the presence of excluded volum e interactions will be revealed, independent of the value of d . Initial attempts to carry out this program were unsuccessful because of the computational intensity of BDS. The essential soundness of the procedure has, how ever, been established by obtaining universal predictions, both at equilibrium and in the linear viscoelastic lim it [17], and at nite shear rates in steady simple shear ow [15], with an approxim at version of the theory the so called Gaussian approximation. The parameter d has been shown to be irrelevant in the long chain limit, since it always appears in the theory as the ratio $d = \frac{V}{N}$.

An exact num erical solution of the model has been obtained in this work, and the computational di culties encountered earlier have been overcom e, by adopting two new strategies (apart from the obvious one of parallelizing the code). First, a novel trajectory in the (d;z) parameter space has been used to reach the asymptotic limit. Second, a variance reduction procedure based on them ethod of control variates [16], with the R ousem odel as the control variate, has been im plemented. W hile these strategies, which are discussed in greater detailelsewhere [18], do not alter the scaling of CPU time with N (which continues to increase roughly as N³), they ensure that the noise is su ciently sm all to perm it an accurate extrapolation of nite chain data, even for fairly sm all chains.

Two di erent approaches have been adopted here to obtain results in the lim it N ! 1 . In the rst, z is kept constant while simulations are carried out with increasing values of N . Extrapolation of the accumulated data to N ! 1 implies the simultaneous lim it, z ! 0 (or equivalently, T ! T). As a result, crossover functions for system s close to the tem perature are obtained. In the second approach, z is maintained constant (which is equivalent to T being constant) while N is increased system atically. Extrapolation to N ! 1 in this case leads to the prediction of behavior in the excluded volume lim it, z ! 1 .

The crossover scaling function for the swelling $\frac{2}{q}$, as a function of z, is displayed in Fig. 1(a). The experim ental data of M iyaki and Fujita [6] for polystyrene of various m olecular weights and tem peratures has been shifted to lie on the simulation data, using a single constant horizontal shift factor for each of the two solvents [18]. The remarkable agreem ent of the predicted equilibrium swelling with experimental data, similar to that obtained earlier by RG theory [4], has been obtained by using bead-spring chains with a maximum of just 36 beads. The BDS data has been curve-tted with an equation commonly used to tresults of RG analysis [4], $\frac{2}{g} = 1 + az + bz^2 + cz^3$ (4 2)=3, with the coefcienta kept xed at its rstorder perturbation value [4]. It leads to the prediction = 0.60040:0004, which is about 2% greater than the value = 0.588 predicted by RG theory. The maximum di erence between the computed data and the curve t was less than 0.6% . As shown below, we nd that estimated in the excluded volum e lim it, with the present procedure, is also about 2% more than 0.588.

The e cacy of the present approach is demonstrated in Fig.1(b), where the crossover behavior of the universal ratio constructed from the zero shear rate rst norm al stress di erence coe cient and the zero shear rate viscosity, $U = n_p k_B T_{1/0} = \frac{2}{p_{f0}}$ (with n_p denoting the num ber density of polymers), is displayed. To our know ledge, this crossover behavior has not been reported elsewhere before. The only existing universal prediction is a RG calculation in the excluded volume limit (indicated



0.8

0.6

0.4

0.2

n

0.80

0.75

0.70

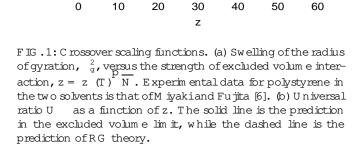
0.65

0.60

-2

-1.5

 $\log(\alpha_g^2)$



in the gure by the dashed line), obtained by re ning a rst order perturbation expansion [12].

In the Rouse model, U = constant = 0:8. It is also expected to be constant, independent of the polymersolvent system, in the excluded volum e lim it. The gure suggests that the crossover function approaches the value = 0:6288, as z ! 1 . On predicted by RG theory, U the other hand, as indicated by the solid line, a signi -= 0:77 0:01 is predicted cantly di erent value of U by the present approach in the excluded volum e lim it. It is of interest to see if a RG calculation based on a higher order perturbation theory would lead to a prediction in agreem ent with the present prediction. A sim ilar di erence, between the large z lim it suggested by the crossover behavior, and the value obtained in the excluded volum e lim it, has been observed previously in the case of the universal ratio $U_R = \frac{2}{g} = \frac{2}{e}$, where $\frac{2}{e}$ is the swelling of the end-to-end vector. The behavior of U_R predicted by the present approach will be discussed elsewhere [18].

A lthough the scaling of R_g with chain length N obeys a power law only in the limit of long chains, one can

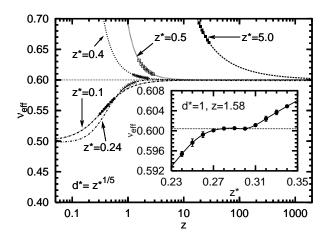


FIG .2: The exponent $_{e}$, in the expression R $_{g}$ $\,$ N eff , as a function of z , and in the inset, as a function z $\,$.

N eff, with e representing an m ake the ansatz, R_{q} e ective exponent that approaches its critical value as N ! 1 . By carrying out high precision M onte Carlo studies of lattice self avoiding walks, Sokal and coworkers [9] have observed that e approaches its asymptotic value from above, in contrast to modern two-parameter theories for the continuum Edwards model that predict that the asymptotic value is reached from below. This has prompted them to suggest that these theories do not correspond to good solvents in general, but instead to an in nitesim al region just above the theta tem perature. Schafer and co-workers [4, 10] have shown, by developing an alternative renormalization group method, and by M onte C arlo simulations, that both approaches to the asymptotic limit are not incompatible due to the existence of a two branched structure to the solution of the excluded volume problem. Their results indicate that the excluded volume limit is approached on two distinct branches, depending on the whether $z < z_{f}$ (the weak-coupling branch), or $z > z_{f}$ (the strong-coupling branch), where z_f denotes the xed point for the parameter z . While the existence of a dual branched structure has only recently been elucidated, the various curves in Fig. 2, for $_{\rm e}$ as a function of z, show that Brownian dynam ics simulations readily reveal the presence of this structure. Indeed, as will be discussed below, a unique way can be developed by which the distinctive structure of the solution may be exploited to nd both the xed point and the critical exponent. The curves in Fig. 2 have been obtained (i) by thing $\frac{2}{q}$ versus z data, for z < z_f , with $\frac{2}{q}$ = $1 + az + bz^{2}^{2}$; (ii) by thing the data for $z > z_f$ with ${}^2_g = az^4 {}^2 1 bz^{jnj} 1 + c = z^{jl+mj}$; and (iii) by using the fact that ${}_e = 0.5 + 0.25 (@ ln {}^2_g = @ ln z).$ In both the curve-tting expressions used for param eterizing the data (whose form shave been suggested earlier by Grassberger et al. [10]), the value of has been set

equalto 0.6.

On the weak-coupling branch (strong-coupling rst increases (decreases) rapidly before branch), e approaching the asymptotic value very gradually. We consequently expect a plot of $_{\rm e}~{\rm vs~z}$, for constant values of d and z, to show a point of in ection at the xed point. This is clearly seen in the inset of Fig. 2, which describes the change in $_{\rm e}$ as a function of z , for a range of values of z spanning the xed point. The gure suggests that the xed point lies in the range 0:3, and that the value of $_{\rm e}$ in this range 0:28 Z_{f} 0:0002, which is expected to be close to the is 0:6004 critical value, since asymptotic behavior is attained at relatively small values of N as z ! z_f. Schafer and coworkers [4, 10] have estim ated $z_f = 0.364$, while recently Prakash [15] has shown in the Gaussian approximation that, z_f 0:35. It is an exciting prospect to see if this two branched structure persists into the non-equilibrium regime an issue that is easily examinable within the fram ework introduced in this work.

W e gratefully acknow ledge the V ictorian Partnership for A dvanced C om puting (VPAC) for a grant under the E xpertise program, and both VPAC and the Australian Partnership for A dvanced C om puting for the use of their com putational facilities.

E lectronic address: ravijagadeeshan@ eng m onash edu au

- [1] I. Noda, Y. Yam ada, and M. Nagasawa, J. Phys. Chem. 72, 2890 (1968).
- [2] M .J.Solom on and S.J.M uller, J.R heol. 40, 837 (1996).
- [3] T. Sridhar, D. A. Nguyen, and G. G. Fuller, J. Non-Newtonian Fluid Mech. 90, 299 (2000).
- [4] L.Schafer, Excluded Volum e E ects in Polym er Solutions (Springer-Verlag, Berlin, 1999).
- [5] R.C. Hayward and W.W. Graessley, Macromolecules 32, 3502 (1999).
- [6] Y.Miyakiand H.Fujita, Macrom olecules 14, 742 (1981).
- [7] M. Bercea, C. Ioan, S. Ioan, B. C. Sim ionescu, and C. I. Sim ionescu, Prog. Polym. Sci. 24, 379 (1999).
- [8] M. Doi and S.F. Edwards, The Theory of Polymer Dynamics (Oxford University Press, Oxford, 1986).
- [9] B.Li, N.M adras, and A.D.Sokal, J.Stat. Phys. 80, 661 (1995).
- [10] P. Grassberger, P. Sutter, and L. Schafer, J. Phys. A: M ath.Gen.30, 7039 (1997).
- [11] W. W. Graessley, R. C. Hayward, and G. S. Grest, Macrom olecules 32, 3510 (1999).
- [12] H.C.Ottinger, Phys. Rev. A 40, 2664 (1989).
- [13] W . Zylka and H. C. Ottinger, M acrom olecules 24, 484 (1991).
- [14] J.R. Prakash, Macrom olecules 34, 3396 (2001).
- [15] J.R. Prakash, J.R heol. 46, 1353 (2002).
- [16] H.C.Ottinger, Stochastic Processes in Polymeric Fluids (Springer-Verlag, 1996).
- [17] J.R.Prakash, Chem.Eng.Sci.56, 5555 (2001).
- [18] K.S.Kum ar and J.R.Prakash, to be published.