## The Structure of TGB<sub>C</sub> Phases

Arindam Kundagramiand T.C.Lubensky

Department of Physics, University of Pennsylvania, Philadelphia, Pennsylvania 19104

(D ated: M arch 22, 2024)

W e study the transition from the cholesteric phase to two TGB<sub>c</sub> phases near the upper critical twist  $k_{c2}$ : the Renn-Lubensky TGB<sub>c</sub> phase, with layer norm al rotating in a plane perpendicular to the pitch axis, and the Bordeaux TGB<sub>c</sub> phase, with the layer norm al rotating on a cone parallel to the pitch axis. W e calculate properties, including order-parameter proles, of both phases.

Sm ectic liquid crystalline phases[1] are layered structures: they are uid-like in two-dimensions and solid-like in the third. Twist-grain-boundary or TGB phases [2, 3, 4] are phases of sm ectic liquid crystals induced by m olecular chirality. They consist of periodically spaced grain boundaries, each composed of an array of parallel dislocations, separating sm ectic slabs as depicted in Figs. 1 and 2. The layer norm als N of the slabs rotate in discrete jumps across the grain boundaries. These remarkable phases are the analog in liquid crystals [5] of the Abirkosov ux lattice in superconductors [6] with the com plex sm ectic m ass-density-w ave am plitude the analog of the superconducting order parameter, dislocations in the grain boundary the analog of vortices, and the chiral coupling constant h induced by m olecular chirality the analog of the external magnetic eld H.

The simplest TGB phase is the TGB<sub>A</sub> phase in which the sm ectic slabsbetween grain boundaries have the character of a bulk sm ectic-A phase in which the layer norm al N and the director n, specifying the direction of average m olecular alignment, are parallel to each other in a plane perpendicular to the pitch axis along p. In TGB<sub>C</sub> phases, the sm ectic slabs have the character of a bulk sm ectic-C with n tilted relative to N. Two distinct structures for the TGB<sub>C</sub> phase immediately come to m ind. In the rst[7, 8], both N and n rotate in the plane perpendicu-

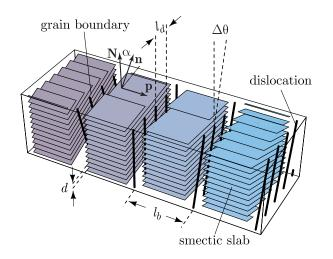


FIG.1: The RL TGB<sub>c</sub> phase. There is a xed angle between the layer normal N and the director n, which rotate in the plane perpendicular to the pitch axis p.

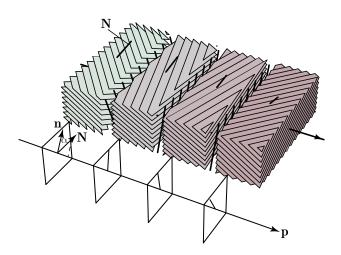


FIG.2: The Bordeaux TGB<sub>C</sub> phase. There is a xed angle between N and n, but n rotates in the plane perpendicular to p, and N rotates on a cone whose axis is parallel to p

lar to p but with a nite angle between them as shown in Fig. 1. We will refer to this as the Renn-Lubensky or RL TGB<sub>C</sub> phase. In the second TGB<sub>C</sub> phase, rst. discovered [9] and subsequently studied in detail by the Bordeaux group and collaborators[10], n rotates in the plane perpendicular to p, but N rotates on a cone with a component parallel to p so that p does not lie parallel to the sm ectic layers as shown in Fig. 2. W e will refer to this as the Bordeaux or BTGBc phase. No pure form of the RL phase has been reported, though phases with twodim ensionalm odulation of the local RL TGB<sub>C</sub> structure have been observed [11]. Though the RL TG  $B_{C}$  structure m ay be unstable with respect to these modulations, we assume here that it can be stable. We will not discuss the  $TGB_C$  phase [8] with smectic-C slabs in which the director rotates in a cone from layer to layer.

O urgoalis to study the structure of both the RL and B phases near the upper critical eld  $h_{\rm 22}$  where the TGB\_c phase becomes unstable with respect to the cholesteric phase in which the smectic order parameter is zero and the director twists in a helical fashion about p with a pitch P. We follow closely the procedure developed by Abrikosov[6] in his analysis of the superconducting ux phase near the upper critical eld  $H_{\rm c2}$  and applied successfully to the TGB\_ phase near  $h_{\rm c2}$ [2]. Our analysis of the transition to the bordeaux TGB phase is essen-

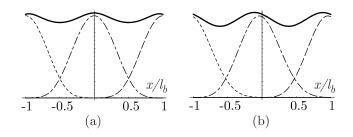


FIG.3: The square amplitude j(x;0;0) f sm ectic order param eter as a function of x in (a) the Bordeaux and (b) the RL TGB<sub>c</sub> phases. These gures show the squared slab wavefunctions  $j(x n l_b) f$  with n = 1 centered at  $l_b$  (short dash, short space) with n = 1 centered at  $l_b$  (long dash, short space) and with n = 0 (short and long dashes) and j(x;0;0) f (fill line). Though j(x) jdies o fairly rapidly, j(x;0;0) f has a robust value at grain-boundary positions  $x=l_b = 0.5$ . Note the asymmetry about x = 0 in the RL case.

Phase	H u	l <sub>o</sub>	$l_{\rm d}$	
TGBA	$d^2 = du^2 + u^2$	P <sup>1=2</sup> d <sup>1=2</sup>	- u	P <sup>1=2</sup> d <sup>1=2</sup>
Bordeaux	$d^2 = du^2 + u^4$	$P^{2=3}d^{1=3}$	P <sup>1=3</sup> d <sup>2=3</sup>	$P^{2=3}d^{1=3}$
RL	$d^4 = du^4 + u^2$	$P^{1=3}d^{2=3}$	P <sup>2=3</sup> d <sup>1=3</sup>	$P^{2=3}d^{1=3}$

TABLE I: H  $_{\rm u}$  and proportionality of  $l_{\rm o}$  ,  $l_{\rm d}$  , and ~ to powers of P and d in TGB phases.

tially identical to that presented by Luk'yanchuk [12]. U sing a more general model than his, which does not perm it a stable RL phase, we study both the B and RL phases, including their order-parameter proles, but not the  $TGB_{2q}$  phase he introduced.

Several results of our analysis are worthy of note. The linear stability operator associated with the TGB<sub>A</sub> phase, like that associated with the Abrikosov phase, is a quantum harmonic oscillator Hamiltonian,  $H_u =$ 

 $d^2 = du^2 + u^2$ , where u is a rescaled coordinate along p. The same operator associated with the B phase is a u<sup>4</sup>-anham onic oscillator H am iltonian,  $d^2 = du^2 + u^4$ , whereas that associated with the RL phase is the dual of the Bordeaux operator,  $d^4 = du^4 + u^2$ . The dependence of the grain-boundary spacing lo, the dislocation spacing l<sub>d</sub> within a grain boundary, and the smectic coherence length on the cholesteric pitch P and the layer spacing d is di erent in the three phases as reviewed in Table I. The near equality of  $l_b$  and  $l_d$  in the TGB<sub>A</sub> phase and their P<sup>1=2</sup>d<sup>1=2</sup> dependence on pitch and layer spacing has been veri ed [3]. Experimentally [10], 1 is substantially larger than  $l_d$  in the Bordeaux TGB<sub>C</sub> phase in agreem ent with Table I. Finally, we nd that the sm ectic order parameter, though depressed at the grain boundaries, is reasonably constant in the two  $TGB_C$  phases as shown in Fig. 3. We nd no evidence in the B phase of melted grain boundaries along which 0 as suggested by Dozov [13].

To describe the sm ectic properties of the TGB phases near  $h_{c2}$ , we use a slight modi cation of the Chen-Lubensky (CL) model[14] for the nem atic-to-sm ectic-A

and nem atic-to-smectic-C transitions. In this model, the smectic molecular number density is expressed as = + , where is the complex mass-density-wave amplitude with wavenumbers with magnitude peaked near  $q_D$  = 2 =d. The free energy, F  $_{\overline{R}}$  F<sub>H</sub> + F<sub>NL</sub> is the sum of a nonlinear part, F<sub>NL</sub> =  $\frac{1}{2}$ g d<sup>3</sup>xj  $_{J}^{4}$ , and a part harmonic in ,

$$\begin{split} F_{H} &= d^{3}x \left[ \text{rej} \ \hat{j} + D_{jj} j \left[ r_{jj}^{2}(x) + q_{0}^{2} \right] \ \hat{j} \\ &+ D_{2} \ j \left[ r_{2}^{2}(x) + q_{02}^{2} \right] \ \hat{j} \end{split} \tag{1} \\ &+ D_{jj?} \left[ r_{2j}^{2}(x) + q_{02}^{2} \right] \left[ r_{2}^{2}(x) + q_{02}^{2} \right] + c \text{cc:}; \end{split}$$

where  $r_{jj}^2(x)$  (n (x)  $r^2$ ) and  $r_2^2(x) = r^2$   $r_{jj}^2(x)$ . With the identication  $\hat{q}_2 = C_2 = 2D_2$  and r = r $C_2^2 = (4D_2)$ , thism odel is simply a alternative representation of the CL m odel[14] except for the term proportional to  $D_{kj2}$ , which, as we shall see, is needed to stabilize the RL phase. When  $q_{02}^2 < 0$ , thism odel has a phase transition from the nem atic to the smectic-A phase with  $= A e^{iq_0 z}$ , where  $A = (r=g)^{1=2}$ . When  $q_{02}^2 > 0$ , it has transition to the SmC phase with  $= C e^{iq_c x}$ , where  $c = (r=g)^{1=2}$ , with  $q_c = (q_{02} \cos z q_{12} \sin z q_{12})$  for any angle .

To complete the description of our system , we add the Frank free energy,  ${\sf F}_n$  , for the director including the contribution from molecular chirality:

$$F_{n} = \frac{1}{2} d^{3}x f K_{1} (r r^{2}) + K_{2} [n (r r^{2})] + K_{3} [n (r n)^{2}] + hn (r n)g; (2)$$

W hen = 0, the equilibrium state is the cholesteric phase determ ined by  $F_n$  alone with director

$$n_0(x) = (0; \sin k_0 x; \cos k_0 x);$$
 (3)

where  $k_0 = h=K_2$  2 =P.

?

Ζ

There are several dimensionless quantities in  $F = F + F_n$  that play a role in our analysis. One is the ratio  $k_0 = q_0 = d = P$ , which is of order 10<sup>2</sup> or less. Our prime ary concern will be the limit in which  $k_0 = q_0$  approaches zero, and we will consider only leading terms in this ratio. O there parameters are the ratios,

$$= D_{?} = D_{ij};$$
  $k_{i} = D_{ij} = D_{ij};$   $! = q_{20}^2 = q_{00}^2$ 

and the twist G inzburg parameter,  $_2 = (gK_2=2)^{1=2}=(4D_{jj}q_0^3)$ . In at least one material[15],  $_{jj?}$  0 and  $_2$  1, but there is no a priori reason why either of these conditions should not be violated.  $! = \tan^2$  is a measure of the equilibrium tilt angle between n and N. It is more convenient to use the twist  $k_0 = h=K_2$  rather than h as a measure of chirality. The critical twist at which the cholesteric phase becomes unstable to the TGB phases is  $k_{c2} = h_{c2}=K_2$ .

To determ ine when the cholesteric phase rst becomes unstable with respect to the developm ent of smectic order and to nd our variational wave functions[2] for the TGB phases, we calculate the low est eigenvalues and associated eigenfunctions of the harm onic kernel obtained from  $F_H$  with n(x) replaced by  $n_0(x)$ . This kernel K is a periodic function of x with period P=2. Its eigenfunctions are, therefore, plane waves in the yz plane that can be expressed as  $(x) = _{q_P} (x)e^{iq_P} x$  where  $q_P = (0;q_y;q_z)$  and where, as indicated, the form of the function  $_{q_P} (x)$  can depend on  $q_P$ . When  $k_0 = 0$ , the eigenfunctions associated with the low est eigenvalue of K are  $(x) = e^{iq_C} x$  in which  $q_C$  can have a nonvanishing x-component. We allow explicitly for this component of that varies periodically with x by setting  $_{q_P} (x) = _{q_P} (x)e^{iq_K x}$  and  $(x) = _{q_P} (x)e^{iq} x$  where  $q = (q_K;q_P)$ . W ith this form for ,  $F_H$  becomes

$$\begin{array}{c} Z \\ F_{H}^{0} = A \quad dx_{q_{P}} (x)H (x;^{};q)_{q_{P}} (x) \end{array}$$
(4)

where  $^{=}$  i <sup>1</sup> d=dx is the momentum operator and

$$H (x;^{?};q) = \mathfrak{r} + D_{jj}Q_{jj}^{2}(x;q) + D_{?}Q_{?}^{2}(x;^{?};q)$$
(5)  
+ D\_{jj?} [Q\_{jj}(x;q)Q\_{?}(x;^{?};q) + Q\_{?}(x;^{?};q)Q\_{jj}(x;q)];

$$\begin{split} & \text{where } Q_{jj}(x;q) = q_{jj}^2(x) \quad q_1^2 \text{, with } q_{jj}^2(x) = (q \quad \text{an}(x))^2 \text{,} \\ & \text{and } Q_{2} \text{, } (x;^{2};q) = ^{2} + 2q_x^2 + q_z^2 \text{ (x)} \quad q_{12}^2 \text{, where } q_2^2 \text{ (x)} = \\ & q^2 \quad q_{jj}^2(x) \text{.} \end{split}$$

H (x;^;q) is a periodic function of x with a band spectrum and B loch eigenfunctions. To low est order in  $k_0=q_0$ , how ever, eigenfunctions are localized at spatial m inim a in r(x;q) = H (x;0;q), which can be approximated by the low est-order terms in a Taylor expansion about these m inim a. For any given q, r(x;q) will have a m inim um at som e x = x<sub>m</sub> (q). Since r(x;q) depends on x only in the combination n<sub>0</sub>(x) q, x(U ()q) = x<sub>m</sub> (q) + =k<sub>0</sub>, where U () is the operator that rotates q<sub>m</sub> through an angle about p, it is always possible to nd a q = q<sub>h</sub> such that x<sub>m</sub> (q<sub>m</sub>) = 0. If (x) is an eigenfunction of H (x;^;q<sub>m</sub>) with energy , then (x) = (x = -k)e^{iq\_m} () x, where q<sub>m</sub> () = U ()q<sub>n</sub>, is an eigenfunction of the harm onic kernel of F<sub>H</sub> with energy for all .

O ur approach, therefore, is to nd those q's that m inimize r(0;q) or, equivalently, those q's for which Q  $_{jj}(0) =$  and Q  $_{?}(0;0) = 0$ . Since  $q_{1j}^2(0) = q_z^2$ , and  $q_z^2(0) = q_x^2 + q_y^2$ , it follows that r(0;q) is at its m inimum equal to r for  $q_z = q_0$  and  $(q_x;q_y) = q_0$ ? (cos ;sin ) for any . The B ordeaux phase corresponds to = 0 and the RL phase to = = 2. Having found  $q_m$ , we can expand Q  $_{jj}$  and Q  $_{?}$  in powers of x and ^:

$$Q_{jj} = 2k_0 q_0 q_{0?} \sin x + (q_0^2 - q_{1?}^2 \sin^2) + \dots$$

$$Q_{?} = {}^{n^2} + 2q_{0?} \cos n Q_{jj}$$
(6)

T here expressions  $\sin p \, {\rm lify}$  in the B ordeaux and R L cases to

$$Q_{jj}^{B} = q_{0}^{2}k_{0}^{2}x^{2}; \qquad Q_{2}^{B} = 2q_{02} \wedge q_{0}^{2}k_{0}^{2}x^{2}$$
 (7)

$$Q_{jj}^{RL} = 2k_0 q_0 q_{0?} x; \qquad Q_{?}^{RL} = ^2 2k_0 q_0 q_{0?} x$$
 (8)

plus term s, which we show shortly, that yield corrections to the low est order term s in  $(k_0 = q_0)$ . If is clear from these expressions that the B and R L phases en by a sort of duality obtained by interchanging x and ^. The H am iltonian for the B phase will have term sproportional to  $x^4$ ,  $^2$  and  $x^{2} + x^{2}$ , whereas that for the RL phase will have term s proportional to  $^{4}$ ,  $x^{2}$ , and  $x^{2} + ^{2}x$ . In the B case, the  $x^2 + x^2$  term can be rem oved by transform ing the wave function via <sub>B</sub> (x) = exp(i <sub>B</sub>  $x^3$ )<sup>~</sup><sub>B</sub> (x) for an appropriate choice of  $_{\rm B}$  while the  $x^2^{+} + x^2$  term in the RL case can be rem<sub>R</sub>oved by transform ing the Fourier transform  $_{RL}(k) = dx e^{ikx} _{RL}(x)$  to  $exp(i_{RL}k^3) \sim_{RL} (k)$ . In both cases, the eigenfunction  $\tilde{R}_{\rm B}$  (x) and  $\tilde{R}_{\rm R\,L}$  (x) are localized near x = 0 over som e characteristic length 1, and it is convenient to express them as functions of the unitless variable u = x=1. This leads to the H am iltonians for the RL and B phases expressed to lowest order in u and  $\hat{}_{11} = i^1 d = du$ :

$$H_{RL}^{0} = 4D_{jj}q_{0}^{4}s_{2}! (k_{0}l)^{2} u^{2} + \frac{1}{(k_{0}l)^{6}} \frac{k_{0}^{4} \cdot s_{1}}{4q_{0}^{4}s_{2}^{2}!} \overset{4}{}_{u}^{4} ;$$

$$H_{B}^{0} = D_{jj}q_{0}^{4}s_{1} (k_{0}l)^{4} u^{4} + \frac{1}{(k_{0}l)^{6}} \frac{4k_{0}^{2} \cdot !}{q_{0}^{2}s_{1}} \overset{2}{}_{u}^{2} ; (9)$$

where  $s_1 = 1$  ( ${}^2_{jj?} = {}_?$ ) and  $s_2 = 1 + {}_?$  2 ${}_{jj?}$ . We can choose lto make the respective coe cients of  ${}^4_u$  and  ${}^2_u$  in H ${}^0_{\text{BL}}$  and H ${}^0_{\text{B}}$  be unity:

$$(k_0 l_{RL})^6 = (k_0 = q_0)^4 ; s_1 = (4s_2^2!);$$
  
 $(k_0 l_R)^6 = 4 (k_0 = q_0)^2 (; !=s_1):$  (10)

$$\begin{split} & \text{W ith these choices, } H_{B\ L}^{0} = \texttt{r} + \texttt{E}_{0} (\texttt{s}_{2})^{1=3} (\texttt{k}_{0} = \texttt{q}_{D})^{4=3} [\texttt{u}^{2} + \texttt{n}_{u}^{4}] \text{ and } H_{B\ }^{0} = \texttt{r} + \texttt{n}_{2}^{2=3} \texttt{E}_{0} (\texttt{k}_{0} = \texttt{q}_{D})^{4=3} [\texttt{u}^{4} + \texttt{n}_{u}^{2}], \texttt{w here } \texttt{E}_{0} = \texttt{D}_{jj} \texttt{q}_{D}^{4} [\texttt{I6!}^{2} \texttt{s}_{1}]^{1=3}, \text{ are duals to each other with } \texttt{u}^{2} + \texttt{n}_{u}^{4} \\ & \text{and } \texttt{u}^{4} + \texttt{n}_{u}^{2} \text{ having the same low est eigenvalue } \texttt{0}. \end{split}$$

The eigenvalues of both H $_{\rm RL}^0$  r and H $_{\rm B}^0$  r scale as  $\overline{D} q_0^4 (k_0 = q_0)^{4=3}$ . Higher order tem s in  $k_0 x$  and ^ neglected in Eq. (6) yield corrections to the dom inant  $(k_0 = q_0)^{4=3}$  behavior of both H $_{\rm B}^0$  r and H $_{\rm RL}^0$  r of order  $(k_0 = q_0)^2$  or higher. In addition H $^0$  r scales as  $k_0 = q_0$  when  $\epsilon$  0; =2, and corrections to H $_{\rm B}^0$  r and H $_{\rm RL}^0$  r scale, respectively, as  ${}^2 (k_0 = q_0)^{2=3}$  and (=2)  $\frac{1}{2} (k_0 = q_0)^{2=3}$ . Thus the B and RL phases alw ays have low erenergy than phases with interm ediate values of .

The cholesteric phase becomes unstable at  $k_0$  =  $\,k_{c2}$  when the sm allest eigenvalue of H  $^0$  becomes zero. Thus

$$k_{c2}^{RL} = \frac{q_0}{(2 + s_2)^{1=4}} - \frac{j_{cj}}{0E_0}^{3=4}$$
;  $k_{c2}^{B} = \frac{q_0}{1=2} - \frac{j_{cj}}{0E_0}^{3=4}$ ;

and near jej=0, both  $k_{c2}$  (R L) and  $k_{c2}$  (B) scale as  $jej^{\beta=4}$ . Their ratio is  $k_{c2}^{B}=k_{c2}^{R\,L}=(s_{2\ ?})^{1=4}$ . Thus,  $k_{c2}^{B}>k_{c2}^{R\,L}$  and the cholestreric phase becomes unstable to the B phase before the RL phase when  $s_{2}$  = 1 + ? 2  $_{jj?}$  > ?, i.e., when  $_{jj?}$  < 1=2, and it becomes unstable to the RL phase before the B phase when  $_{jj?}$  > 1=2. This means that the RL phase is not stable in the original CL model

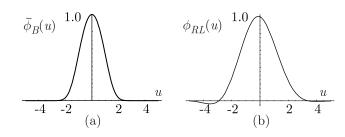


FIG. 4: Am plitude of eigenfunctions for (a) the Bordeaux and (b) the RL case. Note that the RL wavefunction has an oscillatory component and it is slightly asymmetric.

in which D  $_{jj?} = 0$ . Stability of the nem atic phase in the absence of chirality requires D  $_{jj}$ D  $_{?}$  D $_{jj?}^{2} = D _{jj}$ D  $_{?}$  s<sub>1</sub> > 0 or  $_{jj?}^{2} < _{?}$ . It is clearly possible to satisfy both this condition and  $_{jj?} > 1=2$ , so that there is a range of parameters for which the RL phase is stable.

The B eigenfunctions are of the form (u) =  $e^{i \frac{0}{B} u^3} \tilde{}_B(u)$  where  $(u^4 + \hat{}_u^2)\tilde{}_B(u) = \tilde{}_0\tilde{}_B(u)$ . The RL eigenfunctions are of the form  $_{RL}(u) = R$ (dk=2)  $e^{i \frac{0}{R_L}k^3} \tilde{}_B(k)$ , where  $\tilde{}_B(u)$  and  $\tilde{}_B(k)$  are identical functions of di erent arguments.  $\tilde{}_B(u)$  can be obtained numerically using the shooting method, and it, along with  $_{RL}(u)$ , is plotted in Fig. 4. The resulting eigenvalue is  $_0 = 1.060357$ :... An excellent approximation to  $_{qB} \frac{(u)}{1 + \frac{4}{9}}(u=A)^2$ , where A = 1.035. This function satis es the requirement that  $\tilde{}(u)$  !  $exp(\frac{1}{3}ju^3j)$  as juj! 1.

To determ ine the structure of the  $TGB_{C}$  phases, we construct variational sm ectic order parameters from the degenerate set of low est eigenfunctions of H (x;^;q):

...

$$(x) = C \qquad ((x \quad n_{\underline{b}})=1)e^{iq_{n}(x)}; \qquad (11)$$

where  $q_m$  () = U () $q_n$  and, as discussed in the paragraph preceding Eq. (9),  $q_m$  has di erent forms in the Bordeaux and RL phases. Following the treatment of the cholesteric-to-TGB<sub>A</sub> transition [2], we can write the total free energy afterminimizing over director uctuations as

$$\frac{F}{K_2 q_0^2 V} = -\frac{1}{2} - \frac{A}{4 (l_0 = 1)} - \frac{k_0 k_{e_2}}{k_0}^2; \quad (12)$$

where  $(l_p=1)$  depends on the separation  $l_p$  between grain boundaries, and A depends on  $k_0$  and 1 but not on 1. Thus, the equilibrium value of 1. is that which minimizes  $(l_p=l)$ , which can be expressed as  $([^4]_{av})$  $_{2}^{2}$  (k\_0=q\_0)<sup>2=3</sup> [f]<sub>av</sub>)=[  $^{2}$  J<sup>2</sup><sub>av</sub>, where f R is a complicated function of order <sup>4</sup> and  $[g]_{av} = V^{-1} d^3xg$  is the spatial average of g. Carrying out this m in im ization procedure using the analytic approximation for  $_{\rm B}$  (u), we nd l₀=l 2:15 for the Bordeaux and 1=1 3:0 for the RL TGB<sub>C</sub> phases, respectively. To nd the spacing between dislocations in a grain boundary, we use the geometric  $_0$  is the angle relation  $k_0 = d = (sin \ _0 l_b l_d)$ , where = 2between N and p. Our results for l, l, l P d=l and (D g=r)<sup>1=2</sup>  $d^{1-3}P^{2-3}$  are summarized in table I. The wave function for our calculated values of 1, for both  $TGB_C$  phases are shown in Fig. 3.

We have presented an overview of the properties of the the Bordeaux and RL  $TGB_c$  phases and the transition to them from the cholesteric phase obtained from an Abrikosov-like analysis near the upper critical twist  $k_{c2}$  at which the cholesteric phase becomes unstable. In a future publication [16], we will present more details of our calculations, including a discussion of the transition from type I to type II behavior. We will also discuss the relation between our work and that of D ozov [13].

W e thank R andallK am ien for a careful reading of this m anuscript. This work was supported in part by the N ationalScienceFoundation undergrantDM R 00-96531.

- [L] P.G. de Gennes and J.Prost, The Physics of Liquid Crystals, Second Edition (Clarendon Press, Oxford, 1993).
- [2] S. R. Renn, T. C. Lubensky, Phys. Rev. A 38, 2132 (1988).
- [3] J.W .Goodby et.al., Nature 337, 449-452 (1989).
- [4] H.G.Kitzerow, Chap. 10 of Chirality in Liquid Crystals, Edited by H.G.Kitzerow and C.Bahr (Springer-Verlag, New York, 2001).
- [5] P.de Gennes, Solid State Com m .14, 997 (1973).
- [6] A.A. Abrikosov, Sov. Phys. JETP 5, 1174 (1957); P.G. de Gennes, Superconductivity of Metals and Alloys (Benjam in, New York, 1966); Michael Tinkham, Introduction to Superconductivity (McG raw Hill, New York, 1975).
- [7] T.C.Lubensky and S.R.Renn, Mol.Cryst.Liq.Crys. 209, 349-355 (1991).
- [8] S.R. Renn, Phys. Rev. A 45, 953 (1992).

- [9] H.T. Nguyen et al. J. Phys. II (France) 2 1889 (1992).
- [10] L.N availles, P.B arois, and H.T.Nguyen, Phys.Rev.Lett 71,545 (1993); L.N availles, P.B arois, and H.T.Nguyen, Phys.Rev.Lett. 72,1300 (1994).
- [11] PA. Pram od, Y. Hatwalne, N.V. M adhusudana, Liq. Crystals 28 525 (2001); NA.Clark, private communication.
- [12] I.Luk'yanchuk, Physical Review E 57, 574 (1998).
- [13] I.Dozov, Phys. Rev. Lett. 74, 4245 (1995).
- [14] Jing-hueiChen, T.C.Lubensky, Phys. Rev. A 14, 1202 (1976).
- [15] LJ. Martinez-Miranda, AR. Kortan, and RJ. Birgeneau, Phys. Rev. Lett. 56, 2264 (1986).
- [16] Arindam Kundagram i and T $\mathcal{L}$ . Lubensky, unpublished.