System atic model behavior of adsorption on at surfaces

RA. Trasca, MW. Cole and R.D. Diehl

Department of Physics, The Pennsylvania State University, University Park, PA 16802

Abstract

A low density In on a at surface is described by an expansion involving the rst four virial coe cients. The rst coe cient (alone) yields the Henry's law regime, while the next three correct for the e ects of interactions. The results perm it exploration of the idea of universal adsorption behavior, which is compared with experimental data for a number of system s.

I. IN TRODUCTION

Nearly half a century ago the rst adsorption experiments were carried out that yielded behavior interpreted in term softwo-dimensional (2D) theoretical models [1]. The agreement with those models was a consequence of the fact that high surface area forms of graphite present extended, uniform and at areas, as is assumed in the models. Subsequently, a wide variety of techniques have found similar behavior on other surfaces [2]. With an abundance of such data comes the opportunity to address questions about universality of the behavior. If universal relations are appropriate, it facilitates the planning and interpretation of new experiments.

In this paper, we address this question and several others. To be speci c, we exam ine the nature of low coverage adsorption, using the technique of the virial expansion. In this case, the expansion includes both gas-surface and gas-gas interactions. Fortunately, virial coe cients incorporating the interparticle interactions are available, facilitating this work. Hence, the principale ort reported here involves using these coe cients along with a simple description of the motion perpendicular to the surface. The results include num erical values of the pressure threshold for adsorption and the relationship between the isosteric heat of adsorption and the well depth of the gas-surface interaction. In addition, the validity of the expansion is tested by comparing the predictions with experimental data for diverse adsorption system s.

II. DESCRIPTION OF MODEL

The simplest model of a monolayer Im in coexistence with vapor considers it as a classical noninteracting gas in an external eld, the interaction with the substrate [2]. A ssum ing that the adsorbate atom s move freely across the surface, the potential energy of adsorption is a function of the norm al coordinate, z, alone. An accurate representation of m any adsorption potentials, su cient to describe the energetics and dynam ics in the vicinity of the m inimum, is:

$$V(z) = D + z^2 = 2$$
 (1)

where is the force constant, D is the well depth and the equilibrium position is z = 0. The solution for the number density of a noninteracting gas in the potential V (z) follows as:

$$n(z) = n(1) \exp[V(z)]$$
 (2)

where $= 1 = (k_B T)$, T is the tem perature and n (1) is the vapor density as z ! 1, where the true potential energy (but not (1)) vanishes. Then, the lm coverage on a surface of area A is given by the expression [28]:

$$N = A n(z)dz = n(1) exp[V(z)]dz$$
 (3)

W ith the assumed quadratic dependence of V on z and the equation for an ideal gas n(1) = P, the lm's two-dimensional density = N = A is given by:

$$= P \left(\frac{q-2}{m} \right) \exp \left(D \right)$$
(4)

This Arrhenius form is the generic behavior of adsorption isotherms, with an activation energy equal to the well depth. Thus, therm odynamic techniques can be employed for nding the pressure-temperature conditions necessary for adsorption and probe the well depth [3, 4]. However, the noninteracting gas model is applicable only at very low densities.

An improved model should take into account interactions between the adsorbate atoms, the e ect of which usually predom inates over e ects of quantum statistics (except at very low temperatures for light and weakly interacting gases) [5, 6, 7, 8, 9]. This improvement is provided by the virial expansion, a series expansion whose leading term denotes the idealsystem results, while subsequent terms provide corrections arising from the interparticle interactions. For an isoenergetic, or structureless, substrate for which the motion is well con ned to the plane z = 0, the problem becomes essentially 2D. The virial expansion of the equation of state of a two-dimensional gas can be written in the form [10]

$$= + B_{2D}^{2} + C_{2D}^{3} + D_{2D}^{4} :::$$
(5)

where is the 2D (spreading) pressure of the monolayer $\ln .B_{2D}$, C_{2D} and D_{2D} are the 2D second, third and fourth virial coe cients, respectively. In the 2D case, assumed here, the second virial coe cient is related to the two-body interaction through the equation

$$B_{2D} = \int_{0}^{Z_{1}} drr [exp(u(r)) 1]$$
(6)

where r is the interm olecular separation and u(r) is the pair potential. The van der W aals (V D W) theory is sometimes used to nd an approximation of the second virial coecient

$$B_{2D}^{V dW} = 1 = 2 d^{2}r + = 2 u(r)d^{2}r$$
(7)

In the case of a Lennard-Jones type of interaction,

$$u(r) = 4 [(r)^{12} (r)^{6}]$$
 (8)

where and are the interparticle well depth and hard-core diam eter, respectively. Using this interaction, the second virial coe cient in the VDW approximation is

$$B_{2D}^{V \, dW} = \frac{2}{2} \qquad \frac{3}{5} \tag{9}$$

W e com puted both the "real" B_{2D} and its VDW approximation, as indicated in F ig:1. Note that they di erappreciably at any T. However, one can shift the VDW approximation by adjusting the parameters a and b in the equation $B_{2D} = b$ a. The adjustment to a and b was done by modifying the interparticle well depth to $_{VDW} = 1:3$, a correction which in proves the accuracy of the VDW approximation as seen in the gure. In this way, we got a good t to B_{2D} at intermediate T, corresponding to the range of m any experiments. At very high T, however, both VDW curves converge to a nite value, while the real B_{2D} goes to zero.

The third virial coe cient is related to the two-body interactions in clusters of three particles and is de ned by the equation (in the 2D approximation):

$$C_{2D} = \frac{1}{3} \int_{0}^{2} dr_{2} dr_{3} \exp(u(r_{12})) = 1 \exp(u(r_{13})) = 1 \exp(u(r_{23})) = 1$$
(10)

This expression om its any explicit three-body interactions [23]. Details of the computation and tables of num erical values of B $_{2D}$ and C $_{2D}$ can be found in the original sources [8, 10].

The equation of state relates the spreading pressure to and T. However, in an experiment one usually manipulates P and T. Therefore, we seek a relationship P (;T). This can be accomplished by employing the equilibrium condition between the gas phase and the adsorbed lm

$$gas = film$$
 (11)

where is the chem ical potential in the respective phase. The chem ical potential of the gas (assum ed spinless) phase is well known to be

$$g_{as} = \ln (P^{-3})$$
 (12)

where

$$= \frac{h}{(2 m kT)^{1=2}}$$
(13)

is the therm alwavelength of the particles. A derivation of $_{film}$ appears in the appendix, together with a discussion of the limitations of this approach:

$$f_{film} = ln (2) D + 2B_{2D} + \frac{3}{2}C_{2D}^{2} + \frac{4}{3}D_{2D}^{3}$$
 (14)

Using the equilibrium condition (Eq:11), the relationship between , P and T is found

= P exp(D) exp(
$$2B_{2D}$$
 $\frac{3}{2}C_{2D}^{2}$ $\frac{4}{3}D_{2D}^{3}$) (15)

A kind of universal version of this equation appears if the therm odynam ic quantities are replaced with reduced (dimensionless) quantities. Thus P can be written as a function of a dimensionless pressure (P): $P = P = {}^3$. In the same way, D = D, $k_B T = T$ and $= {}^2$. The virial coe cients can also be reduced as $B_{2D} = B_{2D} = {}^2$, $C_{2D} = C_{2D} = {}^4$, $D_{2D} = D_{2D} = {}^6$. A comparison of Eq.15 and Eq.4 puts in correspondence with ${}^q 2 = {}^q$, which will be used instead of . The force constant () is taken to be $D = {}^2$, resulting in a universal adsorption equation

$$= P \frac{2}{T D} \exp (D = T) \exp (2B_{2D} \frac{3}{2}C_{2D} \frac{4}{3}D_{2D} \frac{3}{3})$$
(16)

An important question (particularly useful for planning experiments) we address is this: what value of P produces "signi cant" adsorption? By "signi cant", we mean the opposite of non-negligible, arbitrarily de ned as reduced density 0:1. Below this density, the virial expansion should su ce over much of the relevant range of T, so we employ it to determ ine this pressure threshold. F ig 2 shows the resulting adsorption threshold curves for various numbers of virial terms and for three di erent values of D . Note that (for a speci c well depth) the four curves converge at high T, since then the e ect of gasgas interactions disappears. At intermediate T, in contrast, the e ect of interactions is to enhance the adsorption, which begins at a lower reduced pressure. The limitations of the virial expansion approach is seen in the di erence between the black and red curves. At low T, the curves diverge and the C_{2D} correction is large, as is that of D_{2D} (for T < 0:45). Thus, we conclude that higher order corrections cannot in prove the convergence of the virial series, since the virial coe cients are them selves divergent for T < 0:45 [8, 10, 27]. This divergence is consistent with the 2D critical temperature of di erent gases (T_c ' 0:5) [29]. The curves presented in F ig 2 can be applied to treat speci c adsorbates and substrates. The standard LJ parameters are well known in the literature [9, 11]. However, when com – paring our results with experiments, we assessed e ects of the reduction of LJ well depth due to substrate screening e ects (the M cLachlan interaction) [24, 25]. Table 1 presents both sets of parameters.

A dsorption experiments allow one to nd the isosteric heat, which is a rough measure of the gas-substrate well depth. The relationship between the isosteric heat and well depth is not straightforward. The isosteric heat is

$$Q_{st} = \left(\frac{\theta \ln P}{\theta}\right)_{N}$$
(17)

The adsorption equation (Eq:15) allows us to nd the P-T relation, from which one obtains

$$Q_{st} = \frac{1}{2} + D + 2 \frac{dB_{2D}}{d\ln} + \frac{3^2}{2} \frac{dC_{2D}}{d\ln}$$
 (18)

In dim ensionless form

$$Q_{st} D = \frac{1}{2}T + 2(T)^2 \frac{dB_{2D}}{dT} + \frac{3}{2}(T)^2 \frac{dC_{2D}}{dT}()^2$$
 (19)

where $Q_{st} = Q_{st} = is$ the reduced isosteric heat. F ig 3 shows the di erence between the reduced isosteric heat and the well depth, as a function of T in three cases: noninteracting gas, interacting gas including only B_{2D} and interacting gas including both B_{2D} and C_{2D} . For speci city, we consider the case of = 0.1. Let us focus rst at low T: the di erence between Q_{st} and D is sm all for the noninteracting m odel (T), but for the interacting gas the isosteric heat and well depth di erm one due to the (overall attractive) gas-gas interactions. (A gain, caution m ust be applied with the derivatives of virial coe cients, divergent for T 0.5.) For interm ediate values of T , this di erence is of the order of the well depth , which is particularly in portant in cases when D.AtT 2, the interacting and noninteracting m odels yield quite di erent values of Q_{st}. This can be seen easily for the second coe cient, com puted in the VDW approximation,

$$(T)^{2} \frac{dB_{VDW}}{dT} = \frac{3}{5}$$
(20)

When T ! 1, however, B_{VDW} is still nite while B_{2D} ! 0. Thus, the noninteracting and interacting models converge at high T to the lim it Q_{st} D = T = 2.

III. COMPARISON W ITH EXPERIMENTS

A relevant assessment of these expressions is possible for adsorption on graphite and Ag (111) substrates, since there is a large body of experimental data for these surfaces. The data were obtained from electron direction studies of the adsorption of various gases. During these experiments, gas was adsorbed under quasi-equilibrium conditions and the intensity of the direction spots from the substrate was measured. The attenuation of these direction beams provides a measure of the amount of gas adsorbed; in all of these cases, distinct "steps" were observed in the resulting equilibrium isobars or isotherms, corresponding to adsorption of the rst layer. (Subsequent steps corresponding to subsequent layers were also observed in most cases, but those are not relevant to this paper.) By studying this behavios over a range of pressure or temperature, it is possible to produce an "isostere" curve in the P-T plane for any chosen coverage. The coverages chosen in the experimental studies cited here were the halfm onolayer and m onolayer coverages. Because of the limitation posed by the mean-free path of electrons, gas pressures higher than about 10³ m bar were inaccessible in these experiments, and therefore the range of data available for comparison is the pressure range between about 10¹¹ m bar and 10³ m bar.

As sources for our well depth values, we used R efs. [12] for graphite and [26] for A g (111). Results of our calculations are shown (using the screened LJ parameters from Table 1) in F ig 4 (for graphite) and F ig 5 (for A g (111)). The experimental data were taken from various references [13, 14, 15, 16, 17, 18, 19, 20, 21, 22]. The calculated curves are in overall good agreement with the experimental points, taking into account the approximations were made to achieve a simple, universal curve. However, we noticed that the calculations are sensitive to the gas interaction parameters; the standard LJ parameters yield less agreement than those of the screened interaction. The discrepancies between the calculated curves and some data points m ay be due to the fact that our calculations are performed at coverages much lower than a monolayer, while experiments usually tabulate the pressure and temperature values related to the completion of the monolayer. However, experimentally, the low coverage pressure (at the onset of adsorption) does not usually di er appreciably from the monolayer completion pressure. As mentioned above, the virial expansion is not convergent for T < 0.4 ; therefore for gases with large , some experimental points may be in this range and thus other theoretical methods (M onte C arlo simulations) should be applied.

7

IV. CONCLUSIONS

V irial expansion calculations were performed in order to indite pressure temperature threshold of adsorption on various surfaces assumed to be atom ically smooth and perfect so they conform to the 2D approximation. Employing the equilibrium condition between the in and vapor, an equation relating P to and T was found and reduced to a universal equation. A comparison between the noninteracting and interacting models showed that the e ect of interactions is to enhance the onset of adsorption, which occurs at lower pressure than in the noninteracting case. At high T, there is little di erence between the noninteracting and interacting and interacting curves, while at intermediate T, the di erence between the them is larger. At very low T, the virial coe cients are divergent. The computed threshold of adsorption was tested for various gases adsorbed on graphite and Ag (111). The calculated curves are in good agreement with the experimental. However, some of the experimental points lie in a range where the virial expansion diverges, so the comparison is incomplete. Finally, we addressed the relationship between the isosteric heat and the well depth. D ue to interactions, these quantities di er appreciably at low T, while at high T the noninteracting and interacting cases converge to the same values.

We thank Mary JoBojan and BillSteele for helpful information and the NationalScience Foundation for support of this research.

V. APPENDIX

The lm's chemical potential can be found from the therm odynamic equation

$$film = \frac{\ln Q_N}{N}$$
(21)

where Q_N is the N-particle partition function of the lm. The partition function for a noninteracting 2D gas can be factorized into Q_{2D} , associated with motion parallel to the surface, and Q_z , associated with motion perpendicular to the surface. Then, the partition function can be written as

$$Q_{\rm N} = \frac{1}{{\rm N}!} \left(\frac{{\rm A}}{2} Q_{\rm z}\right)^{\rm N}$$
 (22)

where A is the area of the lm. The molecules' motion perpendicular to the surface depends on the gas-surface interaction potential, here taken as $V(z) = D + kz^2 = 2$. Then, the quantum partition function for the z motion is

$$Q_{z}^{quan} = \frac{x^{d}}{\exp[((D + h! (n + 1=2))]}$$
$$= \frac{\exp((D + h! = 2))}{1 \exp((h!)}$$
$$= \frac{\exp(E_{b})}{1 \exp((h!)}$$
(23)

Here, h! = 2 is the zero point energy, 1 exp (h!) com es from excitations to higher levels and $E_b = D$ h! = 2 is the binding energy. Classically, instead

$$Q_{z}^{cl} = \frac{Z}{h!} \exp[((D + kz^{2}=2))]$$

= $\frac{\exp((D)}{h!}$ (24)

Thus, the ratio of Q $_{z}^{cl}$ to Q $_{z}^{quan}$

$$R = \frac{Q_{z}^{cl}}{Q_{z}^{quan}} = \frac{2\sinh(h!=2)}{(h!)}$$
(25)

A high T expansion yields R $1 + (h!)^2 = 24$. This expansion works well up to h! = 1, at which point R = 1:04. At h! = 1:5, R = 1:1. Since one takes the logarithm to get the chemical potential, a 10% di erence in Q_z is not significant. For the high T regime, h! < 1:5. Therefore the classical approximation can be used for most purposes, and it yields:

$$f_{film} = \ln(2) D + \ln(h!)$$
 (26)

For h! of order 1, the last term in the above equation is negligible, and it makes only logarithm ic corrections elsewhere. Thus, the lm chemical potential at low density is essentially

$$_{film}$$
 ' ln ($_{0}$ ²) D (27)

where $_0 = N = A$ is the lm coverage at low densities. In deducing this equation the lm was supposed to be a 2D noninteracting gas. The calculation of the chem ical potential, including interactions through the fourth virial coe cient, can be found with the 2D G ibbs-D uhem equation

$$\frac{2}{2}\left(\frac{1}{2}\right)_{\rm T} = \frac{1}{2}$$
 (28)

Integrating

$$\frac{\theta}{\theta}_{T}^{\prime} = \frac{\theta}{\theta}_{T}^{\prime} = \frac{\theta}{\theta}_{T}^{\prime} \frac{\theta}{\theta}_{T}^{\prime} (1 + 2B_{2D} + 3C_{2D}^{\prime} + 4D_{2D}^{\prime}) = (0)$$
(29)

from a very low density $_0$ (where the gas can be considered noninteracting) to a higher density (), the lm chemical potential becomes

$$f_{ilm} = ln (2) D + 2B_{2D} + \frac{3}{2}C_{2D}^{2} + \frac{4}{3}D_{2D}^{3}$$
 (30)

- [1] W A. Steele, The interaction of gases with solid surfaces, Pergamon, Oxford (1974)
- [2] L W .Bruch, M W .Cole and E .Zarem ba, Physical Adsorption: Forces and Phenom ena, O x ford University Press (1997)
- [3] E.R.Conrad and M.B.Webb, Surf. Sci. 129, 37-58 (1983)
- [4] W .E.Packard and M.B.Webb, Surf.Sci. 195, 371 (1988)
- [5] Z.C.Guo and L.W. Bruch, J.Chem. Phys. 77, 1417 (1982)
- [6] R.L.Siddon and M.Schick, Phys. Rev. A 9, 907 (1974)
- [7] R.K.Pathria, Statistical Mechanics, Oxford (1999)
- [8] W .A. Steele, Surf. Sci. 39, 149 (1973)
- [9] M.J.Bojan and W.A.Steele, Langmuir 3, 116 (1987), and Langmuir 3, 1123 (1987)
- [10] I.D.Morrison and Sydney Ross, Surf. Sci. 39, 21 (1973)
- [11] R.O.W atts and I.J.M cGee, Liquid State Chem ical Physics, W iley, New York (1976)
- [12] G.Vidali, G.Ihm, H.-Y.Kim, and M.W. Cole, Surf. Sci. Rep. 12, 135 (1991)
- [13] R D.Diehland S.C.Fain, J.Chem. Phys. 77, 5065 (1982)
- [14] C.G. Shaw and S.C. Fain, Surf. Sci. 83, 1-10 (1979)
- [15] S.C. Fain and M.D. Chinn, Journal de Physique 38, C 4-99 (1977)
- [16] Jinhe Cui, PhD Thesis, University of Washington (1988)
- [17] S.Calisti, J.Suzanne, and J.A.Venables, Surf. Sci. 115, 455 (1982)
- [18] A A. Antoniou, J. Chem. Phys. 64, 4901
- [19] P.S. Schabes-Retchkim an and J.A. Venables, Surf. Sci. 105, 536 (1981)
- [20] J. Unguris, L.W. Bruch, E.R. Moog, and M.B. Webb, Surf. Sci. 109, 522 (1981)
- [21] G S. Leatherm an and R D. Diehl, Langmuir 13, 7063 (1997)
- [22] J. Unguris, L.W. Bruch, E.R. Moog and M. B. Webb, Surf. Sci. 87, 415 (1979)
- [23] C.G.Gray and K.E.Gubbins Theory of molecular uids vol. 1, chapter 3.6, Clarendon Press (1984)

- [24] S.Rauber, J.R.Klein and M.W. Cole, Phys. Rev. B 27, 1314 (1983)
- [25] A D.M cLachlan, M ol. Phys. 7, 381 (1964)
- [26] L.W. Bruch, Surf. Sci. 125, 194 (1983)
- [27] E.D.G.landt, J.Chem. Phys. 68, 2952 (1978)
- [28] For the present paper, we do not distinguish between the \ln coverage and the therm odynam ic excess coverage, obtained by substracting from Eq:3 the integral in the case V = 0; the latter requires a speci cation of the \ln dom ain, which is am biguous.
- [29] See page 122 of R ef. 2.

TABLE I: Standard and screened LJ parameters. Notice the well depth () reduction due to screening [24, 25] when adsorbed on graphite and Ag (111). The change of due to screening is not signi cant, thus is not shown.

gas	standard (K)	Gr screened (K)	Ag screened (K)	_{st} (A)
Xe	221	214	185	4.10
Кr	171	150	135	3.60
Ar	120	110	96.7	3.40
H ₂	37.0	27.3	_	3.05
N e	35.6	33.8	-	2.75
N ₂	36.4	-	-	3.32
СО	49.6	-	-	3.14
CH ₄	148	-	-	3.45
Не	10.2	_	_	2,56

VI. FIGURE CAPTIONS

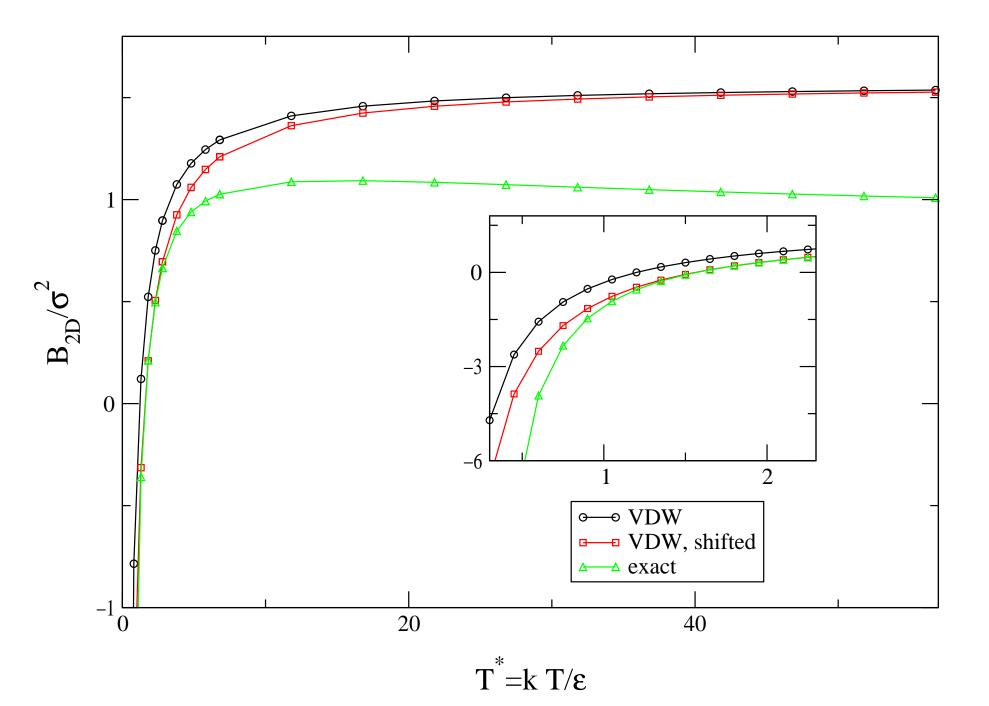
1. The reduced second virial coe cient as a function of reduced temperature. The triangles correspond to an exact calculation (Eq.6), the circles use the VDW approximation (Eq. 9) and the square curve is obtained by shifting the VDW curve to the right (corresponding to an increase in gas well depth: $_{VDW} = 1:3$). Inset shows low T behavior.

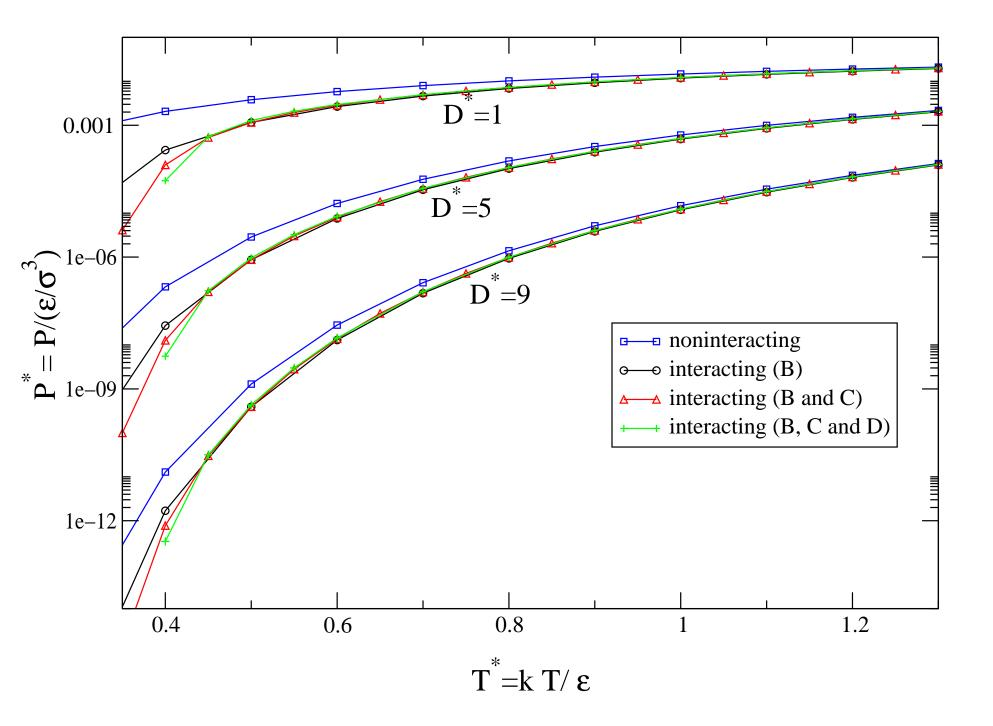
2. Reduced pressure at threshold for adsorption as a function of reduced temperature for three reduced well-depth values D . The squares correspond to a non-interacting gas; the circles take into account interactions through B_{2D} , the triangles include both B_{2D} and C_{2D} and the plus curves include the fourth virial term. In each case, little or no adsorption occurs below the curve.

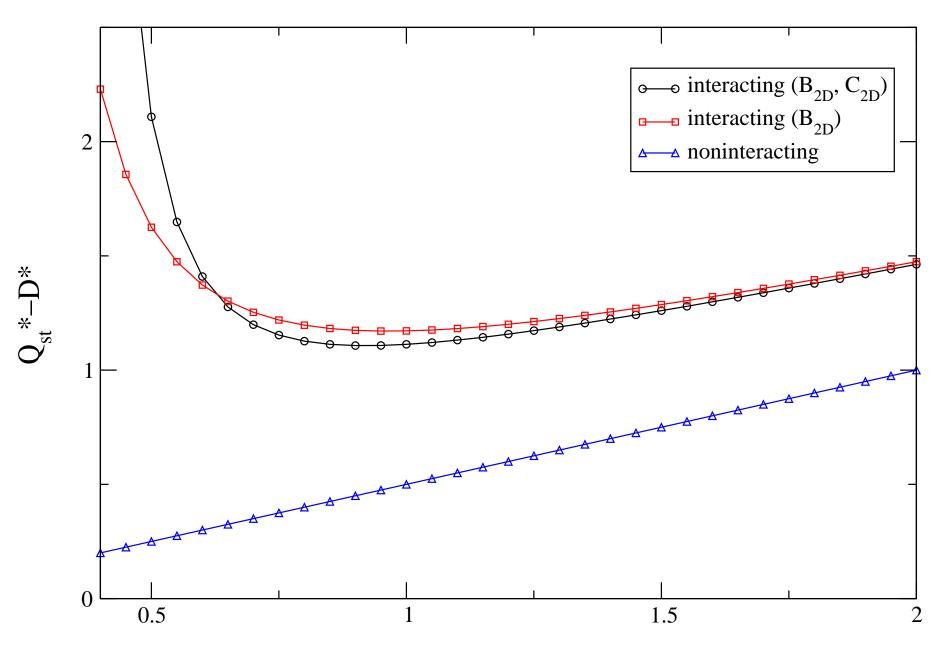
3. D i erence between the reduced isosteric heat and well depth as a function of reduced tem perature in three cases at = 0:1: noninteracting gas (triangle), interacting gas through B_{2D} (square) and interacting gas with B_{2D} and C_{2D} (circle).

4. Threshold pressure of various gases on graphite compared with various experiments discussed in the text. The dashed curves take into account B_{2D} and the full curves include both B_{2D} and C_{2D} .

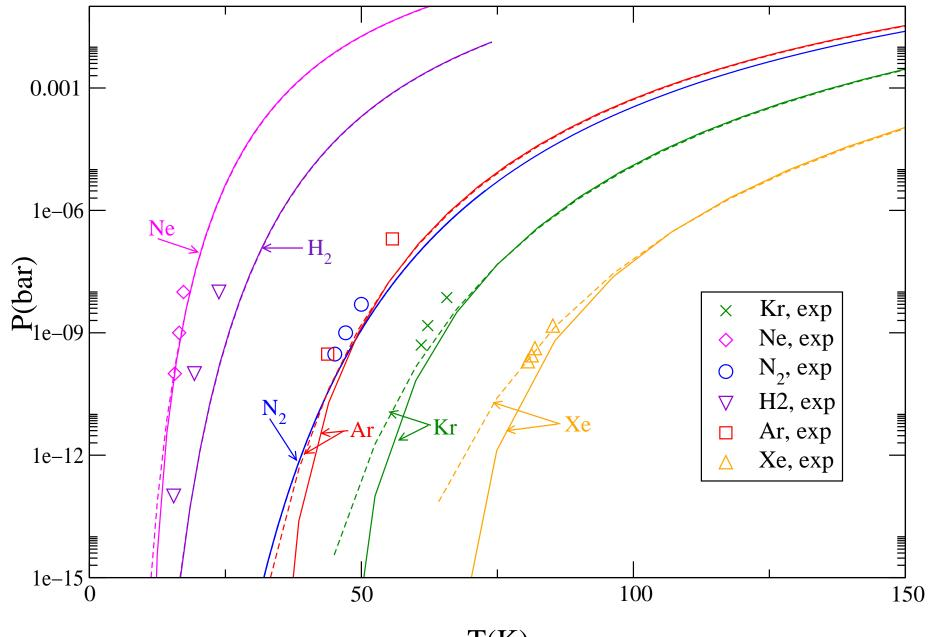
5. Threshold pressure of various gases on Ag (111) compared with various experiments discussed in the text. The dashed curves take into account B_{2D} and the full curves include both B_{2D} and C_{2D} .



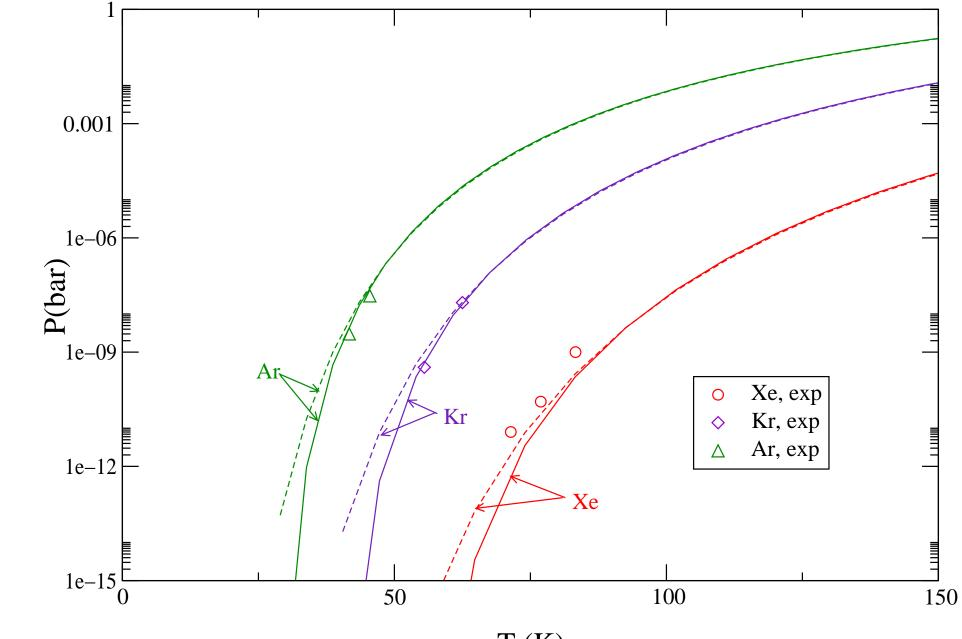




T*



T(K)



T (K)