## R igidity percolation in a eld

Cristian F. Moukarzel <sup>y</sup>

Depto. de F sica Aplicada, CINVESTAV del IPN, Av. Tecnologico Km 6, 97310 Merida, Yucatan, Mexico

(D ated: N ovem ber 5, 2021)

R igidity Percolation with g degrees of freedom per site is analyzed on random ly diluted E rd&s-Renyi graphs with average connectivity , in the presence of a eld h. In the (;h) plane, the rigid and exible phases are separated by a line of rst-order transitions whose location is determined exactly. This line ends at a critical point with classical critical exponents. A nalytic expressions are given for the densities  $n_F$  of uncanceled degrees of freedom and  $_r$  of redundant bonds. U pon crossing the coexistence line,  $_r$  and  $n_F$  are continuous, although their rst derivatives are discontinuous. W e extend, for the case of nonzero eld, a recently proposed hypothesis, namely that the density of uncanceled degrees of freedom is a \free energy" for R igidity Percolation. A nalytic expressions are obtained for the energy, entropy, and speci c heat. Som e analogies with a liquid-vapor transition are discussed.

Particularizing to zero eld, we nd that the existence of a (g + 1)-core is a necessary condition for rigidity percolation with g degrees of freedom. At the transition point  $_{c}$ , M axwell counting of degrees of freedom is exact on the rigid cluster and on the (g + 1)-rigid-core, i.e. the average coordination of these subgraphs is exactly 2g, although  $_{c}$ , the average coordination of the whole system, is smaller than 2g.  $_{c}$  is found to converge to 2g for large g, i.e. in this lim it M axwell counting is exact globally as well.

PACS num bers: 05.70 Fh, 64.60 Ak, 02.10.0 x

#### I. IN TRODUCTION

Scalar Percolation (SP) [1, 2] is a paradigm for the geom etric phase transition that takes place on an initially disconnected lattice of point-like sites, when the density p of present bonds is continuously increased. At the percolation point  $p_c$  the system becomes connected on a macroscopic scale. This may mean that transport can happen across the system (conductivity, uid ow), or that the system becomes correlated on macroscopic scales, i.e. ordered. It is in fact possible to describe magnetic transitions in terms of the percolation of properly de ned clusters [3, 4, 5]. Because of the generality and sim plicity of the concepts involved, this paradigm has found multiple applications in science [1, 2, 6, 7]. In most cases, the physical variables attached to sites are scalars, i.e. each site has one associated degree of freedom.

A generalization of this paradigm considers the case in which there is more than one degree of freedom per site, and has been term ed R igidity Percolation (RP) [8, 9, 10, 11, 12, 13, 14, 15]. In g-RP, each site of a lattice has g degrees of freedom, and each present bond elim inates one relative degree of freedom. The most commonly invoked application of RP deals with the statics of structures. Consider for example the problem of bracing a framework in three dimensions, i.e. rigidly connecting a set of point-like joints by means of rotatable bars. Each joint has three translational degrees of freedom, g = 3, and

each rotatable bar xes the distance between two nodes, thus providing one relative constraint. The question of whether a given set of bars is enough to rigidize a given structure constitutes a classical problem in applied m athem atics, that of G raph R igidity [16, 17, 18]. In statistical physics, bonds (bars) are random ly present with probability p or absent with probability 1 p, and one asks for the typical rigid properties of such structures. Upon increasing the density p of present bonds, the system goes into the rigid phase, characterized by the existence of an extensive rigidly connected cluster. The RP problem becomes fully equivalent to SP when g = 1. SP has a continuous transition in all dim ensions [1]. In two dim ensions the RP transition is continuous but in a di erent universality class [60] than SP. In the M ean Field (M F)  $\lim it$ , RP (g > 1) has a rst-order transition [9, 20]. The situation is rem iniscent of the Potts model, whose MF transition is continuous for q = 2 and discontinuous for q > 2 [21, 22]. Potts models in the presence of eld, and their relation with percolation m odels, have а been studied recently because of possible links with the

decon ning transition in QCD 23,24]. In the presence of a eld, and for large enough q, the Pottsm odel has a line of rst-order transitions ending at a critical point 25,26]. This critical point appears to always be in the Ising universality class.

Nonzero eld values have been considered in scalar percolation studies previously [27, 28, 29, 30, 31, 32, 33]. A eld may be introduced in percolation by allowing for the existence of \ghost bonds" which are present with probability h and connect sites directly to a solid background (or to \in nity"). However, for any nonzero eld there is no SP transition. RP is som ew hat m ore interesting, as we will nd out. In this work, RP is studied on

D edicated to D ietrich Stau er, on the occasion of his 60th birthday.

<sup>&</sup>lt;sup>y</sup>em ail address: cristian@ m da.cinvestav m x

diluted random graphs of the Erd $\phi$ s Renyitype, with average connectivity , in the presence of a eld h. Unlike SP, mean-eld RP has, in the presence of a eld, a line of rst-order phase transitions. This line ends at a critical point with classical critical indices: = 0, = 1=2, = 1 and = 3.

Some of the analysis in zero eld is relevant for the related problem of Bootstrap Percolation (BP) [34, 35, 36, 37], also known as k-core [38] in the eld of G raph Theory [39, 40, 41]. In k-BP [34], all sites with less than k neighbors are iteratively culled. W hat remains, if som ething, is the k-core [38]; a subgraph were all sites have k or more neighbors. In g-RP a site needs at least g bonds in order to be attached to a rigid cluster. Thus the  $\in$  nite" rigid cluster is a subset of the g-core. In Section IIB we will see that an even stronger condition exists for rigidity: g-RP requires the existence of a (g + 1)-core [61].

Our approach starts by deriving an equation of state for the  $\order parameter" R (;h)$ , the probability that a random ly chosen site belongs to the rigid cluster, as a function of , the average num ber of bonds im pinging on a site, and h = H, where H is the applied eld. We will call H or h indistinctly the \ eld " variable. The equation of state, as is custom ary in these cases, is found to accept multiple solutions. Stability analysis is not enough to single out a unique solution. Of central importance in order to lift this multiplicity are r(;h), the average number of \redundant" bonds per site (see later), and  $n_{\rm F}$  , the average number of uncanceled degrees of freedom per site. Their relevance resides in the fact that they must be continuous functions of . Requiring that  $n_F$  (or, equivalently,  $_r$ ) be continuous is enough to identify the physically correct solution.

This work is similar in spirit to previous treatments of RP in zero eld on Bethe lattices 20], ie networks where each site has exactly z random ly chosen neighbors. W e consider the e ect of an external eld, and particularize to random graphs of the Erdøs-Renyitype [42]. The introduction of a eld appears to be much more tractable analytically on Erdos-Renyi graphs than on Bethe lattices, and this is the main reason why most of the results presented here are for  $E rd\phi s - R envi qraphs$ . For these, we are able to derive analytic expression for the densities  $n_F$  of uncanceled degrees of freedom and  $_r$  of redundant bonds for arbitrary values of the eld. How ever in zero eld calculations are also straightforward for Bethe lattices, and allow us to obtain, in an entirely analytic fashion, som e of the results obtained by num erical integration in Ref. [20].

It is known that SP and Potts models are particular cases of a more general Fortuin-Kasteleyn Random – Cluster(RC) model, de ned by a continuous parameter q [43, 44]. SP can be obtained as the q ! 1 lim it of this Random Cluster model and, in this lim it, the logarithm of the partition function coincides with the average number of connected clusters. It seems possible that a sim ilar mapping might exist for RP as well, although it has not been found up to now. However it has been proposed [20, 45] that the number of uncanceled degrees of freedom  $n_F$  is a good \free energy" candidate for RP in zero eld. W hen g = 1, each connected cluster has one uncanceled degree of freedom, so both de nitions coincide in this lim it. W e explore on this idea further in this work.

It is possible to establish a pedagogical parallel between the RP transition and a Condensation transition. One identi es the coordination parameter with an inverse temperature ; the negative of the order parameter R plays the role of the uid volume V (it is also possible to identify R with , the uid density) §2], and the eld H = h = is the uid pressure P. W ithin this analogy, it results natural to argue that requiring the continuity of  $n_F$  in order to identify the physically correct solution R in Rigidity Percolation is equivalent to requiring the continuity of the free energy (giving rise to the M axwell construction) in the Statistical M echanics treatment of condensation transitions at the M F level [46].

It is shown in this work that the idea of identifying  $n_F$  with a free energy for RP leads to consistent results in the presence of a eld as well. In SectionVI it is shown that: 1) the order parameter R is obtained as a derivative of the free energy with respect to the eld, 2) the condition of stability (Section IIIC) may be related to the positivity of a suitable second derivative of the free energy, and, 3) the continuity of  $n_F$  can be cast exactly in the form of M axwell's Rule of E qual A reas on the RP equivalent of a P-V diagram (which is the H-R diagram, see Fig. 7).

This work is organized as follows: The system under consideration is de ned in Section IIA, and its equation of state is derived in Section IIB, establishing its connections with Bootstrap Percolation. In Section IIC the eld is introduced. Section III starts the analysis of solutions of the general equation of state, discussing stability and the existence of a critical point. The concept of redundant constraints is introduced in Section IV A and their density is calculated in Section IV B. This result is used in Section V to determ ine the value <sub>c</sub> where the rstorder transition takes place. In Section V B, the counting of constraints is done on the (g+1)-rigid core in zero eld, both for Erdøs-Renyigraphs and for Bethe lattices. Section VI discusses several consequences of identifying the density of uncanceled degrees of freedom with a free energy, and Section VII contains a discussion of the results.

#### II. SETUP

#### A. Random ly diluted graphs

W e consider graphsm ade of N sites (or \nodes") where each of the N (N 1)=2 pairs of distinct sites is connected by a bond (or \edge") independently with probability p. This de nes 42 an Erd $\phi$ s-Renyi graph with average coordination number = p(N 1). In this work will be taken to be of order one. For large N , a site of this graph is connected to k other sites with poissonian probability  $P_k$  ( ) = e k = k!.

A sappropriate for R igidity Percolation, each node of this graph is regarded as a \body" with g degrees of freedom. For example, rigid bodies in d dimensions have d translational degrees of freedom plus d (d 1)=2 rotational degrees of freedom, for a total of g = d(d + 1)=2. In this work, g is taken to be an arbitrary integer. Each present bond represents one constraint, that is, rem oves one degree of freedom. In order to have a physical representation in m ind, a bond can be though of as a rotatable bar that xes the distance between two arbitrary points belonging to the bodies it connects [15, 47]. For the class of graphs that we consider, at m ost one bond is allowed for each pair of nodes.

A sthe num ber of present bonds grow s, parts of this graph will become \rigidly connected". R igid connectivity of a subgraph m eans (this is our de nition) that the total num ber of degrees of freedom in the system cannot be further reduced by additional bonds connected between nodes of this subgraph. Such subgraphs are custom arily called \rigid clusters". A rigid cluster has no internal degrees of freedom left. W hen the coordination is large enough, the largest rigid cluster encloses a nite fraction of the system 's sites, and rigidity is said to percolate. For low the system is in the exible, or oppy, phase, and there are no extensive rigid clusters.

A rough estimate of the threshold for the appearance of an extensive rigid cluster can be obtained by equating the average number of constraints per site, which is =2, to g. This results in the so called Maxwell estimate [13, 20, 45, 48],  $_{c}^{Maxwell} = 2g$ . This estimate becomes exact in the g >> 1 limit (Section VB).

#### B. The Equation of State in zero eld

Let us now de neC to be the largest rigid cluster in the graph, if one exists. A site in C will be said to be a \rigid site". Let R be the probability that a random ly chosen node ibe in C. In order for it o be in C it is necessary and su cient that it be connected to g or more other nodes j in C. Our de nition of rigidity is thus recursive at this stage.

A site j is rigid and connected to i with probability pR. Therefore i has exactly k rigid neighbors with probability  ${}^{N}_{k} {}^{1}$  (pR)<sup>k</sup> (1 pR)<sup>N</sup> 1 k. For N large and de ning x = R, the probability P<sub>k</sub> to have exactly k rigid neighbors m ay be written as

$$P_k(x) = e^{-x} x^k = k!;$$
 (1)

show ing that the number k of rigid neighbors of a random ly chosen site is a poissonian variable with average  $x = R = \int_{k=0}^{1} kP_k(x)$ . Since a sitem ust have g orm ore rigid neighbors in order to be itself rigid, we conclude that R satis es the self-consistent equation:

$$R = \sum_{k=g}^{X^{1}} P_{k} (R) = G_{g} (R); \qquad (2)$$

where we have de ned

$$G_{m}(\mathbf{x}) = \sum_{k=m}^{X^{k}} P_{k}(\mathbf{x}):$$
 (3)

#### Bootstrap Percolation, or k-core

Let us now brie y discuss the related problem of B ootstrap Percolation [34] or k-core[38]. We want to assess the probability BP (g + 1) that a random ly chosen site i be part of the (g + 1)-core. A ssum e this is the case. By following one of its links, a neighbor j is reached. j m ust have at least g other neighbors. We call these neighbors of j, other than the site i from which we arrived at it, the \outgoing" neighbors of j. Each of these in turn m ust have g orm ore outgoing neighbors, and so on. M ore form ally, let us de ne the property of g-outgoingconnectedness (g-OC) in the following (recursive) way: A site is g-OC if g or m ore of its outgoing neighbors also are.

On graphs of the Erdøs-Renyi type, the probability to have k outgoing neighbors is the sam e as that to have k neighbors altogether, i.e.  $P_k$  () (Eq. (1)). This is so because links are independently present. Letting  $\hat{R}$  be the probability that a site be g-OC, by the sam e reasoning as in the previous Section we conclude that a random site is connected to exactly k outgoing g-OC neighbors with probability  $P_k$  ( $\hat{R}$ ). Thus  $\hat{R}$  satis es the sam e self-consistent equation (2) as R does in the RP problem with g degrees of freedom, i.e.

$$\hat{\mathbf{R}} = \mathbf{G}_{g}(\hat{\mathbf{R}}): \tag{4}$$

Notice that, by requiring that each site in a tree have g or more g-OC neighbors we ensure that all sites, except perhaps for the top one, have (g + 1) or more neighbors. The probability BP (g + 1) that the top site itself has g + 1 or more neighbors (which are g-OC) is then given by

$$BP(g+1) = G_{a+1}(\hat{R}) = \hat{R} P_{a}(\hat{R}):$$
(5)

This expression gives the density of the (g + 1)-BP in nite cluster, (or (g + 1)-core) at the point where it rst appears [34, 39, 41]. So one must rst solve (4) in order to obtain  $\hat{R}$  as a function of , and then use (5) to nd BP (g + 1). Num erical results [63] show that (5) is exact for large N.

W e see that the (g + 1)-core density P B (g + 1) is som ewhat smaller than  $\hat{R}$  whenever  $\hat{R} > 0$ , while  $\hat{R}$  in turn satis es the same equation as the density R of rigid sites in g-RP. Later in Section V B we will see that in zero

eld, whenever there is a g-rigid cluster, it contains as a subset the (g + 1)-core.

# ${\tt C}$ . Equation of State in the presence of a ghost $${\tt eld}$$

We now introduce a \ghost eld" H that couples to the order parameter R, in the following way [32]: in addition to the \normal" bonds of our graph, a number N H = N h of \ghost-bonds" are assumed to exist, each connecting one site to a unique rigid background [64]. Each ghost bond provides one constraint, i.e. removes one degree of freedom. Multiple occupation is allowed, so that a random site is connected to the background by n ghost bonds with poissonian probability  $P_n$  (h) = e  ${}^h h^n = n!$ .

It is easy to see that all extensive rigid clusters are rigidly connected to the background. From now on, a site is said to be rigid if it is rigidly connected to the background, either directly through ghost bonds, or indirectly through rigid neighbors.

If a site has n g ghost edges connecting it to the background, then it is rigid. O therwise if n < g, it is rigid if it has, in addition to these n ghost bonds,  $(g \ n)$  or more rigid neighbors. Thus using (1) we may write, in the presence of a eld h = H,

$$R = \begin{array}{ccc} X^{2} & X^{1} & X^{2} \\ P_{n} (h) + & P_{n} (h) \\ n = g & n = 0 \\ \end{array} \begin{array}{c} X^{1} & X^{2} \\ P_{k} (R) \\ k = g \\ n \end{array}$$
(6)

A fter a simple resumm ation, this expression reads

$$R = G_{q} (R + h);$$
(7)

with  $G_g$  given by (3). Eq. (7) generalizes (2) in the presence of a eld, and is the equation of state for our problem .

The simplicity of (7) is one of the reasons leading us to study this particular (Poissonian) de nition of the eld. O ther eld de nitions, like for example assuming that each site is rigidly attached to the background with probability h, or other random graph structures like B ethe lattices [20] are also tractable with the m ethods used here, but the algebra becom es m ore com plicated.

Clearly y = (H + R) plays the role of a \W eiss eld" in the MF equation for a ferrom agnet. By analogy we may thus identify as the inverse temperature, and H as the magnetic eld. It is illustrative to take notice of the sim ilarities between (7) and other MF equations. For the Potts m odel [49],

$$m = q(m + h);$$
 (8)

where is the inverse temperature, m is the magnetization, h = H is the external eld, and  $_{q}(y) = (e^{y} - 1) = (e^{y} + (q - 1))$ .

Notice that when g = 1 (Scalar Percolation), (7) gives  $G_1(y) = 1$  e <sup>y</sup>, the same as (8) for q = 1. This is of course just a consequence of the known equivalence between Scalar Percolation and the q! 1 lim it of the Potts m odel[43, 44].

However, the archetypal example of a storder transition with a two-parameter phase space is the condensation transition [46], described at the M ean-Field level by the Van der W aals equation. The reduced form of the Van der W aals equation can be written as

$$= (( + P));$$
 (9)

where  $(y) = 27y^2 = (y + 8)^2$ , P is the pressure, is the inverse tem perature and  $= 3^2$  with the number density. has the same general features as G and , namely it starts at zero, grows sharply, and saturates for large values of its argument. Therefore all three systems give rise to the same phenom enology, including of course sharing the same (classical) critical indices at their critical points.

W ithin an analogy with a condensation transition, in the RP problem plays the role of an inverse temperature, while H = h = p plays the role of a pressure.

### III. ANALYSIS OF SOLUTIONS

In this Section, the solutions of our equation of state (7) are discussed. In order to obtain R (;h) num erically for given and h, one m ight for example iterate (7) until a desired num erical accuracy is reached. This procedure was used in Refs [19, 20]. How ever in this work the following alternative procedure was preferred: given h > 0 xed, and for a sequence of values of y > h, evaluate

$$\begin{cases} 8 \\ < R = G_{g}(y) \\ \vdots \\ = (y \quad h) = G_{g}(y) \end{cases}$$
(10)

thus de ning R (; h) in plicitly. In this way one obtains the results displayed in Fig. 1. This procedure allow s us to obtain all solutions of (7), while the iterative procedure mentioned above only provides the stable branches.

In zero eld, R=0 is a solution  $8\,$  and 8g. If  $\,$  is large enough, nontrivial solutions  $R\,>\,0$  exist as well. If  $h>\,0$  one has on the other hand that  $R\,>\,0.8\,$  .

In the SP case (g = 1),  $G_1(x) = 1 \exp(x)$ . Thus if h = 0 a non-zero solution for R rst appears at  $_c = 1$ . Above  $_c$  one has R (1). In this case there is a continuous transition at = 1, a well known result for scalar percolation on random graphs [42]. If h > 0 there is no transition (Fig. 1).

A richer behavior is found for the RP case (g > 1), as shown in Fig.1 for g = 2. In this case , as given by Eq. (10), m ay no longer be a monotonous function of y, and, for this reason, R becomes a multivalued function of

. This allows for the existence of a  $\,$  rst-order transition. The physical considerations which lead to the identication of the correct transition point will be discussed in Sections IIIC and V .

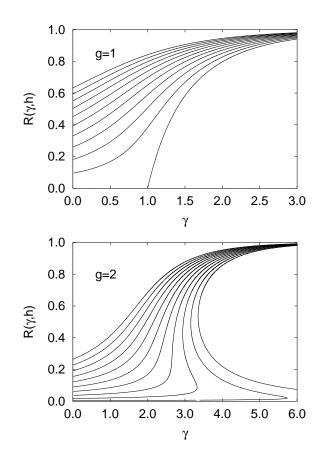


FIG.1: The density R of \rigid sites" as given by Eq. (7), for g = 1 (scalar percolation, top) and g = 2 (rigidity percolation, bottom). The eld takes the values (from right to left): h = 0.0;0.1;0.20;:::;1.0. For g = 2 the critical eld is  $h_c = 0.287$ .

### A. Spinodal Points

The condition that as given by Eq. (10) be stationary in x reads

$$G_{g} \quad x \frac{\partial G_{g}}{\partial x} = 0; \qquad (11)$$

and has two solutions  $x^s$  (g;h) for all h sm aller than a critical value h (g). These two solutions in turn de ne  $s^s$ , which are turning points for R (;h) (See Fig.2). In the interval  $s^s < s^s$ , R (;h) has three solutions, two of which are stable as we show next. Therefore a discontinuous -driven transition takes place when h < h (g). R ight at h = h the transition becomes continuous (See Section IIIB), while for h > h (g), R is a sm ooth function of and no transition occurs.

The thresholds  $^{\rm s}$  can be identi ed as spinodal-points, as rst discussed in 20]. The true rigidity percolation transition happens at a value  $_{\rm c}$  (g;h) that lies in between the spinodals, and which we analytically determ ine later in Section V.

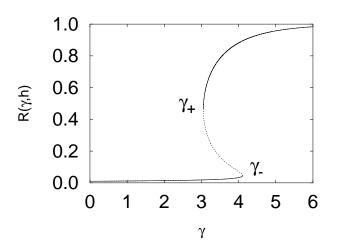


FIG.2: For all g > 1, the order parameter R as given by (10) becomes multivalued for small values of the eld h. The branch joining the spinodals (dashed) has dR=d < 0 and is thus unstable. The uppermost and lowerm ost branches (solid) are stable. In this example, g = 2 and h = 0.15. For zero eld the spinodal goes to in nity, and the branch 0 collapses onto the R = 0 solution, which is stable for all .

## B. Critical Point

W hen h takes a critical value h, the spinodals  $x^s$  coalesce onto an in exion point where  $(G_g(x + h))=(x + q)$  equals  $G_g=x$  (since Eq. (11) holds). The critical point fh; ;R g is thus de ned by

$$\frac{\varrho^2 G_g}{\varrho x^2} = 0$$
 (12a)

$$\frac{\partial G_g}{\partial x} = \frac{G_g(x + h)}{x} = \frac{1}{x}$$
 (12b)

For h > h there is no phase transition. Using Eq. (7), and de ning y = x + h, these two equations can be solved exactly. The critical point turns out to be

$$y = g 1$$

$$= fP_{g 1}(g 1)g^{1} = e^{g 1}(g 1) \models (g 1)^{g 1}$$

$$R = G_{g}(g 1) = e^{1 g^{P}} \frac{1}{k=g}(g 1)^{k} = k!$$

$$h = y \quad x = g \quad 1 \quad R$$
(13)

For the scalar case (g = 1) this gives h = R = 0 and = 1 in accordance with the fact [42] that for zero eld there is a continuous transition at  $_{c} = 1$ . Forg = 2 one nds

For large g, and approximating n!  $(n=e)^n (2 n)^{1=2}$  one sees that  $/ g^{1=2}$ , while h g and thus H  $g^{1=2}$ . This means that in the limit g >> 1 m ost constraints are eld-constraints at the critical point.

#### 1. Critical Indices

The RP transition on random graphs is similar to other MF transitions with rst-order lines, as discussed in Section IIC. Thus it can be concluded that RP must have classical critical indices: = 1=2, = 3 and = 1. For completeness we show that this is indeed the case by deriving the critical indices brie y in AppendixB.

## C. Stability analysis

Stability can be analyzed if Eq. (7) is interpreted as a recursion relation,

$$R_{t+1} = G (R_t + h); \quad t = 0; 1; :::; 1; \quad (15)$$

for xed and h. Assume R (; h) is a xed point of Eq. (15), i.e. R = G(R;h). This xed point is stable if

$$\frac{\partial G(R+h)}{\partial R}_{;h} = \frac{\partial G(x+h)}{\partial x}_{x=R} < 1: (16)$$

Since  $G^{0}(y) = P_{g-1}(y)$  we conclude that the stability condition reads

$$P_{q-1}(y) < 1;$$
 (17)

with y = x + h as de ned previously.

A more useful form results if one notices that, if R > 0, Eq. (16) is equivalent to requiring that dR = d > 0. In fact,

$$\frac{dR}{d} = \frac{dG}{dx}\frac{dx}{d} = G^{0}\frac{d}{d} (R) = G^{0} R + \frac{dR}{d}$$

$$) \frac{dR}{d} (1 - G^{0}) = G^{0}R$$
(18)

and since  $G^0 > 0.8x > 0$ , we conclude that a nontrivial xed point R (;h) > 0 of Eq. (5) is stable if and only if dR = d > 0.

This condition has a simple physical meaning: increasing the average connectivity should not decrease the rigid density R. A similar stability condition holds for

uids, namely that the coe cient of therm al expansion be positive.

### 1. Scalar Percolation (g = 1)

In zero eld, R = 0 is a solution of Eq. (7), thus a xed point of Eq. (15), 8g. If g = 1, stability (Eq. (17)) requires that  $P_0 = e^{-R} < 1$ . Thus the trivial solution R = 0 becomes unstable for > 1, where the nontrivial solution (stable because dR = d > 0. See Fig.1) rst appears. This situation is typical of continuous transitions; the ordered solution appears exactly at the point where the param agnetic solution becomes unstable.

W hen h > 0 there is only one solution for Eq. (7), and it is stable for all since dR = d > 0 (Eq. (18)).

#### 2. Rigidity Percolation (g > 1)

For g > 1 the situation is more interesting, as several stable solutions of Eq. (7) can coexist. If h < h, Eq. (7) has three solutions (see Fig.2) in the range  $s > s_+^s$ . The branch joining the two spinodal points can be discarded since it is unstable (because dR = d < 0). However the other two branches (solid lines in Fig. 2) are stable so that there is coexistence of two stable solutions for  $s > s_+^s$ . Thus the system undergoes a -driven rst-order transition som ewhere between the spinodals. The precise point  $_c$  at which the system switches from one stable solution to the other is uniquely de ned by a continuity requirement, as we elaborate later in Section V.

The h = 0 case is similar, however in this case the lowest stable branch collapses onto the trivial solution R = 0, while the spinodal goes to in nity.

#### IV. ZERO MODES, REDUNDANT AND OVERCONSTRAINED BONDS

In this Section the counting of uncanceled degrees of freedom and the useful notions of redundant and overconstrained bonds are discussed. These will be of central im portance in our subsequent treatment of the RP problem.

#### A. De nitions

We consider a graph m ade of N sites, each with g degrees of freedom, and for the m om ent assume that h = 0, i.e. there are no ghost-eld constraints. Each present bond rem oves one degree of freedom from the system, unless it is a redundant bond. A redundant bond (or constraint) is one that links two nodes which were already rigidly connected, as for exam ple nodes i and j in F ig. 3. The addition of a redundant constraint does not reduce the num ber of degrees of freedom in the system. Thus the balance of degrees of freedom reads

$$N_F = Ng E + B_r; \qquad (19)$$

where N  $_{\rm F}$  is the number of uncanceled degrees of freedom [65], E is the number of bonds in the graph, and B  $_{\rm r}$  is the number of redundant bonds.

For an Erd $\phi$ s-Renyigraph one has hE i = N=2. De ning hB<sub>r</sub>i =  $_r$ N=2, the average density n<sub>F</sub> ( ) of zero m odes per site is written

$$n_{\rm F}$$
 () =  $\frac{h_{\rm F} i}{N} = g - \frac{1}{2} [$  r()]: (20)

Let us assume that b is a redundant bond. This means

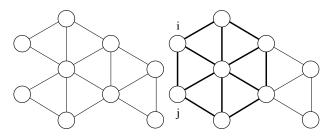


FIG. 3: In this two dimensional example, each node (circle) represents a point that has two positional degrees of freedom, while each bond xes the distance between two points and thus provides one constraint. The graph on the left still has three remaining degrees of freedom: two translations and one rotation. Bond ij (right) is a redundant bond, because it connects two nodes which were already rigidly connected. A fler adding bond ij, the bonds that provided the rigid connection between i and j become overconstrained (thick lines). A ny one of these can be rem oved w ithout altering the number of remaining degrees of freedom, which still equals three. The graph on the right has one redundancy, but 12 overconstrained bonds.

that its two end-nodes are rigidly connected even if b is rem oved. Let  $B_{\rm b}$  be the subset of bonds that, in the absence of b, provide rigidity to its two end-nodes. A fter adding b, any of the bonds in  $fB_{\rm b}$  + bg (thick lines in F ig. 3) can be rem oved w ithout altering the total num ber of degrees of freedom N $_{\rm F}$ . The subset of bonds  $fB_{\rm b}$  + bg is said to be overconstrained. From a physical point of view, the overconstrained bonds m ay be de ned as those that carry an internal stress because of the addition of a redundant bond b that has a length-m ism atch.

P lease notice the important di erence between the number of redundancies and the number of overconstrained bonds: when adding a redundant bond (like ij in Fig. 3) the number of redundancies  $B_r$  always increases by exactly one. How ever the number of overconstrained bonds may increase by more than one. In the example shown in Fig. 3, the number of overconstrained bonds increases by twelve.

We then conclude that, when adding any bond to a graph, the number of redundancies  $B_r$  will either increase by one (if the chosen sites were rigidly connected) or stay unchanged (if not), in which case the number of zero modes  $N_F$  will either stay unchanged or decrease by one. This implies that the densities  $_r$  of redundant bonds and  $n_F$  of zero modes must be continuous functions of the density of present bonds. The density of

overconstrained bonds, on the other hand, needs not be continuous.

Let us now discuss how the balance of degrees of freedom is modi ed by ghost- eld bonds (SectionIIC). If a site has n < g present ghost edges connecting it to the rigid background, then it contributes with  $(g \ n)$  degrees of freedom to Eq. (19). If on the other hand it is connected to the background by n g ghost bonds, then this site has no degrees of freedom left to contribute to Eq. (19). The e ective number g (h) of remaining degrees of freedom contributed by an average site is thus

$$g_{e} (h) = \begin{cases} X^{g} \\ (g \ n)P_{n}(h) \\ g = g(1 \ G_{g+1}(h)) h(1 \ G_{g}(h)); \end{cases} (21)$$

where  $G_g$  is de ned by  $\beta$ ). Taking this result into account, in the presence of a eld h we now have that

$$n_F(;h) = q_e(h) \frac{1}{2} [r(;h)]:$$
 (22)

Notice that  $n_F$  and  $_r$  are trivially related through the addition of a known function of  $\,$  and h. Therefore the know ledge of either  $n_F\,$  or  $_r\,$  provides exactly the same  $\,$  physical inform ation about the system .

The importance of (22) is twofold: in the  $\;$  nst place, as discussed above,  $n_{\rm F}$  and  $_{\rm r}$  must be continuous functions of . A similar reasoning allow sone to conclude that they must also be continuous functions of h. The continuity of  $_{\rm r}$  and  $n_{\rm F}$  is a key property, and will be used later in Section V to select the physically correct solution of (7) whenever indeterm inacies arise. Secondly, in Section V I it will be argued that  $n_{\rm F}$  can be identified with the logarithm of the partition function for the RP problem , and the consequences of such identification will be discussed. A lthough this identification is not necessary for solving the RP problem , it provides interesting additional insight into this problem insofar it helpsmaking a link with therm of optimes.

#### B. Calculation of $_{\rm r}$

We now show how the density r(;h) of redundant bonds is calculated. O by output when = 0 there are no redundant bonds, i.e. r(=0;h) = 0, so we can write

$$r(;h) = \int_{0}^{Z} \frac{\theta r}{\theta h} d;$$
 (23)

where the integral is done along a path of constant h. In Appendix A we show [66] that

$$\frac{\partial hB_{r}i}{\partial h}_{h} = hB_{ov}i; \qquad (24)$$

where  $hB_{ov}i$  is the total number of overconstrained bonds in B. Consider two random ly chosen sites i and

j. As discussed in Section IV, a bond  $b_{ij}$  is overconstrained if i and j are rigidly connected to the background, even in the absence of this bond. On a random graph, this happens with probability  $R^2$ . Thus a bond is present and overconstrained with probability ( =N ) $R^2$ , and therefore the average number of overconstrained bonds is  $hB_{ov}i = R^2N = 2$ . We can now write Eq. (24) as

$$\frac{\underline{\theta}_{r}}{\underline{\theta}_{h}} = R^{2}; \qquad (25)$$

so that now Eq. (23) reads

$$r(;h) = R^{2}(;h)d:$$
 (26)

Notice that, while (23) and (24) are exact for arbitrary graphs, (25) only holds under the assumption that two neighboring sites i and j are independently rigid with probability R. Thus in deriving (26), correlations have been ignored. This is correct on random graphs of the type considered here, but fails on nite dimensional lattices.

It is not im mediately obvious how (26) can be integrated since we do not have an explicit expression for R as a function of . However using x = R = y h one can write  $R^2d = R dx x dR = (R (y h) (R = (y)) dy, where$  $<math>R = G_g(y)$  as given by (7). A fier integrating by parts,

$$f_{r} = 2 G_{g}(y)dy (y h)G_{g}(y)$$
 (27)  
 $y=h$ 

Using (3), Eq. (27) can be integrated to give

$$r = f(y + h \quad 2g)G_{g}(y) + 2gP_{g}(y)g_{y=h}^{y=x+h}$$
  
=  $(y + h)G_{g}(y) \quad 2hG_{g}(h) + 2g[G_{g+1}(h) \quad G_{g+1}(y)]$   
(28)

This expression enables us to calculate the density of redundant bonds analytically. In previous work on Bethe lattices [20], (26) was solved in zero eld by numerical integration, using for this purpose the values of R that result from iteration of (2). Although the algebra becomes slightly more com plicate, the approach used here to calculate  $_{\rm r}$  is applicable to Bethe lattices as well. Later in Section V B we present some results for Bethe lattices.

#### 1. The density of zero modes

Using (7), (21), (22), and (28) we can write

$$n_{\rm F}$$
 (;h) =  $\frac{1}{2}$  (R<sup>2</sup> 1) + (h g) (R 1) + gP<sub>g</sub>(y) (29)

where y = x + h = R + h = (R + H). Because of (22), continuity of  $_r$  im plies that of  $n_F$ .

### 2. A consistency check

In the limit ! N, allbonds are present and there are no remaining degrees of freedom, i.e.  $n_F$  ! 0. It is easy to verify that Eq. (29) indeed satis es this condition.

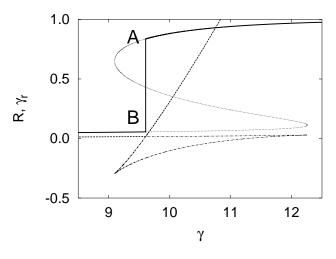


FIG. 4: The density of redundant bonds r (thick dashed) describes a M axwell loop (dot-dashed) whose crossing point de nes the location of the true transition. A fier discarding the unphysical loop, the density R of rigid sites (thick solid) jum ps at the transition between A and B, but r is continuous. Show n is an example with q = 10 and h = 5.

V. LOCATION OF THE TRANSITION POINT

#### A. The general case

The value  $_{c}$  (h) where the transition takes place is univocally determ ined by the requirement that  $_{r}$  be a continuous function of . In order to see how this works, in agine that for a given h < h one lets h < y < 1 and calculates  $_{r}$  (y;h) (Eq. (28)) and (y;h) (Eq. (10)), thus obtaining a plot of  $_{r}$  vs (Fig.4). In doing so one nds that  $_{r}$  describes a loop (sometimes called a \M axwell loop" in Statistical M echanics).

The existence of a crossing point in plies that two values  $y_{\rm A}$  and  $y_{\rm B}$  exist such that

$$f(y + h - 2g)G_g(y) + 2gP_g(y)g_{y=y_A}^{y=y_B} = 0;$$
 (30)

where  $y_{A,B} = {}_{c}(h)R_{A,B} + h. Eq. (30)$  cannot be solved analytically in general, however it is easily solved num erically (by iteration) for each value of h and g, to obtain  ${}_{c}(g;h)$ . In this fashion the location of the coexistence line can be calculated to arbitrary precision (Fig. 5). At the transition point  ${}_{c}(h)$  the order parameter R jumps (Fig. 6a), but the density of redundant bonds  ${}_{r}$  is continuous (Fig. 6b).

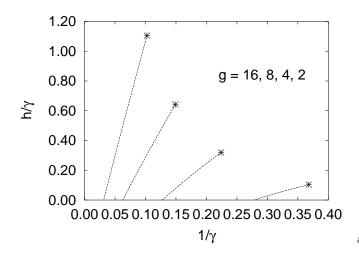


FIG. 5: Coexistence lines (lines of rst-order phase transitions(dashed) in the space de ned by the two intensive parameters of Rigidity Percolation: the  $\$  eld" H = h= and the  $\$ tem perature" 1=, for several values of the number g of degrees of freedom per site. The critical point, de ned by (13), is indicated with an asterisk. For all g 2, i.e. for Rigidity Percolation, this critical point has classical indices = 0, = 1=2, = 1 and = 3. The case g = 1 (Scalar Percolation, not shown) has its critical point at = 1 and H = 0, and belongs to a di erent universality class, with = 1, = 1, = 1 and = 2.

## B. The case of zero eld. M axwell counting on the (g+1)-rigid-core

For zero eld one has that R = 0 for < c. Eq. (26)then in plies that r = 0 for c. At the transition point c, a rigid cluster suddenly appears that contains a fraction  $R_c$  of the graph. In zero eld, Eq. (30) reads

$$(x_c 2g)R_c + 2gP_q(x_c) = 0;$$
 (31)

where all quantities are evaluated in the rigid phase (R and y are zero in the oppy phase).

E ven this simpler equation does not adm it analytic treatment. However, very precise solutions can be obtained num erically as described already. Table I contains som e examples.

P lease notice that  $_{\rm c}$  is smaller than the value 2g needed for global balance of constraints and degrees of freedom . However, all degrees of freedom belonging to sites on the rigid cluster (which appears suddenly at the transition point) are by de nition canceled out by constraints. Moreover, since for zero eld the number of redundant constraints per site is exactly zero at the transition (See Fig. 6), one concludes that the average number of bonds per site, for sites on the rigid cluster, must be exactly 2g at  $_{\rm c}$ . The conclusion is then that sites on the rigid cluster have more bonds than average.

This observation may be form alized in the following way. Using  $R = x, R = \int_{k=g}^{1} P_k(x) \text{ with } P_k(x) = e^{-x}x^k = k!$ , and  $xP_k(x) = (k+1)P_{k+1}(x)$ , condition (31) can be writted writted with the second second

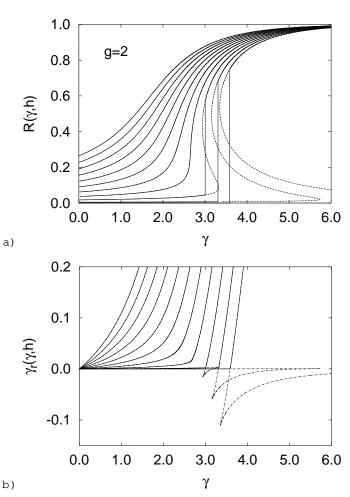


FIG.6: a) The nalvalues for the density of rigid sites R (thick lines). The transition point  $_{\rm c}$  (h), where R undergoes a discontinuous jump, is determined by the physical requirement that the density of redundant bonds  $_{\rm r}$  (b)) be continuous. In this example g = 2 and (from right to left): h = 0:0;0:1;0:20;:::;1:0. For g = 2 the critical eld is  $h_c = 0.287$ .

ten

$$\dot{X}^{k}$$
 (2g k)P<sub>k</sub>(x) = 0; (32)

which in turn implies

$$\frac{P_{1}}{P_{k=g+1}^{k=g+1}kP_{k}(x)} = 2g:$$
(33)

This sum counts the number of rigid neighbors for sites on the (g+1)-rigid-core, that is, the subgraph of the rigid cluster that has minimum coordination (g+1). Eq. (33) m eans that the (g+1)-rigid-core has an exact balance of degrees of freedom.

C learly, the rigid cluster may also contain sites not in the (g + 1)-rigid-core. W hen these are considered, it is possible to see that the balance of constraints and degrees of freedom is still respected.

| g   | ം <b>(g)</b>           | discontinuity R $_{\rm c}$ |
|-----|------------------------|----------------------------|
| 2   | 3:58804747296539 :::   | 0:74915378510250 :::       |
| 3   | 5:7549256115462 :::    | 0:8812398370507 :::        |
| 4   | 7:84295819428849 :::   | 0:933538491167168 :::      |
| 5   | 9:89551361859910 :::   | 0:959638549916489 :::      |
| 6   | 11:9288724790262765 :: | : 0:974275720961391 :::    |
| ! 1 | 2g                     | 1:0                        |
|     |                        |                            |

TABLE I: The R igidity Percolation threshold coordination  $_{\rm c}$ , and the jump in the rigid cluster density R  $_{\rm c}$  on E rd $\phi$ s-R enyi random graphs, obtained from solving (31) for several values of g, the number of degrees of freedom per site.

#### The case of large g

An analytic solution of Eq. (31) is possible (though som ew hat trivial) in the g >> 1 lim it. In this case  $P_g$  ! 0 and  $R_c$  ! 1, i.e. there is a jump from R = 0 to R = 1at the transition point. P lugging these observations into (31) one gets, for zero eld,

$$_{c} = 2g \qquad g >> 1:$$
 (34)

This means that the rigid transition happens exactly at the point where global balance between constraints and degrees of freedom is attained. In other words, at  $_{\rm c}$  M axwell counting is exact on the rigid cluster for all g, while for g >> 1 it is globally exact as well.

#### Bethe lattices

A graph where each site has exactly z random ly chosen neighbors is topologically equivalent to a Bethe lattice, except for nite-size corrections. When this system is random ly diluted, one obtains what is called \random bond m odel" in Ref. [20], in which each of the z bonds on a site is present with probability p. W e will only state the nal results for this system. In zero eld the transition point  $p_c$  is determined by

$$X^{z} (j \quad 2g)Q_{j}^{(z)}(x_{c}) = 0;$$
(35)

where x = pT,  $Q_j^{(z)}(x) = \sum_{j=1}^{z} x^j (1 - x)^{z-j}$  and T satis es the recursive equation [19]

$$T = \int_{j=g}^{X} P_{j}^{(z \ 1)}(x): \qquad (36)$$

The transition condition (35) gives rise to a polynom ial equation which is easily solved for small values of g and z. For g = 2 and z = 5 the corresponding quadratic equation results in  $p_c = 0.83484234$ . For g = 2 and z = 6 a cubic equation is obtained, and its solution is

 $p_c = 0.656511134$ . This last value is consistent with but more precise than  $p_c = 0.656$  as obtained in previous work [19] using num erically exact m atching algorithms for RP [47, 50].

## VI. RELATION BETW EEN $n_{\rm F}$ AND A FREE ENERGY

In this Section, the consequences of making the identication  $n_{\rm P}$  ! (log Z)=N are explored. It has been shown some time ago that SP can be mapped onto the q ! 1lim it of the Potts model[43, 44]. This mapping allows one to draw a parallel between an equilibrium therm odynam ic transition (Potts) and percolation, which may be described as a purely geometric transition. One of the outcom es of this equivalence is the identi cation of the total number of clusters in percolation as the logarithm of the partition function for the resulting Potts model. The existence of this mapping has had profound im pact on our understanding of scalar percolation, e.g. by allow ing the exact calculation of percolation critical indices in two dimensions [2]. No equivalent mapping has been found for RP yet. How ever it has been suggested [20, 45] that a possible generalization for the free energy in RP for zero eld is the total num ber of rem aining degrees of freedom (zero modes or oppy modes). In the g = 1 case of RP each cluster has one rem aining degree of freedom, thus the SP result is recovered.

In Section IV it was shown that  $n_{\rm F}$  (equivalently  $_{\rm r}$ ) has to be continuous. This was used in Section V to locate the point  $_{\rm C}$  where the  $\,$ rst-order transition happens. Thus  $n_{\rm F}\,$  plays a role similar to that of the G ibbs free energy, which is also a continuous function of its intensive param – eters. In this section we add further evidence supporting the identication of  $n_{\rm F}\,$  as the logarithm of the <code>\partition</code> function, or free energy, for the RP problem on random graphs. We demonstrate that the ansatz  $Z_{\rm RP}$  /  $e^{N n_{\rm F}}\,$  is consistent also in the presence of a  $\,$ eld, and show how several them odynam ic quantities result from derivatives of this free energy.

In Appendix A 1 it is shown that the derivatives of  $n_{\rm F}$  are

$$\frac{@n_{\rm F}}{@}_{\rm h} = \frac{1}{2} ({\rm R}^2 \ 1)$$
(37a)

$$\frac{\varrho_{n_{\rm F}}}{\varrho_{\rm h}} = R \quad 1; \tag{37b}$$

A sexpected, the order parameter R results form deriving the logarithm of the partition function with respect to the eld-like parameter, up to a constant shift.

Error Error (27) and faith arr and abtain

From Eqns. (37) we furtherm ore obtain

$$\frac{\partial n_{\rm F}}{\partial \theta_{\rm H}} = \frac{1}{2} ({\rm R}^2 \ 1) + {\rm H} ({\rm R} \ 1)$$
(38a)

$$\frac{\varrho n_{\rm F}}{\varrho \rm H} = (R \ 1): \tag{38b}$$

## A. Maxwell's Rule of Equal A reas

The continuity requirem ent (30) employed in this work to locate the true transition point  $_{\rm c}$  is analogous to the condition that the free energy be continuous, as noted in previous work [20]. The continuity of an appropriate therm odynam ic potential is discussed in elementary statistical mechanics textbooks in connection, for example, with Van der W aals' equation [46, 51], where it is used as a criterion to locate the transition. The continuity condition for our RP problem is written in general as

$$dn_{\rm F} = 0; \qquad (39)$$

where A and B are the two phases that coexist at the

rst-order transition (see Fig.4). Clearly (30) is the particular case of (39) for which the integration is done along a path of constant eld. Choosing a path A ! B on which is constant instead, it is easy to put (39) in the form of the fam ous M axwell's \rule of equal areas". Start from

$$0 = \sum_{A}^{Z_{B}} \frac{\partial n_{F}}{\partial h} dh; \qquad (40)$$

where the integral is done along an \isotherm " (a line of constant ). A fler using (37b) and integrating by parts, this reads

$$h(R_B R_A) = h(R; )dR; \qquad (41)$$

where  $h(R;) = G_{q}^{1}(R) = R$ .

Eq. (41) is equivalent to the condition P ( $V_B = R_B^B P$  (V;T)dV for a uid, i.e. M axwell's rule. Fig.7 serves to illustrate the fact that the areas above and below the horizontal coexistence line are equal, as (41) requires.

#### B. Energy, Entropy, and W ork

In the following we will assume that  $n_F$  (Eq. (29)) is the logarithm of the partition function, i.e.  $n_F = f$ with f a free-energy density, and = 1=T the inverse tem perature. The energy density e is then

$$e = \frac{\varrho_{\rm R_F}}{\varrho_{\rm H}} = \frac{1}{2}(1 \ {\rm R}^2) + {\rm H}(1 \ {\rm R}):$$
 (42)

The entropy per site s turns out to be

$$s = \frac{\theta f}{\theta T}_{H} = n_F + e = g \mathbb{P}_g (y) (\mathbb{R} \ 1)];$$
 (43)

From the rst law of thermodynamics, and using Eqns. (42) and (43), we conclude that, in an in nitesimal

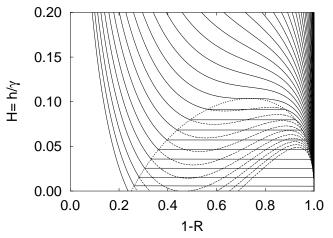


FIG.7: Thisplot of the eld H versus the order parameter R for R igidity Percolation (g = 2 in this example) is the equivalent of a P-V diagram for uids. Shown are the \isotherm s" (solid lines) along which the coordination number is constant. The thick dashed line delim its the \coexistence" region, and was obtained by solving (41) numerically. The areas delim ited by the thin dashed lines above and below the (solid) horizontal coexistence line are equal.

transform ation, the  $\work$ " done by the system against the environm ent is:

$$dw = dq \quad de = \frac{1}{-}ds \quad de = \frac{1}{-}\frac{\partial n_F}{\partial H}dH = (R - 1)dH$$
 (44)

The analogous of the constant-pressure heat capacity for a uid is in our case the constant-eld heat capacity

$$c_{H} = \frac{@s}{@}_{H} = \frac{2@e}{@}_{H} = \frac{y^{2}P_{g-1}(y)}{1 P_{g-1}(y)};$$
 (45)

which is nonnegative by (18), and diverges as  $j = j^1$ at the critical point. This of course should not be taken to mean that = 1, since it is the constant-density heat capacity what de nes (For a discussion see Ref. §2]). The constant- eld heat capacity q is expected to diverge with the same exponent as the susceptibility, unless the system has certain symmetries, which is the case for the Ising m odel, but not for RP.

The analogous of the \constant-density" heat capacity is

$$c_{\rm R} = \frac{\theta s}{\theta}_{\rm R}; \qquad (46)$$

which is zero and thus = 0.

## C. Clausius-Clapeyron Equation

Let  $f = 1 = n_F = 1 = (n_F (B) n_F (A))$  be the free-energy di erence between the two phases in the co-existence region. This is a function of the \tem perature"

T = 1 = and the eld H = h =. Following standard texts [53], we write

$$\frac{@H}{@T} = \frac{\frac{@f}{@T}}{\frac{@f}{@H}} = \frac{s}{R}; \quad (47)$$

where the derivative on the left-hand side is evaluated on any line of constant f. U sing (43) one can write  $s = g(P_g R)$ . On the coexistence line,  $f = 0 \text{ so } s_{\text{loex}} = e_{\text{loex}}$  and, using (42) we have that  $s_{\text{loex}} = h R = 2 (R^2) = R(\frac{y_A + y_B}{2})$ . Thus the Clausius-Clapeyron equation for the RP problem can be written as

$$\frac{@H}{@T} = \frac{y_A + y_B}{2}$$
(48)

Since on approach to the critical point, y ! y = g 1 (Eq. (13)), we conclude that the coexistence line reaches the critical point with slope (g 1) in the H-T plane (See Fig. 5).

## VII. DISCUSSION

The Rigidity Percolation problem with g degrees of freedom per site has been considered on Erdøs-Renyi graphs with average coordination . An external eld h is introduced by connecting each site to a rigid background, or \ghost site", with a certain probability that depends on h as described in Section IIC. The resulting Equation of State (7) for the density R of sites that are rigidly connected to the background, undergoes a rstorder phase transition on a  $\cos t$  order phase transition on a  $\cos t$ line ends at a critical point (Fig. 5) with classical exponents = 0, = 1=2, = 1 and = 3. For comparison, the critical point of Scalar percolation (the case of g = 1) is located at h = 0 and has di erent critical exponents: = 1, = 1, = 1 and = 2 []. Therefore in the MF approximation, Scalar and Rigidity percolation are in di erent universality classes. In two dimensions, a sim ilar conclusion is reached by num ericalm eans [15, 45], were both transitions are continuous in zero eld.

It has been recently argued [54] that for certain spin systems, the existence of a discontinuous transition in the MF approximation is enough to ensure that, in nite space dimensions d, there is a discontinuous transition if d is large enough. If a this result holds for RP, one would expect to see a discontinuous transition in zero eld ford (and perhaps g) large enough. Up to now, extensive numerical simulations for RP have been performed only in two dimensions [15, 45, 48, 55]. Except for pathological cases where the transition happens at zero dilution [15], it seems that the transition is continuous for all g in two dimensions. Large scale simulations are still needed to clarify this issue.

On Cayley Trees with a boundary, g-rigidity percolation (RP) is closely related to (g + 1)-bootstrap percolation (BP) [19, 34]. Both percolate at the same density p ofpresent bonds, although with di erent spanning cluster densities on trees. On random graphs, which have the local structure of a tree but no boundaries, k-core transition stays unchanged, but the RP transition is delayed to larger p values [19]. We have explicitly shown that, at the critical concentration  $_{\rm c}$  where the rigid cluster

rst appears, it has an exact balance of degrees of freedom, i.e. it has exactly g bonds per site. This condition is satis ed both on the whole rigid cluster and on its (g+1)-rigid core. How ever globally the system has lesser bonds than needed to attain this balance, m eaning that the rigid cluster is selectively m ade out of sites with m ore bonds than average.

In previous work on Bethe lattices in zero eld 20] it was suggested that the number  $n_F$  of uncanceled degrees of freedom is a free energy for the RP problem. For SP (g = 1) this result holds exactly, being one of the outcom es of the Fortuyn-K asteleyn R andom -C luster m odel [43, 44], which contains SP and the Potts m odel as particular cases. For RP, however, this identication only has the status of a plausible ansatz. This ansatz was used recently to predict some therm odynamic properties of chalcogenide glasses [56], for which the RP transition has been shown to be relevant [11, 14, 57, 58].

Some of the reasons to believe that this identi cation m ight be correct in generalare: a) the fact that  $n_F$  m ust be continuous at the discontinuous RP transition, and, b) the fact that for g = 1,  $n_F$  is the number of connected clusters per site, so the FK result for SP is recovered exactly. In this work we have shown that, in the presence of a properly de ned eld h, the ordered parameter R can be obtained as a derivative of the free energy with respect to h, thus adding further support to the belief that this identi cation is correct.

Under the assumption that  $\log Z$  = N  $n_{\rm F}$ , the entropy per site s can be derived. The resulting expression (43) was found to depend on the order parameter R alone. This is a property of other M F system s like for example the Ising ferrom agnet.

On the pedagogical side, we have attempted to situate the discussion in terms of the parallel between the RP transition in a eld and a condensation transition. Since only topological (connectivity) properties are im - portant for RP, it can be said that, in a sense, RP in a eld is a sort of \geometric condensation transition". Fig. 7 illustrates the similarities between both transitions. However a closer match is possible. Comparing (7) to (9) one notices that, in a MF condensation transition,  $/ ^2 = 1 = v^2$  plays the role of the order parameter R in RP. From this point of view, the analog of a \volume" in RP would be  $1 = R^{1=2}$ . The analog of a P-V plot is shown in Fig. 8. Notice how ever that, within this definition of a \volume e", P (V) does not satisfy M axwell's rule of equal areas,  $_{A} V (P) dP = 0$ .

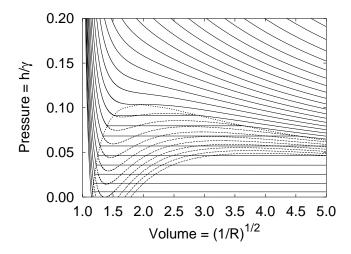


FIG. 8: Illustration of the similarities between RP and a condensation transition. In this plot, H = h= is taken to be the analog of a pressure and  $1=R^{1=2}$  the analog of a volume. The data are the same as shown in Fig.7.

#### A cknow ledgm ents

The author has bene ted from many useful discussions with Prof. Phillip Duxbury in the early stages of this work. Financial support from the SNI program of CONACYT, and from a CONACYT grant for research project 36256-E, is acknow ledged.

## APPENDIX A:DER IVAT IVES OF THE NUM BER OF REDUNDANT BONDS

Let F (B) be an arbitrary function of the set of present edges B of a graph G, and let P (B) be the probability to have edge set B. The average of F is de ned as

$$hFi = P(B)F(B); \qquad (A1)$$

Ţ

where  $f_{Bg}$  is a sum over all congurations of present edges.

If each edge is independently present with probability p and absent with probability 1 p, then clearly

$$P_{p}(B) = p^{\beta j} (1 p)^{\beta_{max} j \beta j};$$
 (A2)

where  $B_{max}$  is the edge set of maximum possible cardinality.

We now write  $p = p_1p_2$  with 0  $p_1;p_2$  1. This can be realized by assuming that two types of bonds are independently present with probabilities  $p_1$  and  $p_2$  respectively, and that in order for an edge to be \active", both types of bonds must be present on that edge. F is now a function of active bonds only, which are present with probability  $p_1 p_2$ , so that one can write

$$hF i_{p_{1}p_{2}} = \begin{array}{c} X & X \\ P_{p_{1}} (B) & P_{p_{2}} (B^{0})F (B^{0}) \\ \\ = \begin{array}{c} B^{Bg} & B^{Bg} B \\ X \\ P_{p_{1}} (B)S (p_{2};B) \\ \\ \\ B^{Bg} \end{array}$$
(A.3)

Notice that  $P_{p_2}$  (B<sup>0</sup>) has a factor  $p_2$  for each present bond in conguration B<sup>0</sup>, and a factor  $1 p_2 = q_2$  for each bond in B which is absent in B<sup>0</sup>. Factors associated with bonds not in B can be sum med out to give one and therefore need not be considered. Thus if  $\beta j$  is the number of present bonds in conguration B and  $\beta^0$  j the number in B<sup>0</sup>,  $P_{p_2}$  (B<sup>0</sup>) =  $p_2^{\beta^0 j} q_2^{\beta j} \beta^{0} j$ .

Now let  $p_2 ! 1$ . In this case we can expand S ( $p_2;B$ ) in powers of  $q_2$ . The zeroth-order contribution comes from  $B^0$  B, the rst-order contribution from the  $\beta j$  con gurations  $B^0$  which have exactly one bond b less than B, etc.

$$S(p_{2};B) = p_{2}^{Bj}F(B) + q_{2}p_{2}^{Bj}F^{J}K(B) + q_{2}p_{2}^{Bj}F$$

where we have written B b to denote the result of deleting bond b from B.To rst order in q,

$$S(p_2;B) = F(B) + q_2$$
 (F(B b) F(B)); (A5)

therefore

$$hF i_{p_1p_2} = hF i_{p_1} + q_2$$
 (F (B b) F (B)) :  
 $b^{2B}$ 
(A 6)

Taking derivatives with respect to  $p_2$  and letting  $p_2 = 1$  one nally nds that, for arbitrary F,

$$p\frac{\theta hFi}{\theta p} = \int_{b2B}^{x} fF(B) F(B b)g : (A7)$$

Eq. (A7) generalizes previous results of Coniglio in Ref. [59], and is the tool we use in this Section to derive some important relations.

Consider now the case in which  $F = B_r(B)$ , the total number of redundant constraints. In order to calculate the derivative of  $B_r$  with respect to p, we notice that when removing a bond b from a con guration B of present bonds, the total number of redundant constraints will be reduced by one if and only if b is overconstrained. O therw ise if b is not overconstrained,  $B_r$  remains unchanged by the removal of b. Eq. (A 7) then in plies that

$$p\frac{\theta h B_{r}i}{\theta p} = \frac{\theta h B_{r}i}{\theta} = h B_{ov}i; \qquad (A8)$$

where  $hB_{\,\rm ov}i$  is the average number of overconstrained bonds in B.

14

A calculation of the eld derivative of  $B_r$  i requires som e additional considerations. Eq. (A7) was derived under the assumption that each edge is independently present with some xed probability, while our de nition of ghost-

eld in Section IIC im plies that each site can have any number n of ghost constraints with poissonian probability  $P_n(h) = e^{-h}h^n = n!$ . We can represent this poissonian process in a way that enables us to use (A 7) as follows: we assume that each site has M >> h slots connecting it to the background, and that each slot is occupied by one ghost edge with probability  $p_n = h=M$ . For large M, the probability to have n ghost edges on a site is  $P_n(h)$ , so one has a realization of the poissonian distribution. This equivalent system has a total of N M ghost slots, each occupied by a ghost bond with a small probability  $p_n$ , so we can now use Eq. (A 7).

E lim inating a present ghost edge reduces the number of redundant constraints by one if both of the following conditions are satised: a) the remaining constraints that this site has are enough to rigidize (i.e.  $k + k_h$  g), and b) the remaining ghost-constraints that this site has are not enough to rigidize on their own (i.e.  $k_h <$  g). The joint probability for these two conditions to be satised is

where we have de ned  $R_h = G_g(h)$  as the density of rigid sites in the presence of the eld h, for a graph with no edges ( = 0). The total number of ghost slots is N M and thus the total number of present ghost bonds which upon rem oval produce a change in the number of redundant constraints is on average

$$NM = \frac{h}{M} (R R_h)$$
 (A10)

Eq. (A7), with  $p_h = h=M$ , now implies that

$$\frac{\partial hB_{r}i}{\partial h} = N (R R_{h}): \qquad (A11)$$

 $U sing hB_r i = rN = 2$  one then has

$$\frac{\mathfrak{G}_{r}}{\mathfrak{G}h} = 2 \left( \mathbb{R} \quad \mathbb{R}_{h} \right): \qquad (A \ 12)$$

### 1. Checking derivatives of r

It is a trivial exercise to show that  $_{r}$ , as given by (28) has the right derivatives, i.e. satis es

$$\frac{\underline{\theta}_{r}}{\underline{\theta}} = R^{2}$$
 (A 13)

in agreem ent with (25), and

$$\frac{\varrho_{\rm r}}{\varrho_{\rm h}} = 2 \, {\rm fR} \quad {\rm R}_{\rm h} {\rm g}; \qquad (A\,14)$$

in agreement with (A12). Now since  $g_e = g(1 G_{g+1}(h)) h(1 G_g(h))$  one has that  $(g_e = 0h = G_g(h)) 1 = R_h$  1. Therefore the derivatives of  $n_F$  (Eq. (22)) are

$$\frac{@n_{\rm F}}{@} = \frac{R^2 \ 1}{2}$$

$$\frac{@n_{\rm F}}{@h} = R \ 1 \qquad (A 15)$$

## APPENDIX B:DERIVATION OF CRITICAL INDICES

Eqns. (12a) and (12b) imply that, for y ,

$$R = G_{g}(y) \quad R + \frac{y}{2} + O((y)^{3});$$
 (B1)

with y = y y, and y = R + h. The coe cient of the O ((y)<sup>3</sup>) term is nonzero. Furthermore y = h + R + R, and Eq. (B1) can be rewritten as

$$R = R + x + h + O((y)^{3}) )$$
  

$$R + h = O((y)^{3}):$$
(B2)

On the critical isotherm ( = 0) we thus have that h ( R + h)<sup>3</sup>) R ( h)<sup>1=3</sup>, so = 3. When h < h the order parameter develops a -driven discontinuity R / ( h), which can be estimated in the following way. Assume R is one of the three solutions of Eq. (B1) when h < 0, and determ ine the value of for which this happens. Because y = 0 and R = 0, one nds that = 1=R h. Plugging this result back into Eq. (B1) and eliminating the solution R = R one nds that the other two solutions behave as  $R / (h)^{1=2}$ , or = 1=2. The \susceptibility" =  $\frac{\theta R}{\theta h}$  j diverges on approach to the critical point as / ( ). Deriving Eq. (7) one gets

$$\frac{QR}{Qh} = \frac{P_{g 1}}{1 P_{g 1}};$$
 (B3)

and recalling that =  $(P_{g 1}(y))^{1}$  we define that / ( )<sup>1</sup>, or = 1. Notice that Rushbrooke's ( + 2 + = 2) and G ri th's

Notice that Rushbrooke's (+2 + = 2) and Gri th's (+(+1)) = 2 relations are satisfied with = 0, and this is consistent with the fact that the constant-R specific heat (6) is zero.

- [1] D. Stau er and A. Aharony, Introduction to Percolation Theory (Taylor and Francis, Bristol, 1994), 2nd.ed.
- [2] A. Bunde and S. Havlin, eds., Fractals and D isordered Systems (Springer Verlag, Heidelberg, 1996), second ed.
- [3] A.CONIGLIO and W.KLEIN, J.Phys. A-M ath.Gen. 13(8), 2775 (1980).
- [4] W .KLEIN and A.CONIGLIO, Phys.Lett.A 84 (2), 83 (1981).
- [5] A.CONIGLIO and F.PERUGGI, J.Phys. A-M ath.Gen. 15(6), 1873 (1982).
- [6] M. Sahimi, Applications of Percolation Theory (Taylor and Francis, Bristol, 1994), rst ed.
- [7] Sahim i, M , Phys. Rep. Rev. Sec. Phys. Lett. 306 (4-6), 214 (1998).
- [8] S.FENG and P.SEN, Phys. Rev. Lett. 52 (3), 216 (1984).
- [9] Y.KANTOR and I.W EBMAN, Phys. Rev. Lett. 52 (21), 1891 (1984).
- [10] S.FENG, M.THORPE, and E.GARBOCZI, Phys.Rev. B-C ondens M atter 31 (1), 276 (1985).
- [11] THORPE, MF, J.N on-Cryst. Solids 76(1), 109 (1985).
- [L2] A.DAY, R.TREM BLAY, and A.TREM BLAY, Phys. Rev.Lett.56(23), 2501 (1986).
- [L3] M .THORPE and E .GARBOCZI, Phys.Rev.B-C ondens M atter 35 (16), 8579 (1987).
- [14] M. Thorpe and P.M. Duxbury, eds., Rigidity Theory and Applications, Fundam ental Materials Research (Kluwer Academic & Plenum Press, New York, 1999).
- [15] C.M oukarzel and P.D uxbury, Phys.Rev.E 59 (3), 2614 (1999).
- [16] CRAPO, H, Struct. Topol. 1 (1), 26 (1979).
- [17] W HITELEY, W , Trans. Am . M ath. Soc. 285(2), 431 (1984).
- [18] HENDRICKSON, B, SIAM J.Comput.21(1), 65(1992).
- [19] C. M oukarzel, P. D uxbury, and P. Leath, Phys. Rev. E 55 (5), 5800 (1997).
- [20] P. Duxbury, D. Jacobs, M. Thorpe, and C. Moukarzel, Phys. Rev. E 59 (2), 2084 (1999).
- [21] W U, FY, Rev. M od. Phys. 54 (1), 235 (1982).
- [22] B.Bollobas, G.Grim mett, and S.Janson, Probab. Theory Relat. Field 104 (3), 283 (1996).
- [23] F. Karsch, C. Schmidt, and S. Stickan, Comput. Phys. Commun. 147 (1-2), 451 (2002).
- [24] Satz, H, Fortschritte Phys. Prog. Phys. 50 (5-7), 541 (2002).
- [25] F.Karsch and S.Stickan, Phys. Lett. B 488 (3-4), 319 (2000).
- [26] S. Fortunato and H. Satz, Nucl. Phys. B Proc. Suppl. 106,890 (2002).
- [27] K IRKPATRICK, S, Phys. Rev. Lett. 36 (2), 69 (1976).
- [28] M.Giri, M.Stephen, and G.Grest, Phys. Rev. B 16 (11), 4971 (1977).
- [29] Stephen, M J, Phys. Rev. B 15 (12), 5674 (1977).
- [30] P.Reynolds, H.Stanley, and W.Klein, J.Phys. A-M ath. Gen. 11 (8), L199 (1978).
- [31] H.Nakanishiand P.Reynolds, Phys.Lett.A 71 (2,3), 252 (1979).
- [32] ESSAM, JW, Rep. Prog. Phys. 43 (7), 833 (1980).
- [33] P. Reynolds, H. Stanley, and W. Klein, Phys. Rev. B 21 (3), 1223 (1980).
- [34] J.Chalupa, P.L.Leath, and G.R.Reich, J.Phys.C 12, L31 (1979).

- [35] ADLER, J, Physica A 171 (3), 453 (1991).
- [36] M.KAUFMAN and D.STAUFFER, J.Stat.Phys.73 (5-6), 843 (1993).
- [37] M. de M enezes and C. M oukarzel, Phys. Rev. E 60 (5), 5699 (1999).
- [38] B.Bollobas, in G raph T heory and C om binatorics, edited by B.Bollobas (A cadem ic P ress, 1984), pp. 35{57, proc. C am bridge C om binatorial C onf. in honour of Paul E rdos.
- [39] LUCZAK, T, D iscret. M ath. 91 (1), 61 (1991).
- [40] M olloy, M, Random Struct. A lgorithm s 8 (2), 159 (1996).
- [41] B.P ittel, J.Spencer, and N.W orm ald, J.Comb.Theory Ser.B 67 (1), 111 (1996).
- [42] B. Bollobas, Random Graphs (Cambridge University Press, Cambridge, 2001), 2nd ed.
- [43] P.KASTELEYN and C.FORTU IN, J. Phys. Soc. Jpn. S 26, 11 (1969).
- [44] C.FORTUIN and P.KASTELEYN, PHYSICA 57 (4), 536 (1972).
- [45] D. Jacobs and M. Thompe, Phys. Rev. E 53 (4), 3682 (1996).
- [46] H. E. Stanley, Introduction to Phase Transitions and CriticalPhenomena, International Series of Monographs on Physics (Oxford University Press, 1987).
- [47] Moukarzel, C, J. Phys. A-M ath. Gen. 29(24), 8079 (1996).
- [48] D.JACOBS and M.THORPE, Phys. Rev. Lett. 75 (22), 4051 (1995).
- [49] S.Cannas, A. de M agalhaes, and F.Tam arit, Phys. Rev. B 61 (17), 11521 (2000).
- [50] D. Jacobs and B. H endrickson, J. Com put. Phys. 137 (2), 346 (1997).
- [51] J. J. Binney, N. J. Dow rick, A. J. Fisher, and M. E. J. Newman, The Theory of Critical Phenomena: An introduction to the Renormalization Group, Oxford Science Publications (Oxford University Press, New York, 2002).
- [52] D. A. Lavis and G. M. Bell, Statistical Mechanics of Lattice Systems, Texts and Monographs in Physics (Springer-Verlag, Berlin, 1999).
- [53] K. Huang, Statistical Mechanics (John W iley & Sons, New York, 1987), 2nd ed.
- [54] M. Biskup and L. Chayes, Rigorous analysis of discontinuous phase transitions via mean-eld bounds (2002), commun. Math. Phys, to appear. DOI 10.1007/s00220-003-0828-2, arX iv math PR /0207242.
- [55] C.MOUKARZEL and P.DUXBURY, Phys. Rev. Lett. 75 (22), 4055 (1995).
- [56] Naum is, GG, Phys. Rev. B 61 (14), R 9205 (2000).
- [57] PHILLIPS, JC, J.Non-Cryst. Solids 34(2), 153 (1979).
- [58] J. PH ILLIPS and M. THORPE, Solid State Commun. 53 (8), 699 (1985).
- [59] CON IG LIO, A, J. Phys. A -M ath. Gen. 15 (12), 3829 (1982).
- [60] See Refs. [8, 9, 15, 45], and also C. Moukarzel and P.Duxbury in [14].
- [61] However, the rigid cluster is not a subset of the (g + 1)-core
- [62] For a discussion see for example [46].
- [63] C.Moukarzel, to be published.
- [64] This rigid background replaces the \ghost-site" in SP. For an alternative way to introduce a eld, see [27]
- [65] Orzeromodes, or oppymodes.

[66] For alternative derivations see [20, 45]