Vortex behavior near a spin vacancy in 2D XY -m agnets

ARPereira, LASMol

Departam ento de F sica, Universidade Federal de Vicosa, 36571-000, Vicosa, M inas Gerais, Brazil

SALeonel, PZCoura

Departamento de F sica ICE, Universidade Federal de Juiz de Fora, Juiz de Fora, CEP 36036-330,M inas Gerais, Brazil

B.V.Costa

Departamento de F sica, ICEX, Universidade Federal de M inas Gerais, Caixa Postal 702, CEP 30123-970, Beb Horizonte, M inas Gerais, Brazil

The dynam ical behavior of anisotropic two dimensional Heisenberg models is still a matter of controversy. The existence of a central peak at all temperatures and a rich structure of magnon peaks are not yet understood. It seems that the central peaks are related, in some way, to structures like vortices. In order to contribute to the discussion of the dynam ical behavior of the model we use M onte C arb and spin dynam ics simulations as well analytical calculations to study the behavior of vortices in the presence of nonmagnetic impurities. Our simulations show that vortices are attracted and trapped by the impurities. U sing this result we show that if we suppose that vortices are not very much disturbed by the presence of the impurities, then they work as an attractive potential to the vortices explaining the observed behavior in our simulations.

PACS num bers: 75.30 H x, 75.40 M g, 75.10 H k, 74.76.-w K eyw ords:

The anisotropic Heisenberg model (AHM) in two dimensions has received a lot of attention recently. Such attention is grounded in the fact that a large variety of models may be mapped in the AHM. It is an interesting model because it can support topological excitations, like solitons and vortices, which are present in several in portant phenom ena. Topological defects are present in condensed m atter system s such as superconductors, liguid crystals, super uids, m agnetic m aterials and several others. The know ledge of how such structures behave is essential for technological applications and an important condition for the understanding of many physical questions. Of great in portance is the dynam ical behavior of vortices in ordered structures. Knowing how vortices are pinned in superconductors is essential for applications such as magnetic levitation, improving magnetic resonance imaging devised for medical diagnosis and many others. Topological defects can be the signature left behind by the cosm ological phase transitions, which occur while the universe expands and cools. Beside all of that, the study of the dynam ics of the AHM model is interesting by itself. There are several questions not yet responded about the model. For example, the origin of the central peak in the dynam ical structure factor observed in experiments and simulations is the source of several controversial interpretations. Its origin may be due to vortex motion^{1,2,3}. However this point is still controversial^{4,5}. The existence of some kind of im purity in the system may a ect its properties in several ways. For example, solitons near a nonm agnetic in purity in 2D antiferrom agnets cause observable e ects in EPR experiments^{6,7}. Lattice defects such as impurities and dislocations play a crucial role in disrupting order in

solids.

The main task of this letter is to consider the dynam – ical e ects caused by in purities on topological defects. We will consider the classical two-plin ensional magnetic (XY) model described by $H = J_{m,n} (S_m^X S_n^X + S_m^Y S_n^Y)$. Here J is a coupling constant, S (= x;y;z) are the components of the classical spin vector $S = (S^x; S^y; S^z)$ and the sum mation is over nearest-neighbor in a square lattice. The spin eld can be parametrized in terms of spherical angles as $S = (\cos \cos \sin \sin i)$, where we took jSj = 1. The continuum version of the XY H am iltonian can be written as

$$H = \frac{J}{2} \frac{J}{a^{2}} r^{2} \left[\frac{m^{2} (rm)^{2}}{1m^{2}} + \frac{m^{2} (rm)^{2}}{1m^{2}} + \frac{m^{2} (rm)^{2}}{1m^{2}} + \frac{m^{2} (rm)^{2}}{1m^{2}} \right]$$
(1)

where $m = \sin$ and a is the lattice constant. The spin dynam ics is given by the equations of motion, m =h =, -= h = m, where h is the H am iltonian density from Eq.(1). The introduction of nonmagnetic impurities modify the H am iltonian in the following way^{8,9}. As the model considers only spin interactions up to nearestneighbors, to take into account the presence of a nonmagnetic impurity we introduce a circular hole with radius of the order of the lattice spacing, inside of which the H am iltonian density vanishes. The H am iltonian, Eq. (1), becom es⁸

$$H = \frac{J}{2} \int_{-\infty}^{Z} d^{2}r \frac{h_{m^{2}}(r m)^{2}}{1 m^{2}} + (2)$$

$$(1 m^{2})(r)^{2} + \frac{4}{a^{2}}m^{2} \int_{-\infty}^{1} (r);$$

with $U(\mathbf{r}) = 1$ if $j\mathbf{r} = r_0 j$ a and $U(\mathbf{r}) = 0$ if $j\mathbf{r} = r_0 j < a$, for a nonmagnetic in purity at r_0 . Early works^{8,9} have found a repulsive force between the vortex and the nonm agnetic vacancy. The principal ingredient in the calculations was to suppose that the spin vacancy de orm s considerably the vortex structure. However, although the assumption of vortex deformation near the impurity seems reasonable, it needs a convincing dem onstration. W e discuss this question by m eans of num erical sim ulations, which will be used not only to check the validity of the approximations done, but also as a guide to give us a clue on which assumptions can be made in a safe way. We have perform ed spin dynam ical simulations on a L = 20 square lattice to observe the behavior of a single vortex initially located at the center of the system , in the presence of a spin vacancy located two sites away from the center of the system . In order to introduce a single vortex into the system, we have in posed diagonally antiperiodic boundary conditions¹⁰

$$S_{L+1;y} = S_{1;L y+1}; S_{0y} = S_{L;L y+1}$$
$$S_{x;L+1} = S_{L x+1;1}; S_{x;0} = S_{L x+1;L}; (3)$$

for all 1 $\,$ x;y $\,$ L. The discrete equation of motion for each spin is 11

$$\frac{dS_m}{dx} = S_m \quad \text{H}_{ef} \tag{4}$$

where

$$\hat{H}_{ef} = J \left(S_n^x \hat{e}_x + S_n^y \hat{e}_y \right)$$
 (5)

and e_x and e_y are unit vectors in the x and y directions, respectively. The equations of motion were integrated numerically forward in time using a vectorized fourth-order Runge-Kutta scheme with a time step of 0.04J¹. The initial structure is shown in Fig.1. In contrast to the an-

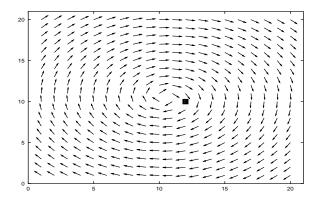


FIG.1: A typical initial con guration. The square represents the spinless site.

alytical results presented in Ref.^8 , the simulation results show that the vortex structure does not change appreciably near the spin vacancy. The vortex center moves tow and the spinless site, indicating an elective attractive potential of interaction between the vortex and the vacancy, as shown in Figs2 and 3. In Fig2 we show the con guration after 70 time steps and Fig3 after 150 time steps. We notice that after 150 time steps the position of the vortex center reaches the equilibrium with its center at the spinless site. The key point here is the property of non-deform ation of the vortex con guration. The attrac-

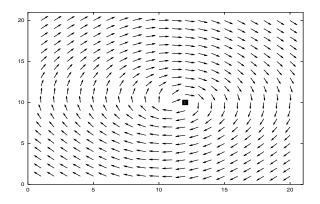


FIG.2: Con guration after 70 time steps.

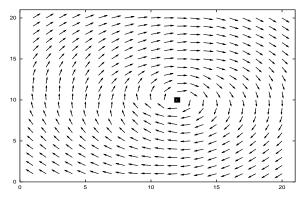


FIG. 3: Con guration after 150 time steps.

tive potential could also be obtained from our theoretical model H am iltonian (2) by assuming that the vortex conguration is not deformed due to the presence of an im purity. Substituting both the non-deformed, static and planar vortex solution $_0 = \arctan(y=x)$ located at the origin and a nonmagnetic in purity placed at the site r_0 in H am iltonian (2) we obtain

$$H_{I} = \frac{J}{2} \begin{pmatrix} z \\ p \\ z \end{pmatrix}^{2} (r_{0})^{2} U(r) d^{2} x$$
(6)
$$= \frac{J}{2} \begin{pmatrix} z \\ p \\ z \end{pmatrix}^{2} (r_{0})^{2} d^{2} x \qquad (r_{0})^{2} dA(r_{0});$$

where A (r_0) is the area of the hole with radius a around the point r_0 that represents the spinless site. The integrals are easily calculated leading to

$$E_{I} = E + \frac{J}{2} \ln 1 \frac{a^{2}}{r_{0}^{2}}$$
; (7)

where $E_{I}(\mathbf{r}_{0})$ and $E = J \ln (L=a_{0})$ are the vortex energies in the presence and absence of the nonmagnetic in purity respectively for a system of size L. The constant $a_0 = 0.24a^{12}$ present in E , is some suitable shortdistance cuto to avoid spurious divergences due to the fact that the vortex center is a singularity in the continuum limit. Its appropriated value for the square lattice was determ ined num erically in $Ref.^{12}$. Of course, Eq.(7) is not valid in the lim it $r_0 ! 0$, where the continuum approximation breaks down. In this lim it there will have an intersection between the circular hole of the impurity and the structure of the vortex core. A point of the circum ference of the impurity circle would meet the center of the vortex core low ering the vortex energy as r_0 decreases. Then, from Eq.(7) the elective potential experienced by the two defects can be written as

$$V_{\text{eff}}(r_0) = E_{I}(r_0) \quad E$$
(8)
= $\frac{J}{2} \ln 1 \frac{a^2}{r_0^2}$, for $r_0 > a$,

which is attractive. For large distances of separation $(r_0 > > a)$, the Eq.(8) can be approximated by $V_{eff}(r_0)$

($Ja^2=2$)($l=r_0^2$). To know the behavior of the potential in the region inside the core (r_0 a), we rst put the hole exactly at the vortex center, obtaining $E_I = Jln(L=a)$, which leads to $V_{eff}(0) = E_I(0) = Jln(0.24) =$

 $4:\!48J$. Then, using this result, we modify Eq.(8) to get a complete function $V_{\rm eff}$ (r_0), introducing a small constant b as follows

$$V_{eff}(r_0) = \frac{J}{2} \ln 1 \frac{a^2}{r_0^2 + b^2}$$
; (9)

with the condition

$$V_{eff}(0) = \frac{J}{2} \ln 1 \frac{a^2}{b^2} = J \ln (0.24)$$
: (10)

This artifact leads to an expression valid in all space that reproduces correctly the asym ptotic lim its for b = 1.03a. The potential (Eq. 9) indicates that vortex can be trapped by a nonm agnetic in purity. The attractive potential experienced by the vortex can be written as

$$V(X) = \frac{J}{2} \ln 1 \frac{a^2}{X^2 + b^2}$$
; (11)

where X is the distance between vortex center and the spinless site. It has a minimum at X = 0 and decreases rapidly for X > 2a (See Fig.4).

In order to observe the low est energy con gurations at low tem peratures in a classical two-dimensional system described by the X Y model, with a nonmagnetic impurity, we performed M onte Carlo (MC) simulations. The simulations were done on a L = 20 square lattices at tem perature T = 0.1 in units of $J=k_B$ (k_B is the Boltzmann constant), using a standart M etropolis algorithm ¹³ with diagonally antiperiodic boundary conditions (Eq.3) and

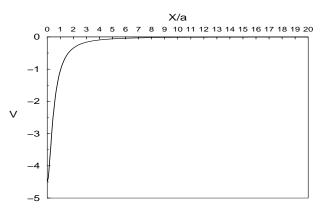


FIG.4: A ttractive potencial as a function of X =a

random initial con gurations. U sing these boundary conditions, at low temperature, the equilibrium con gurations can have a single vortex or a single anti-vortex. We have observed that after 10^5 MC steps the equilibrium con gurations was reached. Fig.5 shows a single antivortex equilibrium con guration after 2 10^5 MC steps with the nonmagnetic in purity located at site (12,10). Fig. 6 shows a single vortex equilibrium con guration after 2 10^5 MC steps with the nonmagnetic in purity located at site (13,12). We have observed that, in both cases, in the low est energy con gurations, the anti-vortex and vortex centers are located at the nonmagnetic in purity, which is in agreement with Eq.(11).

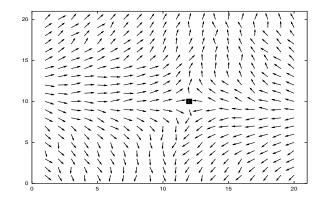


FIG.5: Anti-vortex con guration after 2 10^5 M C steps. The impurity is located at site (12,10).

In sum m ary, using M onte C arlo and m olecular dynam ics sim ulations, we observed that a vortex structure put close to a non m agnetic site in a square lattice does not change appreciably its geom etry. A s the system evolutes in time the vortex center m oves tow and the spinless site. By using a continuum approach we have m odeled the interaction as an attractive potencial which has a m inim um for the vortex center located at spinless site, as observed in M C simulations. The study of the dynam ics of diluted m odels can help us to understand the origin of the central peak found in early simulations. The central peak is believed to be due to vortex m otion. If that is the impor-

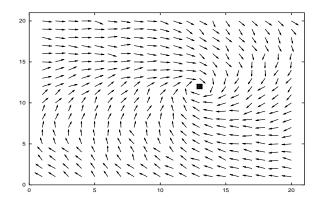


FIG. 6: Vortex con guration after 2 10^5 MC steps. The impurity is located at site (13,12).

- ¹ F G M ertens, A R B ishop G M W ysin, and C K aw abata, PhysRev B 30,591 (1989).
- ² M E G ouvêa, G M W ysin A R Bishop, and F G M ertens, PhysRev B 89, 11840 (1989).
- ³ A R Pereira, A S.T Pires, M E G ouvêa and B V Costa, Z. Phys. B: C ondens. M atter 89,109(1992).
- ⁴ JER.Costa and B.V.Costa, PhysRevB 54, 994 (1996).
- ⁵ B.V.Costa, J.E.R.Costa and D.P.Landau, J.Appl.Phys. 81, 5746(1997).
- ⁶ K Subbaram an, C E Zaspel, and K D rum heller, Phys R ev Lett. 80, 2201 (1998).

and

- ⁷ C E Zaspel, K D rum heller,
- K Subbaram an, PhysStatSol.(a)189,1029,(2002).

tant contribution, the presence of non m agnetic sites will dim inish the high of the central peak due to a trapping of vortices at that non m agnetic sites.

This work was partially supported by CNPq and FAPEM IG (Brazilian agencies). Numerical work was done at the Laboratorio de Computação e Simulação do Departamento de F sica da UFJF.

- ⁸ LASMol, AR Pereira, and AST Pires, PhysRevB 66, 052415 (2002).
- ⁹ SA Leonel, PZCoura, AR Pereira, LASM ol and BVCosta, PhysRevB 67, 104426 (2003).
- ¹⁰ H K aw am ura and M K ikuchi, Phys. Rev B 47, 1134 (1993).
- ¹¹ H.G. Evertz and D.P.Landau, Phys. Rev.B 54, 12302 (1996).
- ¹² G M W ysin, PhysRevB 54, 15156(1996).
- ¹³ N M etropolis, A W Rosenbluth, M N Rosenbluth, A H Teller and E Teller, J.Chem Phys 21,1087 (1953) and for a review, see, e.g. M onte C arb M ethods in Statistical Physics, edited by K B inder (Springer, New York 1979).