## Quantum phase transition in easy-axis antiferrom agnetic integer-spin chains.

Massimo Capone<sup>1;2</sup>, Sergio Caprara<sup>2</sup>, Luca Cataldi<sup>2</sup>

<sup>1</sup> Enrico Fermi Center, Roma, Italy

 $^2\,$  D ipartim ento di Fisica – Universita di Rom a \La Sapienza",

and Istituto Nazionale per la Fisica della Materia (INFM) - SMC and UdR Roma 1,

Piazzale Aldo Moro 2, I-00185 Roma, Italy

(D ated: A pril 14, 2024)

A ntiferrom agnetic H eisenberg integer-spin chains are characterized by a spin-liquid ground state with no long-range order, due to the relevance of quantum uctuations. Spin an isotropy, how ever, freezes quantum uctuations, and the system is magnetized in the presence of a su ciently large easy-axis anisotropy. We numerically investigate the case S = 1, by means of the density-matrix renorm alization group, and nd that the freezing of the spin liquid into a Neel spin solid, with increasing easy-axis anisotropy, is a continuous quantum phase transition. Numerical evidence indicates that the transition is not in the two-dimensional Ising universality class.

PACS num bers: 75.10 Jm , 75.30.Cr, 75.40 M g

Quantum uctuations play a crucial role in antiferrom agnetic (AFM) Heisenberg spin chains, as they are strong enough to suppress magnetic long-range order at zero temperature. Despite the common absence of a spontaneous staggered magnetization in the ground state, the physical properties are, how ever, di erent for integer and half-integer spin S [1]. Indeed, half-integerspin chains are characterized by a gapless excitation spectrum, power-law spin-spin correlations, and a divergent linear response to a staggered magnetic eld, and are therefore usually considered as nearly ordered. The spectrum of integer-spin chains is instead gapped in the thermodynamic limit, with a nite linear response to staggered magnetic elds. The ground state is a spin liquid with nite spin-spin correlation length, and the gap to the rst excited state is usually called Haldane gap.

In this paper we present a num erical investigation of integer-spin (namely S = 1) chains, for which the presence of di erent energy scales makes a uni ed theoretical approach problem atic [2]. This di culty is m irrored by a richer variety of physical regimes with respect to halfinteger-spin chains. Physical e ects which freeze quantum uctuations are expected to destroy the spin-liquid phase, possibly leading to a magnetization. In a previous paper [3] two of us focused on the freezing of the spin liguid induced by a staggered magnetic eld, and found that the nature of the spin-liquid ground state entails a peculiar non-m onotonic dependence of the staggered m agnetization on the system size in the region of small elds (i.e., whose characteristic energy scale is smaller than the Haldane gap), and that the full freezing of quantum uctuations into a polarized Neel \crystal" is only achieved at elds larger than the exchange coupling constant, with a large crossover region at interm ediate elds.

Here, as another e ect suppressing quantum uctuations, we consider an anisotropy in the AFM coupling. Since the Haldane gap is small with respect to the exchange coupling, a small (but nite) anisotropy is expected to freeze the spin liquid. Thus a zero-tem perature phase transition to an ordered phase should take place upon increasing the anisotropy. We will focus on easyaxis anisotropy: When the anisotropy is large, the system approaches the Ising limit, magnetized along the easy axis. Since the two limiting xed points, which correspond to the disordered and fully ordered phases, are characterized by di erent dynam ical exponents z, the issue arises of determining the evolution from the z = 1(relativistically invariant) description of the spin liquid within the non-linear model in the isotropic case, toward the z = 0 Ising limit.

W e base our analysis on the in nite-size density-m atrix renorm alization-group (DMRG) approach [4], which allows for a very accurate description of the ground-state properties of one-dimensional systems. We provide a complete description of the freezing of the spin-liquid with increasing anisotropy, measuring both non-universal features, such as the spontaneous staggered magnetization and the location of the transition point, and universal properties, such as the values of the critical exponents and hence the universality class of the transition. The analysis of an easy-plane anisotropy, which excludes the appearance of an order parameter, leaving the way open to a K osterliz-T houless phase transition, is technically and num erically more involved, and is currently under investigation [5].

Our starting H am iltonian is a simple modi cation of the H eisenberg (exchange) H am iltonian to describe a system with easy-axis anisotropy,

$$H = J \sum_{r=1}^{K} S_{r}^{z} S_{r+1}^{z} + p S_{r}^{x} S_{r+1}^{x} + S_{r}^{y} S_{r+1}^{y}$$

$$H = J \sum_{r=1}^{K} S_{r}^{z} S_{r+1}^{z} + p S_{r}^{x} S_{r+1}^{x} + S_{r}^{y} S_{r+1}^{y}$$

$$H = J \sum_{r=1}^{K} S_{r}^{z} S_{r+1}^{z} + p S_{r}^{x} S_{r+1}^{z} + S_{r}^{y} S_{r+1}^{y}$$

$$H = J \sum_{r=1}^{K} S_{r}^{z} S_{r+1}^{z} + p S_{r}^{x} S_{r+1}^{z} + S_{r}^{y} S_{r+1}^{y}$$

$$H = J \sum_{r=1}^{K} S_{r}^{z} S_{r+1}^{z} + p S_{r}^{x} S_{r+1}^{z} + S_{r}^{y} S_{r+1}^{y}$$

$$H = J \sum_{r=1}^{K} S_{r}^{z} S_{r+1}^{z} + p S_{r}^{z} S_{r+1}^{z} + S_{r}^{y} S_{r+1}^{y}$$

$$H = J \sum_{r=1}^{K} S_{r}^{z} S_{r+1}^{z} + p S_{r}^{z} S_{r+1}^{z} + S_{r}^{y} S_{r+1}^{y}$$

$$H = J \sum_{r=1}^{K} S_{r}^{z} S_{r+1}^{z} + p S_{r}^{z} S_{r+1}^{z} + S_{r}^{y} S_{r+1}^{y}$$

$$H = J \sum_{r=1}^{K} S_{r}^{z} S_{r+1}^{z} + p S_{r}^{z} S_{r+1}^{z} + S_{r}^{y} S_{r+1}^{y}$$

$$H = J \sum_{r=1}^{K} S_{r}^{z} S_{r+1}^{z} + p S_{r}^{z} S_{r+1}^{z} + S_{r}^{y} S_{r+1}^{y}$$

$$H = J \sum_{r=1}^{K} S_{r}^{z} S_{r+1}^{z} + p S_{r}^{z} S_{r+1}^{z} + S_{r}^{z} S_{r+1}^{y} + S_{r}^{z} S_{r}^{z} + S_{r}^{z} + S_{r}^{z} S_{r+1}^{y} + S_{r}^{z} S_{r}^{z} + S_{r$$

where  $S_r = (S_r^x; S_r^y; S_r^z)$  is the spin operator on site r, S is integer, and L is the number of sites in the chain. J > 0 is the AFM H eisenberg coupling, 0 p 1 is the easy-axis anisotropy parameter [6], and H is the am plitude of the staggered magnetic eld along the z (easy) axis, which is coupled with the staggered magnetization. A sit is custom any and convenient in DMRG calculations, we assume open boundary conditions. The two limiting cases p = 1 and p = 0 correspond to the Haldane spin liquid and Ising antiferrom agnet respectively. It is worth noting that the model (1) is invariant for p ! p, so that our results equally apply to a system with a ferrom agnetic coupling on the xy plane.

As discussed in [3], we not it more convenient to perform a transformation on the Hamiltonian (1) which allows us to make use of the standard in plementation of DMRG [4]. After a local rotation of the reference frame,  $S_r^z = (1)^r S_r^z$ ,  $S_r^x = (1)^r S_r^x$ ,  $S_r^y = S_r^y$ , the Hamiltonian (1) is re-cast in the \ferrom agnetic" form

$$H^{r} = \int_{r=1}^{K} S_{r}^{2} S_{r+1}^{2} + \frac{p}{2} S_{r}^{+} S_{r+1}^{+} + S_{r} S_{r+1}^{-}$$

$$H^{r} = \int_{r=1}^{K} S_{r}^{2};$$

$$H^{r} = \int_{r=1}^{K} S_{r}^{2};$$
(2)

where  $S_r = S_r^{\times}$  is  $r_r^{Y}$  are the rising and lowering operators, and the external eld H p is now coupled to the uniform magnetization  $S^z = r_r S_r^z$ . The easy-axis anisotropy corresponds to pj < 1, whereas the case pj > 1 corresponds to an easy-plane anisotropy. In the following we refer to the properties of the transform ed m odel described by the Ham iltonian (2), and in particular to the uniform magnetization along the easy axis,  $nS^z$ i. The correspondence with the original AFM m odel (1) is straightforward.

Dierently from the case discussed in Ref. [3], where the magnetization was forced by the external eld, a spontaneous magnetization m<sub>0</sub> is expected to appear now, as quantum uctuations are frozen with increasing easy-axis an isotropy. Indeed, the limiting results,  $m_0 = 1$ for p = 0 (Ising limit), and  $m_0 = 0$  for p = 1 (isotropic lim it), suggest that m  $_0$  should decrease with increasing p. How ever, contrary to the case of half-integer spin, where the system is critical at p = 1, and is therefore spontaneously magnetized for arbitrarily small an isotropy, here we expect that the system persists in the magnetized phase only up to a critical value  $p = p_c < 1$ , and the spin-liquid phase extends over a nite region p<sub>c</sub> р 1. Since, as we discuss below, the transition is continuous (of the second order), the issue arises whether the proper dimension of the e ective model at the phase transition equals or not the e ective dimension of the relativistically invariant spin-liquid phase ( $d_{eff}$  d+ z = 2, where d = 1 is the spatial dimension and z = 1 is the dynam ical exponent). It is worth noting that the two phases (magnetized and spin liquid) are both characterized by a gapped excitation spectrum, although of di erent origin.

The gap in the easy-axis phase is related to the discrete symmetry, whereas the Haldane gap in the spin-liquid phase is of a more subtle nature.

To characterize the ordered phase and the transition, we compute the magnetization M  $(J;p;H;L;N_k) =$  $h[S^{z}]^{T}$  i, where h i denotes the expectation value over the DMRG approximate ground-state wave function, for the system of linear size L, with N  $_{\rm k}$  states retained in the density-m atrix truncation procedure, and the superscript T indicates the truncated operators de ned in the approxim ate basis. We consider the magnetization per site in units of S, m = M = (SL) (we always take S = 1), such 1 for H > 0.m depends on J and H onlythat 0 m H = J. Starting from m (p;h;L;N<sub>k</sub>), we perthrough h form three subsequent extrapolations [7] to extract the spontaneous m agnetization and the linear susceptibility: (i) We extrapolate the nite-size results to the therm odynam ic lim it L ! 1 for any given num ber of states N k and eld h by tting the large-L behavior of the magnetization as  $m(p;h;L;N_k) = m(p;h;N_k) + A = L$ , where the long-living corrections are 0 (1=L) due to the open boundary conditions. A coording to our previous results [3], the linear t in 1=L at small eld is accurate only if the size L of the chain is larger than roughly twice the characteristic length scale of the spin-liquid state (= 6.03 in units of the lattice spacing, for S = 1 [8]).(ii)  $O n ce m (p;h;N_k)$  is obtained, we carefully check the convergence with respect to the Hilbert space, by taking the extrapolation to the limit  $N_k$  ! 1 in the region where m displays a clear asymptotic dependence on  $1=N_k$  $[7], m (p;h;N_k) = m (p;h) + B = N_k$ . Up to N<sub>k</sub> = 100 states were needed for the smallest eld h = 0.0001, to obtain the asymptotic behavior. We emphasize that this procedure represents a direct m easure of the convergence to the lim it of in nite Hilbert space of the expectation values of the di erent observables, and is not equivalent to x a sm all truncation error for the density m atrix.

(iii) We nally obtain the spontaneous magnetization m  $_0$ and the linear susceptibility (p) by means of the extrapolation for sm all magnetic elds m (p;h) = m  $_0$  (p)+ (p)h.

All the above extrapolations are carefully checked for convergence, e.g., with respect to various extrapolation schemes, and the least-square linear to used thereby are chi-square tested. The numerical values that we report below are a ected by an error on the last digit. The error bars for the data points reported in the various gures are always sm aller than the sym bol size.

The change in the ground-state properties with decreasing p is already witnessed by the behavior of m (p;h;L;N<sub>k</sub>) at xed N<sub>k</sub> and h as a function of the system size L (not shown). Due to the presence of a nite characteristic length, a non-m onotonic behavior characterizes the spin-liquid phase at p = 1, with a bum p for L ' [3]. Reducing p gradually leads to a m onotonic behavior as a function of L, with m uch larger bulk (L ! 1) m agnetization. The study of the spontaneous m agneti-

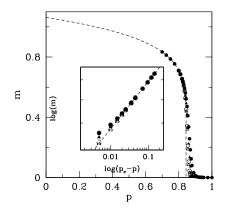


FIG.1: The spontaneous magnetization m as a function of the anisotropy p. The di erent data points refer to di erent values of the lowest magnetic eld  $h_{\rm m\ in}$  used in the small-eld extrapolation:  $h_{\rm m\ in}$  = 0.001 (black dots), 0.0005 (full triangles), 0.0001 (open circles), and 0.00005 (open triangles). The inset displays the same quantity in log-log plot to emphasize the power-law behavior. The dashed line is the tting curve m $_0$  = a ( $p_c$  p) (see text).

zation, reported below, con m s that the change of behavior is associated with the change in the ground state from spin liquid to spontaneously magnetized.

The magnetization m (p;h) increases with decreasing p at each xed value of h, and naturally increases with the magnetic eld h at each p. The dependence on h is weak at p ' 1 and vanishes as p ! 0. The critical behavior is evident in F ig. 1, where we report m<sub>0</sub> (p) as a function of p, obtained through a zero-eld extrapolation [9]. Except for a narrow region around the critical point [10], the data are well described by m<sub>0</sub> = a (p<sub>c</sub> p), for  $p < p_c$ , and m<sub>0</sub> = 0 for  $p > p_c$ , with a = 1:09, = 0:139, and  $p_c = 0.845$ , as obtained by numerically minimizing, with respect to  $p_c$ , the least-square t of logm<sub>0</sub>, which yields an \optimum " value of a and for any given  $p_c$ . The inset of F ig. 1 shows that 11 extrapolated points fall on the tting curve.

We can also extrapolate the linear susceptibility (p) for h ! 0 (see Fig. 2), noting the power-law behavior  $^{1} = b(p_{c} p)$  for  $p < p_{c}$ , and  $^{1} = b^{0}(p p_{c})^{\circ}$  for  $p > p_{c}$ , once again except in a small region close to the critical point. Using for  $p_{c}$  the value obtained from the spontaneous magnetization,  $p_{c} = 0.845$ , and performing a least-square t of log  $^{1}$ , we nd b = 41:1, = 1:71,  $b^{0} = 1:30$ , and  $^{0} = 1:70$ . The numerical agreement of the two indices and  $^{0}$  within numerical accuracy is a check of the reliability of our results. When studied over the entire parameter range, as a function of p, (p) obviously vanishes in the Ising limit (p ! 0), where the magnetization saturates (m\_{0} ! 1), and has a nite value in the H aldane spin-liquid phase at p = 1, which increases

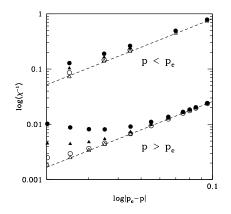


FIG.2: Inverse susceptibility  ${}^{1}$  as a function of p in a loglog scale. Notations are the same as in Fig. 1. The dashed lines are the tting curves  ${}^{1} = b(p_{c} p)$  for  $p < p_{c}$ , and  ${}^{1} = b^{0}(p p_{c})^{\circ}$  for  $p > p_{c}$  (see text).

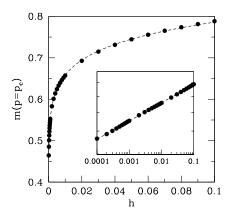


FIG. 3: The magnetization at the critical point  $p = p_c$  as a function of the magnetic eld. The inset shows the same quantity in log-log scale to emphasize the critical behavior. The dashed line is the tting curvem  $(h; p = p_c) = ch^{1=}$  (see text).

with increasing S ( = 18:50, for S = 1 [8]).

The exponent which characterizes the behavior of the magnetization as a function of the external eld h at criticality, m (h;p =  $p_c$ ) = ch<sup>1=</sup>, can be calculated by m eans of the scaling law = 1 + = . Substituting the values of and found above we obtain = 13.4. We can compare this value with a direct measure of . Fig. 3 shows the data form (p =  $p_c$ ;h), with  $p_c$  = 0.845, as a function of h. The log-log plot shows a linear behavior over three decades with a least-square exponent = 13.0 in agreem ent with the one obtained from the scaling law within num erical accuracy, and c = 0.938.

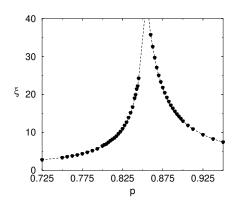


FIG. 4: Correlation length as a function of the anisotropy p. The dashed line is a guide to the eye.

Finally, by calculating the spin-spin correlation function along the easy axis  $C_K$  (r) =  $hS_{K+3+r}^{z} [S_{K+3+2r}^{z}]^{T}$  i (r = 0;1;2;...) [11], we determ ine the exponents ; <sup>0</sup> which characterize the divergence of the correlation length , given by = g(p\_ p) for  $p < p_c$ , and for  $p > p_c$ . The correlation length  $= q'(p p_c)$ is obtained by tting the long-distance behavior of the correlation function as  $C_K$  (r) = Ae  $r^{=}$  + B, where (see Fig. 4). By thing the data  $B = C_K (r ! 1).$ for log as a function of log  $\dot{p}$   $p_c \dot{j}$  assuming  $p_c = 0.845$ as determined from the t of the spontaneous magnetization, we nd = 0.86, g = 0.45 (tted with 11 points) and  $^{0} = 0.87, g^{0} = 1.04$  (tted with 12 points). It is worth noticing that the correlation length as a function of the anisotropy parameter p is rapidly reduced to a quantity of the order of the lattice spacing as p is reduced on the Ising (ordered) side, and reaches the nite value ' 6 in the Haldane spin-liquid state, at p = 1.

U sing the scaling laws, we can determ ine the e ective dimension at the phase transition  $d_{eff} = (2 + ) = = 2.3$ . We have therefore numerical evidence that the xedpoint e ective model is not relativistically invariant. In the ow from the spin-liquid to the xed point, along with the various critical exponents, also the dynam ical exponent z is therefore corrected in a non-trivial way.

In summary, we have studied the role of easy-axis anisotropy in the S = 1 AFM spin chain by means of DMRG. Our calculations show that the freezing of the quantum uctuations due to increasing easy-axis anisotropy at small magnetic eld is much alike the one obtained with increasing eld [3]. In particular the nonmonotonic dependence of the magnetization m on the size of the system L observed for the isotropic chain is gradually transformed into a monotonic increase. The extrapolation to zero magnetic eld reveals a quantum phase transition from a spin liquid to a spin solid at a nite value of the anisotropy parameter,  $p_c = 0.845$ . The values of the exponents indicate that the phase transition falls within a di erent universality class than the d = 2 Ising universality class (although quite close to it). Thus in the evolution from the spin liquid (where  $d_{eff} = 2$ ) to the Ising antiferrom agnet (where  $d_{eff} = 1$ ), a xed point is reached with a di erent e ective dimensionality  $d_{eff} = 2:3$  (i.e., a dynamical exponent z = 1:3). This result indicates that the lattice-renorm alization e ects and/or the less relevant coupling constants neglected in Ref. [12], play a role, even if quantitatively sm all, so that the critical exponents are close to, but di erent from, those of the two-dimensional Ising m odel.

W e acknow ledge a stimulating conversation with A. Parola, and many fruitful discussions with C.Castellani. W e also acknow ledge nancial support of IN FM /G through PA-G 0-4 and of M IUR Con 2001, prot. 2001023848.

- [1] F.D.M.Haldane, Phys. Rev. Lett. 50, 1153 (1983).
- [2] E. Ercolessi, G. Morandi, P. Pieri, and M. Roncaglia, Europhys.Lett. 49, 434 (2000); Phys.Rev.B 62, 14 860 (2000); A. S. G liozzi and A. Parola, Phys.Rev.B 64, 184439 (2001).
- [3] M. Capone and S. Caprara, Phys. Rev. B. 64, 184418 (2001).
- [4] S. R. W hite, Phys. Rev. Lett. 69, 2863 (1992); Phys. Rev. B 48, 10 345 (1993).
- [5] L.Cataldi, S.Caprara, M.Capone, work in progress.
- [6] p m easures the ratio between the xy coupling  $(J_{xy} = pJ)$ and the coupling along the z (easy) axis  $(J_z = J)$ , and decreases with increasing easy-axis anisotropy. A direct m easure of the anisotropy is provided, e.g., by  $(J_z=J_{xy})$ 1 = (1 p)=p, which vanishes in the isotropic lim it (p ! 1), and diverges in the Ising lim it (p ! 0).
- [7] A. Juozapavicius, S. Caprara, and A. Rosengren, Phys. Rev. B 56, 11 097 (1997); A. Juozapavicius, L. Urba, S. Caprara, and A. Rosengren, Phys. Rev. B 60, 14 771 (1999).
- [8] J. Lou, X. Dai, S. Q in, Z. Su, and L. Yu, Phys. Rev. B 60, 52 (1999).
- [9] We report data obtained by varying the minimum eld h<sub>m in</sub> used in the extrapolation. The value of h<sub>m in</sub> is im portant only close to the critical point.
- [10] The divergence of the response functions and of the correlation length at the critical point makes it in possible to num erically access a sm all region around it, where very long chains and sm all magnetic elds would be required for a good extrapolation, in plying a loss of num erical accuracy and/or an increase of the com puting time.
- [11] The correlation function is calculated, as custom any within DMRG [4], by rst increasing the chain up to a length 2K + 2, where K is taken reasonably large to reduce boundary e ects, and then starting the calculation by xing a spin on one of the two central sites of the chain, while the other goes further and further inside the block nearby, as DMRG iterations are continued. Convergence is checked by the overlap of the curves  $C_K$  (r) at various K. We used K = 50;100;150;200 and explored the range 0 r 100 to extract the correlation length.
- [12] H.J.Schulz, Phys.Rev.B 34, 6372 (1986).