A nom alous magnetization process in frustrated spin ladders

Tôru Sakaiy, Kiyom iO kam otoz, KouichiO kunishix and M asahiro Satoz

yD epartm ent of P hysics, Tohoku U niversity, A oba-ku, Sendai 980-8578, Japan zD epartm ent of P hysics, Tokyo Institute of Technology, M eguro-ku, Tokyo 152-8551, Japan

xD epartm ent of P hysics, N iigata U niversity, N iigata 950-2181, Japan

A bstract. We study, at T = 0, the anomalies in the magnetization curve of the S = 1 two-leg ladder with frustrated interactions. We focus mainly on the existence of the M = M $_{\rm S}$ =2 plateau, where M $_{\rm S}$ is the saturation magnetization. We reports the results by degenerate perturbation theory and and the density matrix renorm alization group, which lead to the consistent conclusion with each other. We also touch on the M = M $_{\rm S}$ =4 and M = (3=4)M $_{\rm S}$ plateaux and cusps.

PACS num bers: 75.10.Jm, 75.40.Cx, 75.50 Ee, 75.50.Gg

1. Introduction

A nom alies in the magnetization process, such as plateau, cusp and jump, in lowdimensional magnets have been attracting increasing attention in these years. In this paper, we investigate the elect of the frustrated interactions on the plateaux and cusps in the magnetization curve of the S = 1 two-leg ladder. Our Ham iltonian, sketched in Figure 1, is described by

$$H = J_{0} \begin{pmatrix} X^{N} & X^{N} \\ S_{j;1} & S_{2} + J_{1} \\ j=1 \end{pmatrix} (S_{j;1} & S_{i+1;1} + S_{j;2} & S_{i+1;2})$$

$$H = J_{0} \begin{pmatrix} X^{N} \\ + J_{2} \\ J_{2} \end{pmatrix} (S_{j;1} & S_{i+1;2} + S_{j;2} & S_{i+1;1})$$

$$H = J_{0} \begin{pmatrix} X^{N} \\ J_{2} \end{pmatrix} (S_{j;1} & S_{i+1;2} + S_{j;2} & S_{i+1;1})$$

$$H = J_{0} \begin{pmatrix} X^{N} \\ J_{2} \end{pmatrix} (S_{j;1} & S_{i+2;1} + S_{j;2} & S_{i+1;1})$$

$$H = J_{0} \begin{pmatrix} X^{N} \\ J_{2} \end{pmatrix} (S_{j;1} + S_{j;2} + S_{j;2} \end{pmatrix} (S_{j;1} + S_{j;2} + S_{j;2} \end{pmatrix} (S_{j;1} + S_{j;2} + S_{j;2})$$

where $S_{j;l}$ is the S = 1 operator at the jth site of the lth ladder (l = 1;2), H denotes the magnetic eld along the z direction, and all the couplings are supposed to be antiferrom agnetic unless otherwise noticed.

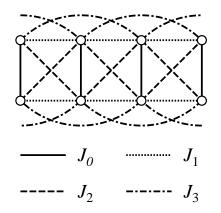


Figure 1. Sketch of the model H am iltonian (1).

We focus mainly on the elect of the frustrated interaction J_2 on the M = M $_s$ =2 plateau, where M is the magnetization and M $_s$ is the saturation magnetization, although we touch on other topics. In x2, we investigate the simple two-leg ladder with no frustration. The elect of the frustrated interaction J_2 on the M = M $_s$ =2 plateau is discussed in x3. The last section x4 is devoted to concluding remarks.

2. M $_{s}$ =2 plateau of sim ple S = 1 two-leg ladder

In case of the S = 1=2 simple ladder, the rung interaction is always relevant. In other words, in nitesimally small rung interaction brings about the spin gap at M = 0. The situation is quite di erent for the M = M $_{\rm s}$ =2 plateau of the present S = 1 m odel. When J₀ ! 1, the M = M $_{\rm s}$ =2 plateau obviously exists, because the problem is reduced to the two-spin problem. On the other hand, there will be no M = M $_{\rm s}$ =2

plateau in the J_0 ! 1 limit, because the ladder is essentially the single chain of S = 2 spins formed by the rung spin pair. Thus there exists the critical value of $J_0=J_1$. This quantum phase transition is thought to be of the Berezinskii-K osterlitz-Thouless (BKT) type [1,2]. We note that this $M_s=2$ plateau state is unique (not degenerate) from the necessary condition for the plateau [3]. It is interesting whether the critical point lies in the antiferrom agnetic side (i. e., $J_0 > 0$) or the ferrom agnetic side ($J_0 < 0$), when $J_1 > 0$ is xed. In nitesimally small J_0 yields the $M = M_s=2$ plateau if $J_0^{(cr)} < 0$, while it does not if $J_0^{(cr)} > 0$.

To estimate the above-mentioned critical point analytically, we employ the degenerate perturbation theory (DPT) [4]. Hereafter we set $J_0 = 1$ (energy unit) for convenience and due to the fact that the critical point lies in the antiferrom agnetic side, as will be seen later. Let us begin with the strong rung coupling limit $J_1 = J_0$. In this limit, around $M = M_s=4$, we can take only two states for the rung states, neglecting other 7 states: the lowest state with $S_{rung}^{z(tot)} = 0$ and that with $S_{rung}^{z(tot)} = 1$. We can express these states by the $T^z = 1=2$ and $T^z = -1=2$ states, respectively, of the psuedo spin T. The lowest order perturbation with respect to J_1 leads to the elective H am iltonian

$$H_{e} = \int_{e}^{X} J_{e}^{xy} (T_{j}^{x} T_{j+1}^{x} + T_{j}^{y} T_{j+1}^{y}) + J_{e}^{z} T_{j}^{z} T_{j+1}^{z} H_{e} T_{j}^{z}$$
(2)

$$J_{e}^{xy} = \frac{8J_{1}}{3}; \quad J_{e}^{z} = \frac{J_{1}}{2}; \quad H_{e} = H \quad 1 \quad \frac{J_{1}}{2}:$$
 (3)

The M = 0; M_s=4 and M_s=2 states of the original S system correspond to the M^(T) = $M_s^{(T)}$; 0 and $M_s^{(T)}$ states, respectively, where M^(T) $(M_s^{(T)})$ denotes the magnetization (saturation magnetization) of the T system. It is easy to obtain the eld corresponding to M^(T) = $M_s^{(T)}$ by considering the one-spin-down spectrum of H_e as

$$H_{M_{s}=2}^{(1)} = 1 + \frac{11J_{1}}{3} :$$
(4)

This $H_{M_{c}=2}^{(1)}$ gives the lower edge of the M = M s=2 plateau.

Similar DPT can be developed around M = $(3=4)M_{s}$, resulting in

$$H_{M_{s}=2}^{(2)} = 2 \quad J_{1};$$
 (5)

where $H_{M_s=2}^{(2)}$ gives the upper edge of the M = M_s=2 plateau. Thus, the critical value $J_1^{(cr)}$ where the M = M_s=2 plateau vanishes can be estimated from $H_{M_s=2}^{(1)} = H_{M_s=2}^{(2)}$, resulting in

$$J_1^{(cr)} = \frac{3}{14} = 0.214:$$
(6)

W e remark that there is no M = M $_{s}$ =2 plateau for the so-called isotropic case J_{1} = 1.

We have calculated the magnetization curves (Figure 2) by use of the density matrix renormalization group (DMRG) method. The DMRG result is consistent with the LS result $J_1^{(cr)} = 0.491$, if we consider the pathological nature of the BKT transition. We can clearly see the M_s=2 plateau $J_1 = 0.3$, while we cannot for $J_1 = 0.5$. It is di cult to judge for the $J_1 = 0.4$ case. This situation is qualitatively consistent with the DPT results, although the critical value is slightly larger than the DPT prediction (6). This is reasonable because the plateau region will narrow ly extend like

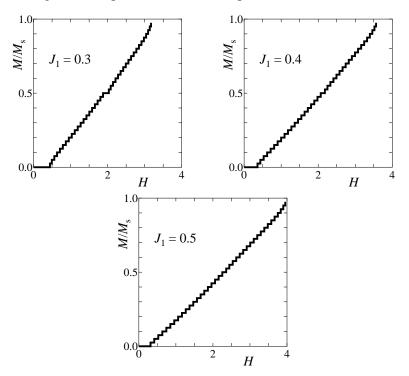


Figure 2. Magnetization curves of the simple ladder $(J_2 = J_3 = 0)$ when $J_1 = 0.3;0.4$ and 0.5 for 40 spins obtained by the DMRG. The M_s=2 plateau clearly exists for $J_1 = 0.3$, while it does not for $J_1 = 0.5$. It is di cult to judge for the $J_1 = 0.4$ case.

a beak of a bird on the J_1 H plane, as was seen in the diam ond type spin chain case [5].

The level spectroscopy (LS) m ethod [6{8] is very powerful in nding the quantum critical point of the BKT and Gaussian types. We have also performed the LS, the details of which will be published elsewhere. Our conclusion is

$$J_1^{(cr)} = 0.491:$$
(7)

which is consistent with the DMRG result. We have also perform ed the non-A belian bosonization approach, nding a qualitatively consistent conclusion with those by the above methods. Details of the LS method and the non-A belian bosonization approach will be published elsewhere.

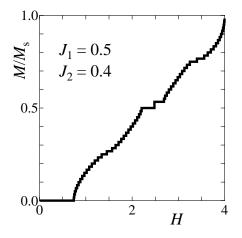
3. E ect of frustrated interactions

Let us consider the e ect of J_2 interactions on the M $_s\!=\!\!2$ plateau problem . The DPT in the previous section can be easily extended to the case with J_2 . We obtain

$$H_{M_{s}=2}^{(1)} = 1 + \frac{11J_{1}}{3} - \frac{5J_{2}}{3}; \quad H_{M_{s}=2}^{(2)} = 2 - J_{1} + 3J_{2};$$
(8)

yielding the critical line

$$J_2 = J_1 - \frac{3}{14}$$
(9)



F igure 3. M agnetization curve for 60 spins when $J_1 = 0.5$ and $J_2 = 0.4$.

The magnetization curve for the J_1 = 0.5; J_2 = 0.4 case calculated by the DM RG m ethod is shown in Figure 3. There exists the M $_{\rm s}$ =2 plateau which is not seen in the J_1 = 0.5, J_2 = 0 case (no frustration case), as shown in Figure 2. Furtherm one we can see the M $_{\rm s}$ =4 and (3=4)M $_{\rm s}$ plateaux, which is attributed to the Neel ordering of the T system , which was rst pointed out by our group [9]. The Neel ordering condition is known from H $_{\rm e}$ as $J_{\rm e}^{\rm xy} < J_{\rm e}^{\rm z}$, from which we obtain

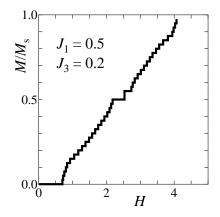
$$J_2 > \frac{13}{19} J_1 = 0.684 J_1;$$
(10)

for the M $_{\rm s}=4$ plateau. This condition is satis ed for the param eter set of Figure 3. The N eel ordering condition for the (3=4)M $_{\rm s}$ plateau is $J_2>0.6J_1$, which explains the fact that the width of the M = (3=4)M $_{\rm s}$ plateau is wider than that of the M $_{\rm s}=4$ plateau. B oth of the M $_{\rm s}=4$ and (3=4)M $_{\rm s}$ plateau require the spontaneous breaking of the translation sym m etry as is known from the necessary condition for the plateau [3]. W e have also employed the LS for this case, noting consistent results with that of the DM RG .

4. Concluding rem arks

Here we shortly touch on the e ect of J_3 . In the framework of the DPT, the J_3 interaction brings about the frustrated next-nearest-neighbor interaction between T_j and T_{j+2} , while the J_2 interaction does not. Thus, for su ciently large J_3 , the magnetization curve has cusps as found in Figure 5. These cusps are due to the mechanism proposed by Okunishi, Hieida and Akutsu [10]. The condition for the existence of the M s=4 plateau is $J_3 > 0.31J_1$ from the DPT [9]. The width of the plateau may be too narrow to be observed clearly in Figure 4.

We have discussed the plateaux and cusps in the magnetization curve of the S = 1 frustrated two-leg ladder by use of the DPT as well as the DMRG.We have also used the non-Abelian bosonization approach and the LS method, although we did not enter into their details. The results obtained by these methods are consistent with each others. We remark that the M $_{s}=4$ plateau of the present mechanism is possibly related to that observed in organic S = 1 spin ladder 3,3',5,5'-tetrakis(N - tert-butylam inxyl)biphenyl (abbreviated as BIP-TENO) [11].



F igure 4. M agnetization curve for 40 spins when J_1 = 0:3 J_2 = 0 and J_3 = 0:2. W e can see cusps near M = 0:15M $_{\rm s}$ and M = 0:85M $_{\rm s}$.

References

- [1] Berezinskii Z L 1971 Zh. Eksp. Teor. Fiz. 61 1144 (Sov. Phys.-JETP 34 610)
- [2] Kosterlitz J M and Thouless D J 1973 J. Phys. C: Solid State Phys. 6 1181
- [3] O shikawa M, Yamanaka M and A eck I 1997 Phys. Rev. Lett. 78 1984
- [4] Totsuka K 1998 Phys. Rev. B 57 3454
- [5] O kam oto K, Tonegawa T and Kaburagi M 2003 J. Phys.: Condensed M atter 15 5979
- [6] Nomura K and K itazawa A 1998 J. Phys. A: Math. Gen. 31 7341
- [7] O kam oto K 2002 P rog. T heor. P hys. Suppl. N 0.145, 208: cond-m at/0201013
- [8] Nomura K and K itazawa A 2002 in Proc French-Japanese Sym. "Quantum Properties of Low D im ensional Antiferrom agnets" (ed. A jiro Y and Boucher J-P, K yushu University Press): cond-m at/0201072
- [9] O kazakiN, O kam oto K and SakaiT 2001 J. Phys. Soc. Jpn. 70 636
- [10] O kunishi K, Hieida Y and A kutsu Y 1999 Phys. Rev. B 60 R 6953
- [11] SakaiT, O kazakiN, O kam oto K, K indo K, N arum iY, H osokoshiY, K ato K and Inoue K 2003 P hys. Status Sol. (b) 236 429