# In uence of topology on the perform ance of a neural network

## J.J.Torres , M.A.Munoz, J.Marro, and P.L.Garrido

D epartm ent of E lectr. and M atter P hysics, and Institute C arlos I for T heoretical and C om putational P hysics, U niversity of G ranada, E-18071 G ranada, Spain.

#### A bstract

We studied the computational properties of an attractor neural network (ANN) with di erent network topologies. Though fully connected neural networks exhibit, in general, a good performance, they are biologically unrealistic, as it is unlikely that natural evolution leads to such a large connectivity. We demonstrate that, at nite temperature, the capacity to store and retrieve binary patterns is higher for ANN with scale (free (SF) topology than for highly random (diluted Hop eld networks with the same num ber of synapses.We also show that, at zero temperature, the relative performance of the SF network increases with increasing values of the distribution power-law exponent. Some consequences and possible applications of our notings are discussed.

Key words: Scale-free topology, autoassociative networks, storage capacity PACS: 87.10.+ e, 05.10.-a, 05.50.+ q

#### 1 Introduction

There is a growing interest in evolving complex networks, in particular, networks with scale{free (SF) topology [1{3]. SF occurs in many di erent contexts, including the W W and the Internet, e-m ail and scienti c{citation networks, ecological, protein and gene interaction networks, etc. In these examples, the degree k of a vertex, i.e., the number of arcs linking it to other vertices, is power-law distributed, P (k) k (see gure 1). This in plies that the network includes a relatively large number of nodes with sm all connectivity, de ning what we call the network boundary, and a few nodes, the hubs,

Corresponding author

URL: jtorres@onsager.ugr.es (J.J.Torres).

with a large connectivity, com parable to the network size N . A sa consequence, SF networks exhibit the interesting sm all-world property, that is, the average path length between two nodes is very sm all com pared to the network size.

Evolving networks with such complex topology are also common in biology. Neuronal networks, for instance, seem to exhibit the small-world property. This was recently demonstrated in a set of in-vitro experiments of growing cultured neurons [4]. A though an impressive amount of work has been done in the last few years concerning SF networks, it has only recently been reported on the speci c consequences of such an architecture on the perform ance of auto{associative neural networks [5,6]. The authors in [5] show that a SF neural network is able to store and retrieve P patterns with a lower com puter{ m em ory cost than the fully {connected H op eld neural network. They also nd a sim ilar perform ance with a (biologically unrealistic) nearest { neighbor hypercubic Ising lattice. The authors in [6] study the zero tem perature behavior of di erent topologies, nam ely, the Barabasi{A lbert (BA) SF, sm all{world and random diluted networks, and a better perform ance for the random diluted case than for the other topologies is reported. How ever, for the relative large m can connectivity these authors use (hki = 50), the BA network has not the SF property [5], so that this result lacks interest.

We here report on the in uence of topology on the associative {mem ory task of the network as a function of tem perature. In particular we focus on two main issues, namely, on the robustness of the network perform ance against therm al noise for varying topology, and on the elect of varying the SF connectivity distribution P (k) on the network perform ance.

## 2 De nition of M odels

Consider the BA evolving network [1] with N nodes and (N  $_0$ ) links. Here,  $_0$  is the initial number of nodes generating the network,  $_0$  is the number of links that are added during the evolution at each time step, and N is the nal number of nodes in the network. This will latter be generalized to consider other SF networks. In order to have a neural system with the chosen topology, we place a binary neuron,  $s_i = 1$  or 0; at each node i; and then \store" P binary random patterns,  $f_i = 1 \text{ or } 0$ ;  $= 1; \dots; P$ ; with m ean activity level  $h_i$  i = 1=2: This is done in practice by associating a synaptic intensity  $!_{ij}$  at each link according to the Hebbian learning rule,

$$!_{ij} = \frac{1}{N} \sum_{i=1}^{N} (2_{i} \quad 1) (2_{j} \quad 1):$$
 (1)

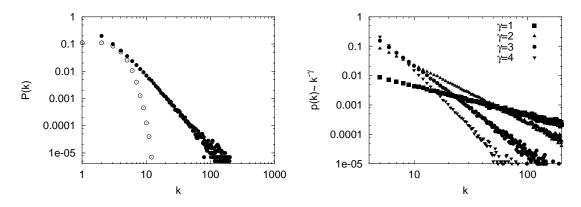


Fig. 1. Left: Connectivity probability distributions for a SF network with = 3 (led circles) and for a HDH network (open circles). Right: Connectivity probability distributions generated for a SF network by tuning the exponent : Each data point corresponds to an average over 100 networks with N = 4000 neurons each.

A meaningful direct comparison of this SF neural network (SFNN) and the standard Hop eld neural network cannot be made because the second case involves N<sup>2</sup> synaptic connections. A hypercubic Ising lattice has the same num ber of synapses than the SFNN; how ever, real neural systems are known to exhibit more complex neuron connectivity than the Ising network. Consequently, we compare the perform ance of the SFNN with that of a highly diluted Hop eld network (HDHN). The HDHN is obtained from the standard Hop eld network by random ly suppressing synapses until only (N <sub>0</sub>) of them remain, i.e., the number of synapses scales as N and not as N<sup>2</sup>. To maintain the SF behavior in the BA network, the value of must be very sm all compared to the network size, that is, N [5]. The connectivity distribution of the HDHN is illustrated in qure 1 (left). The main di erences between this distribution and the corresponding one for a SF network is that the latter has no typical connectivity value. M ore speci cally, the SF network distribution is a power law while the HDHN distribution has a maximum and an Gaussian decay and, consequently, may be characterized by a (typical) mean connectivity.

A relevant magnitude to monitor in order to compare the performance of di erent topologies is the overlap function, de ned for pattern as

m 
$$\frac{2}{N} \sum_{i}^{N} (2_{i} 1) q;$$
 (2)

The perform ance of the two networks is compared in gure 2 for P = 1 and = 3: This clearly shows that, excluding very low temperature, the retrieval of inform ation as characterized by m is better for the SFNN than for the HDHN. In both cases, the retrieval of inform ation deteriorates as P is increased. How – ever, we also observe that, at nite temperature, the perform ance of the SFNN increases signi cantly if one considers only the retrieval of inform ation con-

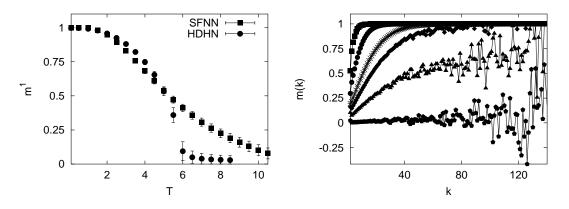


Fig. 2.R ight: 0 verlap curves for varying temperature (in arbitrary units) for a BA network (led squares) and a HDHN (led circles).Data correspond to an average over 100 realizations of a network with N = 1600 neurons, P = 1 and  $=_0 = 3$ : Left: Local overlap m (k) for a BA network as a function of the connectivity k for increasing values of the temperature (successive decreasing curves).

cerning neurons with a connectivity degree higher than certain value,  $k_0$ ; i.e., the hubs [7]. This can be understood on simple grounds by computing the local overlap  $m_i^1$  with one pattern for neuron i and averaging over all neurons with the same connectivity k: The resulting mean overlap for a given connectivity m(k) is plotted in gure 2 (right) for di erent temperatures. This shows that, even at high temperature, the local overlap for hubs is close to one whereas it is very sm all for the boundary ( uctuations in the lower curves are due to the sm all num ber of hubs present in the network for the relative sm all network size we are using). This nding re exts the \negative" role of the boundary and the \positive" role of the hubs on the SFNN perform ance during each retrieval experiment when therm all uctuations are considered. This observation is in agreem ent with the T = 0 behavior reported in [6].

A nother important issue is how the exponent of the distribution in uences the perform ance of SF network for associative memory tasks. In order to analyze this, we studied networks characterized by dierent power{law exponents. With this end, we used a Molloy{Red (MR) SF network [8] with P (k) k; where is a tunable parameter. As illustrated in gure 1 (right), the number of neurons in the network with a high connectivity increases as is decreased.

Even m ore interesting is when one com pares the behavior of the M R network with that of the HDHN in the lim it T = 0 (cf. gure 3). As them all uctuations are then suppressed, the network performance is only perturbed by the interference among the stored patterns. In order to consider the lim it of interest, we started with one of the stored patterns, and computed the state of each neuron according to the deterministic rule  $s_i(t+1) = (h_i(t))$ : Here, (x) is the Heaviside step function, and  $h_i = \int_{j}^{P} (i) w_{ij}s_j$  is the local eld associated with neuron i with the sum over all neurons j connected to it. At the end of the network evolution, we recorded the overlap,  $m_{final}$ ; with the starting

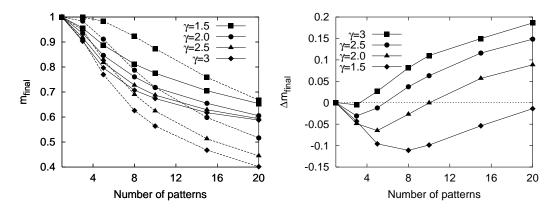


Fig.3.Left:Zero tem perature perform ance of a M olloy-Red SFN for = 1.5;2;2:5;3 (solid lines) compared to the perform ance of di erent HDHN with the same number of synapses (dashed lines), and as a function of the number of stored patterns P: Right:Relative di erence in the perform ance for the cases showed in the left panel.

pattern as a function of the total number of stored patterns P. In order to visualize the di erence in perform ance between the two types of networks, we de ned m final  $m_{final}^{SFNN}$   $m_{final}^{HDHN}$ . Figure 3 shows how this di erence in perform ance varies with the number of stored patterns. The graph illustrates that the SFNN has a better and better perform ance as compared with the HDHN as the number of stored patterns is increased. This e ect is enlarged as is increased. This can be understood by considering the di erent decays of P (k) for large k in both SFNN and HDHN, and the fact that for increasing values of ; the relative position of hkim oves to the left for both topologies, but due to the power{ law decay the e ect of the hubs remains for the SFNN.

Sum m ing up, the topology of a neural network has a key role in the processes of m em orization and retrieval of patterns. In particular, neural networks with scale (free topology m ay exhibit a better perform ance than H op eld (like networks with the same number of synapses distributed random ly over the network. O ur study can be useful to understand the role of regions with di erent connectivity degrees in real neural system s during m em orization and retrieval of inform ation. In particular, it m ay im prove our understanding of how uctuations or perturbations in the typical number of synapses of some brain areas can a ect the processing of inform ation and m em orization in these regions. O ur study also suggests the convenience of developing new m ethods to store the m ore relevant inform ation into the hubs, increasing in this way the e ective network-perform ance and e ciency. It would be desirable to check our ndings against experimental observations on real neural systems s focusing on the topology which is built up by natural selection. A cknow ledgm ents

W etanksDr.Pastor-Satorras for fruitful suggestions.This work was supported by the Spanish MCyT and FEDER \Ram on y Cajal" contract and project no BFM 2001-2841.

### References

- [1] R. Albert, A. Barabasi, Statistical mechanis of complex networks, Rev. Mod. Phys. 74 (1) (2002) 47{97.
- [2] S.Dorogovtsev, J.M endes, Evolution of networks, Adv. Phys. 51 (2002) 1079 1187.
- [3] R. Pastor-Satorras, A. Vespignani, Evolution and Structure of the Internet, Cambridge University Press, Cambridge, 2003.
- [4] O. She, I. Golding, R. Segev, E. Ben-Jacob, A. Ayali, Morphological characterization of in-vitro neuronal networks, Phys Rev E 66 (2) (2002) 021905.
- [5]D.Stau er, A.Aharony, L.Costa, J.Adler, E cient hop eld pattern recognition on a scale-free neural network, Eur. Phys. J.B 32 (3) (2003) 395{399.
- [6] P.M cG raw, M.M ezinger, Topology and computational perform ance of atractor neural networks, cond-m at/0304021.
- [7] J. Torres, M. Munoz, J. Marro, P. Garrido, to be published.
- [8] M. Molloy, B. Reed, A critical-point for random graphs with a given degree sequence, Random Struct. A lgorithm s 6 (2-3) (1995) 161{179.