Spin resonance peak in Na_xCoO₂ yH₂O superconductors: A probe of the pairing sym m etry

Jian-X in Li^{1;3} and Z.D.W ang²

1. National Laboratory of Solid States of Microstructure and Department of Physics, Nanjing University, Nanjing 210093,

China

2. Department of Physics, The University of Hong Kong, Pokfulam Road, Hong Kong, China

3.The Interdisciplinary Center of Theoretical Studies, Chinese Academ y of Sciences, Beijing 100080, China

M otivated by the recent discovery of superconductivity in layered N a_x C oO $_2 \quad$ yHO com pound, we investigate theoretically the spin dynam ics in the superconducting state with three possible p_x + ip_y -, d + id^0 -, and f-wave pairing sym-metries in two-dimensional triangular lattices. We methat a spin resonance peak, which is elaborated to have a close relevance to the relative phase of the gap function and the geometry of the Ferm i surface, appears in both in-plane and out-ofplane components of the spin susceptibility for the spin-singlet d + id^0 -wave pairing, while only in the out-ofplane (in-plane) component of for the spin-triplet p_x + ip_y -wave (f-wave) pairing. Because the pairing symmetry in this compound is still hotly debated at present, this distinct feature may be used to probe or determ ine it unam biguously with future neutron scattering experiments.

PACS number: 74.90.+ n,74.20 Rp,74.25 Ha

Recently, the superconductivity with T_c 5K is found in the $C \circ O_2$ -layered material, $N a_x C \circ O_2$ yHO [1]. This com pound consists of two-dim ensional(2D) C oO 2 layers where Co atoms form a 2D triangular lattice and is separated by a thick insulating layer of N a^+ ions and H $_2$ O molecules. Although its T_c is relatively low, it has still attracted much attention because it shares som e sim ilarities with high-T_c cuprates, in particular it may be another unconventional superconductor evolving from the doped M ott insulator. Therefore, the investigation of this compound is expected to give insight on the mechanism of unconventional superconductivity. So far, several quite di erent theoretical proposals [2{7] for its pairing symmetry, such as the spin-singlet $d + id^0$ -wave and the spin-triplet $p_x + ip_v$ -(or even f-)wave, have been put forward. On the other hand, experimental results on the pairing symmetry reported by di erent group have also been controversial, even with the sam e experim ental method [8{11].

In unconventional d- and p-w ave superconductors, the gap function (k) changes the sign (phase) around the Ferm i surface and thus would lead to zeros (nodes) in the superconducting (SC) energy gap j (k) j. Therefore, one can in principle determ ine the gap function and consequently the pairing symmetry, by measuring the distribution of the phase and/or node positions. In practice, it is the node positions rather than the phase that can be inferred in usual therm odynamic, transport, and NMR ex-

perim ents. Therefore, the probe of the node position has been mostly used in the clari cation of the pairing sym m etry in unconventional superconductors [12]. How ever, the much debated pairing sym metries so far proposed for the SC state of N a_x C oO 2 yH O are the broken-timereversal-sym m etry d + id^0 and $p_x + ip_y - w$ aves. In this case, the energy gap j (k) j= $\frac{2}{d}(k) + \frac{2}{d^0}(k)$ is nodeless. So, a probe which is directly related to the phase is of special in portance for the determ ination of the pairing symmetry in this compound as well as in other unconventional superconductors. This is evident by noting the crucial in pact of the tricrystalphase-sensitive experim ent [13] on the determ ination of the dom inating d_{x^2} v^2 pairing symmetry in high- $T_{\rm c}$ superconductors. In this Letter, by noting that a spin resonance peak appears in di erent com ponents of the dynam ical spin susceptibil-İtу for all three possible pairing symmetries in the 2D triangular lattice with the nearest-neighbor(n.n.) pairing interaction, we show that the identi cation of the spin resonance peak in the SC state, which can be carried out by neutron scattering experim ents, m ay also provide an unam biguous clue to probe/determ ine the pairing symmetry in this compound. We elaborate that the occurrence of the spin resonance peak in a speci c com ponent of the dynamical spin susceptibility exclusively corresponds to a de nite change of the phase of (k).

To handle both the spin-singlet and spin-triplet superconductivity in the sam em odel as well as to capture the essential physics of electron correlation, we employ a phenom enologicalt U V model [14,15] on a 2D triangular lattice, in which an electron n. pairing interaction (V) is responsible for superconductivity and an on-site H ubbard U for the electron correlation. A fier choosing the m ean-eld parameter $_{ij} = V (< c_{i^{m}} c_{j^{\#}} > < c_{i^{\#}} c_{j^{m}} >$)=2, we can write the electron H am iltonian as,

$$H_{eff} = \begin{array}{c} X & X & X \\ [tc_{i}^{y} c_{j} + h c:] + U & n_{i^{*}} n_{i^{\#}} \\ & \begin{pmatrix} < ij > ; & i \\ X & & i \\ & - & [ij (c_{i^{*}}^{y} c_{j^{\#}}^{y} & c_{j^{*}}^{y} c_{j^{*}}^{y}) + h c:] \\ & < ij > \end{array}$$
(1)

where the upper sign is for the spin-triplet pairing state and the lower sign for the spin-singlet pairing state. Note that the actual superconducting pairing mechanism is still unclear at present and thus is not specified in this phenomenological model. In the triangular lattice, the dispersion of quasiparticles is

$$k_{k} = 2t[\cos k_{x} + 2\cos \frac{k_{x}}{2}\cos \frac{p-3k_{y}}{2}]$$
 (2)

For 2D triangular lattices with the n.n. superconducting pairing interaction, only d_{x^2} v^2 id_{xy}-wave, p_x ip_y-wave, and f-wave pairing states may exist [16] $p = \frac{1}{k} = \frac{1}{k}$ $\begin{array}{c} : \underbrace{i}_{k} \underbrace{j}_{k} \underbrace{d_{+} i d_{0}}_{k} = \underbrace{0}_{k} f[\cos(k_{x}) & \cos(k_{x}=2) \cos(\overline{3}k_{y}=2)] + \\ i \underbrace{3} \sin(k_{x}=2) \sin(\overline{3}k_{y}=2) \underbrace{g, ii}_{k} \underbrace{p_{x}^{+} i p_{y}}_{k} = \underbrace{0}_{k} f[\sin(k_{x}) + \\ \sin(k_{x}=2) \cos(\overline{3}k_{y}=2)] + \underbrace{i}_{3} \cos(k_{x}=2) \sin(\overline{3}k_{y}=2) g, and \end{array}$ iii) $\int_{k}^{f} = \int_{0}^{f} f \sin(k_x) + 2 \sin(k_x=2) \cos(\sqrt[f]{3}k_y=2)g$. G iven the attractive interaction V and with t < 0 [2,4,15], the mean-eld calculation of Eq.(1) shows that nearly degenerate singlet d+ id⁰- and triplet f-wave solutions are favored at doping n = 0.4, while the triplet $p_x + ip_y$ wave is stable at n = 1.35, where n is the average electron number per site [15,17]. In order to compare the results for di erent pairing sym metries with roughly the same SC gap, we have chosen V = 0.75t for n = 0.4and V = 1:7t for n = 1:35, which gives $_0 = 0:015t$ for $f - w ave_{n} = 0.014t$ for $d + id - w ave_{n} = 0.4$) and $_0 = 0:15t \text{ for } p + ip \text{-wave } (n = 1:35)$. The e ective onsite Hubbard interaction is assumed to be U = 3t [18].

The bare spin susceptibility is given by,

$${}^{0}_{ij}(q;!) = \frac{1}{4N} \sum_{k}^{X} \left[\frac{C_{ij}(k;q)(F_{k;q}^{+})}{! + \frac{F_{k;q}^{+} + i}{k_{k}q + i}} - \frac{C_{ij}(k;q)(F_{k;q}^{+})}{! + \frac{F_{k;q}^{+} + i}{k_{k}q + i}} + \frac{2C_{ij}^{+}(k;q)F_{k;q}}{! + \frac{F_{k;q}^{+} + i}{k_{k}q + i}} \right] \quad (3)$$

where the coherence factors are,

$$C_{ij}(k;q) = [1 \quad \frac{k + q + Re(k + q)}{E_{k+q}E_{k}}] \quad (4)$$

for the spin-singlet pairing and if ij = zz (the out-of-plane component of) for the spin-triplet pairing, and

$$C_{ij}(k;q) = [1 \quad \frac{k + q}{E_{k+q}E_{k}}] \quad (5)$$

if ij = + (the in-plane component of) for the spintriplet pairing. $F_{k,q} = f(E_{k+q}) f(E_k)$ and $_{k,q} = E_k E_{k+q}$, with $E_k = \frac{2}{k} + j_k \hat{j}$ and $f(E_k)$ the Ferm i distribution function. Near T = 0, only the rst term in Eq.(3) with the coherence factor C, involving the creation of quasiparticle pairs, contributes to the spin susceptibility. An essential di erence in the coherence factors between the spin-singlet pairing (or the component $_{zz}$ for spin-triplet pairing) and the component $_{+}$ for spin-triplet pairing is a sign di erence in front of Re[$_{k} = k+q$]. This sign di erence is the key point for our later discussions. The many-body correction to the spin susceptibility is included by the random phase approximation [18]. In this way, the renorm alized spin susceptibility is given by,

$$ij (q;!) = {}^{0}_{ij} (q;!) [1 \quad U \; {}^{0}_{ij} (q;!)] \; {}^{1}:$$
(6)

The momentum dependences of the dynamical spin susceptibility for ! = 0.02t in the SC state (T = 0.0001t) are presented in Fig.1. For the $p_x + \frac{ip_y}{p_y}$ -wave pairing, a peak near $Q_1 = 0.94$ (2 =3;2 = 3) can be seen. W hile, for the f-wave and d + id^0 -wave pairings, a peak near $Q_2 = (0; 3 = 2)$ appears. An obvious feature, seen from the gure, is that these peaks depend only on the doping density and is irrespective of the symmetry of the pairing spin state and the components of Im . This is due to the fact that these peaks arise from the nesting of Ferm i surface which is determ ined only by the doping. The nesting wavevectors Q_1 and Q_2 which correspond to these two peaks are denoted as dashed lines with arrows in Fig.2. We note that a much sharper peak occurs around q = (0;0) for the in-plane component Im _ in the case of the spin-triplet pairing. This peak already presents in the norm alstate (not show n here) and re ects an enhanced ferrom agnetic uctuations which may arise from the substantial density of state at the Ferm i level. However, it is suppressed highly for spin-singlet pairing and for the out-of-plane component in the spin-triplet pairing as shown in Fig.1.

In Fig.3 (a), we present the frequency dependence of Im at Q₁ for the spin-triplet $p_x + ip_y$ -wave pairing. It is seen that a spin resonance peak occurs near ! = 0.05t for the out-of-plane component Im $_{zz}$, but is absent for the in-plane component Im $_+$. However, in sharp contrast, the spin resonance peak appears in the in-plane component of Im $_+$ rather than in the out-of-plane component for the spin-triplet f-wave pairing (Fig.3 (b)). Moreover, the spin resonance peak can be found in both components for d + id⁰ pairing, via the relation Im $_+ = 2Im_{zz}$ which holds for a spin-singlet state. These distinctly different features for all three possible pairing states are significantly in portant because they may be used as an unambiguous clue to probe/determ ine experimentally the pairing symmetry in this compound.

To understand our observation clearly, we plot the bare spin susceptibility Im $_0$ in Fig.4. It is clear that a peak is evident at the spin gap edge followed by a step-like decrease just below the gap edge in the channels in which there is a spin resonance peak. U sing the K ram ers-K roenig relation, we will obtain a logarithm ic singularity in its real part R e $_0$. Thus, the RPA correction will further m agnify this e ect and lead to a sharp peak near the gap edge. This indicates that a peak just above the spin gap edge is the source of the spin resonance.

From the BCS theory, the density of states (DOS) is divergent just above the SC gap edge, which is expected to a ect som e physical quantities. How ever, the e ect is

limited by the coherence factor. The most evident e ect of the coherence factor \mathbb{E} qs.(4) and (5)] is for energies \mathbb{E}_{k} and E_{k+q} near the quasiparticle gap edge $_0$, in which it is either 0 or 1, depending on the relative sign of k and k+q. Speci cally, C is negligible unless $_k$ and $_{k+q}$ are of opposite signs for the spin-singlet pairing [19] and for the out-of-plane component in the spin-triplet pairing, or of the same sign for the in-plane component in the spin-triplet pairing. With these general considerations, let us now address why a peak appears in one com ponent of the spin susceptibility, but is absent in the other. In Fig 2, we plot the phase (+ sign denotes the phase 0, sign the phase) and node position (dotted lines) for various term s of the three possible pairing sym metries. The Fermi surface for n = 1.35, where the $p_x + ip_y$ -wave is favored, is a circle around (0;0) point. For either the p_x or p_y term, the two half circles separated by the line nodes will have the opposite (di erent) sign (phase) of the gap function kp_Therefore, for the wave vector $Q_1 = 0.94$ (2 =3;2 = 3), k and k+0. have the opposite sign. According to Eqs.(4) and (5), the coherence factor C is appreciable for ij = zz and vanishes for ij = + . As a result, the DOS peak shows up in the out-of-plane component Im $_{zz}$ and does not in the in-plane component Im + as shown in Fig.4(a). A lso for the spin-triplet pairing but with the f-wave, kand $k+Q_2$ connected by $Q_2 = (0; \overline{3} = 2)$ are of the sam e sign (phase) [Fig.2]. Therefore, the DOS peak exists in Im + , instead of in Im _{zz} [Fig.4(b)]. The most de nite dem onstration of this argum ent can be found in the case of the d + id⁰ wave, where an appreciable coherence factor C [Eq.(4)] requires that k and k+q have the opposite sign. How ever, from Fig 2 one can see that, though the k's connected by wave vector Q_1 satisfy the requirement for the d^0 term, those for the d term do not. To see their e ect, we have calculated the results for d and d⁰ terms, separately. As shown in the inset of Fig.3(b), we nd no peak for the d-wave term, but a sharp peak for the $d^0\mbox{-wave term}$. Remembering that the term $\operatorname{Re}\begin{bmatrix} d^{+} \operatorname{id}^{0} & d^{+} \operatorname{id}^{0} \\ k & k+q \end{bmatrix} = \begin{bmatrix} d & d \\ k & k+q \end{bmatrix} = \begin{bmatrix} d & d \\ k & k+q \end{bmatrix}$ one will expect that it is the e ect of d⁰ term dom in a tes for the d + id⁰ wave. The only dierence between the cases of d- and d⁰-wave pairings is their sign (phase) of the gap function. So, it shows de nitely that the spin resonance peak depends uniquely on the relative phase of the gap functions connected by the transition wave vector, when the Ferm i surface is given. Therefore, the spin resonance peak appears in specic components of the dynamical spin susceptibility with distinctly di erent ways for the proposed possible pairing states. We suggest that neutron scattering experiments can probe the above mentioned spin resonance peak, as done for high- T_c cuprates [20], and thus to identify the pairing sym m etry of N a_x C oO 2 yH2O superconductors.

Before concluding the paper, let us use the above idea

to address the anisotropic suppression of the spin response at q = (0;0) shown in Fig.1. At q (0;0), the two gap functions connected by q will surely have the same phase. So, the coherence factor C will be negligible for the spin-singlet pairing and the out-of-plane component of the spin-triplet pairing, but it is not for the in-plane component. Thus, comparing with that in the norm alstate and in the latter case, the spin response in the form er case is strongly suppressed.

In conclusion, we have found that the spin resonance peak exists in distinctly di erent ways for three possible pairing sym m etries proposed for new ly discovered $C \circ O_2$ layer m aterials N $a_x C \circ O_2$ yHO, and suggested to use it as an unam biguous clue to probe/determ ine the pairing sym m etry in future inelastic neutron scattering experiments. M oreover, we have elaborated that the spin resonance peak has a close relevance to the relative phase of the gap function and the geom etry of the Ferm i surface.

After the completion of this work, we noticed a preprint [21] by Li and Jiang, in which a spin resonance peak was predicted only for the spin-singlet $d + id^0$ -wave pairing in the fram ework of the t J m odelon triangular lattices and by using the slave-boson approach.

We are grateful to Q. Han for useful discussions. The work was supported by the National Nature Science Foundation of China (10074025,10021001), the M inistry of Science and Technology of China (NKBRSF-G 19990646), and the RGC grant of Hong Kong.

- [1] K.Takada et al., Nature 422, 53 (2003).
- [2] G.Baskaran, Phys. Rev. Lett. 91, 097003 (2003).
- [3] B.Kum ar and B.S.Shastry, cond-m at/0304210.
- [4] Q H.W ang, D.H.Lee, and P.A.Lee, cond-m at/0304377.
- [5] M . O gata, cond-m at/0304405.
- [6] T. Tanaka and X. Hu, cond-m at/0304409.
- [7] H. Ikeda, Y. Nisikawa, and K. Yamada, condmat/0308472.
- [B] Y. Kobayashi, M. Yokoi, and M. Sato, condmat/0305649.
- [9] T.W akiet al, cond-m at/0306036.
- [10] T.Fujim oto et al., cond-m at/0307127.
- [11] K. Ishida et al., cond-m at/0308506.
- [12] For a review on unconventional superconductivity in Sr₂RuO₄, see A.P.M ackenzie and Y.M aeno, Rev.M od. Phys.75, 657 (2003) and also T.M.Rice, Physica C 341– 348, 41 (2000). A proposal for testing the node direction in layered organic superconductor can be found in J.X. Li, Phys.Rev.Lett. 91, 037002 (2003).
- [13] C.C.T suei and J.R.K irtley, Rev.M od. Phys. 72, 969 (2001).
- [14] J.X. Zhu and C.S.Ting, Phys.Rev.Lett. 87, 147002
 (2001).
- [15] Q.Han et al, cond-m at/0306408.

- [16] For a spin-triplet pairing state, a three-component complex vectord $(k) = [d_x (k); d_y (k); d_z (k)]$ is adopted to represent its spin dependence. In this way, the gap function can be written as, $(k) = [d(k) \quad i_2]$, with are the Paulim atrices. Following the argument in Ref. [6], we assume that the pairing state is unitary and the d vector is perpendicular to the cobalt plane, i.e., d jz jz. In this case, $_k = d_z (k)$. For a spin-singlet pairing, a single complex function $_k$ is su cient for the gap function.
- [17] In the case of electron doping, the average electron num ber n = 1:35 (n = 0:4) corresponds roughly to the experimental value in N a_x C oO $_2$ yHO with x = 0:35 (x = 0:6) for t < 0 (t > 0).
- [18] We also tried other values in the range of U = t 35t, where the random phase approximation (RPA) is still valid. The conclusions obtained here do not change qualitatively. We note that the weak coupling approache (RPA) can still give accurate results for the spin susceptibility even for the intermediate coupling if an effective (reduced) U is used, as shown by N.Bulut, D.J. Scalapino and S.R.White, Phys.Rev.B 47, 2742 (1993).
- [19] In the case of spin-singlet pairing such as the d wave, this was previously pointed out by Anderson et al. [Science286, 1154 (1995); Phys. Rev. Lett. 75, 316 (1995)]
- [20] J. Rossat-M ignod et al., Physica C 185, 86 (1991); P. Dai et al., Science 284, 1344 (1999); P. Bourges et al., Science 288, 1234 (2000); H. He et al., Science 295, 1045 (2002) and references therein.
- [21] T. Liand Y. J. Jiang, cond-m at/0309275.

FIGURE CAPTIONS

Fig.1 M on entum dependence of the spin susceptibility Im with ! = 0.02t for (a) $p_x + ip_y$ -wave at n = 1.35, and (b) f-and d+ id⁰-waves at n = 0.4. The m on entum is scanned along the path shown in the inset of Fig.1 (a).

Fig.2 Ferm i surface (think lines) and phase () of the gap functions for three possible pairing sym m etries. The dotted lines denote the node positions which separate the regions with di erent phases, and the dashed lines with arrows represent the transition wave vectors Q_1 and Q_2 as indicated in Fig.1.

Fig.3 Frequency dependence of the spin susceptibility Im in the SC state (T = 0.0001t): (a) for the $p_x + ip_y - wave at n = 1.35$ and Q_1 , (b) for the f- and d + $id^0 - waves at n = 0.4$ and Q_2 . The inset of Fig.(b) shows the results for the pure d and d^0 waves, respectively.

Fig.4 Frequency dependence of the bare spin susceptibility $_0$ in the SC state (T = 0.0001t) calculated from Eq.(3): (a) for the $p_x + ip_y$ -wave at n = 1.35 and Q₁, where the solid line indicates the out-of-plane component $_{zz}^0$ and the dashed line the in-plane component $_{zz}^0$, where the indicates at n = 0.4 and Q₂, where the solid line indicates $_{zz}^0$ of the f wave, the dashed line $_{+}^0$ of the f wave and the dotted line $_{-}^0$ for d + id⁰ wave.

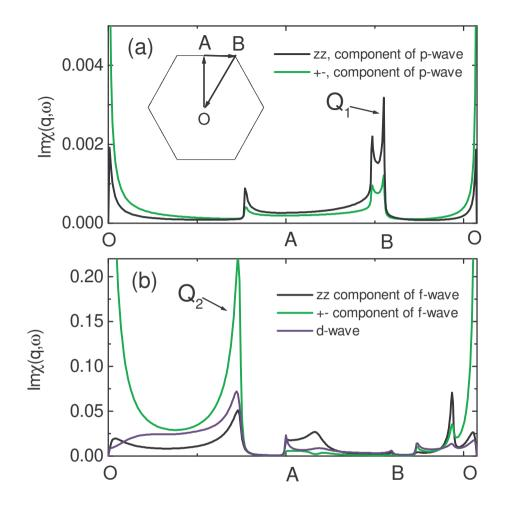


Fig.1, Li and Wang

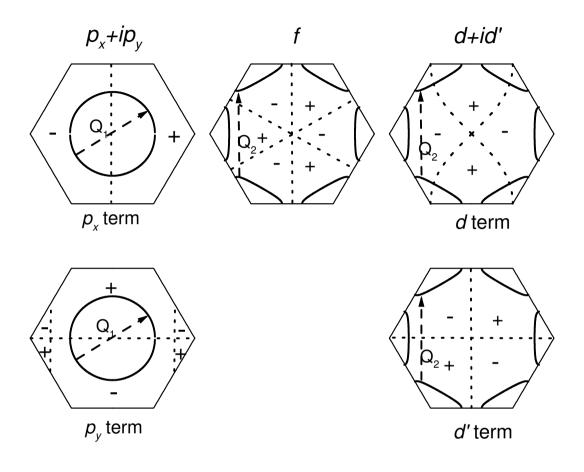


Fig.2, Li and Wang

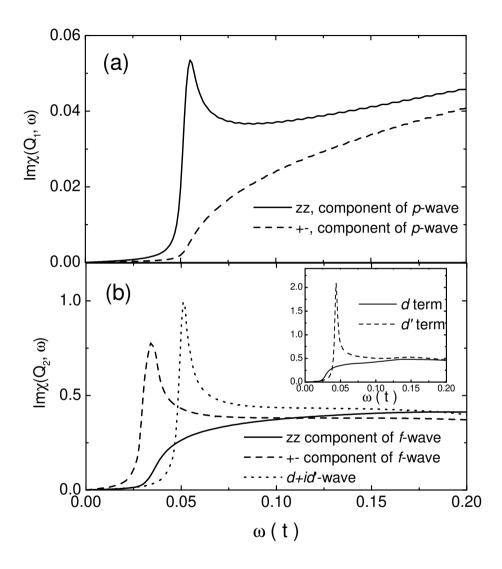


Fig.3, Li and Wang

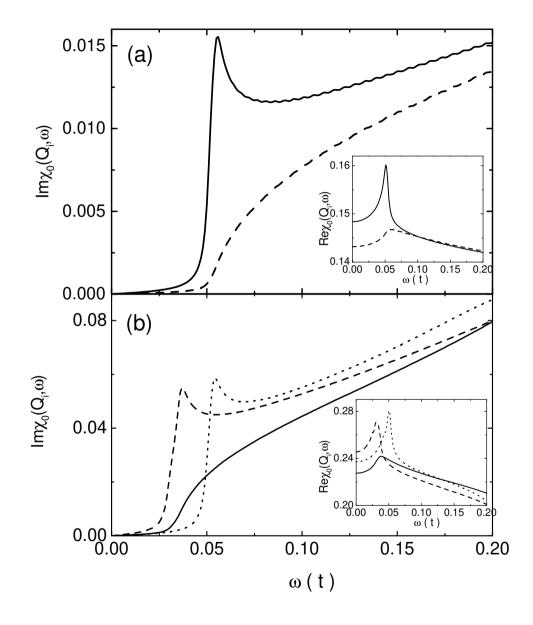


Fig.4, Li and Wang