## Lattice D istortion and M agnetic G round State of Y T iO $_3$ and LaT iO $_3$

I. V. Solovyev

PRESTO-JST, Institute for Solid State Physics, University of Tokyo, Kashiwanoha 5-1-5, Kashiwa, Chiba 277-8531, Japan (Dated: April 14, 2024)

E ects of lattice distortion on the magnetic ground state of Y T iO  $_3$  and LaiO  $_3$  are investigated on the basis accurate tight-binding param etrization of the  $t_{2g}$  electronic structure extracted from the local-density approximation. The complexity of these compounds is related with the fact that the  $t_{2g}$ -level splitting, caused by lattice distortions, is comparable with the energies of superexchange and spin-orbit interactions. Therefore, all these interactions are equally important and should be treated on an equal footing. The H artree Fock approximation fails to provide a coherent description simultaneously for Y T iO  $_3$  and LaT iO  $_3$ , and it is essential to go beyond.

PACS num bers: 75.25.+ z; 71.27.+ a; 75.30 Et; 71.70.-d

A m ong the large variety of transition-m etal perovskite oxides, Y T iO<sub>3</sub> (Y T O) and LaT iO<sub>3</sub> (LT O) have received a particular attention. B oth are regarded as prototypical examples of M ott-H ubbard insulators. It appears, how - ever, that these, form ally isoelectronic compounds (having one 3d electron in the triply-degenerate  $t_{2g}$  shell), exhibit very di erent m agnetic properties: Y T O is a ferrom agnet, whereas LT O is a three-dim ensional (G-type) antiferrom agnet. A nother puzzling feature is the nearly isotropic m agnon spectrum, observed both in Y T O and LT O despite a noticeable orthorhom bic distortion.<sup>1,2</sup>

O wing to the fractional population of the  $t_{2g}$  m anifold, the orbital degrees of freedom are expected to play a very in portant role and a lect the magnetic properties. However, the theories proposed in this context crucially depend on several factors, and there are two points of view which are currently discussed in the literature. (i) The literature is based on the generalization of the superexchange (SE) theory of spin and orbital interactions between degenerate  $t_{2g}$  levels. It starts with the spin-orbital SE m odel by K ugel and K hom skii (K & K),<sup>3</sup> and exploits the idea of orbital uctuations, which are inherent to this m odel.<sup>4</sup> (ii) The spin and orbital structure is fully determ ined by lattice distortions, which lift the orbital degeneracy.<sup>5,6,7,8,9</sup> The role of (relativistic) spin-orbit (SO) interaction has been also emphasized.<sup>10</sup>

Therefore, there are two in portant questions, which can be clari ed on the basis of electronic structure calculations. (i) W hat is the e ect of the lattice distortion on the electronic structure of YTO and LTO? Particularly, how do the  $t_{2g}$  levels split by this distortion? (ii) W hat is the hierarchy between the  $t_{2g}$ -level splitting, the SE interaction energy, and the SO coupling?

The SE interaction in the bond i-j is basically the kinetic energy gain, which is acquired by the  $t_{2g}$  electron occupying the atom ic orbital jii at the site i in the process of virtual hoppings into the subspace of unoccupied orbitals  $P_{j}$  at the (neighboring) site j, and vice versa:<sup>11</sup>

$$\mathbf{"}_{ij}^{\circ} = \frac{\underline{ij}}{\underline{E}^{\circ}} \qquad \frac{\underline{hi}\underline{b}_{ij}\underline{p}_{ji}\underline{jii} + (\underline{i} \\ \underline{s} \\ \underline{j} \\ \underline{s} \\ \underline{s} \\ \underline{s} \end{cases}; (1)$$

where and <sup>0</sup> are the spin states associated with the

sites i and j, respectively, and the transfer interactions  $\mathfrak{b}_{ij}$  are allowed only between orbitals with the same spin. For the nearest-neighbor interactions in the perovskite lattice, it is su cient to consider two collinear con gu- $^{0}$  = "" and "#, and select<sub>p</sub> the ones which m inrations, in ize the total energy gain  $\mathbf{n}_{\mathrm{T}} = \frac{1}{2} \begin{bmatrix} \mathbf{r} & \mathbf{n}_{\mathrm{ij}} \end{bmatrix} \begin{bmatrix} \mathbf{n}_{\mathrm{ij}} & \mathbf{n}_{\mathrm{ij}} \end{bmatrix}$ . In the case of the antiferrom agnetic (AFM ) alignment,  $^{0}=$  "#, all orbitals with the spin " at the site j are located in the unoccupied part of the spectrum and available for the hoppings. Therefore,  $\mathbf{p}_{j} = 1$  and  $\prod_{ij}^{*} = hi \mathbf{p}_{ij} \mathbf{p}_{ji}$  if  $i \neq i$ . <sup>0</sup>= "", the oc-In the ferrom agnetic (FM or F) case, cupied orbital jji should be excluded from the subspace  $p_j$ . This yields  $p_j = 1$  jjihjj and ij = ijij, where  $_{ij}=2$  hi $\beta_{ij}$   $_{ij}^{2}$ . E <sup>°</sup> is the on-site C oulom b interaction between two 3d electrons, which also depends on the spin state:  $E^{"*}=U$  while  $E^{""}=U$  J, where U is the Coulomb repulsion and J is the intra-atom ic exchange coupling.<sup>12</sup> Because of this J, the "orthogonal" orbitals, which do not interact via the kinetic energy tem, hibijii=0, tend to stabilize the FM structure. In ij' ij, the FM alignment does not the opposite lim it lead to any energy gain, and the coupling will be AFM .

The alternation of occupied orbitals at di erent atom ic sites (the orbital ordering { 00) should be found variationally and minimize  $"_T$ . This is the basic idea of the K & K theory.<sup>3</sup> The orbital interactions have the same origin as the spin SE. Therefore, the energy gain associated with the 00 is of the order of  $"_T$  1=U, and there is a strong interplay between spin and orbital degrees of freedom. In the degenerate case, one can always nd some orthogonal con guration of the occupied orbitals, which in the single-determ inant Hartree-Fock (HF) approach corresponds to the FM ground state (GS). How – ever, the HF solutions remain degenerate with respect to some num ber of orbital con gurations. This degeneracy leaves a room for orbital uctuations, which may alter the HF conclusion about the form of the magnetic GS.<sup>4</sup>

An alternative mechanism of the 00 is the lattice distortions, which lifts the orbital degeneracy and acts as an external eld constraining the form of occupied orbitals in Eq. (1). Since the orbital degeneracy is lifted, the HF approach may be justi ed<sup>6,8</sup> This mechanism is proportional to the electron-phonon coupling, and will dom inate over the K & K SE mechanism in the large-U limit. Then, the OO does not depend on the magnetic state and the mapping onto the H eisenberg model yields the following expression for  $J_{ij} = \frac{1}{2} {\binom{n+1}{ij}} {\binom{n+1}{ij}}$ :

$$J_{ij} = \frac{{}^{"\#}_{ij}}{2} \frac{J = U \qquad {}^{ij} = {}^{"\#}_{ij}}{U \qquad J}; \qquad (2)$$

which can be both FM and AFM, depending on the ratio of J=U and  $_{ij}=$   $_{ij}^{'\#}$ .

Let us consider the second scenario and assume that all relevant interactions can be described in the basis of some local  $t_{2g}$  orbitals K i, K i, and K i, associated with the T i sites. Then, the occupied orbital at the site 1 (see Fig. 1) can be searched in the form  $li = \sin \cos K$  i+ sin  $\sin K$  i+ cos K i, and the ones at the sites 2 and 3 are automatically generated from li using the symmetry operations of the D  $^{16}_{2h}$  group (the 180 rotations around the orthorhombic a and c axes, respectively). In principle, and are uniquely determined by the lattice distortion.

However, it is sometimes tempted to approach the problem from the opposite side,<sup>7</sup> and nd and from the condition  $J_{12}=J_{13}$ , suggested by recent neutron scattering studies.<sup>1,2</sup> In order to illustrate this idea, let us consider a simpli ed model and choose jX i, jY i, and Zi as jyzi, jzxi, and jxyi, respectively, in the cubic coordinate frame shown in Fig. 1. The transfer interactions are param eterized according to Slater and Koster (S&K): i.e., the only nonvanishing matrix elements along z are  $t_{13}^{X X} = t_{13}^{Y Y} = t$ , etc. Then, it is easy to verify that the condition  $J_{12} = J_{13}$  leads to the following OO  $:^{13}$  jli=  $2i = \frac{1}{2}$  (kyi+ kyzi+ jzi),  $\beta i = j i = \frac{p^2}{3}$  (xyi jzi jzi), which does not depend on J=U. This is precisely the 00 proposed in Ref. 7. It is compatible with the orthorhom bic D  $^{16}_{2h}$  symmetry, and corresponds to som e local trigonal distortion, caused by either oxygen or La displacem ents.

This result, however, prompts several new questions. (i) The magnetic coupling is expected to be AFM for all reasonable values of J=U. Therefore, this would explain the experim ental situation in LTO, but not in YTO. (ii) It is not clear whether this 00 is compatible with the actual experimental distortion observed in LTO.Note that in the D<sup>16</sup><sub>2b</sub> group, only inversion centers coincide with the Tisites. Therefore, the localt2g-level splitting is controlled by 5 independent param eters, which m ay include both trigonal and Jahn-Teller m odes. All distortions are form ally equivalent, at least from the view point of D  $^{16}_{2h}$ symmetry, and a priori there is no reason why the particular trigonal mode should dom inate. In addition to the  $t_{2g}$ -level splitting, the crystal distortion m ay also affect the transfer interactions through the buckling of the TiO-Tibonds<sup>14</sup> (iii) W hat are the roles of the K & K mechanism and the SO interaction? Are they totally quenched by the lattice distortion, as it was suggested

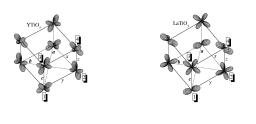


FIG.1:  $t_{2g}$ -electron densities obtained in Hartree-Fock calculations after including the spin-orbit interaction. x, y, and z are the cubic axes. a, b, and c are the orthorhom bic axes.

in Refs. 8,9? The situation should be carefully checked, and it is important to turn to rst-principles calculations, which autom atically include all these ingredients.

We use the linear-mu n-tin-orbital (LM TO) method,<sup>15</sup> and employ the tight-binding (TB) parametrization of the  $t_{2g}$  bands, obtained in the local-density approximation (LDA) for the experimental crystal structures.<sup>9</sup> The latter step is achieved through the downfolding procedure. A similar analysis has been undertaken in Ref. 16. (i) Each LM TO eigenvector is divided in two parts: ji, which is expanded over the local  $t_{2g}$  orbitals j i, j i, and j i at each T i site, and jri, which is expanded over the rest of the basis functions. The corresponding secular equation, which holds for the LM TO Ham iltonian  $\dot{P}$ , is given by

$$(\mathbf{P}_{tt} \quad \mathbf{E}) \mathbf{j} \mathbf{i} + \mathbf{P}_{tr} \mathbf{j} \mathbf{r} \mathbf{i} = 0; \qquad (3)$$

$$H_{rt}^{b}$$
ti +  $(H_{rr}^{b} E)$ ti = 0: (4)

(ii) By eliminating jri from Eq. (4) one obtains an e ective E-dependent Ham iltonian:  $\mathbb{P}_{tt}^{e}(E) = \mathbb{P}_{tt} \mathbb{P}_{tr}(\mathbb{P}_{rr} E)^{1} \mathbb{P}_{rt}$ , where jri obeys the condition  $\mathbb{H}_{t}^{e}$  jri=1 and  $\mathcal{B}(E) = 1 + \mathbb{P}_{tr}(\mathbb{P}_{rr} E)^{2} \mathbb{P}_{rt}$ . (iii) The TB parameters  $\mathfrak{E} \mathbb{R}_{j}$  are obtained after the orthonorm alization of the vectors jri!  $\mathfrak{P}_{ti} = \mathfrak{S}^{1=2}$  jri:

Finally, E is xed to the center of the  $\underline{b}_g$  band.

The choice of the local  $t_{2g}$  orbitals is som ewhat am biguous. In our case we rst calculated the site-diagonal elements of the density matrix in the basis of all T i(3d) orbitals and taking into account the contributions of only the  $t_{2g}$  bands shown in Fig.2. This yields the 5 5 m atrices at each T isite. Then, we assign three m ost populated orbitals obtained after the diagonalization of these m atrices to  $\frac{1}{3}$  i,  $\frac{1}{3}$  i, and  $\frac{1}{3}$  i.

The mapping onto the TB model is nearly perfect and well reproduces the behavior of LM TO bands (Fig. 2).

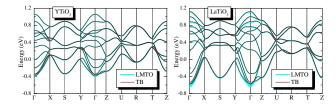


FIG. 2: Energy bands obtained in LMTO calculations and after tight-binding (TB) param etrization.

Then, the site-diagonal elements of  $t_{ij}$  describe the crystal- eld (CF) splitting caused by lattice distortions, and the o -diagonal elements have a meaning of transfer interactions. Thus, we are ready to calculate the SE interactions in the strong coupling limit, assuming that the form of occupied orbitals is solely determined by  $t_{ii}$ , and using these orbitals in subsequent calculations of ij and ij. The results are sum marized in Table I.

(i) The CF splitting is larger in YTO, mainly due to the Jahn-Teller distortion,9 which is re ected in the upward shift of one of the  $t_{2g}$  levels.  $^{17}$  T he CF splitting in LTO is not particularly strong (in fact it is considerably weaker than the model estimates presented in Refs. 8,9). The inter-atom ic interactions  $\prod_{ij}^{\#}$  are larger in the less distorted LTO, that well correlates with the larger  $t_{2g}$ bandwidth (Fig.2). (ii) Both com pounds exhibit certain tendency to A-type antiferrom agnetism, which is espe-13, the cially strong in YTO: since <sub>12</sub> 0 and 13 bonds 1-2 and 1-3 are expected to be FM and AFM, respectively, for all physical values of J=U. Therefore, the crystal distortion alone cannot explain the FM GS of YTO.<sup>18</sup> The situation is somewhat milder in LTO where the experimental G-type AFM ordering can be stabilized for J=U <  $_{12} = \frac{"\#}{12} = 0.37.^{12}$  However, even in this case the interatom ic magnetic interactions are expected to be an isotropic. (iii) Realistic estimates for the on-site C oulom b interaction U in the  $t_{2g}$  band typically vary from 32 eV, suggested by constraint-LDA calculations and taking into account the empirical screening by the  $e_{\alpha}$  electrons,<sup>19</sup> to 4:4 eV suggested by photoem ission studies.<sup>10,20</sup> The intra-atom ic exchange coupling can be estimated as J 0:9 eV  $.^{10,19,20}$  Therefore, "<sub>T</sub> can be as large as 10-40 m eV per one Tisite. This value can be used as a rough estim ate for the 00 stabilization energy caused by SE interactions, which is comparable with the CF splitting. Therefore, the K&K mechanism remains

TABLE I: The crystal- eld (CF) splitting of the  $t_{2g}$  states (in meV) and parameters of superexchange interactions (in 10  $^3$  eV $^2$ ) in the strong-coupling lim it.

com pound	CF s	plitting	"# 12	12	"# 13	13
YTiO <sub>3</sub>	69,	42,112	20	0	26	23
LaT iO $_3$	49,	5, 44	51	19	57	35

TABLE II:M agnetic interactions (J, in m eV) and total energies (E, in m eV/fu, m easured from the experimentally observed m agnetic state) obtained in Hartree-Fock calculations without spin-orbit interaction.

	Y T iO 3			LaTiO <sub>3</sub>			
phase	J <sub>12</sub>	J <sub>13</sub>	E	J <sub>12</sub>	J <sub>13</sub>	E	
F	2:0	0 <b>:</b> 6	0	12	0:2	32	
А	1:6	0:2	0:5	0:9	5 <b>:</b> 7	2:1	
С	1:4	0:2	6 <b>:</b> 8	0:9	1:6	5 <b>:</b> 9	
G	12	1:3	5 <b>:</b> 9	0:1	4:6	0	

robust even in the distorted perovskite compounds. As we will see below, it may help to explain the experim entally observed magnetic ground state in YTO (but not in LTO). (iv) The SO interaction at the Tisites, '23 meV, is also comparable with the CF splitting, and exceeds the total energy di erence between di erent magnetic states (Table II). Therefore, it is reasonable to expect essentially noncollinear magnetic GS with a considerable contribution of the orbital magnetic moments.<sup>21</sup>

A ll these trends are clearly seen in HF calculations, in which the one-electron TB H am iltonian for the  $t_{2g}$  bands was combined with the on-site C oulomb and exchange interactions extracted from the constraint-LDA calculations (unless it is specified otherwise)<sup>19</sup>, and (optionally) the SO interaction. The HF potential was treated in the rotationally-invariant form.<sup>22</sup>

It is true that both in LTO and YTO, the OO is strongly constrained by the lattice distortion so that the visual change of the 00 is not particularly strong in the row of FM, A-, C-, and G-type AFM states (Fig. 3). The basic question, however, is how this change is re ected in the change of other parameters. Our main concern is the behavior of inter-atom ic m agnetic interactions J<sub>ij</sub>. Since J<sub>ii</sub> m ay depend on the m agnetic state (through the change of the 00), Eq. (2) is no longer valid. Instead, we evaluate Jij separately for di erent magnetic states using the second derivatives of the total energy with respect to the angles between spin magnetic moments.<sup>22</sup> The results summarized in Table II clearly show that even tiny change of the 00 may produce a dram atic change of J<sub>ij</sub>. In addition to the A-type AFM ordering, expected from the lattice distortion, the FM state  $(J_{12} > 0, J_{13} > 0)$ can be stabilized by the K & K mechanism both in YTO and LTO  $\cdot^{23}$  Since  $J_{12} > 0$ , the G-type AFM state is unstable. In LTO it can be stabilized only for U 45 eV (which leads to  $J_{12} = 0.3$  and  $J_{13} = 3.4$  m eV). How ever, this U will also destroy the FM GS in YTO  $(J_{12} = 0.5)$ and  $J_{13} = 0.7 \text{ m eV}$ ). Thus, there is no such parameter U which would account for the experim ental behavior of both YTO and LTO on the level of mean-eld HF calculations. Contrary to the experimental  $nding_{\prime}^{1,2}$  the m agnetic interactions are strongly an isotropic.

The SO interaction gives rise to a noncollinear magnetic ordering.<sup>21</sup> However, it does not solve the prob-

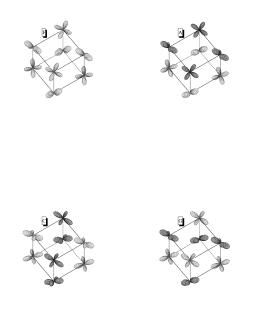


FIG.3:  $t_{2g}$ -electron densities in the ferrom agnetic (F), A-, C-, and G-type AFM states of LaT iO<sub>3</sub>, without SO interaction. D i erent spin sublattices are shown by di erent colors.

lems of the HF description. The magnetic GS realized in YTO is  $G_a-A_b-F_c$ , which is consistent with the neutron-scattering data.<sup>2</sup> Both spin (M<sub>S</sub>) and orbital (M<sub>L</sub>) magnetic moments have nonvanishing projections onto all three orthorhom bic axis a, b, and c, which are ordered according with the G-, A-, and F-

type, respectively. The vectors them selves are given by (in  $_{\rm B}$ , refereed to the site 1): M  $_{\rm S} = (0.05, 0.83, 0.34)$ and  $M_{L} = (0.23, 0.33, 0.03)$ . The relative weight of the F and A components in this structure is very sensitive to the value of U. The F component will dom inate for smaller U, due to the enlarged K & K contribution to the OO:e.g. M  $_{\rm S}$  = ( 0.07, 0.14,0.96) and  $M_{\rm L} = (0.17, 0.14, 0.08)$  for U = 2.5 eV. The magnetic G S obtained in LTO on the level of HF calculations is  $C_a - F_b A_c$ , which has large A component along the c direction:  $M_{\rm S} = (0.13, 0.18, 0.89)$  and  $M_{\rm L} = (0.14, 0.07, 0.21)$ . The G-type AFM structure is totally excluded from C<sub>a</sub>- $F_{b}$ - $A_{c}$ . Therefore, there is a qualitative inconsistency between results of HF calculations and the experim ental data for LTO. Form ally, the problem can be resolved by using larger U = 4.5 eV, which enforces the strong-coupling limit (Table I) and leads to the new magnetic  $GS:A_a-G_b-C_c$  with  $M_s = (0:31,0:88, 0:14)$  and  $M_{L} = (0.19, 0.23, 0.04)$ . However, the same U would lead to the new magnetic GS also in YTO:  $C_a - F_b - A_c$ with M  $_{\rm S}$  = (0:11, 0:19,0:72) and M  $_{\rm L}$  = (0:09,0:12, 0:09), in disagreem ent with the experim ent.<sup>2</sup>

In sum m ary, the lattice distortion alone does not provide a coherent explanation for the unusual m agnetic properties of YTO and LTO. The com plexity of these com pounds is related with the fact that the CF splitting, the SE and SO interaction energies are of the same order of m agnitude, and should be treated on an equal footing beyond the m ean- eld HF approximation.

I acknow ledge com m unications with V. I. A nisim ov, A. Shorikov, and A. M ylnikova, who are working on a similar problem, and A. I. Lichtenstein around results of Ref. 16. I also thank M. Im ada for drawing my attention to Ref. 16, and stimulating comments. This work was started during my stay in two previous projects: JRCAT and ERATO-SSS.

E lectronic address: igor@ issp.u-tokyo.ac.jp

- <sup>1</sup> B.Keimeretal, Phys.Rev.Lett. 85, 3946 (2000).
- <sup>2</sup> C.Ulrich et al, Phys. Rev. Lett. 89, 167202 (2002).
- <sup>3</sup> K. I. Kugel and D. I. Khom skii, U sp. Fiz. N auk 136, 621 (1982) [Sov. Phys. U sp. 25, 231 (1982)].
- <sup>4</sup> G.Khaliullin and S.Maekawa, Phys.Rev.Lett. 85, 3950 (2000).
- <sup>5</sup> H.Fujitaniand S.Asano, Phys. Rev. B 51, 2098 (1995).
- <sup>6</sup> H.Sawada and K.Terakura, Phys. Rev. B 58, 6831 (1998).
- <sup>7</sup> M.Mochizuki and M.Imada, J.Phys. Soc. Jpn. 70, 2872 (2001).
- <sup>8</sup> M .M ochizuki and M .Im ada, Phys.Rev.Lett. 91, 167203 (2003).
- <sup>9</sup> M.Cwik et al, Phys. Rev. B 68, 060401 (R) (2003).
- <sup>10</sup> T. M izokawa and A. Fujim ori, Phys. Rev. B 54, 5368 (1996).
- <sup>11</sup> P.W .Anderson, Phys. Rev. 115, 2 (1959).
- <sup>12</sup> J is responsible for the rst H und rule. Interactions enforcing the second H und rule are neglected in Eq. (1), but

taken into accound in HF calculations,<sup>22</sup> discuss below. <sup>13</sup>  ${}^{!*}_{12} = 2 \sin^2 , \qquad {}_{12} = 2 (\cos^2 + \frac{1}{2} \sin^2 \sin 2)^2,$   ${}^{!*}_{13} = 2 \sin^2 , \text{ and } {}_{13} = 2 \sin^4 , \text{ in units of } t^2.$ 

- <sup>14</sup> The realistic parameters reveals strong deviation from the S&K form, which holds for the cubic lattice, as well as the mixture between  $t_{2g}$  and  $e_g$  orbitals. All TB parameters are available at the request via e-m ail.
- <sup>15</sup> O.K.Andersen, Phys.Rev.B 12, 3060 (1975). The La(4f) states were treated as the core states. The energy bands in Fig. 2 agree with the previous calculations.<sup>5,6</sup>
- <sup>16</sup> E.Pavariniet al, cond-m at/0309102.
- $^{17}$  The T iD  $_6$  octahedron in Y TO has two long and four short T i-O bonds. Thus, the  $t_{2g}$  level interacting mainly with the short-distanced oxygen sites will be split o and shifted to the higher energies due to the T i-O hybridization.
- <sup>18</sup> The behavior is qualitatively consistent with the 00 shown in Fig. 1. The occupied orbitals are largely nonorthogonal along the c direction. This should lead to the AFM spin coupling. The nearly orthogonal occupied orbitals in the

ab plane give rise to the FM coupling.

- <sup>19</sup> I. Solovyev, N. Hamada, and K. Terakura, Phys. Rev. B 53, 7158 (1996). The standard constraint-LDA calculations yield U 8 eV, which is too large.
- <sup>20</sup> Param aters reported in Ref. 10 have been recalculated as  $U = F^{0}$  and  $J = (F^{2} + F^{4})=14$ , in terms of Slater's integrals.
- <sup>21</sup> D.Treves, Phys.Rev.125, 1843 (1962).
- <sup>22</sup> I.V. Solovyev, Phys. Rev. B 67, 174406 (2003), and references therein.
- $^{23}$  The magnetic state is locally stable if the signs of  $J_{\rm ij}$  are consistent with the form of this state.