## Ordering phenom ena in cooling granular mixtures

C. Cattuto<sup>1</sup> and U. Marini Bettolo Marcon<sup>2</sup>

<sup>1</sup>Frontier Research System, The Institute of Physical and Chemical Research (RIKEN), Wako-shi, Saitam a 351-0198, Japan

<sup>2</sup>D ipartim ento di Fisica, Universita di Camerino and Istituto Nazionale di Fisica della Materia,

Via Madonna delle Carceri, 62032 Camerino, Italy

W e report two phenom ena, induced by dynam ical correlations, that occur during the free cooling of a two-dim ensionalm ixture of inelastic hard disks. First, we show that, due to the onset of velocity correlations, the ratio of the kinetic energies associated with the two species changes from the value corresponding to the hom ogeneous cooling state to a value approximately given by the mass ratio  $m_1 = m_2$  of the two species. Second, we report a novel segregation e ect that occurs in the late stage of cooling, where interconnected dom ains appear. Spectral analysis of the com position eld reveals the em ergence of a growing characteristic length.

PACS num bers: 5.40, 45.70 M g, 64.60.C n

A gas of inelastic hard spheres (IH S), due to its relative sim plicity, represents a standard reference model for uidized granular materials [1]. Many of its properties are well understood. In particular, a great deal of attention has been devoted to the study of the cooling process that occurs when an assembly of grains, initially in motion, evolves in the absence of any external energy feed. In this case, while the asymptotic state (all particles at rest) is trivial, the dynamics of the cooling process displays several interesting features. Three stages can be identi ed:

i) A fler an initial transient, during which the velocity distribution is not necessarily M axwellian [3], the system enters the hom ogeneous cooling state (HCS), where the average kinetic energy decreases according to H a 's law [4], K (t) = K (0)=(1 + t=t\_0)^2. Such a state is characterized by a uniform density and a lack of strong correlations among the velocities [5].

ii) An interm ediate regine, wherein the system remains hom ogeneous, but the velocity eld develops vortices (g.1). These vortices result from the parallelization of velocities induced by inelasticity. Due to the progressive build up of velocity correlations, the kinetic energy decays as t  $^{d=2}$  [2, 6, 7].

iii) G oldhirsch and Zanetti [2] suggested that vortices represent the physical mechanism leading to the third stage, wherein the density eld itself loses its hom ogeneity and dense clusters appear, surrounded by rare ed regions. At this stage neither the velocity nor the tem perature elds are hom ogeneous anym ore (see g.1).

M ost of the existing inform ation on the cooling properties of granular matter concern one-component system s. A few investigations on binary mixtures [9, 10] focused on the HCS only. Garzo and Duffy [9] showed that for a binary mixture the average kinetic energies per particle { i.e. the kinetic temperatures  $K_1$  and  $K_2$  of the two species { are di erent, and their ratio =  $K_1=K_2$ remains constant in the HCS.

In this Letter we explore the cooling dynam ics of a m ixture of inelastic hard disks across the previously listed




FIG.1: Status of the system at points A (upper panel) and B (low er panel) of g.2. The instantaneous velocity eld is superim posed. Early vortices can be seen in the upper panel, with particles still (approximately) uniform ly distributed. In the low er panel, dense clustering has appeared and the typical size of vortices has signi cantly increased. Strong correlations in the velocity eld are visible.

dynam ical regim es by using an event-driven molecular dynam ics simulation and a recently introduced lattice model [11]. We show that during the second stage of cooling { at the onset of local velocity correlations { the ratio of the kinetic tem peratures of the two species sharply departs from the nearly steady value attained during the hom ogeneous cooling stage, and eventually approaches an asymptotic value that only depends on the mass ratio of the two species. In the last stage we nd evidence for segregation of the species, which is revealed both by lo-

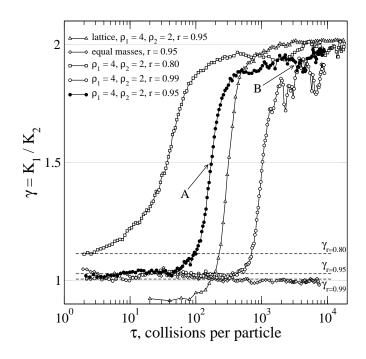


FIG.2: Ratio of the kinetic energies of the two species for di erent values of the coe cient of restitution. The crossover from  $K_1=K_2$  1 to  $K_1=K_2$   $m_1=m_2$  is clearly visible. For comparison, we also show the corresponding result for the lattice model. The status of the system at points A and B is shown in g.1.

calindicators and by spectral analysis of the composition eld.

For ourm odelwe consider a two-dimensional (2D) system containing N<sub>1</sub> = 5  $10^4$  and N<sub>2</sub> = N<sub>1</sub> disks of equal radius R and m asses m<sub>1</sub> and m<sub>2</sub>, respectively. Initially, the discs are uniform by distributed in a square domain of side L =  $10^3$ R, with periodic boundary conditions, and their velocities are set by sampling M axwell distributions corresponding to the same temperature. In the IH S m odel the collisions are instantaneous, conserve total m om entum and dissipate a fraction of the kinetic energy. The velocity  $v_1^0$  of a particle j after collision is

$$v_j^0 = v_j + i_j [1 + r(v_n)]v_n n;$$
 (1)

where  $n = (r_i \ r_j)=jr_i \ r_jj$  is the unit vector joining the centers  $r_i$  and  $r_j$  of the disks at contact,  $v_n = (v_i \ v_j)$  n is the relative norm alvelocity of the disks before collision,  $_{ij} = m_i = (m_i + m_j)$ , and  $r(v_n)$  is a velocity-dependent coe cient of restitution. Inelastic collapse is avoided by choosing a  $r(v_n)$  such that, for relative norm alvelocities falling below a threshold  $v_0$ , r approaches unity when  $v_n \ l \ 0$ , according to the power law given in ref. [8]. D i erent cuto velocities were simulated in order to ascertain the robustness of the investigated properties. An e cient event-driven simulation allowed us to probe the late stages of the cooling process [12].

During the initial hom ogeneous cooling phase, the be-

havior of the mixture is well described by the Boltzm ann-Enskog (BE) transport equation [9]. Theoretical values for the ratio can be computed within this fram ework, and their values for the chosen set of m icroscopic param eters are shown in g.2 (dashed lines). These theoretical values agree with the initial plateau observed in the tem poral evolution of . However since the BE approach, by construction, neglects velocity correlations, one can expect that the interm ediate cooling regim e cannot be properly described within its fram ework. Indeed, hydrodynam ics predicts that the HCS is unstable with respect to long-wavelength uctuations of the velocity eld. Its repercussions on the behavior of a mixture have not been explored to date. W e veri ed that  $K_1$  (t) and  $K_2$  (t) exhibited { separately { the  $t^2$  and  $t^1$  scaling behaviors that are commonly observed in one-component systems.

Fig. 2 shows that =  $K_1 = K_2$  changes rather sharply from the initial plateau value of the HCS to a higher plateau value. The number of collisions at which the crossover occurs is proportional to  $(1 r^2)^{1}$  and diverges when the system approaches perfect elasticity. As we mentioned above, the position of the lower plateau is well accounted for by the BE theory. From g.2 one can also see that the asymptotic, higher plateau corresponds to  $K_1 = K_2 = m_1 = m_2$ . This correspondence was con med for several values of the density ratio of the two species. W hereas in the HCS the inelasticity determ ines only a small departure from equipartition, in the interm ediate and late regim e such a breakdown becom es more severe: the specic asymptotic value of means that particles with di erent m asses eventually share the sam e velocity distributions, i.e. \equipartition " of velocities eventually sets in . A though not previously reported, the phenom enon has a sim ple explanation: due to the inelasticity of collisions, the velocities of the particles tend to become more and more parallel. Since momentum conservation does not allow the velocities to select a unique direction, the velocity eld develops m any vortices (see g.1), i.e. a situation of local alignment. The occurrence of a collision depends only on the relative velocities of particles, and not on their masses, coe cients of restitution or other properties. Therefore, the velocity of a given particle tends to be locked to the velocity of neighbors, regardless of their species. The fact that the ratio K  $_1$ =K  $_2$  eventually attains the value m  $_1$ =m  $_2$  is a striking m an ifestation of the long range velocity correlations that develop in a granular uid. W e checked the above argum ent against a di erent case, w herein densities are kept unchanged and the masses of the two species are made equal by choosing di erent radii for them . The result is shown in g.2 (gray diam onds). In this case the value stays close to  $m_1 = m_2 = 1$ . Also, the dependence of on other parameters (such as di erent restitution coe cients, geom etrical factors, tangential friction m odeled as in ref. [12]) was found to be rather weak. O f course, real granular materials are subject to more complex dissipative forces. Our tests, how ever, show that asymptotically depends mainly on m $_1=m_2$ , although the detailed crossover dynam ics relects the speci c parameters.

It is interesting to observe that the previously presented scenario is reproduced by a very simple extension to mixtures of the inelastic lattice model of ref. [11]. The m ixture consists of N  $_{\rm 1}$  and N  $_{\rm 2}$  \particles" with the sam e physical properties as above, sitting random ly on the M =  $N_1 + N_2$  nodes of a 2D triangular lattice. Every particle is characterized by a 2D vector velocity v<sub>i</sub>, but its position stays xed. A dynam ics is induced by random ly choosing two neighboring particles and updating their velocities according to the rule of eq. 1. The free stream ing component of the dynamics is neglected, but velocity correlations are properly taken into account. A fter an d=2 exponential decay, the energy decreases as K as usual. Correlations becom e m ore and m ore im portant as tim e elapses, show ing the presence of a grow ing length  $^{1=2}$  associated with the average diam eter scale L() of the vortices [11]. As shown in g.2 (gray triangles) the lattice m ixture m odel can reproduce the asymptotic value of . To dem onstrate that velocity correlations are responsible for the specic value of , we shu ed the velocity of each particle right after collision, by exchanging its velocity with that of a random ly chosen particle. This suppresses com pletely the d=2 energy decay, the vortex instability, and the crossover in .

In the third stage of cooling, density uctuations lead to cluster formation, like in mono-disperse systems. In addition to that (see g. 4), we observe a novel and appreciable segregation of species, that we quantify by studying the following ratios  $S_1$  and  $S_2$  of integrated (partial) pair distribution functions: S (r) rdr= $\binom{R_D}{0}$  g (r) rdr, where g (r) (; <sub>0</sub> g = 1;2) are the partial pair correlation functions and D is a cuto distance, here chosen equal to 5R. Fig. 3 shows the time evolution of  $S_1$  and  $S_2$  for dierent choices of the m ass ratio. For values of corresponding to the transition in (refer to g.2), local segregation appears: heavy particles tend to group together  $(S_1 > 1)$  and the e ect increases with the mass ratio. A simple heuristic argument can explain such a nding. The average change of kinetic energy h E i of a particle of species colliding with a particle of species can be expressed as a function of the local kinetic tem peratures [15]  $T_1$  and  $T_2$  as [13]

h E i = 
$$\frac{m m}{(m + m)} \frac{(1 + r)}{2^{5} \frac{7}{2}}$$
  
(1 + r) $\frac{T m + T m}{m (m + m)} = 2\frac{T}{m}$  : (2)

O ne sees that particles with a smaller mass gain energy (h E  $_2i_1 > 0$ ) at the expenses of the heavy particles, provided that  $T_1=T_2 > ((1 r)m_1=m_2+2)=(1+r) > 1$ . Indeed, our numerics con rm that this condition is satised for our system. For a perfectly elastic system there

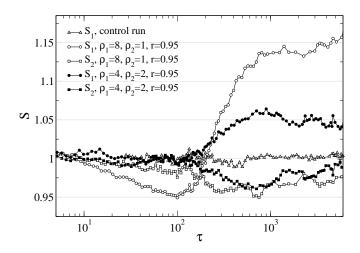


FIG. 3: Local segregation: the tem poral evolution of the ratios  $S_1$  and  $S_2$  of integrated correlation functions (see text) is shown for  $m_1=m_2 = 2$  and  $m_1=m_2 = 8$ . To assess noise levels, a control run with  $m_1 = m_2$  is also show n.

is no energy transfer, since  $T_1=T_2$ . In the dissipative case, instead, since the ratio of the kinetic tem peratures  $T_1=T_2 > 1$ , light particles { on average { gain kinetic energy when colliding with heavy particles. This results in an elective repulsion of the light particles by the heavy ones. The above scenario is also consistent with the asymmetry between species observed in the tem poral evolution of the indicators S ; of local segregation.

Such a microscopic mechanism driving segregation has also global e ects. Let us consider the long-wavelength properties of the composition eld (r;t) n<sub>1</sub> (r;t)  $n_2$  (r;t), the di erence of the local number densities of the two species, whose dynam ics is slow due to its conservative nature. The analysis of the structure factor F(k;t) = (k;t) (k;t) (where (k;t) is the Fourier transform of (r;t)) reveals a remarkable scenario: at the onset of clustering the uniform composition state becom es unstable and evolves into an interconnected pattern of dom ains with di erent com position, as shown in g.4. Long-wavelength uctuations of (r;t) are am plied and { contrary to the usual di usion processes { particles of di erent species tend to segregate. The tem poral evolution of the above (circularly averaged) structure factor is reported in g.5. In the hom ogeneous stage of cooling, the structure factor is featureless (right triangles). W hen clustering appears, a broad peak develops (diam onds) and with time it grows higher, while shifting towards low wavevectors. Reshu ing the particle species { while keeping their positions unchanged { suppresses the peak altogether, as shown in the inset of q.5. This proves that the above spectral properties are truly a manifestation of progressive, long-wavelength ordering of the two species. Moreover, the peak in F (k;t) is unrelated to the short wavevector peak that { because of clustering { is expected in the structure factor of the to-




FIG. 4: Composition pattern within a cluster after = 1300 collisions per particle, for r = 0.95 and  $m_1 = m_2 = 8$ . B lack discs correspond to heavier particles. The radius of the particles is R = 0.1 cm. In inset: global state of the system.

taldensity eld (see g.5, inset): the composition eld and the density eld have very di erent characteristic lengths.

In conclusion, we found that the strong velocity correlations induced by inelasticity result in a ratio of kinetic energies  $K_1=K_2$  '  $m_1=m_2$  that is not accounted for by the BE theory, which underestimates the e ect of dynamical correlations. This can be regarded as a manifestation of the noise reduction e ect [14] of granular systems, where a suitable collective arrangement of the velocities minimizes dissipation. In addition to that, in the clustered stage, segregation builds up according to a phenom enology which bears similarities to the spinodal decom position occurring in metallic alloys, where a growing characteristic length appears in the composition when the substance of the spinodal decom position occurring in metallic alloys, where a growing characteristic length appears in the composition ed. C.C. gratefully acknow ledges support from the

Japan Society for the Promotion of Science (JSPS).

[2] I.Goldhirsch and G.Zanetti, Phys.Rev.Lett. 70, 1619

(1993) and IG oldhirsch et al, J.SciComp.8,1 (1993).

- [3] IG oldhirsch et al.p. 37, in \G ranular G as D ynam ics", T Poeschel and N V. Brilliantov (Eds), Lecture N otes in Physics, Springer Verlag, Berlin (2003).
- [4] K.Ha , J.F luid M ech. 134, 401 (1983).
- [5] T.Poeschelet al, Int.JM od PhysC 13, 1263 (2002).
- [6] R.Brito and M.E.Emst, EurophysLett. 43, 497 (1998).
- [7] J.J.Brey et al, Phys.Rev.E 54, 3664 (1996).
- [8] C.Bizon et al, Phys.Rev.E 60, 4340 (1999).
- [9] V.Garzo and JW .Duffy, Phys. Rev. E, 60 5706 (1999).
- [10] U.M B M arconiand A.Puglisi, Phys.Rev.E 65, 051305 (2002) and Phys.Rev.E 66, 011301 (2002), R.Pagnani et al, Phys.Rev.E 66, 051304 (2002).
- [11] A.Baldassarriet al, Phys.Rev.E 65,051301 (2002).
- [12] We employ the same modeling for the grains as in D.Paolottiet al., Granular Matter 5, 75 (2003).
- [13] P.E.K rouskop and J.Talbot, PhysRev E 68, 021304 (2003).
- [14] T P C. van Noije and M H. Emst, Phys. Rev. E 61, 1765 (2000).
- [15] Local kinetic tem peratures are computed by subtracting the local m acroscopic drift velocity of particles prior to computing their kinetic energies.

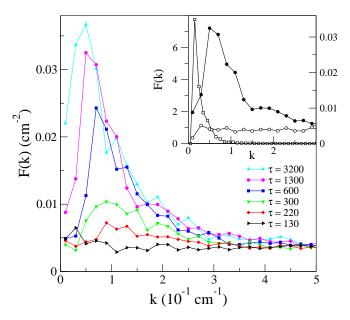


FIG. 5: Circularly averaged composition structure factor, F (k;t), at di erent tim es. W ith tim e, the peak grows higher and m oves tow ards sm aller wavevectors. The inset show s how the peak for = 1300 (solid circles, right vertical axis) is suppressed on reshu ing the particle species (em pty circles, right axis). The structure factor of the total density eld (em pty squares, left axis) has a peak at a m uch low er wavevector. For these curves, r = 0.95 and  $m_1 = m_2 = 8$ , as in g.4.

<sup>[1]</sup> H M .Jaeger et al, Rev. M od. Phys. 68, 1259 (1996).