R are Events Statistics in R eaction {D i usion System s

V lad E lgart and A lex K am enev

Department of Physics, University of Minnesota, Minneapolis, MN 55455, USA

(D ated: A pril 14, 2024)

We develop an e-cient m ethod to calculate probabilities of large deviations from the typical behavior (rare events) in reaction {di usion system s. The m ethod is based on a sem iclassical treatm ent of underlying "quantum " H am iltonian, encoding the system 's evolution. To this end we form ulate corresponding canonical dynam ical system and investigate its phase portrait. The m ethod is presented for a num ber of pedagogical exam ples.

PACS num bers: 05.45 D f, 05.40 -a, 64.60 M y, 05.45 Y v

I. IN TRODUCTION

Reaction {di usion models have a vast area of applications^{1,2} ranging from kinetics of chemical reactions³, biological populations^{4,5,6} and epidem ics^{7,8} to the dynamics of nancial markets 9 and ecology 10 . The m odels describe dynam ics of a num ber of particles whose reactions are specied by a certain set or rules. The rules have a probabilistic nature and arem ost conveniently formulated on a lattice in a d{dimensional space. We shall restrict our attention to a wide subclass of such m odels, where the particles execute random walks (di use) on the lattice, while the reactions between them are purely local (on { site). Once the lattice, reaction rules and initial conditions are specied, one is interested to nd statistical characteristics of the system 's subsequent evolution. This goalm ay be accomplished with various degrees of detailing and accuracy.

Them ost detailed inform ation is contained in the probability distribution functions (PDF) of every possible microscopic state of the system . The PDF is a solution of an exponentially large system of Master equations, which specify probabilities of transition between every two microscopic states of the system . A nalytical solution of the Master equations is usually unrealistic and besides the information contained in them is excessive. Therefore various approximation schemes are in order. The simplest one is the mean { eld approximation, where a closed set of equations for average quantities (e.g. concentrations) is obtained by an approxim ate decoupling of higher m om ents. The m ean { eld theory describes a typical evolution of the system, if the uctuations are weak in a certain sense. Probability of small deviations from the mean { eld predictions may be found with the help of Fokker (Planck (FP) equation. It substitutes the discreet M aster equation by a continuum (biased) di usion equation in the space of concentrations. A nalysis of FP equation is usually com plicated^{1,2}, m oreover the approxin ation is reliable for sm all deviations only and fails to provide probability of large deviations from the typical evolution.

M uch attention was attracted recently to reaction { di usion systems that are in a close proximity to dy-namic phase{transitions 11,12,13 (for recent reviews see

e.g. Refs. [14,15]). By ne{tuning one of the parameters some system s may be brought to a point of quantitative change of their behavior (e.g. stable nite concentration vs. extinction). In a vicinity of the transition, neither mean{ eld nor FP can accurately predict the long{tim e scaling of the system's characteristics, such as e.g. particles concentration. The eld{theoretical renorm alization group (RG) m ethods were developed and successfully applied to a num ber of exam ples^{16,17,18,19}. In particular, the directed percolation universality class was identi ed and studied as the most robust universality class for the dynam ic phase transitions^{14,20,21,22}.

In the present work we address som ew hat di erent set of questions. We consider a generic reaction {di usion system that either does not exhibit, or is far enough from the phase transition. A typical evolution scenario and probability of sm all deviations are well described by the mean { eld theory and the FP equation. W e shall look, however, for a probability of large deviations from the typical behavior. "Large" deviation m ay be loosely characterized as being of the same order (or larger) as the typical value (as opposed to the "sm all" one, which is of the order of the square root of the typical value). Since the occurrence of such large deviations has a very sm all probability, they m y be dubbed as "rare events". D espite being rare the "rare events" m ay be of great interest, especially if they cause extrem e consequences. Som e of the examples include: proliferation of virus after immunization (causing death of a patient); large uctuations of num ber of neutrons in a nuclear reactor (causing explosion), etc. C learly in these and m any other exam ples one is interested to know rather precisely how in probable are im probable events.

Here we develop a rigorous, sim ple and e cient method to calculate the rare events statistics in reaction {di usion system s. To this end we develop a H am iltonian form ulation of reaction {di usion dynam ics. A lthough the system is speci ed by a set of rules, rather than a H am iltonian, one m ay nevertheless show that there is a certain canonical H am iltonian associated with the system 's dynam ics. M ore precisely, the M aster equation m ay be reform ulated as "quantum" (m any{body}) Schrodinger equation with som e "quantum" H am iltonian. This observation is not new and is som etim es referred to as D oi's operator technique^{23,24}. In fact, its "quantum" version is the basis for the eld{theoretical RG treatment of the dynamical phase transitions^{16,17,18,19}. Here we notice that the classical (or rather sem iclassical) dynamics of the very same Ham iltonian carries a lot of useful information about reaction {di usion systems. In particular, it provides all the information about the rare events statistics. To extract this information, it is convenient to formulate the underlying Ham iltonian in classical terms (as function of m om enta and coordinates), rather than creation and annihilation operators, as is custom any in the "quantum" approach^{23,24,25}.

A particularly convenient tool to visualize the system 's dynam ics is a phase portrait of the corresponding Ham iltonian. It consists of lines (or surfaces) of constant "energy" (the integral of motion naturally existing in a Ham iltonian system) in the space of canonicalm om enta and coordinates. The mean { eld (typical) evolution corresponds to a particular manifold of zero energy, given by xed value of the canonicalm om enta, p = 1. Rare events may be specied by certain initial and nite conditions in the phase space of the dynam ical system, which, in general, do not belong to the mean { eld manifold. Probability of the rare event is proportional to expf Sg, where S is the classical action on a unique trajectory, satisfying the specied boundary conditions. The problem is therefore reduced to nding an evolution of the classical dynam ical system, whose quantized H am iltonian encodes the Master equation. Such task is substantially simpler than solving the full "quantum " Master equation. In fact, even probability of sm all deviations is much more e ciently calculated in our sem iclassical method, than via solution of the FP equation (though the latter is also applicable). For large deviations, however, the FP approach leads to inaccurate results, while the sem iclassicalmethod provides the simple and accurate prescription. The very similar strategy was recently applied for the calculation of the full current statistics of m esoscopic conductors^{26,27,28}.

In this paper we develop the sem iclassical method using a num ber of reaction {di usion m odels as exam ples. W e tried to keep the presentation self-contained and pedagogical. W e start in section II from the model of binary annihilation in zero dim ensions. In section III we com plicate them odel by including branching and discuss extinction probability of a system having a stable population in the mean { eld approximation. Section IV is devoted to the extension of the form alism to a d{dimensional space. As an example we nd an extinction probability of a nite cluster. In section V a population dynam ics model with three reaction channels: reproduction, death and em igration is considered in a d{dimensional space. The model possesses a long lasting meta-stable state with a xed population, that eventually escapes into the state of unlimited population growth. We show how the sem iclassical m ethod m ay be used to calculate the lifetime of such m eta-stable state. Finally som e conclusions and som e open problem s are discussed in section VI.

II. BINARY ANN IH ILAT ION

The simplest reaction, which we use to introduce notations and set the stage for farther discussions, is the binary annihilation process. It describes a chemical reaction, where two identical particles, A, form a stable aggregate with the probability whuch does not involve in further reactions: A + A +; . We start from the zero{dim ensional version of the model, where every particle m ay react with every other. Such reaction is fully described by the following M aster equation:

$$\frac{d}{dt}P_{n}(t) = \frac{1}{2} [(n+2)(n+1)P_{n+2}(t) n(n-1)P_{n}(t)];$$
(1)

where P_n (t) is a probability to nd n particles at time t. The M aster equation is to be supplemented with an initial distribution, e.g. P_n (0) = $e^{n_0} n_0^n = n!$ (the Poisson distribution with the mean value n_0 , or P_n (0) = $_{n;n_0}$ (the xed initial particle number. Let us de ne now the generating function as

$$G (p;t) \begin{cases} x^{i} \\ p^{n} P_{n} (t) : \\ n = 0 \end{cases}$$
(2)

K now ing the generating function, one may nd a probability of having (integer) n particles at time t as P_n (t) = $\mathbb{Q}_p^n G$ (p;t) $\mathbf{j}_{p=0} = n!$. If n 1 it is more convenient, to use an alternative representation:

$$P_{n}(t) = \frac{1}{2i} \frac{dp}{p} G(p;t) p^{n}; \qquad (3)$$

where the integration is perform ed over a closed contour on the complex p { plane, encircling p = 0 and going through the region of analyticity of G (p;t).

The point p = 1 plays a special role in this form ulation. F irst of all, the conservation of probability dem ands the fundam ental norm alization condition:

$$G(1;t)$$
 1: (4)

Second, the moments of the PDF, P_n (t), may be expressed through derivatives of the generating function at p = 1, e.g. ln (t) nP_n (t) = l_pG (p;t) $j_{p=1}$.

In terms of the generating function the M aster equation (1) may be identically rewritten as

$$\frac{\partial G}{\partial t} = -\frac{1}{2} \left(p^2 - 1 \right) \frac{\partial^2 G}{\partial p^2} : \qquad (5)$$

This equation is to be solved with some initial condition, e.g. G (p;0) = $expfn_0$ (p 1)g for the Poisson initial distribution or G (p;0) = p^{n_0} for rigidly xed initial particle number. The solution should satisfy the normalization condition, Eq (4), at any time. In addition, all physically acceptable solutions must have all p{derivatives at p = 0 non-negative. O ne m ay consider Eq. (5) as the "Schrodinger" equation:

$$\frac{\theta}{\theta t}G = \hat{H}G; \qquad (6)$$

where the "quantum " H am iltonian operator, \hat{H} , in the \hat{p} ("m om entum ") representation is:

$$\hat{H}(\hat{p};\hat{q}) = \frac{1}{2}(\hat{p}^2 - 1)\hat{q}^2$$
: (7)

Here we have introduced the "coordinate" operator, q as

$$\hat{q} = \frac{\hat{d}}{\hat{d}p};$$
 $[\hat{p};\hat{q}] = 1:$ (8)

The "H am iltonian", Eq. (7), is norm ally ordered and not H em itian. The last fact does not present any signi cant di culties, how ever.

If the "quantum" uctuations are weak (which in present case is true as long as $\ln(t)i$ 1), one may employ the WKB approximation to solve the "Schrodinger" (M aster equation. U sing anzatz G (p;t) = expf S (p;t)g and expanding S (p;t) to the leading order in 1=, one obtains the classical H am ilton (Jacoby equation:

$$\frac{@S}{@t} = H \quad p; \frac{@S}{@p} = \frac{1}{2}(p^2 \quad 1) \quad \frac{@S}{@p} \stackrel{2}{:} \qquad (9)$$

Instead of directly solving the H am ilton-Jacoby equation we'll develop the H am ilton approach, which is much m ore convenient for nite dimensional applications.

To this end we employ the Feynm an path integral representation, which may be derived introducing resolution of unity at each in nitesimal time (step and employing the norm al ordering. As a result, one nds for the generating function:

$$G (p;t) = \lim_{M ! 1} \sum_{k=0}^{Z \ \Psi} \frac{dp_k dq_k}{2} e^{S [p_k;q_k]}; \quad (10)$$

where the discrete representation for the action S $[\!p_k\! ;\! q_k\!]$ is given by

$$S = \begin{bmatrix} p_{k} (q_{k} \quad q_{l-1}) + H (p_{k};q_{k-1}) t \end{bmatrix}$$

$$k = 1$$

$$+ p_{0}q_{0} \quad pq_{l} \quad n_{0} (p_{0} \quad 1)$$
(11)

and t = t = M + 1). The last term in this expression is speci c to the Poisson initial conditions. If the initial number of particles is xed to be n_0 , and therefore G (p;0) = p^{n_0} { the last term is changed to $n_0 \ln p_0$. The same path integralm ay be derived, of course, using the D oi's operator algebra and coherent states. We sum marize this derivation in Appendix A. The convergency of the path integralm ay be achieved by a proper rotation in the com plex p_k and q_k planes.

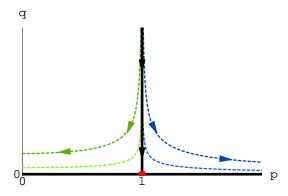


FIG.1: The phase portrait of the binary annihilation process. Thick lines represent solution of H (p;q) = 0, fat dot { xed point. Thinner lines represent dynam ical trajectories with non{zero energy. Line p = 1 gives the m ean{ eld dynam ics.

In what follows we are interested in the sem iclassical treatment of this path integral. Varying the action with respect to p_k and q_k for k=0;1:::M, one obtains the classical equations of motion (in continuous notations):

$$q = \frac{\partial H}{\partial p} = pq^2;$$
 (12a)

$$\underline{p} = \frac{\varrho_H}{\varrho_q} = (p^2 \quad 1)q \quad (12b)$$

and the boundary conditions:

$$q(0) = n_0;$$
 (13a)

$$p(t) = p;$$
 (13b)

where p and t are the arguments of the generating function G (p;t). Notice that while the coordinate is xed at an initial time (past), the momentum is imposed at a – nite time (future). These equations adm it the integral of motion, which we call "energy": $E_{-} = 0$, where

E H
$$(p(t);q(t)) = \frac{1}{2}(p^2(t) - 1)q^2(t)$$
: (14)

As a result, the action on a classical trajectory may be written as (in continuous notations):

$$S[p;q] = Et \qquad qp_dt \quad n_0 (p(0) \quad 1): \quad (15)$$

To nd the low moments one needs to know G (p;t) in the immediate vicinity of p = 1. In this case the Ham ilton equations (12) with the boundary conditions (13) may be solved with the mean { eld anzatz:

$$\frac{\mathrm{dq}}{\mathrm{dt}} = \frac{\mathrm{@H}}{\mathrm{@p}} = q^2 : \qquad (16b)$$

The last equation constitutes the mean { eld approxim ation for the reaction coordinate, q n hni. The classical action, Eq. (15), is obviously nulli ed on the m ean { eld solution: S [p;q] = 0. This enforces the norm alization, Eq. (4) (it is straightforward to show that the uctuation determ inant around the mean { eld trajectory is unity). In fact, any legitim ate H am iltonian m ust satisfy the condition H (1;q) = 0 to insure normalization. As a result, the mean { eld solution, p = 1, is bound to have zero energy, E 0.

However, the assumption that p = 1 is not always a legitim ate one. The probability of any event other than the mean-eld prediction is automatically described by p(t) = p di erent from unity. The rare events de nitely belong to this category. For such cases the mean { eld anzatz, Eq. (16), is not applicable and one must go back to the fulldynam ical system, Eqs. (12) (provided sem iclassicalapproximation is justied). For example, let us im agine doing the contour integral, Eq. (3), by the stationary point method. Approximating, G(p;t) = expf S(p;t)g, with the classical action, S, one nds for the saddle point condition: n =p@S=@p = p(t)q(t), where we have used that on a classical trajectory @S=@p=q(t). Therefore, if one is interested in n which is di erent from the m ean { eld prediction q(t), one must consider p(t) = p to be di erent from unity.

In case of the binary annihilation the mean { eld pre-(t) ¹ for $n(t) = n_0 = (1 + n_0 t)$ diction is q(t) $1 < (t)^{-1}$ n_0 . We are boking for a probability to nd n \in n(t) = (t) ¹ particles at time t $(n_0)^{-1}$. The phase portrait of the dynam ical system, Eqs. (12), is plotted on Fig. 1. Dynam ical trajectories for a given $2E^{1} = (p^{2})^{2}$ 1). Since energy, E, are given by q = $q(0) = n_0$ 1, one nds $p(0) = 1 + 2E = (n_0^2)$ 1. Substituting this trajectory into Eq. (12b) and integrating it between p(0) $1 \text{ and } p(t) = p_{r} \text{ one } nds$ $E = \operatorname{arccos}^2 p = (2 t^2)$. The corresponding classical action, Eq. (15), is given by

$$S(p;t) = \frac{1}{2}n(t) \arccos^2 p$$
: (17)

This action solves the Ham ilton (Jacoby equation (9) and is nullied at the mean { eld trajectory, p = 1. As a result, the generating function is given by G (p;t) expf S(p;t)gw ith the classical action, Eq. (17).

We are now on the position to nd the rare events statistics: namely we are looking for the probability to nd n particles after time t, that is P_n (t), where n is signi cantly di erent from the mean eld prediction $n = (t)^{-1}$. To this end one may perform integration, required by Eq. (3), in the stationary point approxim ation to obtain for the probability distribution

$$P_n$$
 (t) = N exp n $\frac{1}{2} \arccos^2 p_s + \frac{n}{n} \ln p_s$; (18)

where $p_s = p_s (n=n)$ is the solution of the saddle point equation: $p_s (p_s^2 = 1)^{1=2} \operatorname{arccosp}_s = n=n$. In the limiting 4

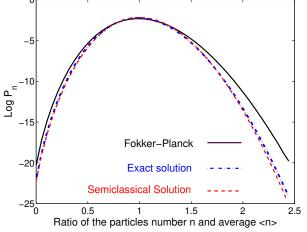


FIG .2: Logarithm of the PDF P_n (t) as function of n=n (t) at a xed t. The sem iclassical result, Eq. (18), { dashed line; the exact solution produced by the num erical simulation of the Master equation (1) { dashed-dotted line; num erical solution of the FP equation: $P_{-} = [((n^2 n)P)^{00} + (n^2P)^0] \{$ full line.

cases the exponent takes the form :

$$\ln P_{n}(t) = \frac{\frac{8}{3}}{\frac{2}{8}n} n \ln \frac{\ln \frac{n}{2n}}{2n}; n n;$$

$$\ln P_{n}(t) = \frac{\frac{3}{4}}{2}(n n)^{2}=n; n n n; (19)$$

$$: \frac{1}{2}n^{2}=n n \ln 2; n n:$$

The logarithm of the PDF is plotted on Fig. 2 versus n=n for a xed n = n (t). The corresponding exponent resulting from the solution of the Focker{Planck equation is shown on the same plot for comparison. The two exponents coincide for small deviations from the mean { eld result, jn=n 1j 1. For larger deviations (rare events), 0 (1), the Focker{Planck results are signi cantly n=n o the correct ones. Finally, the normalization factor N = 3=(4 n) is simply determined by the immediate vicinity of the maximum of the distribution, in nj n.

III. BRANCH ING AND ANN IH ILAT ION

Let us consider now a more interesting example of binary annihilation with branching. The model consists of the two reactions: annihilation A + A !; and branching A ! 2A. The Master equation is written as:

$$\frac{d}{dt}P_{n}(t) = \frac{1}{2}[(n+2)(n+1)P_{n+2}(t) n(n-1)P_{n}(t)] + [(n-1)P_{n-1}(t) nP_{n}(t)]; \quad (20)$$

one may check that the corresponding H am iltonian takes the form :

$$\hat{H}(p;q) = \frac{1}{2}(p^2 - 1)\hat{q}(p - 1)pq:$$
 (21)




FIG.3: The phase portrait of the branching annihilation process. Thick lines are lines of zero energy, H (p;q) = 0. Fat dots are xed points.

As expected, it satis as the normalization condition, H (1;q) = 0. The classical equations of motion are

$$q = pq^2 + (2p 1)q;$$
 (22a)

$$\underline{p} = (p^2 \ 1)q \ (p \ 1)p;$$
 (22b)

with the same boundary conditions as in the previous example, Eqs. (13). The classically conserved energy is E = H (p(t);q(t)). The mean { eld anzatz, p(t) = 1, leads to the mean { eld equation for the reaction coordinate, q hni:

$$\frac{\mathrm{d}q}{\mathrm{d}t} = q^2 + q : \qquad (23)$$

This equation possesses two stationary states: the active one $q = n_s$ and the passive one q = 0. Below we show that the active state is not actually therm odynam – ically stable (in 0d system) and in a nite time decays into the passive one.

To proceed with the discussion of the rare events statistics, we need a phase portrait of the system . It contains three lines of zero energy: the mean{ eld one p = 1; the empty system one q = 0 and the non{trivial line q = $2n_sp=(1 + p)$. These lines determ ine the topology of the phase diagram, F ig.3, where the arrow show the positive time direction. A coording to the mean{ eld equation (23), from any initial state with $n_0 \notin 0$, the system reaches the active state with n_s particles during the time time time time time that $n_s = 1$. We shall look for a probability to nd n \notin n_s particles after a time t 1 .

O f particular interest, of course, is the probability of going to the passive state, nam ely n = 0, during a large tim et. A coording to the de nition of the generating function, Eq. (2), this probability is given by G (0;t). We are interested, therefore, in the trajectory which starts at some initial coordinate $q_D = n_0$ (and arbitrary momentum) and ends at $p_M = 0$ (and arbitrary coordinate) after time t. In a long time limit, t! 1, such trajectory approach the lines of zero energy. The system

along the m ean { eld trajectory p = 1 towards the active state, $q = n_s$, and then goes along the non{trivial line $q = 2n_s p = (1 + p)$ towards the passive state p = q = 0, cf. Fig. 3. The action is zero on the m ean{ eld part of the evolution, while it is

$$S_{0} = \int_{1}^{Z_{0}} \frac{2n_{s}p}{1+p} dp = n_{s}2(1 \text{ ln } 2)$$
(24)

along the non {trivial line.

A coording to the standard sem iclassical description of tunnelling²⁹, to nd an escape probability, one has to sum up contributions of all classical trajectories with an arbitrary number of bounces from $(1;n_s)$ to (0;0) and back. Each bounce brings the factor te S_0 , where the pre-factor re ects the fact the center of the bounce m ay take place at any time w ithout changing the action (zero m ode). Since the distant (in time) bounces interact with each other only exponentially weak, the escape attempts are practically uncorrelated. As a result, the probability to nd an empty system, P_0 (t) = G (0;t), is

$$P_0(t) = 1 e^{t=}$$
; (25)

where the decay time is given by

$$= {}^{1} \exp f + S_0 g : \qquad (26)$$

The sem iclassical calculations is valid as long as $S_0 = 1$ and thus the decay time is much longer than the microscopic time, 1.

IV. DIFFUSION

We turn now to the discussion of nite dimensional systems. To characterize a microscopic state one need to specify number of particles at every site of the lattice: fn₁;:::;n_N g, where N L^d is the total number of sites. The probability of a given microscopic statem ay be written as P_{n_1} ;:::;n_N (t) and the corresponding generating function is

G
$$(p_1; \dots; p_N; t)$$

 $p_1^{n_1} \dots; p_N^{n_N} P_{n_1}; \dots; n_N (t):$

$$p_1^{n_1} \dots; p_N^{n_N} P_{n_1}; \dots; n_N (t):$$
(27)

A ssum ing that the reaction rules are purely local (onsite), while the motion on the lattice is di usive, one nds that the H am iltonian takes the form

$$\hat{H} (\hat{p}_{1}; \dots; \hat{p}_{N}; \hat{q}_{L}; \dots; \hat{q}_{N}) = \begin{array}{cc} X & h & i \\ & \hat{H}_{0} (\hat{p}_{i}; \hat{q}_{i}) + Dr \hat{p}_{i} & r_{i} \hat{q}_{i}; \\ & i \end{array}$$
(28)

where $\hat{H_0}(p;q)$ is a zero {dim ensionalon {site H am iltonian given e.g. by Eqs. (7) or (21); D is a di usion constant and r is the lattice gradient. To shorten notations we

pass to continuous d{dim ensional variable x and introduce elds p(x) and q(x). The generating function becom es generating functional, G (p(x);t). The latter m ay be written as a functional integral over canonically con jugated elds p(x;t) and q(x;t), living in d+ 1 dim ensional space, with the action

$$Z^{t} Z$$

$$S[p;q] = dt d^{d}x [H_{0}(p;q) + Drp rq qp]: (29)$$
0

The initial term, e.g. the Poisson one: $d^d x n_0(x) (1 p(x;0))$, should also be added to the action. The corresponding classical equations of motions are:

$$\mathbf{q} = \mathbf{D} \mathbf{r}^{2} \mathbf{q} \quad \frac{\mathbf{H}_{0}}{\mathbf{p}}; \qquad (30a)$$

$$\underline{p} = Dr^2p + \frac{H_0}{q} : \qquad (30b)$$

These equations are to be solved with the following boundary conditions:

$$q(x;0) = n_0(x);$$
 (31a)

$$p(x;t) = p(x);$$
 (31b)

where $n_0(x)$ is an initial space{dependent concentration and p(x) is the source eld in the generating functional G (p(x);t). The mean{ eld approximation is obtained by putting p(x;t) = 1 and is described by the reaction{ di usion equation:

$$\theta_t q = D r^2 q - \frac{H_0(p;q)}{p}_{p=p=1};$$
 (32)

that is subject of num erous studies.

R Equations (30) adm it the integral of motion: E = $d^dx [H_0 (p;q) + D r pr q]$. In some cases (see below) an additional in nite sequence of integrals of motion may be found, making the classical problem, Eqs. (30), analytically solvable. In a general case, these equations must be solved numerically. We notice, however, that such numerical problem is orders of magnitude simpler than numerical solution of the M aster and even FP equations, or direct modelling of the stochastic system . Below we discuss a fast, e cient algorithm for numerical solution of Eqs. (30) with the boundary conditions Eqs. (31). M oreover, a lot of insight may be gained by investigating the phase portrait of the zero {dimensional H am iltonian, H_0 (p;q), which allows to make some sem i{quantitative predictions w ithout numerical solution.

To illustrate how the method works we consider the branching annihilation problem of section III (H $_0$ is given by Eq. (21)) on a compact d{dimensional cluster { the "refuge"³⁰, denoted as R . Outside of the refuge, there is a very high mortality, A ! ;, rate which is eventually taken to in nity. This dictates the boundary condition

$$q(@R;t) = 0;$$
 (33)

where @R is the boundary of the cluster R. It is convenient to pass to the dimensionless time t! t and coordinates x= ! x, where D = .W e also introduce the rescaled elds $q(x;t) = n_s'(x;t)$ (where $n_s = =$) and p(x;t) = 1 "(x;t). In these notations the semiclassical equations, Eq. (30), take the symmetric form :

$$\theta_t' = r^2 + r' r^2 + r' r^2 2r';$$
(34a)

$$Q'' = r^{2''} + r'' r^{2'} + r''^{2'} 2r''; \qquad (34b)$$

Consider rst the mean { eld ($^{\prime\prime} = 0$) evolution, described by the equation

subject to the boundary condition ' ((R;t) = 0. For the small concentrations, ' 1, the last term may be om itted and the solution takes the form :

' (x;t) =
$$\sum_{n=0}^{X^{1}} e^{(1 - n)t} Y_{n}$$
 (x); (36)

where Y_n (x) are norm alized eigenfunctions of the Laplace operator in the region R with zero boundary conditions and eigenvalues $_n < 0$; coe cients $_n$ depend on an initial condition. Therefore, if the smallest eigenvalue, $_0$, is larger than unity (the cluster is small enough), any initial distribution evolves towards the empty system. The characteristic lifetime of the system is thus

$$= {}^{1} ({}_{0} 1) {}^{1}; {}_{0} > 1: (37)$$

If $_0 < 1$ (the cluster is larger than som e critical size), the m ean { eld evolution, Eq. (35), leads to a stable non { vanishing concentration '_0(r), which is given by the solution of the equation r² '_0 + '_0 '_0^2 = 0 with zero boundary conditions. It is clear, how ever, that such solution is actually a m eta-stable state of the system . Namely, after a long enough time the system will nd itself in the empty (passive) state. Our task is to nd the system 's lifetime, , for the meta-stable case, $_0 < 1$. A coording to our previous discussions the lifetime is expected to be exponentially long

$$= {}^{1} e^{S_{d}}; \qquad {}_{0} < 1; \qquad (38)$$

where S_d is the action along the sem iclassical trajectory, that solves Eqs. (34a), (34b) with the initial condition '(x;0) = '_0(x) and the nal condition ''(x;t_e) = 1. The extinction time, t_e, is to be sent to in nity. Indeed $@S_d=@t_e = E(t_e) = 0$ and thus the longer the extinction time time the action. In practice, however, the action alm ost saturates at modest values of t_e .

In general the problem cannot be solved analytically and one needs to resort to numerical approaches. The following iteration scheme rapidly converges to the desired solution: one rst xesmomenta to be $n_1(x;t) = 1$ at any time and solves Eq. (34a) with the initial condition '(x;0) = '_0(x) by forward iteration from t = 0 to

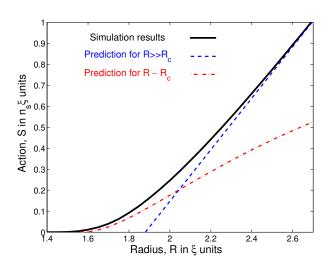


FIG. 4: The sem iclassical action (in units of ${}^{d}n_{s}$) for the extinction of a one dimensional cluster is shown as function of cluster's radius R (in units of) { full line. Large radius approximation, Eq. (39), is shown by the dashed line; near{ critical, =2 < R, approximation, Eq. (45) { dashed-dotted line.

t= t_e. The result of this procedure, '₁ (x;t), is kept xed during the next step, that is solution of Eq. (34b) with the condition "(x;t_e) = 1 by the backward iteration from t = t_e to t = 0. This way one nds "₂ (x;t), which is kept xed while the next approximation '₂ (x;t) is obtained by the forward iteration of Eq. (34a). Repeating successively forward and backward iterations the algorithm rapidly converges to the required solution. The action $S_d = S_d(t_e)$ is then calculated according to Eq. (29). Finally one has to check that $S_d(t_e)$ does not decrease signi cantly upon increasing t_e.

The action, S_d , for one{dimensional cluster of size 2R is plotted on Fig. 4 as function of R. The critical radius $R_c = =2$ (in units of) is found from the condition $_0 = 1$. For $R < R_c$, there is no meta-stable state and thus $S_d = 0$, while the cluster lifetime is given by Eq. (37). For $R > R_c$ the lifetime is given by Eq. (38), with the numerically calculated S_d plotted on Fig. 4. The asymptotic behavior of the action S_d for $R = R_c$ ($_0$ 1) and $R = R_c = R_c$ ($_0$ 1) may be readily found analytically.

For R R $_{\rm c}$ ($_0$ 1) the concentration throughout the bulk of the cluster is practically uniform apart from a surface layer of thickness . One may therefore apply the results of the zero dimensional problem , Eq. (24), to nd

$$S_d = 2 (1 \ln 2) n_s^d (V cS);$$
 (39)

where V and S are cluster's dimensionless volume and surface area correspondingly and c is a numerical constant, which we shall not evaluate here. For the 1d case the corresponding line is plotted on F ig. 4 by the dashed line.

We turn nally to the clusters that are only slightly

larger than the critical size: 1 $_0$ 1 (e.g for a spherical cluster with the radius R one nds = 1 ($R_c=R$)², where R_c is a critical radius, found from $_0$ = 1). In this case only the zeroth eigenfunction Y_0 (x) is the unstable direction of the linearized m ean { eld equation. The fill non{linear m ean{ eld equation (35) possesses, therefore, the stable solution ' $_0$ (x), that is expected to be of order . O ne m ay thus book for this solution in the following form :

$$'_{0}(\mathbf{r}) = (Y_{0}(\mathbf{x}) + '_{1}(\mathbf{x}));$$
 (40)

where $'_1(x)$ is orthogonal to $Y_0(x)$. One can now substitute this trial solution in Eq. (35), keeping only the leading (second) order in , and project on Y_0 , using its orthogonality to $'_1$. As a result the coe cient is found to be:

$${}^{1} = d^{d} r \Upsilon_{0}^{3} (r) :$$
 (41)

The m eta-stable solution of equations (34) in the leading order in is therefore: $'_0(x) = Y_0(x)$ and $r_0(x) = 0$. To nd the optim allescape trajectory, let us parameterize deviations from this m eta-stable state as

$$'(x;t) = Y_0(x) + \prod_{n=0}^{X^n} (t) Y_n(x);$$
 (42a)

$$^{\prime \prime}(x;t) = \frac{X^{2}}{n(t) Y_{n}(x)}; \qquad (42b)$$

where $_{n}$ (t) and $_{n}$ (t) are assumed to be small. One can now substitute these deviations into the dynamical equations (34) and linearize them with respect to $_{n}$; $_{n}$. It is straightforward to see then that in the leading order in only $_{0}$ and $_{0}$ should be retained. They evolve according to:

$$\frac{d}{dt} = \begin{array}{c} 0 \\ 0 \end{array} = \begin{array}{c} 1 \\ 0 \end{array} = \begin{array}{c} 0 \\ 0 \end{array} + O(^{2}): (43)$$

The matrix on the right hand side has two eigenvectors, (1;0) and (1; 1) with the eigenvalues 1 and 1 correspondingly. The stone describes deviation in the m ean-eld direction, ' = 0, and leads to the restoring force back to the meta-stable state. The second eigenvector gives the most unstable direction, that describes the way the system escapes tow ards the empty state. The corresponding trajectory on the (";') plane is plotted on Fig. 5 for the center point of the 1d cluster, x = 0. D ifferent lines correspond to a few values of te. For te! 1 the energy, E, approaches zero and the trajectory approaches the (1; 1) direction that leads from the metastable point $(0; Y_0)$ to a symmetric meta-stable point $(Y_0;0)$. (The existence of the latter follows directly from the symmetry of equations (34).) For 1 the sm all deviation analysis describe the entire transition between the twom eta-stable points, that takes place, therefore, along the straight line:

$$(x;t) = Y_0(x)$$
 (x;t); (44)

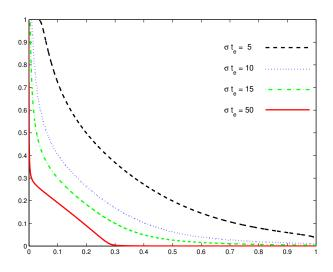


FIG. 5: Trajectories on the (";') plane is shown for the center point of the 1d cluster, x = 0. The horizontal axes is "variable and the vertical axes is '. D i erent curves are distinguished by their escape time, marked in dimensionless units t_e . Y₀ (0) = 0:3.

on the (";') plane. The farther evolution takes place along ' = 0 direction. As a result, in the limit t_e ! 1, and therefore E ! 0, the sem iclassical escape action is given by the area of the straight triangle with the hight X (y) intermeted events a cluster of Eq. (20)

 $Y_0\left(x\right)$ integrated over the cluster, cf. Eq. (29),

$$S_{d} = d^{d}x qdp = n_{s} d^{d}d^{d}x ' d'' = \frac{1}{2} ()^{2}n_{s} d^{d}:$$

$$R R R$$
(45)

For the 1d cluster (= 1 (=2R)² and ² = 9 ³=128) Eq. (45) is shown on Fig. 4 by a dashed (doted line. (For a circular cluster in 2d R_c = 2.4 and ² = 9.4, while for a spherical 3d cluster R_c = and ² = 51:7.) One may observe that the large and sm all cluster asymptotic results, Eqs. (39) and (45) correspondingly, provide a reasonable approximation for the exact numerical calculation of the sem iclassical action, S_d. Finally, the probability of the system staying in the meta-stable state is P (t) = expf t= g, where the lifetime is given by Eq. (38).

V. RUN (AW AY SYSTEM S

In this section we consider a qualitatively di erent system that exhibits a run {away behavior, characterized by unlimited proliferation of the number of particles. The simplest example is given by the population dynamics model consisting of three reactions: binary reproduction, death and emigration, characterized by probabilities,

and correspondingly. The schem attic way to write it is: A + A = 3A; A = 3A; A, and i = A. The Master equa-

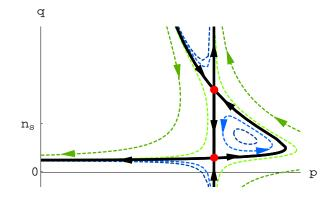


FIG.6: The phase portrait of the run {away process, Eq. (46). Thick lines represent solution of H (p;q) = 0, fat dots { xed points. $^2 = 1=2$.

tion for the zero{dim ensional system has the form :

$$\frac{dP_n}{dt} = \frac{(n \ 1)(n \ 2)}{2} P_n \ 1 \ \frac{n(n \ 1)}{2} P_n$$

$$+ [(n+1)P_{n+1} \ nP_n] + [P_{n-1} \ P_n]:(46)$$

The corresponding zero {dim ensional H am iltonian is:

$$\hat{H}_{0}(\hat{p};\hat{q}) = \frac{1}{2} (\hat{p}^{2} \quad \hat{p}^{3})\hat{q}^{2} + (\hat{p} \quad 1)\hat{q} + (1 \quad \hat{p}) \quad (47)$$

and the classical equations of m otions are:

$$q = (p \frac{3}{2}p^2)q^2 q + ;$$
 (48a)

$$\underline{p} = (p^2 \quad p^3)q + (p \quad 1):$$
 (48b)

As always, the mean { eld equation of motion for the reaction coordinate q mi is obtained by the anzatz p = 1and takes the form

$$\frac{\mathrm{dq}}{\mathrm{dt}} = \frac{1}{2} q^2 \qquad q + \quad : \tag{49}$$

A coording to the m ean { eld equation there are two qualitatively di erent scenarios of the system 's evolution. They are distinguished by the param eter

$$2^{2}$$
 1 $\frac{2}{2}$: (50)

If $^2 < 0$, the rhs. of Eq. (49) is strictly positive and the reaction coordinate always grows to in nity. This is the scenario, where the population proliferates inde nitely. A lternatively, for $^2 > 0$ the system possess two stationary concentrations: $n = n_{\rm s} (1 \)$, where $n_{\rm s} = =$. The point q = n is the stable one, while $q = n_{\rm t}$ is unstable. In this case (the only one we discuss hereafter), the mean{ eld predicts that for the range of initial concentrations $0 < n_0 < n_{\rm t}$ the system evolves tow ands the stable population n. If the initial concentration exceeds $n_{\rm t}$ { the system runs away and the population diverges.

If one goes beyond the mean { eld treatment, however, one realizes that the state n is actually a metastable one. To see this fact and calculate the life-time of the meta-stable state, it is convenient to draw the phase portrait, Fig. 6. It has two lines of zero energy: the mean { eld one, p = 1, and the non {trivial line $p^2q^2=2$ q + = 0. These two lines intersect at the $m ean \{ eld stable points p = 1; q = n and determ ine$ the topology of the phase diagram . It is clear from the phase portrait that the point p = 1; q = n is not stable once motion with p € 1 (non {mean { eld } is a lowed. More precisely, there is a non{mean{ eld path that brings the system from the point q = n to the point $q = n_+$. O note the point $q = n_+$ is reached, the system may continue to evolve according to the mean { eld towards inde nite population grow. Repeating calculations, sim ilar in spirit to calculations of the decay { time in section III, one nds for the life{time of the meta{stable state, q = n:

where S_0 is the classical action along the non{trivial line of zero energy between points (1; n) and (1; n₊). Calculating the integral, one nds $S_0 = f(n_+) = f(n)$, where $f(x) = x = \frac{P}{8} = \arctan(x = 2)$.

Two limiting cases are of particular interest: (i) the "near critical" system, 0 < 2 1 and (ii) the system with almost no immigration, $! 0^+$; ! 1. In the form er case the two mean { eld stationary points approach each other, making the escape from the metastable state relatively easy. Expanding the f-function up to the third (!) order, one nds $S_0 = 2n_s^{3}=3$ n_s. As expected, the action is small and correspondingly the life{time is short (notice that the quasi-classical picture applies as long as $S_0 > 1$). In the latter case the two mean { eld stationary points tend to n ! 0, and n_+ ! $2n_s$. If the immigration is absent, = 0, the mean { eld stable point, n = 0, coincides with the empty state of the system. The empty state is absolutely stable since no uctuations are possible. Naively one may expect that in this lim it the life{time of the m eta-stable state (and thus S_0) diverges. This is not the case, however. The calculation shows: S₀ ! 2n_s. As a result, even negligibly small probability of imm igration, , leads to a nite probability of unlimited population expansion. (Strictly speaking, one also needs to show that the pre-exponential factor does not go to zero once ! 0.)

W e consider now a nite{dim ensional generalization of this population dynam ics m odel. The physics of the phenom ena, discussed here, is as follows: if a critically large cluster "tunnels" into the run-away state, both di usion and reaction dynam ics work to expand the cluster and

ip the entire system into the run-away mode. The situation is similar to nucleation of a critical domain in the super-cooled state of a system close to a rst order phase transition. To simplify the algebra we shall consider only the case of the "near critical" system, 0 < 2 1, where

the apparatus turns out to be rather similar to that of the theory of the storder phase transitions.

As discussed above, the nite{dimensional generalization of the Hamiltonian is H [p;q] = $d^d x |H_0(p;q) + Dr pr q$]. For 1, it is convenient to make a change of variables (p;q) ! (";'), as p = 1 + n and $q = n_s(1 + ')$, where ', while '2. Substituting it into the reaction part of the Hamiltonian, Eq. (47), and keeping terms up to ⁴, one obtains $H_0(";') = n_s[n(2 + i)] = 2^{-\mu^2}$]. As a result, the d-dimensional action, Eq.(29), for the conjugated elds '(x;t) and '(x;t) takes the form :

$$S = n_{s}^{d} dt d^{d}x ^{n} '_{r} r^{2} r^{2} + \frac{2}{2} r^{2} r$$

where we have introduced the dimensionless time t! t and coordinate x = ! x, where = D = . The functional integration over the eld " should be understood as running along the imaginary axis. The eld theory with the action Eq. (52) may be considered as M artin {Sigia-R ose³¹ representation of the follow ing Langevin equation:

$$\frac{\theta'}{\theta t} = r^{2} \prime \qquad \frac{\theta V}{\theta \prime} + (x;t); \qquad (53)$$

where (x;t) is a Gaussian noise with the correlator

h (x;t) (x⁰;t⁰)i =
$$\frac{2}{n_s}$$
 (x x⁰) (t t⁰) (54)

and the potential is V (') = ${'}^{3}=6 + {}^{2}{'}=2$. This potential has a meta-stable m inimum at ' = and an unstable m aximum at ' = . The barrier hight is V () V () = $2^{3}=3$ and therefore the life-time of the zero dimensional (d = 0) system is expected to be given by the activation exponent (with (n_s ^d) ¹ playing the role of tem perature) expfn_b 2 ${}^{3}=3g$, in agreement with Eq (51).

To discuss the life-time of the nite{dimensional system we shall not use the Langevin approach, but rather return to the action, Eq. (52), and write down the classical equations of motion:

$$\theta_t' = r^{2'} \frac{\theta V}{\theta'} + 2^{\prime \prime};$$
(55a)

$$\mathfrak{g}_{\mathsf{t}}^{\prime\prime} = r^{2} \prime^{\prime} + \prime^{\prime} \frac{\mathfrak{g}^{2} \mathsf{V}}{\mathfrak{g}^{\prime} \,^{2}} : \qquad (55b)$$

The energy density, corresponding to these two equations, is de ned as E $(x_i t) = (r^2, QV=Q'+r')$. The global energy, $E = d^d x E(x_i t)$, is, of course, conserved. However, in the present case if $E(x_i 0) = 0$ it keeps holding locally at any time: $E(x_i t) = 0$. Indeed, the energy density vanishes if either r' = 0, or $r' = r^2 t + QV=Q' = 2r''$ Qt' and thus $r' = Q_t'$, where we have employed Eq. (55a). It is easy to check that in both cases Eq. (55b) is satis ed autom atically. Therefore the evolution with zero energy density is described by either $Q_t' = r^{2'}$ QV=Q', that is the mean { eld equation, or by $Q_t' = r^{2'} + QV=Q'$, that gives the motion along the non-trivial line of zero energy.

Notice that the last equation happens to be the timereversed version of the mean { eld^{32} . If one starts, thus, from the stationary solution ' = and perturbs it innites ally { the perturbation grows suntil it reaches the stable con guration, satisfying

$$r^{2} \prime \quad \frac{\partial V}{\partial \prime} = 0 : \qquad (56)$$

The critical domain is given therefore by a localized solution of Eq. (56). Since the energy along the nucleation dynamics is zero, the action to nucleate the critical domain is given by $S_d = n_s^{\ d} d^d x dt'^{\ } e_t' = n_s^{\ d} d^d x dt (r^2' + eV=e')e_t'$. Performing the time integration in this expression, one nds for the action

$$S_d = n_s^{d} d^d x \frac{1}{2} (r'_d)^2 + V('_d) V();$$
 (57)

where ' $_{\rm d}$ = ' $_{\rm d}$ (x) is a stationary localized solution of Eq. (56), that is an extrem um of the functional (57). As a result, the problem of the dynamical escape from the m eta-stable con guration is reduced to the static Landau theory of the rst order transitions. As far as we know, such reduction is not a general statem ent, but rather is a consequence of the assumption 1 and the resulting local energy conservation, E (x;t) = 0. In a general situation, one still has to solve a considerably m ore com – plicated problem of dynamic equations (48) for '(x;t) and ''(x;t).

>From the scaling analysis of Eq. (56) one nds that ' in the core of the critical dom ain. Employing this fact, one nds that the characteristic spatial scale of the dom ain is given by $^{1=2}$ 1 (distance is measured in units of = D D =). Therefore the action cost to create the critical dom ain is

$$S_d = c_d n_s^{d-3 d=2}$$
; (58)

where c_d is a numerical factor of order of one: $c_0 = 2{=}3$; $c_1 = 24{=}5$. This result suggests that for d > 6 the state with nite population density $n = n_s (1 \)$ is stable, while for d < 6 the state ism eta-stable. The concentration of critical dom ains is given by $^d \exp f \ S_d$ and the typical distance between them is $\exp f S_d$ =dg. They grow di usively until the entire system is ipped over to the run (away state in time $^1 \exp f 2S_d$ =dg. The sem iclassical calculation is applicable as long as $S_d > 1$ and therefore is not too small. For very small the escape is driven by the uctuations rather than the sem i-classical dynam ics.

VI. CONCLUSIONS

The examples, considered above, are meant to illustrate the general technique to calculate probability of

rare events in reaction {di usion system s. The technique is based on the existence of the many {body "quantum" Ham iltonian, which fully encodes the microscopic Master equation. The very sam e H am iltonian in its second quantized representation serves as a starting point for eld{ theoretical treatments of dynamic phase transitions in the reaction {di usion system 11,12,13,14,15,16,17,18,19. For our present purposes we have deliberately chosen to work with systems that are away from a possible continuous phase transition point. Namely, we focus on the parts of the phase diagram, where the mean { eld considerations suggest a non {vanishing population of particles (or at least transiently non (vanishing population). In such cases the "quantum" uctuations are sm all and one may treat the underlying "quantum " dynam ics in the sem iclassical way.

W e stress that the sem iclassical treatm ent is not equivalent to the mean { eld one. The latter requires a very special assumption about dynamics of the canonicalm om enta: p(x;t) = 1. This assumption may be justified as long as one is interested in a typical system 's behavior (even this is not guaranteed if the system possess m eta-stable states, as in our last example). In such cases the problem is reduced to a partial di erential equation for the reaction coordinates, q(x;t), only. However, if questions about atypical, rare events are asked, { the $m ean \{ eld assumption, p(x;t) = 1, m ust be abandoned. \}$ As a result, one has to deal with the canonical pair of the H am ilton equations for reaction coordinates, q(x;t), and m om enta, p(x;t). The degree of deviation from the $m ean \{ eld line, p = 1, is specied (through proper ini$ tial and nite boundary conditions) by the concrete sort of the rare event of interest. Finally, the probability of the rare event is proportional to the exponentiated action along the classical trajectory, satisfying specied boundary conditions.

W e found it especially useful to work with the phase portrait of the corresponding dynamical system on the (p;q) plane. The emerging structures are pretty intuitive and can tell a great deal about qualitative behavior of the system even before any calculations. The Ham iltonians underlying the Master equations of reaction systems are typically not of the type traditionally considered in the theory of dynamical systems. For exam ple, they usually can not be cast into the fam iliar form H (p;q) = $p^2=2 + A(q)p + V(q) \cdot On$ the other hand, they posses som e universal features, such as H (1;q) = 0, or, if there is an empty absorbing state, H(p;0) = 0, etc. These features dictate a speci c topology of the phase portrait. It would be extremely interesting to explore this class of H am iltonians from the point of view of m athem atical theory of dynam ical system s^{33} . A question of particular interest is a possible exact integrability of resulting H am iltonian equations (especially in d = 1)³⁴.

There are number of issues, that are not addressed in the present paper and require further investigation. Let us m ention som e of them . (i) Throughout the paper we have discussed the rare events probability with the expo-

nential accuracy. In some cases this is not enough and one wants to know the pre-exponential factor rather precisely. This requires calculation of the uctuation determ inant on top of the non {trivial classical trajectory. This task is relatively straightforward for the d = 0 system s, where it may be addressed by writing down "quantum" corrections to the Ham ilton-Jacoby equation and treating them iteratively (in the way it is usually done in the single{particle W K B m ethod). For extended system s the task is reduced to the spectral problem of a certain matrix di erential operator. At present we are not aw are of a general recipe to solve it. O nem ay show, how ever, that on any $m ean \{ eld trajectory, p(x;t) = 1, the uctuation \}$ determ inant is equal to unity. The sim plest way of doing it is to use the discrete representation of the functional integral, Eq. (10), and notice that the quadratic uctuation m atrix has a triangular structure with unities on the main diagonal (and, hence, unit determ inant). Unfortunately, this is not the case away from the mean { eld, p€1.

(ii) We have restricted ourselves to the system s with a single sort of spices only. It is straightforward to generalize the technique to any number of spices, K . The diculty is that the phase portrait becomes a 2K { dimensional construction, which is not easy to visualize. Correspondingly, the mean { eld line becom es K { dim ensional hyperplane. Moreover som e qualitatively new physics may arise such as stable oscillatory limiting cycles on the mean { eld hyperplane. A paradigm of such behavior is a Lotka {Volterra³⁵ system : A + B ! 2A; !; and B ! 2B. An example of rare event may А be an "escape" from the periodic limiting cycle on the B mean { eld plane into the empty state in a nite Α size system . Finding an optim al "reaction path" for such escape is not a straightforw ard m atter, how ever.

(iii) We have not treated long{range interactions and (local or non-local) constraints. The simplest ("ferm ionic") constraint is that of a maximum single occupancy of each lattice site. It was shown recently that such constraint may be incorporated into the "bosonic" form ulation³⁶, leading to a new class of the interesting H am iltonians. Studding rare event statistics for such hard-core particles (by studding classical dynam ics of the corresponding H am iltonians) is a very interesting subject.

(iv) There is a close resemblance between the form alism presented here for essentially classical systems and the K eldysh technique for non {equilibrium quantum statistics³⁷. The sem iclassical solutions with $p \in 1$, considered here, correspond to saddle point con gurations of the K eldysh action with a di erent behavior on the forward and backward branches of the time contour. A lthough examples of such saddle points were considered in the literature^{38,39}, it would be interesting to learn m ore about possible applications of the present technique for true quantum problem s.

W e are gratefulto A . E lgart, Y . G efen, A . Lopatin and K . M atveev for useful conversations. A . K . is A . P . S loan

fellow .

APPENDIX A: OPERATOR TECHNIQUE

We give here a brief account of the operator technique 23,24,25,40 for completeness. De ne the ket{ vector ji as the m icroscopic state with n particles. Let us also de ne vector

$$X^{1}$$

j(t) i P_{n} (t) jn i: (A 1)
 $n=0$

Notice, that the weight, ${\tt P}_n$, is probability rather than the amplitude. It is convenient to introduce the creation and annihilation operators with the following properties:

$$a^{y}$$
 jni = jn + 1i; (A 2a)

$$ajni = njn$$
 1i: (A 2b)

As a byproduct, one has a $\mathfrak{D}i = 0.0$ nem ay immediately check that such operators are \bosonic":

$$[a;a^{y}] = 1:$$
 (A 3)

As for any pair of operators satisfying Eq. (A 3) one may prove the identity

$$e^{a}f(a;a^{y}) = f(a;a^{y} + 1)e^{a};$$
 (A4)

where f is an arbitrary operator{value function. In these notations the whole set of the M aster equations m ay be recast into single "im aginary tim e" Schrodinger equation

$$\frac{d}{dt}j(t)i = \hat{H}j(t)i; \quad (A5)$$

where \hat{H} is the \H am iltonian" operator. One m ay check that the H am iltonian of the binary annihilation process, Eq. (1), has the form

$$\hat{H} = \frac{1}{2} (a^{y})^{2} - 1 a^{2};$$
 (A 6)

where the set term in brackets on the r.h.s. is the <code>\out"</code> and the second one is the <code>\in"</code> term .

O nem ay solve form ally the Schrödinger equation and write j (t) i = expf $\hat{H}(a^{y};a)tgj(0)i$. An initial state, j (0)i, is specified as e.g. j (0)i = $n_{0}(a^{y} 1)$ jui for the Poisson initial distribution, or j (0) i = $a^{y} n_{0}$ jui for the xed particle number. The generating function Eq. (2) is given by

$$G(p;t) = h0je^{pa} e^{i (a^{\gamma};a)t} j(0)i:$$
 (A7)

The norm alization, G (1;t=0) = 1, is guaranteed by the identity $h0 g^a ni = 1$ for any n_p (this fact may be checked using Eq. (A 4)) and the fact $_n P_n (0) = 1$. The normalization is kept intact at any time if $h0 g^a H^{\hat{}} (a^y;a) = 0$.

Since the coherent state $h0 e^a$ is an eigenstate of the creation operator, $h0 e^a a^y = h0 e^a$, one arrives at the conclusion that any legitim ate H am iltonian m ust obey

$$\hat{H}(a^{y} = 1; a) = 0$$
: (A8)

E.g. the Hamiltonian of the binary annihilation, Eq. (A 6), indeed satis esthis condition.

- ¹ N.G.Van Kampen, Stochastic Processes in Physics and Chemistry, North-Holland, (1981).
- ² C W Gardiner, A Handbook of Stochastic Methods, Springer, Berlin Heidelberg, (1998).
- ³ R.M.Zi, E.Gulari, and Y.Barshad, K inetic phase transitions in an irreversible surface-reaction m odel, Phys.Rev. Lett. 56, 2553 (2556 (1986).
- ⁴ See, e.g., J. D. M urray, M athem atical Biology (Springer-Verlag, N.Y., 1993) and references therein.
- ⁵ E.V.Albano, Critical behaviour of a forest remodel with immune trees, J.Phys.A 27, L881 (L886 (1994).
- ⁶ H.Berry, Phys.Rev.E 67, 031907 (2003).
- ⁷ T.M.Liggett, Interacting particle systems, Springer, Berlin, 1985.
- ⁸ D.M ollison, Spatial contact m odels for ecological and epidem ic spread, J.R oy. Stat. Soc. B 39, 283 (1977).
- ⁹ J.P. Bouchaud and A. Georges, A nom alous di usion in disordered m edia: statistical m echanics, m odels and physical applications, Phys. Rep. 195, 127(293 (1990).
- ¹⁰ A.Okubo, Di usion and Ecological Problem s: M athem atical M odels (Springer-Verlag, N.Y., 1980).
- ¹¹ A.A.Ovchinnikov and Ya.B.Zeldovich, Chem.Phys.28, 215 (1978).
- ¹² D. Toussaint and F. W ilczek, J. Chem. Phys. 78, 2642 (1983).
- ¹³ J.L.Cardy and P.G rassberger, Epidemic models and percolation, J.Phys.A 18, L267(L271 (1985).
- ¹⁴ H. Hinrichsen, Non-equilibrium critical phenomena and phase transitions into absorbing states, Adv. Phys., 49, 815 (2000).
- ¹⁵ J. M arro and R. D ickm an, N onequilibrium P hase Transitions in Lattice M odels C am bridge U niversity P ress, 1999.
- ¹⁶ B.P.Lee, Renorm alization group calculation for the reaction kA! 0, J.Phys.A 27, 2633{2652 (1994).
- ¹⁷ J.C. ardy and U.C. Tauber, Phys. Rev Lett. 77, 4780 (1996).
- ¹⁸ F. van W ijland, K. O erding, and H. J. Hilhorst, W ilson renorm alization of a reaction-di usion process, Physica A 251, 179(201 (1998).
- ¹⁹ V.Becker and H.K.Janssen, Current-current correlation function in a driven di usive system with nonconserving noise, Phys. Rev. E 50, 1114 (1994); H.K.Janssen and K.Oerding, Renorm alized eld theory and particle density pro le in driven di usive system s with
- open boundaries, Phys. Rev. E 53, 4544-4554 (1996).
- ²⁰ J. L. Cardy and R. L. Sugar, Directed percolation and Reggeon eld theory, J. Phys. A 13, L423 (L427 (1980).
- ²¹ P. Grassberger, Directed percolation: results and open problem s, in Nonlinearities in complex system s, proceedings of the 1995 Shim la conference on complex system s, edited by S. Puri et al., Narosa Publishing, New Dehli,

O ne may employ now the standard bosonic coherent state technique to write the generating function, Eq. (A7), as the functional integral. The result coincides identically with the Eq. (10) of the main text. O ne notices, thus, the form alcorrespondence between the operators a^{γ} and a and operators \hat{p} and \hat{q} correspondingly.

1997.

- ²² H K. Janssen, On the nonequilibrium phase transition in reaction-di usion system s with an absorbing stationary state, Zeitschrift fur Physik B, 42, 151{4 (1981).
- ²³ M .D oi, Stochastic theory of di usion-controlled reactions, J.Phys.A 9, 1479(1495 (1976).
- ²⁴ L.Peliti, Path integral approach to birth-death processes on a lattice, Journal de Physique 46, 1469{1483 (1984).
- ²⁵ D.C.M attis and M.L.G lasser, The uses of quantum eld theory in di usion-lim ited reactions, Rev.M od.Phys.70, 979{1001 (1998).
- ²⁶ S. Pilgram, A. N. Jordan, E. V. Sukhorukov, and M. Buttiker, Stochastic Path Integral Formulation of Full Counting Statistics, Phys. Rev. Lett. 90, 206801 (2003); A. N. Jordan, E. V. Sukhorukov, and S. Pilgram, Fluctuation Statistics in Networks: a Stochastic Path Integral Approach, cond-m at/0401650.
- ²⁷ D.A. Bagrets and Yu.V.Nazarov, Full counting statistics of charge transfer in C oulom b blockade system s, Phys. Rev.B 67, 085316 (2003).
- ²⁸ C anonical pair of variables of R ef. [26] di ers from ours by the canonical transform ation $p = e^i$, $q = e^{-i} Q$. W e are gratefull to the authors of R ef. [26] for clari cation of this point.
- ²⁹ See, e.g., J. Zinn-Justin, Quantum Field Theory and Critical Phenom ena (Oxford Press; 4th edition, 2002).
- ³⁰ C. Escudero, J. Buceta, F.J. de la Rubia, and K. Lindenberg, Extinction in Population Dynamics, condmat/0309568.
- ³¹ P.C. Martin, E.D. Siggia and H.A. Rose Statistical dynam ics of classical systems, Phys. Rev. A, Gen. Phys. 8 423-37, (1973).
- ³² L.B. Io e and D. Sherrington, D istribution of barriers in spin glasses, Phys. Rev. B 57, 7666, (1998).
- ³³ V J. A mold, M athem atical M ethods of C lassical M echanics, (2nd ed., Springer-Verlag, N.Y., 1989).
- ³⁴ E. Al nito, V. Grassi, R. A. Leo, G. Pro b, G. Soliani, Equations of the reaction-di usion type with a loop algebra structure, Inv. Prob. 14, 1387-1401 (1998).
- ³⁵ A.J.Lotka, Proc. Natl. A cad. Sci. USA 6, 410 (1920); V. Volterra, Lecon sur la Theorie M athem atique de la Lutte pour le via (G authier-V illars, Paris, 1931).
- ³⁶ V.Brunel, K.Oerding, and F.van W ijland, Fermionic eld theory for directed percolation in (1+1) dimensions, J.Phys.A 33, 1085(1097 (2000).
- ³⁷ A.Kamenev, Keldysh and Doi-Peliti Techniques for outof-Equilibrium Systems, in "Strongly Correlated Fermions and Bosons in Low-D im ensional D isordered Systems", I. V.Lemer, et. al. editors, Kluwer Academ ic Publishers, D ordrecht, Boston, London 313-340 (2002).
- ³⁸ Yu.V.Nazarov, Universalities of weak localization, Ann.

Phys.(Leipzig) 8, 507 (1999).

- ³⁹ A. Altland and A. Kamenev, W igner{D yson Statistics from the Keldysh -M odel, Phys. Rev. Lett., 85, 5615{ 18 (2000).
- ⁴⁰ J.Cardy, http://www-thphysphysics.ox.ac.uk /uærs/JohnCardy/home.html