Phase diagram of a frustrated mixed-spin ladder with diagonal exchange bonds

N. B. Ivanov¹ and J. $Richter^2$

¹ Theoretische Physik II, Universität Augsburg, D-86135 Augsburg, Germany*

²Institut für Theoretische Physik, Universität Magdeburg, PF 4120, D-39016 Magdeburg, Germany

(Dated: March 22, 2022)

Using exact numerical diagonalization and the conformal field theory approach,, we study the effect of magnetic frustrations due to diagonal exchange bonds in a system of two coupled mixedspin $(1, \frac{1}{2})$ Heisenberg chains. It is established that relatively moderate frustrations are able to destroy the ferrimagnetic state and to stabilize the critical spin-liquid phase typical for half-integerspin antiferromagnetic Heisenberg chains. Both phases are separated by a narrow but finite region occupied by a critical partially-polarized ferromagnetic phase.

PACS numbers: 75.10.Jm, 75.10.Pq

I. INTRODUCTION

Many experiments on bimetallic quasi-one-dimensional (1D) molecular magnets imply that the magnetic properties of these compounds are basically described by the Heisenberg spin model with antiferromagnetic exchange couplings.^{1,2} In the last decade, there has been an increasing experimental and theoretical interest in these mixed-spin systems exhibiting intriguing quantum spin phases and thermodynamic properties. In particular, a number of recent studies has been focused on ground-state properties of mixed-spin ladders.³

In this paper we study the ground-state phase diagram of a ferrimagnetic two-leg ladder containing frustrating antiferromagnetic diagonal exchange bonds (see Fig. 1). The model is defined by the Hamiltonian

$$\mathcal{H} = \sum_{n=1}^{L} \left[J_1 \left(\mathbf{s}_{1n} \cdot \mathbf{s}_{2n+1} + \mathbf{s}_{2n} \cdot \mathbf{s}_{1n+1} \right) + J_{\perp} \mathbf{s}_{1n} \cdot \mathbf{s}_{2n} \right] + J_2 \sum_{n=1}^{L} \left(\mathbf{s}_{1n} \cdot \mathbf{s}_{1n+1} + \mathbf{s}_{2n} \cdot \mathbf{s}_{2n+1} \right), \quad (1)$$

where L is the number of rungs and the spin operators \mathbf{s}_{1n} and \mathbf{s}_{2n} are defined on the rung with index n: $(\mathbf{s}_{1n})^2 = s_1(s_1+1), (\mathbf{s}_{2n})^2 = s_2(s_2+1), s_1 > s_2$, and $J_1, J_2, J_\perp > 0$. We introduce the frustration parameter $\alpha = J_2/J_1$, the spin ratio $\sigma = s_1/s_2$, and set the energy and length scales by $J_1 \equiv 1$ and $a_0 = 1$, where a_0 is the spacing between neighboring rungs. In the remainder of this paper, if not especially noted, we will consider the case $J_\perp = J_1$.

As a function of the frustration parameter α , the classical phase diagram of (1) exhibits three phases described by the angles (θ, ϕ) fixing the directions of the classical spins \mathbf{s}_{1n} and \mathbf{s}_{2n} in respect to the classical ferrimagnetic configuration with spins \mathbf{s}_{1n} and \mathbf{s}_{2n} oriented along the axes \mathbf{z}_1 and \mathbf{z}_2 , respectively (Fig. 1). The classical canted state (C) shown in Fig. 1 is stable in the interval $\alpha_{c1} < \alpha < \alpha_{c2}$ where $\alpha_{c1} = 3[(\sigma^2 + 1) - \sqrt{(\sigma^2 + 1)^2 - 32\sigma^2/9}]/8\sigma$ and $\alpha_{c2} = [-(\sigma^2 + 1) + \sqrt{(\sigma^2 + 1)^2 + 32\sigma^2}]/8\sigma$ are second-order phase transition points separating the C phase from the ferrimagnetic canceles and the second order of the second order o

netic (F) $(\theta, \phi) = (0, 0)$ and the mixed-spin collinear $(\theta, \phi) = (\pi/2, \pi/2)$ phases, respectively. In the case of special interest $(s_1, s_2) = (1, \frac{1}{2})$, the classical transition points are $\alpha_{c1} = 0.3219$ and $\alpha_{c2} = 0.4606$. Notice that the square-lattice $J_1 - J_2$ mixed-spin Heisenberg model⁴ exhibits similar classical magnetic phases which persist in the quantum phase diagram. On the other hand, the following analysis of (1) implies that in one space dimension the ferrimagnetic phase continues to exist in the quantum phase diagram, whereas the classical collinear magnetic state is completely destroyed by quantum fluctuations. Instead, for $\alpha > \alpha_{2c}$ there appears a singlet quantum paramagnetic phase which is critical (gapped) for half-integer (integer) rung spins $\mathbf{S}_n = \mathbf{s}_{1n} + \mathbf{s}_{2n}$. As to the classical canted phase, it is argued that the longitudinal ferromagnetic order survives quantum fluctuations. On the other hand, on general grounds we may expect that the transverse magnetic ordering does not survive quantum fluctuations. A closely related phase diagram appears in a special class of lattice models with quantumrotor degrees of freedom.⁵

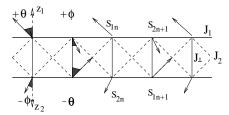


FIG. 1: Sketch of the classical canted state for $J_{\perp} = J_1$ described by the angles $(\pm \theta, \pm \phi)$ for every magnetic cell composed of two neighboring rungs. θ and ϕ measure the deviations of the classical spins from the ferrimagnetic configuration: $\mathbf{s}_{1n} \| \mathbf{z}_1$ and $\mathbf{s}_{2n} \| \mathbf{z}_2$.

The following analysis of the quantum phase diagram is performed by using exact numerical diagonalization (ED) of small periodic systems, finite-size analysis of the ED data, and analytical spin-wave calculations. The emphasis is on the properties of the quantum paramagnetic phase.

II. MAGNETIC PHASES

As may be expected, the positions of the classical phase transition points α_{c1} and α_{c2} are changed by quantum spin fluctuations. Using ED and a simple finite-size scaling, it is possible to find precise estimates for the quantum transition points. The latter are connected with the following changes in the total spin of the ground state S_T : $S_T = (s_1 - s_2)L$ for $0 \le \alpha < \alpha_{c1}$ (F phase), $0 < S_T < (s_1 - s_2)L$ for $\alpha_{c1} < \alpha < \alpha_{c2}$ (C phase), and $S_T = 0$ for $\alpha > \alpha_{c2}$ (quantum paramagnetic phase). The extrapolated data for L = 8, 10, 12, and 14 give the results $\alpha_{c1} = 0.341$ and $\alpha_{c2} = 0.399$ showing that the region occupied by the quantum C phase is narrowed but definitely finite. Figure 2 provides a summary of the reported results in terms of the net ferromagnetic moment per rung M_0 for L = 12.

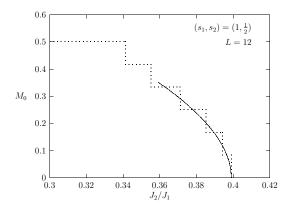


FIG. 2: ED results for the ferromagnetic moment per rung $M_0 \text{ vs } J_2/J_1$ (dashed line). The step-like form of $M_0(J_2/J_1)$ is connected to finite-size effects. The midpoints of the steps close to α_{c2} are well approximated by the ansatz $M_0 = m_1(\alpha_{c2} - \alpha)^{\beta} + m_2(\alpha_{c2} - \alpha)$, where $m_1 = 1.65, m_2 = 0.56$, and $\beta = \frac{1}{2}$ (solid line).

The ferrimagnetic phase has already been studied for the model (1) without frustration.⁶ As $M_0 > 0$, both magnetic phases (F and C) are characterized by quadratic spin-wave excitations

$$E(k) = \frac{\rho_s}{M_0} k^2 + \mathcal{O}(k^4) \,, \tag{2}$$

where ρ_s is the ferromagnetic spin-stiffness constant.⁷ In approaching α_{c1} from the ferrimagnetic phase, the linear spin-wave theory predicts that the lower spin wave branch softens in the vicinity of $k = \pi$ and the gap at this point vanishes for $\alpha > \alpha_{c1}$. Thus the linear Goldstone mode, characteristic of the classical C phase, seems to survive quantum fluctuations although on general grounds it may be expected that the spin rotation symmetry U(1) in the xy plane is restored in one space dimension, i.e., $\langle s_1_n^x \rangle = \langle s_2_n^x \rangle = 0.^8$ This scenario is supported by the renormalization-group analysis of similar phases in quantum rotor models,⁵ implying that the true tranverse long-range magnetic order in the classical C phase is transformed to a quasi-long-range xy order in the quantum system. On the other hand, the spin-stiffness constant ρ_s remains finite in both magnetic phases as well as at the transition point α_{c1} . Following the terminology of Ref. 5, the quantum C phase may be called *partially polarized ferromagnetic phase*, as the ferromagnetic moment M_0 is less than the maximal value $s_1 - s_2$ in the ferrimagnetic phase (see Fig. 2). This quantum state may also be classified as a kind of ferromagnetic Luttinger liquid.⁹ We postpone the detail analysis of this quantum phase for future studies.

III. QUANTUM PARAMAGNETIC PHASE

Now, let us turn to the region $\alpha > \alpha_{c2}$ of the phase diagram characterized by $S_T = 0$. It is instructive to rewrite (1) in the following form

$$\mathcal{H} = \sum_{n=1}^{L} (J_1 \mathbf{S}_n \cdot \mathbf{S}_{n+1} + J_{\perp} \mathbf{s}_{1n} \cdot \mathbf{s}_{2n}) + (J_2 - J_1) \sum_{n=1}^{L} (\mathbf{s}_{1n} \cdot \mathbf{s}_{1n+1} + \mathbf{s}_{2n} \cdot \mathbf{s}_{2n+1}) . \quad (3)$$

The operator $2\mathbf{s}_{1n} \cdot \mathbf{s}_{2n} = (\mathbf{S}_n)^2 - s_1(s_1+1) - s_2(s_2+1)$ is a conserved quantity for $J_2 = J_1$ and at this special point the low-energy physics of (1) is described by the antiferromagnetic spin-S Heisenberg chain: $(\mathbf{S}_n)^2 = S(S+1), S =$ $s_1 - s_2, s_1 - s_2 + 1, \ldots, s_1 + s_2$. In the case of special interest $(s_1, s_2) = (1, \frac{1}{2})$, and for relatively small interchain couplings $J_{\perp} \leq 1.59J_1$, we have numerically found that all the rung spins are characterized by $S = \frac{3}{2}$, so that in the low-energy sector the ladder model (1) is equivalent to the $S = \frac{3}{2}$ antiferromagnetic Heisenberg chain.

The above statements concern the special point $J_2 = J_1$ where S is a good quantum number. As an example, in Fig. 3 we show the energies of the lowest excited states (L = 12 and 14) for $\alpha = 0.4$ and 1. Apart from the k = 0 state, which is characterized by the total spin 2, the lowest excited states are triplets above the singlet ground state. This structure of the low-energy spectrum is valid in the whole region $\alpha > \alpha_{c2}$ up to the limit $\alpha = \infty$ where the system is composed of two independent $s_1 = 1$ and $s_2 = \frac{1}{2}$ antiferromagnetic Heisenberg chains. In accord to the generalized Lieb-Schultz-Mattis (LSM) theorem,¹¹ it is natural to suppose that the gapless linear structure of the spectrum around $k = \pi$ survives away from the point $J_2 = J_1$.

To study the properties of the quantum paramagnetic phase in the whole region $\alpha > \alpha_{c2}$, we may compare the finite-size scaling properties of the ground state and the lowest excited states with those based on the SU(2)Wess-Zumino-Witten (WZW) nonlinear σ model. This model with the topological coupling $k_0 = 1$ is believed to describe the antiferromagnetic Heisenberg chains with half-integer site spins.¹⁰. In the following we restrict our

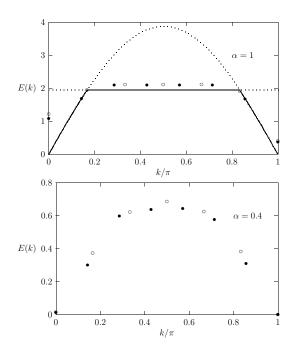


FIG. 3: ED results for the lowest excited states of the system $(s_1, s_2) = (1, \frac{1}{2})$ for two different frustration parameters $(\alpha = 1 \text{ and } 0.4)$: L = 12 (open circles), L = 14 (filled circles). Curves represent the two branches of spin-wave modes in the paramagnetic Brillouin zone, as obtained from the linear spin-wave theory. The spin-wave energies are multiplied by the normalization factor $v_s/v_{sw} = 1.29$ where $v_s = 3.87$ and $v_{sw} = 2S = 3$ are the spin-wave velocities, as obtained by the density matrix renormalization group method¹² and the linear spin-wave theory. Note that the classical transition point at $\alpha = 0.4606$ appears as an instability point for the lower spin-wave branch.

analysis to the $(s_1, s_2) = (1, \frac{1}{2})$ system. According to the conformal field theory, the ground state energy $E_0(L)$ of a periodic system with length L is given by the following expression¹⁰

$$\frac{E_0}{L} = \varepsilon_0 - \frac{\pi v_s}{6L^2} \left[1 + \frac{3}{8}g^3 + \mathcal{O}(g^4) \right] + \frac{a_1}{L^4}.$$
 (4)

Here ε_0 is the ground state energy per rung in the thermodynamic limit, v_s is the spin-wave velocity, and g = g(L)is the effective coupling constant of the marginally irrelevant operator $-2\pi g \mathbf{J}_L \cdot \mathbf{J}_R$ at the length scale L. \mathbf{J}_L and \mathbf{J}_R are the conserved current operators for the left and right movers in the WZW theory. The L^{-4} contribution comes from irrelevant operators. The coupling g is defined by the renormalization-group (RG) equation^{13,14}

$$\frac{1}{g} + \frac{1}{2}\ln g = \ln \frac{L}{L_c},\tag{5}$$

where L_c is a non-universal effective length scale depending on the microscopic model. An iterative solution of (5) yields the following expansion for g

$$g = \frac{1}{\ln(L/L_c)} - \frac{\ln\ln(L/L_c)}{2\ln^2(L/L_c)} + \mathcal{O}\left(\frac{1}{\ln^3(L/L_c)}\right) \quad (6)$$

so that the marginally irrelevant operator introduces logarithmic corrections in Eq. (4).

The energy of the lowest triplet excitation $E_t(L)$ with momentum $k = \pi$ can be expressed in the form

$$\frac{E_t - E_0}{L} = \frac{2\pi v_s}{L^2} \left[\frac{1}{2} - \frac{g}{4} + b_1 g^2 + \mathcal{O}(g^3) \right] + \frac{b_2}{L^4} \,. \tag{7}$$

At moderate length scales (L=8,10,12, and 14), the coupling constants g(L) in (4) and (7) may have different values, so that instead of L_c we introduce the effective length scales L_0 and L_t for the ground state energy and the energy of triplet excitations.

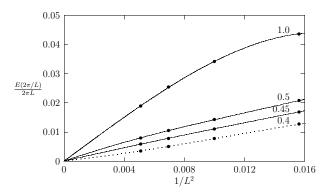


FIG. 4: Reduced energy gap between the lowest excited state at $\pi - 2\pi/L$ and the ground state. The interpolation of ED data is performed by the ansatz $E(2\pi/L)/2\pi L = \sum_{n=1}^{3} c_n L^{-2n}$. For $\alpha = 0.45, 0.5$, and 1 this yields, respectively, the spin-wave velocities $v_s = 1.19, 1, 78$, and 3.81. Note that the interpolation function for $\alpha = 0.4$ has a positive curvarute.

The parameter v_s in Eqs. (4) and (7) can be independently determined from the scaling of the reduced gap $E(2\pi/L)/2\pi L$, where $E(2\pi/L)$ is the energy gap between the lowest excited state with momentum $\pi - 2\pi/L$ and the ground state. Using the interpolation ansatz $E(2\pi/L)/2\pi L = \sum_{n=1}^{3} c_n L^{-2n}$, we find, in particular, the estimate $v_s \equiv c_1 = 3.81$ at $\alpha = 1$. This is close to the density matrix RG result 3.87 ± 0.02 for the antiferromagnetic $S = \frac{3}{2}$ Heisenberg chain.¹² In Fig. 4 we present the interpolation curves for different values of the frustration parameter α . Excluding the point $\alpha = 0.4$, our estimates for v_s can be well interpolated by the ansatz

$$v_s = v_1(\alpha - \alpha_{2c})^{\gamma} + v_2(\alpha - \alpha_{2c}) + \mathcal{O}\left[(\alpha - \alpha_{2c})^2\right] \quad (8)$$

up to $\alpha = 1$, provided that $\gamma \approx \frac{2}{3}$. The linear spin-wave theory gives the exponent $\gamma = \frac{1}{2}$. Note that the spinwave ansatz (8) assumes that the velocity v_s vanishes at the critical point α_{c2} . Of course, the above interpolation of ED data can not definitely confirm such an assumption, although the apparent change in the curvature of $E(2\pi/L)/2\pi L vs 1/L^2$ close to $\alpha = 0.4$ gives some indication in favor of $v_s(\alpha_{c2}) = 0.^{15}$

Having the parameter v_s for different α , now we can interpolate the ED data for $E_0(L)$ and $E_t(L)$ by using the scaling expressions (4) and (7). The fitting parameters

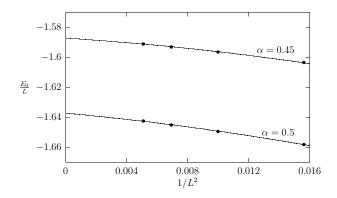


FIG. 5: Scaling of the ground state energy $E_0(L)/L$ at $\alpha = 0.45$ and 0.5. The interpolation of ED data is performed by Eqs. (4) and (5).

in (4) are ε_0 , a_1 and L_0 . Alternatively, in Eq. (7) the fitting parameters are b_1 , b_2 , and L_t . As an example, in Fig. 5 we present the interpolation curves $E_0(L)/L$ vs $1/L^2$ for frustration parameters $\alpha = 0.45$ and 0.5. Using the RG equation (5) for g(L), the best fit at $\alpha = 1$ is obtained for $\varepsilon_0 = -2.3290$, $L_0 = 0.94$ and $a_1 = -20.5$. This is in accord with the density matrix RG result $\varepsilon_0 =$ -2.32833.¹² The parameter $L_0 = 0.94$ corresponds to an effective coupling constant g(10) = 0.35. Performing the fits down to $\alpha = 0.4$, we observe that the characteristic length L_0 remains almost unchanged (excluding the point $\alpha = 0.4$ where formally $L_0 \rightarrow \infty$). An interpolation procedure using only the leading term in the logarithmic expansion (6) produces similar results, although with a slightly larger effective length L_0 (= 1.08).

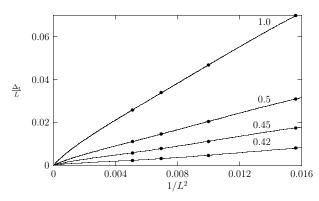


FIG. 6: Scaling of the triplet gap $\Delta_t/L = [E_t(L) - E_0(L)]/L$ for the frustration parameters $\alpha = 0.42, 0.45, 0.5,$ and 1. The fit of ED data is performed with the scaling formula (7) and by using the logarithmic expansion (6) up to second order in $1/\ln(L/L_t)$.

The $\mathcal{O}(g)$ correction to the scaling dimension in (7) makes the fit of our ED data more intricate. Moreover, we have found that for $L \leq 14$ the lowest singlet excited

states $E_s(L)$ may belong to different conformal towers. That is why, instead of utilizing the combination of $E_t(L)$ and $E_s(L)$ which eliminates the $\mathcal{O}(g)$ correction,¹⁶ we have performed the interpolation directly with Eq. (7) by using the logarithmic expansion (6) up to second order in $1/\ln(L/L_t)$. The results presented in Fig. 6 and Table

TABLE I: Values of the coefficients in (4) and (7) giving the best fit to the ED data. The values of v_s correspond to the ansatz (8) with $\gamma = \frac{2}{3}$ giving the best fit to the estimates from Fig. 4. $L_0 = 0.94$ for all values of α presented in the Table.

α	v_s	ε_0	a_1	L_t	b_1	b_2
0.42	0.71	-1.5608	-26.8	2.20	-2.2	318
0.45	1.21	-1.5873	-26.0	2.20	-1.8	449
0.50	1.77	-1.6373	-25.5	2.12	-1.5	495
1.00	3.87	-2.3290	-20.5	2.06	-1.4	942

I imply that the effective coupling at a given length scale g(L) exhibits only a small increase¹⁷ when approaching the critical point α_{c2} , in agreement with the interpolation result for $E_0(L)$. On the other hand, as $\alpha \to \alpha_{c2}$ one indicates a monotonous growth of the $\mathcal{O}(g^2)$ contribution to the scaling dimension. The scaling behavior of $E_0(L)$ and $E_t(L)$ for $\alpha > 1$ qualitatively reveals the same properties.

IV. CONCLUSIONS

In conclusion, we have examined the impact of magnetic frustration on the ground-state phase diagram of two coupled mixed-spin $(s_1, s_2) = (1, \frac{1}{2})$ ferrimagnetic Heisenberg chains. The analysis of ED data implies an interesting phase diagram containing the ferrimagnetic phase and a singlet paramagnetic phase exhibiting the characteristics of the critical spin-liquid phase in halfinteger-spin antiferromagnetic Heisenberg chains. Both phases are separated by a tiny but finite region occupied by a critical partially-polarized ferromagnetic phase. It is natural to expect similar phase diagrams for the whole class of frustrated (s_1, s_2) two-leg ladders with half-integer rung spins.

Acknowledgments

A part of the numerical calculations were performed with the *Spinpack* program package created by J. Schulenburg. This work was supported by the Deutsche Forschungsgemeinschaft (Project No. 436BUL/17/5/03).

1784 Sofia, Bulgaria

^{*} Permanent address: Institute of Solid State Physics, Bulgarian Academy of Sciences, Tsarigradsko chaussee 72,

- ¹ O. Kahn, Y. Pei and Y. Journaux: Molecular Inorganic Magnetic Materials. In: *Inorganic Materials*, ed by D.W. Bruce, D. O'Hare (John Wiley & Sons, New York 1992).
- ² M. Hagiwara, K. Minami, Y. Narumi, K. Tatani, and K. Kindo, J. Phys. Soc. Jpn. **67**, 2209 (1998); *ibid.* **68**, 2214 (1999); N. Fujiwara and M. Hagiwara, Sol. State Commun. **113**, 443 (2000).
- ³ D. Sénéchal, Phys. Rev. B **52**, 15319 (1995); A.K. Kolezhuk and H.-J. Mikeska, Eur. Phys. J. B **5**, 543 (1998);
 A. Koga, S. Kumada, N. Kawakami, and T. Fukui, J. Phys. Soc. Jpn. **67**, 622 (1998); A. Satou and Y. Nakamura, *ibid.* **68**, 4014 (1999); A. Langari and M.A. Martin-Delgado, Phys. Rev. B **63**, 054432 (2001); A.E. Trumper and C. Gazza, *ibid.* **64**, 134408 (2001); J. Lou, Ch. Chen, and Sh. Qin, *ibid.* **64**, 144403 (2001); *ibid.* **67**, 064419 (2003); O. Rojas and F.C. Alcaraz, *ibid.* **67**, 174401 (2003).
- ⁴ N.B. Ivanov, J. Richter, and D.J.J. Farnell, Phys. Rev. B 66, 014421 (2002).
- ⁵ S. Sachdev and T. Senthil, Ann. Phys. (N.Y.) **251**, 76 (1996).
- ⁶ N.B. Ivanov and J. Richter, Phys. Rev. B **63**, 1444296 (2001).
- ⁷ B.I. Halperin and P.C. Hohenberg, Phys. Rev. **188**, 898 (1969).

- ⁸ For brevity, we do not present the ED data revealing the anisotropy in the spin-spin correlations in both magnetic phases.
- ⁹ See, e.g., L. Bartosch, M. Kollar, and P. Kopietz, Phys. Rev. B 67, 092403 (2003), and references therein.
- ¹⁰ I. Affleck, D. Gepner, H.J. Schultz, and T. Ziman, J. Phys. A: Math. Gen, **22**, 511 (1989).
- ¹¹ Note that the *n*-th unit cell of the model (1) contains only the rung spins \mathbf{s}_{1n} and \mathbf{s}_{2n} so that for $(s_1, s_2) = (1, \frac{1}{2})$ we can apply the generalized LSM theorem: see, Affleck and E. Lieb, Lett. Math. Phys. **12**, 57 (1986).
- ¹² K. Hallberg, X.Q.G. Wang, P. Horsch, and A. Moreo, Phys. Rev. Lett. **76**, 4955 (1996).
- ¹³ S. Lukyanov, Nucl. Phys. B **522**, 533 (1998).
- ¹⁴ J. Solyom, Adv. Phys. **28**, 201 (1979).
- ¹⁵ The assumption $v_s(\alpha_{c2}) = 0$ has also been considered as a general criterion for ferromagnetic instabilities in the critical paramagnetic phase: see, D.C. Cabra and J.E. Drut, J. Phys.: Condens. Matter **15**, 1445 (2003), and references therein.
- ¹⁶ T. Ziman and H.J. Schulz, Phys. Rev. Lett. **59**, 140 (1987).
- ¹⁷ Respectively, the effective coupling constant g(L) increases from g(10) = 0.54 at $\alpha = 1$ up to g(10) = 0.57 at $\alpha = 0.42$.