# N um erical C ontractor R enorm alization M ethod for Q uantum Spin M odels

Sylvain Capponi, Andreas Lauchli, and Matthieu Mambrini Laboratoire de Physique Theorique, CNRS UMR 5152, Universite Paul Sabatier, F-31062 Toulouse, France (Dated: March 22, 2024)

We dem onstrate the utility of the num erical Contractor Renorm alization (CORE) method for quantum spin system s by studying one and two dimensionalm odel cases. Our approach consists of two steps: (i) building an e ective H am iltonian with longer ranged interactions up to a certain cut-o using the CORE algorithm and (ii) solving this new model numerically on nite clusters by exact diagonalization and performing nite-size extrapolations to obtain results in the therm odynamic lim it. This approach, giving complementary information to analytical treatments of the CORE Ham iltonian, can be used as a sem i-quantitative num erical method. For ladder type geom etries, we explicitely check the accuracy of the e ective models by increasing the range of the e ective interactions until reaching convergence. Our results in the perturbative regime and also away from it are in good agreement with previously established results. In two dimensions we consider the plaquette lattice and the kagom e lattice as non-trivial test cases for the num erical CORE m ethod. As it becomes more dicult to extend the range of the elective interactions in two dimensions, we propose diagnostic tools (such as the density matrix of the local building block) to ascertain the validity of the basis truncation. On the plaquette lattice we have an excellent description of the system in both the disordered and the ordered phases, thereby showing that the CORE method is able to resolve quantum phase transitions. On the kagome lattice we nd that the previously proposed twofold degenerate S = 1=2 basis can account for a large num ber of phenom ena of the spin 1=2 kagom e system . For spin 3=2 how ever this basis does not seem to be su cient anym ore. In general we are able to simulate system sizes which correspond to an 8 8 lattice for the plaquette lattice or a 48-site kagom e lattice, which are beyond the possibilities of a standard exact diagonalization approach.

PACS num bers: 75.10 Jm , 75.40 M g, 75.40 C x

Low -dimensional quantum magnets are at the heart of current interest in strongly correlated electron systems. These systems are driven by strong correlations and large quantum uctuations - especially when frustration comes into play - and can exhibit various unconventional phases and quantum phase transitions.

O ne of the major di culties in trying to understand these systems is that strong correlations offen generate highly non trivial low-energy physics. Not only the groundstate of such models is generally not known but also the low-energy degrees of freedom can not be identi ed easily. Moreover, among the techniques available to investigate these systems, not many have the required level of generality to provide a system atic way to derive low-energy e ective H am iltonians.

Recently the Contractor Renormalization (CORE) method has been introduced by Morningstar and Weinstein<sup>1</sup>. The key idea of the approach is to derive an elective Hamiltonian acting on a truncated local basis set, so as to exactly reproduce the low energy spectrum. In principle the method is exact in the low energy subspace, but only at the expense of having a priori long range interactions. The method becomes most useful when one can signi cantly truncate a local basis set and still restrict oneself to short range elective interactions. This however depends on the system under consideration and has to be checked system atically. Since its inception the CORE method has been mostly used as an analytical method to study strongly correlated system  $s^{2,3,4}$ . Some rst steps in using the CORE approach and related ideas in a num erical fram ework have also been undertaken<sup>5,6,7,8</sup>.

The purpose of the present paper is to explore the num erical CORE m ethod as a complementary approach to more analytical CORE procedures, and to system – atically discuss its perform ance in a variety of low dim ensional quantum m agnets, both frustrated and unfrustrated. The approach consists basically of num erical exact diagonalizations of the elective H am iltonians. In this way a large number of interesting quantities are accessible, which otherwise would be hard to obtain. Furtherm ore we discuss som elective and tools useful to estim ate the quality of the CORE approach.

The outline of the paper is as follows: In the rst section we will review the CORE algorithm in general and discuss some particularities in a numerical CORE approach, both at the level of the calculation of the elective H am iltonians and the subsequent simulations.

In section II we move to the rst applications on onedimensional (1D) systems: the well known two-leg spin ladder and the 3-leg spin ladder with periodic boundary conditions in the transverse direction (3-leg tonus). Both systems exhibit generically a nite spin gap and a nite magnetic correlation length. We will show that the numerical CORE method is able to get rather accurate estimates of the groundstate energy and the spin gap by successively increasing the range of the elective interactions.

In section III we discuss two-dimensional (2D) system s. As in 2D a long ranged cluster expansion of the interactions is di cult to achieve on sm all clusters, we will discuss som e techniques to analyze the quality of the basis truncation. W e illustrate these issues on two model system s, the plaquette lattice and the kagom e lattice. The plaquette lattice is of particular interest as it exhibits a quantum phase transition from a disordered plaquette state to a long range ordered Neel antiferrom agnet, which cannot be reached by a perturbative approach. We show that a range-two e ective model captures many aspects of the physics over the whole range of param eters. The kagom e lattice on the other hand is a highly frustrated lattice built of corner-sharing triangles. For spin 1=2 it has been studied both num erically and analytically and it is one best-known candidate systems for a spin liquid groundstate. A very peculiar property is the exponentially large number of low energy singlets in the magnetic gap. We show that already a basic range two CORE approach is able to devise an elective model which exhibits the same exotic low-energy physics. For higher half-integer spin, i.e. S = 3=2, this simple e ective H am iltonian breaks down; we analyze how to detect this, and discuss som e ways to improve the results.

In the last section we conclude and give some perspectives. Finally three appendices are devoted to (i) the density matrix of local building block, (ii) the calculation of observables by energy considerations and (iii) som e general remarks on e ective H am iltonians coupling antiferrom agnetic half-integer spin triangles.

#### I. CORE ALGORITHM

The Contractor Renorm alization (CORE) method has been proposed by Morningstar and Weinstein in the context of general Ham iltonian lattice models<sup>1</sup>. Later Weinstein applied this method with success to various spin chain models<sup>2</sup>. For a review of the method we refer the reader to these original papers<sup>1,2</sup> and also to a pedagogical article by Altman and Auerbach<sup>3</sup> which includes many details. Here, we sum marize the basic steps before discussing some technical aspects which are relevant in our num erical approach.

CORE Algorithm :

Choose a sm all cluster (e.g. rung, plaquette, triangle, etc) and diagonalize it. Keep M suitably chosen low-energy states.

D iagonalize the full H am iltonian H on a connected graph consisting of N  $_{\rm c}$  clusters and obtain its low – energy states jni with energies " $_{\rm n}$ .

The eigenstates jni are projected on the tensor product space of the states kept and G ram -Schm idt orthonormalized in order to get a basis j  $_n$  i of dimension M  $^{N_c}$ . As it may happen that some of the eigenstates have zero or very small projection, or

vanish after the orthogonalization it m ight be necessary to obtain m ore than just M  $^{\rm N}\,{}^{\rm c}$  exact eigenstates.

Next, the e ective Ham iltonian for this graph is built as

$$h_{N_{c}} = \prod_{n=1}^{M_{X}^{N_{c}}} "_{n} j_{n} ih_{n} j; \qquad (1)$$

The connected range N interactions  $h_{\rm N\ c}^{\rm conn}$  are determ ined by substracting the contributions of all connected subclusters.

F inally, the e ective H am iltonian is given by a cluster expansion as

$$H^{CORE} = \begin{array}{c} X & X & X \\ h_{i} + & h_{ij} + & h_{ijk} + \\ & & & \\ i & & & \\ & & & \\ & & & \\ & & & \\ & & & \\ \end{array}$$
(2)

This e ective H am iltonian exactly reproduces the low – energy physics provided the expansion goes to in nity. However, if the interactions are short-range in the starting H am iltonian, we can expect that these operators will become smaller and smaller, at least in certain situations. In the following, we will truncate at range r and verify the convergence in several cases. This convergence naturally depends on the number M of low -lying states that are kept on a basic block. In order to describe quantitatively how \good" these states are, we introduce the density m atrix in section III.

W hen the number of blocks increases, a full diagonalization is not always easy and one is tempted to use a Lanczos algorithm in order to compute the low-lying eigenstates. In that case, one has to be very careful to resolve the correct degeneracies, which is known to be a di cult task in the Lanczos fram ework. In practice such degeneracies arise when the cluster to be diagonalized is highly symmetric. If the degeneracies are ignored, offen a wrong e ective H am iltonian with broken SU (2) symmetry is obtained. As a consequence we recommend to use specialized LAPACK routines whenever possible.

In the present work we investigate mainly SU (2) invariant H eisenberg m odels described by the usual H am iltonian

$$H = \int_{\text{hiji}}^{X} J_{ij} S_{i} S_{j}$$
(3)

where the exchange constants  $J_{ij}$  will be limited to shortrange distances in the following. As a consequence of the SU (2) symmetry, the total spin of all states is a good quantum number. This also has some e ects when calculating the e ective H am iltonian. It is possible to have situations where a low energy state has a non-zero overlap with the tensor product basis, but gets eliminated by the orthogonalization procedure because one has already exhausted all the states in one particular total spin sector by projecting states with low er energy.



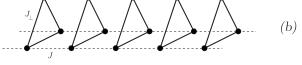


FIG.1: (a) 2-leg ladder. Basic block is a 2 2 plaquette. (b) 3-leg tonus with rung coupling  $J_2$  and inter-rung coupling  $J_k$ .

Once an e ective H am iltonian has been obtained, it is stilla form idable task to determ ine its properties. W ithin the CORE method di erent routes have been taken in the past. In their pioneering papers M omingstar and W einstein have chosen to iteratively apply the CORE m ethod on the preceding e ective Ham iltonian in order to ow to a xed point and then to analyze the xed point. A di erent approach has been taken in Refs. [3,4]: There the e ective H am iltonian after one or two iterations has been analyzed with mean-eld like methods and interesting results have been obtained. Yet another approach and the one we will pursue in this paper - consists of a single CORE step to obtain the e ective Ham iltonian, followed by a num erical simulation thereof. This approach has been explored in a few previous studies<sup>5,6,7</sup>. The num erical technique we employ is the Exact D iagonalization (ED) method based on the Lanczos algorithm. This technique has easily access to many observables and pro ts from the symmetries and conservation laws in the problem, i.e. totalm om entum and the total  $S^z$  com ponent. U sing a parallelized program we can treat matrix problem sofdim ensions up to 50 m illions, how ever the m atrices contain signi cantly m ore m atrix elem ents than the ones of the m icroscopic H am iltonian we start with.

## II. LADDER GEOMETRIES

In this section, we describe results obtained on ladder system s with 2 and 3 legs respectively.

W ewant to build an e ectivem odel that is valid from a perturbative regim eto the isotropic case  $J_{ij} = J = 1.W$  e have chosen periodic boundary conditions (PBC) along the chains in order to improve the convergence to the therm odynam ic lim it.

# A. Two-leg Heisenberg ladder

The 2-leg H eisenberg ladder has been intensively studied and is known to exhibit a spin gap for all couplings  $^{9,10}$ .

In order to apply our algorithm, we select a 2 2 pla-

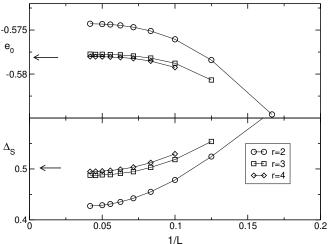


FIG. 2: G round-state energy per site and spin gap of a 2 L Heisenberg ladder using CORE m ethod with various range r using PBC. For comparison, we plot the best known extrapolations<sup>10</sup> with arrows.

quette as the basic unit (see Fig. 1 (a)). The truncated subspace is form ed by the singlet ground-state (GS) and the lowest triplet state.

U sing the same CORE approach, Piekarewicz and Shepard have shown that quantitative results can be obtained within this restricted subspace<sup>5</sup>. Moreover, dynamical quantities can also be computed in this framework<sup>6</sup>.

Since we are dealing with a simple system, we can compute the e ective models including rather long-range interactions (typically, to obtain range-4 interactions, we need to compute the low-lying states on a 2 8 lattice with Open Boundary Conditions which is feasible, although it requires a large numerical e ort). It is desirable to compute long-range e ective interactions since we wish to check how the truncation a ect the physical results and how the convergence is reached.

In a second step, for each of these e ective models, we perform a standard Exact Diagonalization (ED) using the Lanczos algorithm on nite clusters up to N<sub>c</sub> = 12 clusters (N = 48 sites for the original model). The GS energy and the spin gap are shown in Fig. 2. The use of PBC allows to reduce considerably nite-size e ects since we have an exponential convergence as a function of inverse length. CORE results are in perfect agreem ent with known results and the successive approximations converge uniform ly to the exact results. For instance, the relative errors of range-4 results are 10<sup>4</sup> for the GS energy and 10<sup>2</sup> for the spin gap. This fast convergence is probably due to the rather short correlation length in an isotropic ladder (typically 3 to 4 lattice spacings<sup>11</sup>).

As a second example of ladder geom etry, we have studied a 3-leg H eisenberg ladder with PBC along the rungs. This property causes geom etric frustration which leads to a nite spin-gap and nite dimerization for all interchain coupling  $J_2^{12,13}$ , contrary to the open boundary condition case along the rungs, which is in the universality class of the H eisenberg chain.

Perturbation theory : The simple perturbation theory is valid when the coupling along the rung  $(J_{\rm 2})$  is much larger than between adjacent rungs  $(J_{\rm k})$ . In the following, we x  $J_{\rm 2}$  = 1 as the energy unit and denote =  $J_{\rm k}{=}J_{\rm 2}$ .

0 n a single rung, the low -energy states are the follow - ing degenerate states, de ned as

$$J^{"}Li = \frac{1}{\frac{p}{3}} (J^{""} \# i + ! J^{"} \# "i + !^{2} J^{"} ""i); \quad (4)$$

where  $! = \exp(i2 = 3)$ . The indices L and R represent the momentum of the 3-site ring  $k_y = 2 = 3$  and 2 = 3respectively. They de netwo chiral states which can be viewed as pseudo-spin states with operators ~ on each rung de ned by

<sup>+</sup> j Ri= 0 <sup>+</sup> j Li= j Ri  
j Ri= j Li j Li= 0  
j Ri=
$$\frac{1}{2}$$
 j Ri<sup>z</sup> j Li= $\frac{1}{2}$  j Li

These states have in addition a physical spin 1/2 described by  $\sim$  .

Applying the usual perturbation theory for the interrung coupling, one  $nds^{12,14}$ 

$$H_{pert} = \frac{N}{4} + \frac{X}{3} \sum_{ij}^{N} (1 + 4(i_{j} + i_{j}))$$
(5)

where N is the total num ber of sites.

Z

This e ective Hamiltonian has been studied with DMRG and ED techniques and it exhibits a nite spin gap  $_{\rm S}$  = 0.28 J<sub>k</sub> and a dimerization of the ground state<sup>12,13</sup>.

Here we want to use the CORE method to extend the perturbative Ham iltonian with an elective Ham iltonian in the same basis for any coupling.

CORE approach : As a basic unit, we choose a single 3site rung. The subspace consists of the same low energy states as for the perturbative result (Eq. (4)) which are 4-fold degenerate (2 degenerate S = 1=2 states). We can apply our procedure to compute the elective interactions at various ranges, in order to be able to test the convergence of the m ethod.

First, we write down the range-2 contribution under the most general form which preserves both SU (2) (spin) symmetry and simultaneous translation or re ection along all the rungs :

$$H_{r=2} = N a_{0} + \sum_{\substack{i=1 \\ i \neq i}}^{X} (b_{0} \ i \ j + c_{0} (i \ j + i \ j + i \ j)) + \sum_{\substack{i \neq i \neq i}}^{X} (a_{1} + b_{1} \ i \ j + c_{1} (i \ j + i \ j + i \ j ))$$
(6)

In the perturbative regime given in (5), the only non-vanishing coe cients are given by :  $a_0 = 1=4$ ,  $a_1 = 3$  and  $c_1 = 4 = 3$ .

The parameters of the elective H am iltonian can be obtained and their dependence as a function of the interrung coupling is shown in Fig. 3. We immediately see some deviations from the perturbative result since coe cients in panel (i) and (ii) are non-zero and become a as important as the other terms in the isotropic limit. Surprisingly, we observe that  $c_1$  follows its perturbative expression on the whole range of couplings whereas  $a_1$ deviates strongly as one goes to the isotropic case but does not change sign.

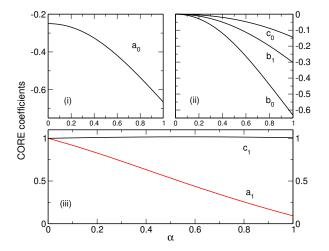


FIG.3: CORE coe cients (see Eq.6) for two coupled triangles as a function of the inter-rung coupling  $= J_k = J_2$ . The parameters were computed using range-2 CORE. The coe – cients in panel (iii) have been divided by their values in the perturbative lim it. They therefore all start at 1.

In order to study how the physical properties evolve as a function of  $J_k=J_2$ , we have computed the GS energy and the spin gap both for a small-coupling case and in the isotropic limit, up to range 5 in the elective interactions.

Sm all interrung coupling : W e have chosen  $J_k{=}J_?=0.25\,w\,hich$  corresponds to a case where perturbation theory should still apply. U sing ED , we can solve the e ective m odels on nite lattices and on F ig. 4, we plot the scaling of the GS energy and of the spin gap as a function of the system length L . Even for this rather sm all value of  $J_k{=}J_?$ , our e ective H am iltonian can be considered as

an improvement over the storder perturbation theory. Moreover, we observe a fast convergence with the range of interactions and already the range-3 approximation is almost indistinguishable from ED results.

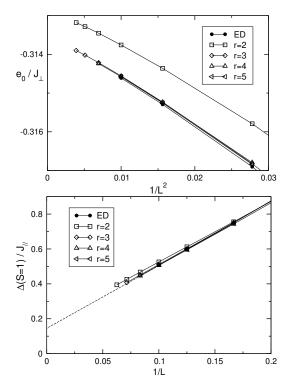


FIG.4:GS energy per site and spin gap for a 3 L H eisenberg torus with  $J_k=J_2 = 0.25$ . Results are obtained using the CORE method at various range r.

The estimated gap is  $0.16 J_k$  and correspond to a lower bound since ultimately the gap should converge exponentially to its therm odynamic value. Our value is consistent with the DM RG one<sup>12</sup> ( $0.2 J_k$ ), and is already reduced compared to the strong coupling result<sup>12</sup> ( $_{\rm S}$  =  $0.28 J_k$ ).

Isotropic case : W e apply the same procedure in the isotropic lim it. As expected, the convergence with the range of interactions is much slower than in the perturbative regime. We show on Fig. 5 that indeed the ground state energy converges slow ly and oscillates around the correct value. These oscillations come from the fact that, in order to com pute ranger interactions, one has to study alternatively clusters with an even or odd number of sites. Since this system has a tendency to form dimers on nearest-neighbour bonds, it is better to com pute clusters with an even number of sites.

For the spin gap, we nd accurate results even with limited range interactions. In particular, we nd that frustration induces a nite spin gap ' 0:11  $J_k$  in that system . As in the previous case, this is a lower bound which is in perfect agreement with DM RG study^{12}.

M oreover, we nd that the singlet gap vanishes in the therm odynam ic lim it as  $1=L^2$  (data not show n). This singlet state at momentum along the chains corresponds to the state built in the generalized Lieb-Schultz-M attis

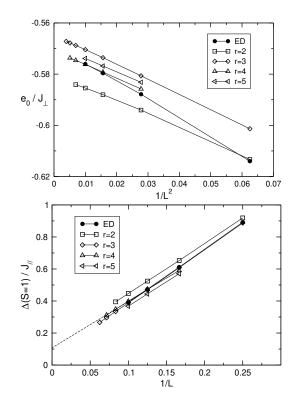


FIG.5: Same as Fig.4 for the isotropic case  $J_k = J_2 = 1$ .

argum  $ent^{15}$ . Here, the physical picture is a two-fold degenerate GS due to the appearance of spontaneous dim erization.

Spinon dispersion relation for the spin tube : One of the advantages of this method is to be able to get information on some quantum numbers (number of particles, magnetization, momentum :::) For example, the elective Hamiltonian  $H_e$  still commutes with translations along the legs, with the total  $S_z^{tot}$  and  $_z$  so that we can work in a given momentum sector  $(k_x; k_y)$  with a xed magnetization  $S_z^{tot}$ . By computing the energy in each sector, we can compute the dispersion relation.

In order to try to identify if the fundam entalexcitation is a spinon, we compute the energy di erence between the lowest S = 1=2 state when the length is odd (L = 2p + 1) and the extrapolated GS energy obtained from the data on system swith even length 2p and 2p+2. The data are taken from CORE with range-4 approximation. On Fig. 6, we plot this dispersion as a function of the longitudinalm om entum, relative to the GS with L = 2p.

We observe a dispersion compatible with a spinonlike dispersion, which is massive with a gap at =2 ' 0.05'  $_{\rm S}$ =2. This result is consistent with a picture in which the triplet excitation  $_{\rm S}$  is made of two elementary spinons. With our precision, it seems that the spinons are not bound but we cannot exclude a sm all binding energy.

W e have on overall agreem ent with results obtained in the strong interchain coupling regim  $e^{13}\,.$ 

Therefore, with CORE method, we have both the ad-

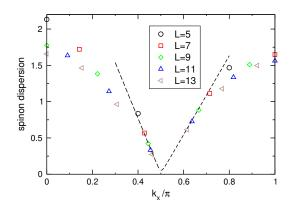


FIG. 6: Spinon dispersion relation (see text) as a function of longitudinal momentum (in units of ). We only plot the lowest branch corresponding to  $k_y = 2$  =3. The odd lengths run from 5 to 13. The lines are guide to the eyes for an extrapolation on both sides of =2.

vantage of working in the reduced subspace and not being lim ited to the perturbative regime. Am azingly, we have observed that for a very sm alle ort (solving a sm all cluster), the e ective H am iltonian gives much better results (often less than 1% on GS energies) than perturbation theory. It also gives an easier fram ework to system atically im prove the accuracy by including longer range interactions.

For these m odels, the good convergence of CORE results m ay be due to the fact that the GS in the isotropic lim it is adiabatically connected to the perturbative one. In the following part we will therefore study 2D m odels where a quantum phase transition occurs as one goes from the perturbative to the isotropic regime.

#### III. TW O D IM ENSIONAL SP IN MODELS

In this section we would like to discuss the application of the num erical CORE method to two dimensional quantum spin systems. We will present spectra and observables and also discuss a novel diagnostic tool - the density matrix of local objects - in order to justify the truncation of the local state set.

O nem a jor problem in two dimension is the more elaborate cluster expansion appearing in the CORE procedure. Especially our approach based on numerical diagonalization of the resulting CORE H am iltonian faces problems once the CORE interaction clusters wrap around the boundary of the nite size clusters. We therefore try to keep the range of the interactions m inim al, but we still dem and a reasonable description of low energy properties of the system . We will therefore discuss som e ways to detect under what circum stances the low-range approximations fail and why.

As a rst example we discuss the plaquette lattice Fig. 7 (a)], which exhibits a quantum phase transition from a gapped plaquette-singlet state with only

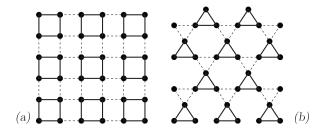


FIG. 7: (a) The plaquette lattice. Full lines denote the plaquette bonds J, dashed lines denote the inter-plaquette coupling  $J^0$ . (b) The trim erized kagom e lattice. Full lines denote the up-triangle J bonds, dashed lines denote the dow n-triangle coupling  $J^0$ . The standard kagom e lattice is recovered for  $J^0=J=1$ .

short ranged order to a long range ordered antiferrom agnetic state as a function of the interplaquette coupling<sup>16,17,18,19</sup>. We will show that the CORE m ethod works particularly well for this model by presenting results for the excitation spectra and the order parameter. It is also a nice example of an application where the CORE m ethod is able to correctly describe a quantum phase transition, thus going beyond an augmented perturbation schem e.

The second test case is the highly fustrated kagom e lattice [Fig. 7 (b)] with non-integer spin, which has been intensively studied for S = 1=2 during the last few years<sup>20,21,22,23,24</sup>. Its properties are still not entirely understood, but some of the features are well accepted by now : There is no simple localorder parameter detectable, neither spin order nor valence bond crystal order. There is probably a sm all spin gap present and most strikingly an exponentially growing number of low energy singlets emerges below the spin gap. W e will discuss a convenient CORE basis truncation which has emerged from a perturbative point of view<sup>23,25,26</sup> and consider an extension of this basis for higher non-integer spin.

# A. P laquette lattice

The CORE approach starts by choosing a suitable decomposition of the lattice and a subsequent local basis truncation. In the plaquette lattice the natural decom – position is directly given by the uncoupled plaquettes. Among the 16 states of an isolated plaquette we retain the lowest singlet [K = (0;0)] and the lowest triplet [K = (; )]. The standard argument for keeping these states relies on the fact that they are the lowest energy states in the spectrum of an isolated plaquette.

As discussed in appendix A, the density matrix of a plaquette in the fully interacting system gives clear indications whether the basis is suitably chosen. In Fig. 8 we show the evolution of the density matrix weights of the lowest singlet and triplet as a function of the interplaquette coupling. Even though the individual weights change signi cantly, the sum of both contributions re-

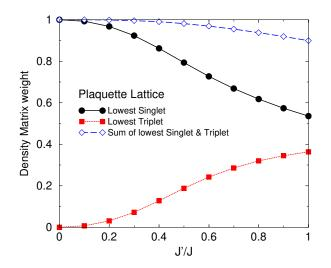


FIG.8: Density matrix weights of the two most important states on a strong (J-bonds) plaquette as a function of  $J^0=J$ . These results were obtained by ED with the original H am iltonian on a 4 d cluster.

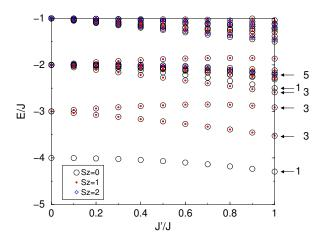


FIG. 9: Low energy spectrum of two coupled plaquettes. The states targeted by the CORE algorithm are indicated by arrows together with their SU (2) degeneracy.

mains above 90% for all  $J^0=J$  1. We therefore consider this a suitable choice for a successful CORE application.

A next control step consists in calculating the spectrum of two coupled plaquettes, and one monitors which states are targeted by the CORE algorithm. We show this spectrum in Fig. 9 along with the targeted states. We realize that the 16 states of our tensor product basis cover alm ost all the low energy levels of the coupled system. There are only two triplets just below the S = 2 multiplet which are missed.

In a rst application we calculate the spin gap for di erent system sizes and couplings  $J^0=J$ . The results shown in Fig. 10 indicate a reduction of the spin gap for increasing  $J^0=J$ . We used a simple nite size extrapolation in 1=N in order to assess the closing of the gap. The

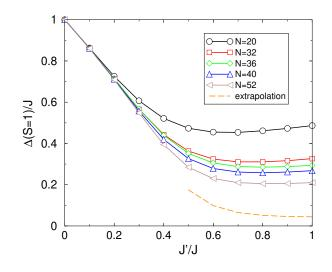


FIG.10: Triplet G ap for e ective system sizes between 20 and 52 sites, as a function of the interplaquette coupling  $J^0=J$ . For  $J^0=J$  0.5 a simple extrapolation in 1=N is also displayed. These results compare very well with ED results on the original model [19].

extrapolation levels o to a small value for  $J^0=J=0.6$ . The appearance of a small gap in this known gapless region is a feature already present in ED calculation of the originalm odel<sup>19</sup>, and therefore not an artefact of our m ethod. It is rather obvious that the triplet gap is not a very accurate tool to detect the quantum phase transition w ithin our num erical approach. We will see later that order parameter susceptibilities are much more accurate.

It is well known that the square lattice  $(J^0=J = 1)$  is Neel ordered. One possibility to detect this order in ED is to calculate the so-called tower of excitation, i.e. the complete spectrum as a function of S (S + 1), S being the total spin of an energy level. In the case of standard collinear Neel order a prom inent feature is an alignm ent of the lowest level for each S on a straight line, form ing a so called \Q uasi-D egenerate Joint States" (Q D JS) ensemble<sup>27</sup>, which is clearly separated from the rest of the spectrum on a nite size sample. We have calculated the tower of states within the CORE approach (Fig. 11). Due to the truncated Hilbert space we cannot expect to recover the entire spectrum. Surprisingly however the CORE tower of states successfully reproduces the general features observed in ED calculations of the same  $m \text{ odel}^{28}$ : (a) a set of QDJS with the correct degeneracy and quantum num bers (in the folded Brillouin zone); (b) a reduced number of magnon states at intermediate energies, both set of states rather well separated from the high energy part of the spectrum . W hile the QDJS seem not to be a ected by the CORE decimation procedure, clearly some the magnon modes get eliminated by the basis truncation.

In order to locate the quantum phase transition from the param agnetic, gapped regime to the Neel ordered

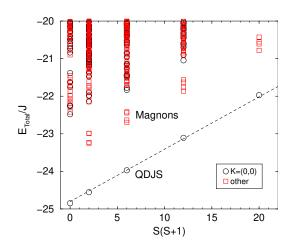


FIG.11: Tower of states obtained with a range-2 CORE Ham iltonian on an elective N = 36 square lattice (9-site CORE cluster) in dilement reduced momentum sectors. The tower of states is clearly separated from the decimated m agnons and the rest of the spectrum.

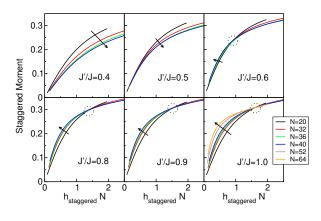


FIG.12: Staggered moment per site as a function of the rescaled applied staggered eld for the plaquette lattice and di erent values of  $J^0=J$ . C incles denote the approxim ate crossing point of curves for di erent system sizes. We take the existence of this crossing as a phenom enological indication for the presence of N eel LRO. In this way the phase transition is detected between  $0.5 < J_c^0=J < 0.6$ , consistent with previous estimates. The arrows indicate curves for increasing system sizes.

phase, a simple way to determ ine the onset of long range order is desireable. We chose to directly couple the order param eter to the H am iltonian and to calculate generalized susceptibilities by deriving the energy with respect to the external coupling. This procedure is detailed in appendix B. Its simplicity relies on the fact that only eigenvalue runs are necessary. Sim ilar approaches have been used so far in ED and QMC calculations<sup>29,30</sup>.

O ur results in Fig. 12 show the evolution of the staggered m om ent per site in a rescaled external staggered eld for di erent inter-plaquette couplings  $J^0$  and different system sizes (up to 8 8 lattices). We note the appearance of an approxim ate crossing of the curves for di erent system sizes, once Neel LRO sets in. This approximate crossing relies on the fact that the slope of m<sub>L</sub> (hN) diverges with increasing N in the ordered phase in our case<sup>30</sup>. We then consider this crossing feature as an indication of the phase transition and obtain a value of the critical point  $J_c=J=0.55$  0.05. This estimate is in good agreement with previous studies using various m ethods<sup>17,18,19</sup>. We have checked the present approach by performing the same steps on the two leg ladder discussed in section IIA and there was no long range m agnetic order present, as expected.

#### B. kagom e system s with half-integer spins

In the past 10 years many e orts have been devoted to understand the low energy physics of the kagom e antiferrom agnet (KAF) for spins  $1=2^{20,21,22,23,24}$ . At the theoretical level, the main motivation comes from the fact that this model is the only known example of a twodim ensional H eisenberg spin liquid. E ven though m any questions remain open, some very exciting low-energy properties of this system have emerged. Let us sum marize them brie y: (i) the GS is a singlet (S = 0) and has no magnetic order. Moreover no kind of more exotic ordering (dim er-dim er, chiral order, etc.) have been detected using unbiased methods; (ii) the rst magnetic excitation is a triplet (S = 1) separated from the GS by a rather sm all gap of order J=20; (iii) m ore surprisingly the spectrum appears as a continuum of states in all spin sectors. In particular the spin gap is lled with an exponential num ber of singlet excitations: N singlets 1:15 ; (iv) the singlet sector of the KAF can be very well reproduced by a short-range resonating valence bond approach involving only nearest-neighbor dim ers.

From this point of view, the spin 1=2 KAF with its highly unconventional low energy physics appears to be a very sharp test of the CORE method. The case of higher half-integer spins S = 3=2;5=2::: KAF is also of particular interest, since it is covered by approximative experimental realizations<sup>31</sup>. Even if some properties of these experimental systems are reminiscent of the spin 1=2 KAF theoretical support is still lacking for higher spins due to the increased complexity of these models.

In this section we discuss in detail the range-twoCORE H am iltonians for spin 1/2 and 3/2 KAF considered as a set of elementary up-triangles with couplings J, coupled by down-triangles with couplings  $J^0$  [see Fig. 7 (b)]. The coupling ratio will be denoted by  $= J^0=J$ . Before going any further into the derivation of the CORE elective H am iltonian let us start with the conventional degenerate perturbation theory results. Note that in the perturbative regime these two approaches yield the same elective H am iltonian.

As described in Appendix C, the most general twotriangle e ective H am iltonian involving only the two spin 1/2 degrees of freedom on each triangle can be written in the following form :

$$H = N a_{0} () + \begin{pmatrix} X \\ b_{0} () \sim_{i} \boldsymbol{e}_{ij} \sim_{j} \boldsymbol{e}_{ij} \end{pmatrix}$$
(7)  
$$+ a_{1} () \sim_{i} \sim_{j} + b_{1} () \sim_{i} \sim_{j} (\sim_{i} \boldsymbol{e}_{ij}) (\sim_{j} \boldsymbol{e}_{ij}) + c_{1} () \sim_{i} \sim_{j} (\sim_{i} \boldsymbol{e}_{ij} + \sim_{j} \boldsymbol{e}_{ij})):$$

In the spirit of M ila's approach<sup>23</sup> for spin 1=2 the rst order perturbative H am iltonian in can easily be extended to arbitrary half-integer spin S:

$$H^{\text{pert:}} = \frac{1}{9} \sim_{i} \sim_{j}$$
(8)  
(1 2(2S + 1) \sim e\_{3}) (1 2(2S + 1) \sim e\_{3})

and the coe cients of (7) in the perturbative limit are given as  $a_1() = \frac{1}{9}$ ,  $b_1() = \frac{4}{9}(2S + 1)^2$ ,  $c_1() = \frac{2}{9}(2S + 1)$  and  $a_0() = b_0() = 0$ .

#### 1. Choice of the CORE basis

As discussed in the previous paragraph we keep the two degenerate S = 1=2 doublets on a triangle for the CORE basis. In analogy to the the plaquette lattice we calculate the density matrix of a single triangle embedded in a 12 site kagom e lattice for both spin S = 1=2 and S = 3=2, in order to get inform ation on the quality of the truncated basis. The results displayed in Fig. 13 show two di erent behaviors: while the targeted states exhaust 95% for the S = 1=2 case, they cover only 55% in the S = 3=2case. This can be considered a st indication that the range-two approximation in this basism ight break down for S > 1=2 half integer spin, while the approximation seems to work particularly well for S = 1=2, thereby providing independent support for the adequacy of the basis chosen in a related mean-eld study<sup>23</sup>.

W e continue the analysis of the CORE basis by monitoring the evolution of the spectra of two coupled triangles in the kagom e geom etry (c.f. Fig. 22) as a function of the inter-triangle coupling  $J^0$ , as well as the states selected by the range-two CORE algorithm. The spectrum for the spin S = 1=2 case is shown in Fig. 14. We note the presence of a clear gap between the 16 lowest states { correctly targeted by the CORE algorithm { and the higher lying bands. This can be considered an ideal case for the CORE method. Based on this and the results of the density matrix we expect the CORE range-two approxim ation to work quite well.

We compare these encouraging results with the spectrum for the spin S = 3=2 case displayed in Fig.15. Here the situation is less convincing: very rapidly  $(J^0=J \& 0.45)$  the low energy states mix with originally higher lying states and the CORE method continues to target two singlets which lie high up in energy when reaching  $J^0=J = 1$ . We expect this to be a situation where the CORE method will probably not work correctly when restricted to range-two terms only.

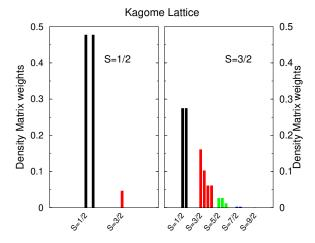


FIG.13: Density matrix weights of the dierent total spin states in a triangle of a 12 site kagom e cluster with S = 1=2 and S = 3=2 spins. These results are obtained for the hom ogeneous case = 1.

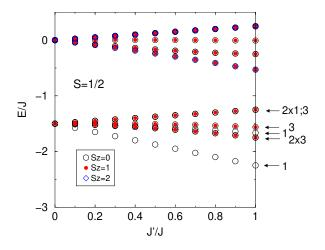


FIG.14: Spectrum of two coupled triangles in the kagom e geom etry with S = 1=2 spins. The entire low est band containing 16 states is successfully targeted by the CORE algorithm.

Based on the two-triangle spectra shown above we used the CORE algorithm to determ ine the coe cients of the general two-body Ham iltonian [Eqn. (7)]. For an independent derivation, see Ref. [32]. The coe cients obtained this way are shown in Figs. 16 and 17 for S = 1=2and S = 3=2 respectively. In the lim it  $1 \text{ the } \infty \text{e}$ cients can be obtained from the perturbative H am iltonian [Eqn. (8)]. There are two classes of coe cients in both cases:  $a_0$  and  $b_0$  are zero in the perturbative lim it, i.e. they are at least second order in . The second class of coe cients  $(a_1, b_1, c_1)$  are linear in . For improved visualisation we have divided all the coe cients in the second class by their perturbative values. In this way we observe in Fig. 16 that coe cients  $b_1$  and  $c_1$  change barely with respect to their values in the perturbative lim it. However a<sub>1</sub> has a signi cant subleading contribution, which

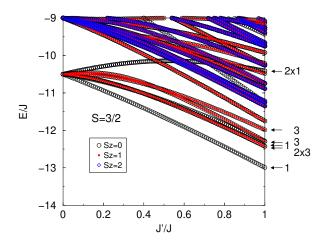


FIG.15: Spectrum of two coupled triangles in the kagom e geometry with S = 3=2 spins. The 16 states targeted by the CORE algorithm are indicated by the arrows and their degeneracies.

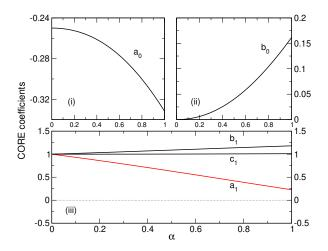


FIG.16: Coe cients of the CORE range-two Ham iltonian for two coupled S = 1=2 triangles. The coe cients in panel (iii) have been divided by their values in the perturbative lim t.

leads to a rather large reduction upon reaching the = 1
point. It does how ever not change sign.

The situation for the S = 3=2 case in Fig.17 is di erent: while the coe cients b<sub>1</sub> and c<sub>1</sub> decrease somewhat, it is mainly a<sub>1</sub> which changes drastically as we increase . Starting from 1 it rapidly goes through zero (0.07) and levels o to roughly -7 times the value predicted by perturbation theory as one approaches = 1. In this case it is rather obvious that this coe cient will dom in the e ective H am iltonian. We will discuss the implications of this behavior in the application to the S = 3=2 kagom e m agnet below.

Let us note that the behavior of the  $a_1$  coe cient is mainly due to a rather large second order correction in perturbation theory. Indeed we nd good agreement with the values obtained in the perturbative approach

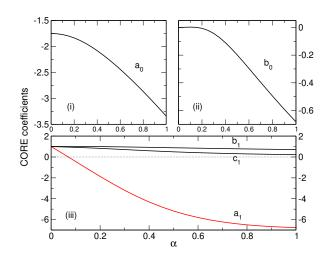


FIG.17: Coe cients of the CORE range-two Ham iltonian for two coupled S = 3=2 triangles. The coe cients in panel (iii) have been divided by their values in the perturbative lim it.

ofRef. [26].

## 2. Simulations for S = 1=2

A fter having studied the CORE basis and the e ective H am iltonian at range two in some detail, we now proceed to the actual simulations of the resulting m odel. We perform the simulations for the standard kagome lattice, therefore = 1. We will calculate several distinct physical properties, such as the tower of excitations, the evolution of the triplet gap as a function of system size and the scaling of the number of singlets in the gap. These quantities have been discussed in great detail in previous studies of the kagome S = 1=2 antiferrom agnet<sup>20,21,22,23,24</sup>.

F irst we calculate the tow er of excitations for a kagom e S = 1=2 system on a 27 sites sam ple. The data is plotted in F ig. 18. The structure of the spectrum follows the exact data of R ef. [21] rather closely; ie there is no Q D JS ensemble visible, a large number of S = 1=2 states covering all m om enta are found below the rst S = 3=2 excitations and the spectrum is roughly bounded from below by a straight line in S (S + 1). Note that the tower of states we obtain here is strikingly di erent from the one obtained in the N eel ordered square lattice case, see F ig. 11.

Next we calculate the spin gap using the range-two CORE Ham iltonian. Results for system sizes up to 48 sites are shown in Fig.19, together with ED data where available. In comparison we note two observations: (a) the CORE range-two approximation seems to system atically overestimate the gap, but captures correctly the sample to sample variations. (b) the gaps of the smallest samples (e ective N = 12,15) deviate strongly from the exact data. We observed this to be a general fea-

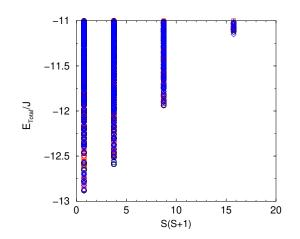


FIG.18: Tower of states obtained with a range-two CORE Ham iltonian on an elective N = 27 kagom elattice (9-site CORE cluster). There is a large number of low -lying states in each S sector. The symbols correspond to di erent momenta.

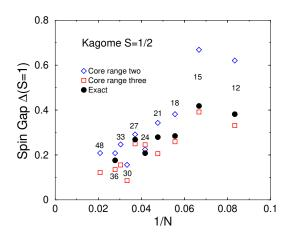


FIG.19: Spin gap of the kagom  $e = 1=2 \mod 1$  or various samples, obtained with the CORE method (range-two and three). Exact diagonalization result are also shown for comparison where available.

ture of very small clusters in the CORE approach. In order to improve the agreement with the ED data we calculated the two CORE range-three terms containing a closed loop of triangles. The results obtained with this extended H am iltonian are shown as well in Fig. 19. These additional terms improve the gap data somewhat. We now nd the CORE gaps to be mostly smaller than the exact ones. The precision of the CORE gap data is not accurate enough to make a reasonable prediction on the spin gap in the therm odynam ic limit. How ever we think that the CORE data is com patible with a nite spin gap.

F inally we determ ine the number of nonmagnetic excitations within the magnetic gap for a variety of system sizes up to 39 sites. Sim ilar studies of this quantity in ED gave evidence for an exponentially increasing number of singlets in the gap<sup>21,22</sup>. We display our data in com -

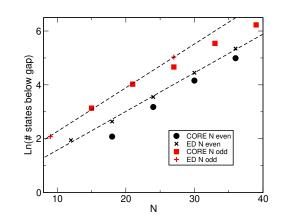


FIG.20: Logarithm of the number of states within the magnetic gap. Results obtained with the CORE range-two H am iltonian. For comparison exact data obtained in Refs. [21,22] are shown. The dashed lines are linear ts to the exact diagonalization data.

parison to the exact results in Fig. 20. W hile the precise numbers are not expected to be recovered, the general trend is well described with the CORE results. For both even and odd N samples we see an exponential increase of the number of these nonm agnetic states. In the case of N = 39 for example, we nd 506 states below the rst m agnetic excitation. These results emphasize again the validity of the two doublet basis for the CORE approach on the kagom e spin 1/2 system.

## 3. Simulations for S = 3=2

We have also simulated the CORE Ham iltonian obtained above for S = 3=2. While the energy per site is reproduced roughly, unfortunately the spectrum does not resemble an antiferrom agnetic spin model, i.e. the groundstate is polarized in the spin variables. This fact is at odds with prelim inary exact diagonalization data on the original  $S = 3=2 \text{ model}^{33}$ . We therefore did not pursue the CORE study with this choice of the basis states any further. Indeed, as suggested by the analysis of the density matrix and by the evolution of the spectrum of two coupled triangles, we consider this a breakdown example of a naive range-two CORE approximation. It is im portant to stress that the method indicates its failure in various quantities throughout the algorithm, therefore o ering the possibility of detecting a possible breakdown.

As a rem edy in the present case we have extended the basis states to include all the S = 1=2 and S = 3=2 states on a triangle (i.e. keeping 20 out of 64 states). Com putations within this basis set are more dem anding, but give a better agreem ent with the exact diagonalization results. At the present stage we cannot decide whether the breakdown of the 4 states CORE basis is related only the CORE m ethod or whether it in plies that the kagom e S = 1=2 and S = 3=2 system s do not belong to the sam e phase.

## IV. CONCLUSIONS

W e have discussed extensively the use of a novel num erical technique - the so-called num erical Contractor R enorm alization (CORE) m ethod - in the context of low dim ensional quantum m agnetism. This m ethod consists of two steps: (i) building an e ective H am iltonian acting on the low -energy degrees of freedom of som e elem entary block; and (ii) studying this new m odel num erically on nite-size clusters, using a standard Exact D iagonalization or sim ilar approach.

Like in other real-space renorm alization techniques the e ective m odel usually contains longer range interactions. The num erical CORE procedure will be m ost e cient provided the e ective interactions decay su ciently fast. W e discussed the validity of this assumption in several cases.

For ladder type geom etries, we explicitely checked the accuracy of the e ective models by increasing the range of the e ective interactions until reaching convergence. B oth in the perturbative regim e and in the isotropic case, our results on a 2-leg ladder and a 3-leg torus are in good agreem ent with previously established results. This rapid convergence m ight be due to the sm all correlation length that exists in these systems which both have a nite spin gap.

In two dimensions, we have used the density matrix as a tool to check whether the restricted basis gives a good enough representation of the exact states. When this is the case, as for the plaquette lattice or the S = 1=2 kagom e lattice, the lowest order range-two e ective H am iltonian gives sem i-quantitative results, even away from any perturbative regime. For example we can successfully describe the plaquette lattice, starting from the decoupled plaquette lim it through the quantum phase transition to the N eel ordered state at hom ogeneous coupling. Furtherm ore we can also reproduce m any aspects of the exotic low-energy physics of the S = 1=2 kagom e lattice.

Therefore within the CORE method, we can have both the advantage of working in a strongly reduced subspace and not being limited to the perturbative regime in certain cases.

W e thus believe that the num erical CORE m ethod can be used system atically to explore possible ways of generating low -energy e ective H am iltonians. An important eld is for example the doped frustrated m agnetic system s, where it is not easy to decide which states are im portant in a low -energy description, and therefore the density m atrix m ight be a helpful tool.

# APPENDIX A:DENSITY MATRIX

In this appendix we introduce the density matrix of a basic building block in a larger cluster of the fully interacting problem as a diagnostic tool to validate or invalidate a particular choice of retained states on the basic building block in the CORE approach.

In previous applications of the CORE method, the choice of the states kept relied mostly on the spectrum of an isolated building block. W hile this usually gives reasonable results it is not a clear a priori where to place the cut-o in the spectrum.

The density matrix of a \system block" embedded in a larger \super block" forms a key concept in the Density M atrix R enormalization G roup (DMRG) algorithm invented by SR.W hite in 1992<sup>34</sup> and is at the heart of its success. Based on this and related ideas<sup>35</sup> we propose to m on itor the density matrix of the basic building block embedded in a larger cluster and to retain these states exhausting a large fraction of the density matrix weight.

Consider now a subsystem A embedded in a larger system B. Suppose that the overall system B is in state ji (e.g. the groundstate). W e write the wavefunction as:

where the sum index a runs over all states in A and index b over all states in B nA. The density matrix  $^{A}$  of the subsystem A is then de ned as

The eigenvalues of  $^{\rm A}$  denote the probability of nding a certain state a in A, given the overall system in state j i.

P ractically we calculate the groundstate of the fully interacting system on a medium size cluster by exact diagonalization, and then obtain the density matrix of a basic building block, e.g. a four site plaquette. The density matrix of a building block is a rather local object, so we expect that results on intermediate size clusters are already accurate on the percent level. The density matrix spectra shown in Figs. 8 and 13 have been obtained in this way. In the models considered, a density matrix weight of the retained states of at least 90% yielded reasonable results within a range-twoCORE approximation. It is possible to allow for a low er overallweight, at the expense of increasing the range of the CORE interactions.

#### APPENDIX B:OBSERVABLES IN THE NUMERICAL CORE METHOD

The calculation of observables beyond  $\sin ple$  energy related quantities is not straightforward within the CORE method, as the observables need to be renorm alized like the Ham iltonian in the rst place<sup>3,6</sup>.

A som ew hat simpler approach for measurements of symmetry breaking order parameters consists in adding a small symmetry breaking eld to the Hamiltonian (for a review see Ref. [30]). Let us denote  $\hat{O}$  the extensive sym m etry breaking operator, such that the order parameter is related to its G S average value m = 1=N h  $_0 \hat{D} \hat{j}_0 \hat{i}$ . The occurence of a sym m etry broken phase can be detected by adding this operator to the H am iltonian :

$$H() = H \qquad \hat{O} \qquad (B1)$$

Since on a nite-size lattice the order parameter vanishes by symmetry for = 0, the ground-state energy per site varies quadratically for small :

$$e()' = \frac{1}{2} \circ ^{2};$$

where  $_0$  is term ed the corresponding generalized susceptibility. In that way the second derivative of the energy with respect to at = 0 o ers one possibility to detect a nite order parameter in the therm odynamic lim it<sup>30</sup>.

W e found that another possibility to conveniently track the presence of a nite order parameter is to measure directly m () in nite eld

by the Hellm ann-Feynm an theorem . When plotting m () as a function of the rescaled eld N for various system sizes we observe an approxim ate crossing of the curves if there is a nite order parameter and no crossing in the absence of the order parameter.

#### APPENDIX C:GAUGE INVARIANCE ON HALF-INTEGER SPINSKAGOMELIKE SYSTEMS

In this appendix, we discuss half-integer spin H am iltonians with triangles as the unit cell. The ground state m anifold of each unit cell is generated by the four degenerate lowest states that can be built out of 3 half-integer S spins, namely the four  $S_{tot} = 1=2$  states. The idea of selecting these states as a starting point to describe the whole system low energy properties was originally introduced by Subrahm anyam for  $S = 1=2^{25}$  on the kagom e lattice and later used by M  $lla^{23}$ . M ore recently it was reintroduced by R aghu et  $al^{26}$  for arbitrary half-integer S in the context of a chain of triangles. All these approaches are pertubative and state that the triangle couplings J is m uch larger than the inter-triangle one  $J^0$ .

Here we would like to discuss some general properties of any e ective H am iltonian that can be derived either by perturbative m ethods or m ore sophisticated ones such as CORE. In particular, we would like to point out that a gauge invariance appears as a direct consequence of the state selection.

To be more speci c, let us label 1,2,3 the sites of the triangle (see Fig. 21). In order to build a total spin 1=2 out of the three S, spins 2 and 3 couple into a S + "(1=2) with " = 1. The coupling with the remaining site 1 produces a spin 1=2 with chirality " = 1. Note that this de nition of chirality is equivalent to Eqs. (4) for

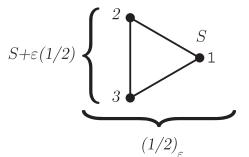


FIG.21: De nition of chirality " (see text for details).

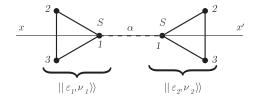


FIG.22: The two-triangle problem . is the coupling ratio  $J^0 = J$  .

spin S = 1=2 up to a global unitary transform which is just a rede nition of the chirality quanti cation axis.

In the following, the four selected spin-chirality states on a triangle i will be denoted as  $jJ'_{i}$ ; iii. These states are the eigenstates of the z components of spin ~ and chirality ~ (both are spin 1/2 like operators) with  $_{z}jJ'_{i}$ ; iii = ("i=2) $jJ'_{i}$ ; iii and  $_{z}jJ'_{i}$ ; iii =  $_{i}jJ'_{i}$ ; iii.

Let us now turn to the two-triangle problem. As it can be seen in Fig. 22, the H am iltonian is invariant under re ections with respect to the  $(xx^0)$  axis. Moreover, the re ection can be taken independently on each triangle. As a consequence, both chiralities  $\begin{pmatrix} z \\ i \end{pmatrix}$  and  $\begin{pmatrix} z \\ j \end{pmatrix}$  are conserved by the e ective H am iltonian and the part is of the form  $1 + a(\begin{pmatrix} z \\ i \end{pmatrix} + \begin{pmatrix} z \\ j \end{pmatrix}) + b_i^z \begin{pmatrix} z \\ j \end{pmatrix}$ . For any xed value of  $("_i;"_j)$ , the total spin of the system is conserved and thus the spin part is SU (2) invariant. As a conclusion the most general two-triangle H am iltonian allowed is of the form :

$$(\sim_{i} \quad (\gamma + c)(1 + a(\frac{z}{i} + \frac{z}{i}) + b\frac{z}{i}\frac{z}{i}):$$

G auge transform ation: The form of the above H am iltonian is the consequence of the particular choice we made for labeling the sites of the triangle (see Fig. 22): site 1 of triangle  $t_1$  couples to site 1 of triangle  $t_2$ . Although this gauge was convenient for the calculation, in general this choice can not be made simultaneously on all couples of triangles of the lattice. So, it is essential to derive the form of the H am iltonian in a generic situation where site i = 1;2;3 of triangle  $t_1$  couples to site j = 1;2;3 of triangle  $t_2$ .

The unitary transform ations involved in the rede nition of the coupling sequence (see Fig. 23) are covered by the 3j sym bols of elementary quantum mechanics. The problem of 3 half-integer spins S coupled into a total spin

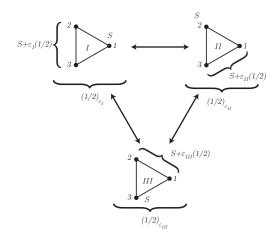


FIG.23: Three ways of coupling the three spins S on a triangle into a total spin 1=2 state. Each construction is related to the two others by the 3j symbols (see text).

1=2 occurs to be particularly simple and independent of S. The form of the general elective H am iltonian then reads:

where  $\mathbf{e}_a$ , a = 1;2;3 are three coplanar normalized vectors in a 120 con guration (for example,  $\mathbf{e}_1 = (0;1)$ ,  $\mathbf{e}_2 = (3=2; 1=2)$  and  $\mathbf{e}_3 = (3=2; 1=2)$  in the x z

E lectronic address: capponi@ irsam c.ups-tlse.fr

- <sup>1</sup> C J. M omingstar and M . W einstein, Phys. Rev. Lett. 73, 1873 (1994); C J. M omingstar and M . W einstein, Phys. Rev.D 54 4131 (1996).
- <sup>2</sup> M.Weinstein, Phys. Rev. B 63 174421 (2001).
- <sup>3</sup> E.Altm an and A.Auerbach, Phys. Rev. B 65, 104508 (2002).
- <sup>4</sup> E.Berg, E.Alman, and A.Auerbach, Phys. Rev. Lett. 90, 147204 (2003).
- <sup>5</sup> J. Piekarewicz and J.R. Shepard, Phys. Rev. B 56, 5366 (1997).
- <sup>6</sup> J.Piekarewicz and J.R.Shepard, Phys.Rev.B 57, 10260 (1998).
- <sup>7</sup> S.Capponiand D.Poilblanc, Phys.Rev.B 66, 180503 (R) (2002).
- <sup>8</sup> J.-P. Malrieu and N. Guihery, Phys. Rev. B 63, 085110 (2001).
- <sup>9</sup> E.D agotto and T.M.Rice, Science 271, 618 (1996) and references therein.
- <sup>10</sup> T. Barnes, E. Dagotto, J. Riera, and E. S. Swanson, Phys.Rev.B 47, 3196 (1993); S.R.W hite, R.M. Noack, and D. J. Scalapino, Phys. Rev. Lett. 73, 886 (1994); B. Frischmuth, B.Ammon, and M. Troyer, Phys.Rev.B 54, R 3714 (1996).
- $^{11}$  M .G reven, R .J.Birgeneau, and U .J.W iese, Phys.Rev.

14

plane) and a, b are the labels of the original spins coupling triangles  $t_{\rm i}$  and  $t_{\rm j}$  .

The kagom e lattice: In the particular geometry of the kagom e lattice [see Fig. 7 (b)], each triangular unit cell is coupled to six other triangular cells, each corner being coupled twice. As a consequence, for each cell the contribution involving only  $\sim_i$  effectorizes into  $2\sim_i$  (e+ e<sub>2</sub> + e<sub>3</sub>) = 0. The corresponding terms are then not relevant in the H am iltonian and thus we denote the most general two-triangle H am iltonian for the kagom e lattice as:

$$H^{=} N a_{0} () + b_{0} () \sim_{i} g^{e} = g_{j} g^{e} + a_{1} () \sim_{i} g^{e} + b_{1} () \sim_{i} g^{e} + b_{1} () \sim_{i} g^{e} + c_{1} () \sim$$

which is the form used in the text.

#### ACKNOW LEDGMENTS

W e thank F.Alet, A.Auerbach, F.M ila and D.Poilblanc for fruitful discussions. Furtherm ore we are grateful to F.Alet for providing us QMC data. W e thank M.Korner for his very useful Mathematica spin notebook. A L. acknowledges support from the Swiss National Fund. W e thank IDRIS (Orsay) and the CSCS M anno for allocation of CPU time.

Lett.77,1865 (1996).

- <sup>12</sup> K.Kawano and M.Takahashi, J.Phys.Soc.Jpn 66, 4001 (1997).
- <sup>13</sup> D.C. Cabra, A.H onecker and P.Pujol, Phys. Rev. B 58, 6241 (1998).
- <sup>14</sup> P roceedings of the XXX Ist Rencontres de M oriond, edited by T.M artin, G.M ontam baux, and J.Trân Thanh Vân, Editions Frontieres, G if-sur-Y vette, France, 1996 (condm at/9605075).
- <sup>15</sup> E.Lieb, T.Schultz, D.M attis, Ann. Phys. 16, 407 (1961); I.A eck, Phys. Rev. B 37, 5186 (1988).
- <sup>16</sup> A.Koga, S.Kum ada and N.Kawakam i, J.Phys.Soc.Jpn. 68, 642 (1999).
- <sup>17</sup> A.Koga, S.Kum ada and N.Kawakam i, J.Phys.Soc.Jpn. 68, 2373 (1999).
- <sup>18</sup> A. Lauchli, S. W essel and M. Sigrist, Phys. Rev. B 66, 014401 (2002).
- <sup>19</sup> A. Voigt, Computer Physics Communication 146, 125 (2002).
- $^{20}$  PW .Leung and V.Elser, Phys.Rev.B 47, 5459 (1993).
- <sup>21</sup> P.Lechem inant et al, Phys. Rev. B 56, 2521 (1997).
- <sup>22</sup> C.W aldtm ann et al, Eur. Phys. J.B 2, 501 (1998).
- <sup>23</sup> F.M ila, Phys. Rev. Lett. 81, 2356, (1998).
- <sup>24</sup> M .M am brini and F.M ila, Eur. Phys. J.B 17, 651 (2000).
- <sup>25</sup> V.Subrahm anyam, Phys.Rev.B 52, 1133 (1995).

- <sup>26</sup> C.Raghu, I.Rudra, S.Ram assha and D.Sen, Phys.Rev. B 62, 9484 (2000).
- <sup>27</sup> B.Bernu, C.Lhuillier, and L.Pierre, Phys.Rev.Lett. 69, 2590 (1992).
- <sup>28</sup> P.Sindzingre, C.Lhuillier, J.B.Fouet, Int. J. M od. Phys B 17 5031 (2003); (cond-m at/0110283).
- <sup>29</sup> M. Calandra and S. Sorella, Phys. Rev. B 61, R11894 (2000).
- <sup>30</sup> L.Capriotti, Int.J.M od.Phys.B 15, 1799 (2001).
- <sup>31</sup> L.Lim ot, P.M endels, G.Collin, C.M ondelli, B.Ouladdiaf,

 ${\rm H}$  .M utka, N .B lanchard, and M .M ekata, Phys.Rev.B 65, 144447 (2002), and references therein.

- <sup>32</sup> R. Budnik and A. Auerbach, unpublished; R. Budnik, M Sc. thesis (Technion, Haifa).
- <sup>33</sup> S. Dom m ange, A. Lauchli, J.B. Fouet, B. Norm and and F. M ila, unpublished.
- <sup>34</sup> S.R.W hite, Phys. Rev. Lett. 69, 2863 (1992).
- <sup>35</sup> C.Zhang, E.Jeckelm ann, and S.R.W hite, Phys.Rev.Lett. 80, 2661 (1998).