arXiv:cond-mat/0405354v2 [cond-mat.soft] 23 Jul 2004

Topological Vortex Formation in BEC under Gravitational Field

Yuki Kawaguchi, Mikio Nakahara¹, and Tetsuo Ohmi

Department of Physics, Kyoto University, Kyoto 606-8502, Japan ¹Department of Physics, Kinki University,

Higashi-Osaka 577-8502, Japan

(Dated: March 22, 2022)

Topological phase imprinting is a unique technique for vortex formation in a Bose-Einstein condensate (BEC) of alkali metal gas, in that it does not involve rotation: BEC is trapped in a quadrupole field with a uniform bias field which is reversed adiabatically leading to vortex formation at the center of the magnetic trap. The scenario has been experimentally verified by MIT group employing ²³Na atoms. Recently similar experiments have been conducted at Kyoto University, in which BEC of ⁸⁷Rb atoms has been used. In the latter experiments they found that the fine-tuning of the field reverse time T_{rev} is required to achieve stable vortex formation. Otherwise, they often observed vortex fragmentations or a condensate without a vortex. It is shown in this paper that this behavior is attributed to the heavy mass of the Rb atom. The confining potential, which depends on the eigenvalue m_B of the hyperfine spin F along the magnetic field, is now shifted by the gravitational field perpendicular to the vortex line. Then the positions of two weak-field-seeking states with $m_B = 1$ and 2 deviate from each other. This effect is more prominent for BEC with a heavy atomic mass, for which the deviation is greater and, moreover, the Thomas-Fermi radius is smaller. We found, by solving the Gross-Pitaevskii equation numerically, that two condensates interact in a very complicated way leading to fragmentation of vortices, unless T_{rev} is properly tuned.

PACS numbers: 03.75.Mn, 03.75.Kk, 67.57.Fg

Keywords: BEC, topological phase imprinting, vortex, gravity, Gross-Pitaevskii equation, hyperfine spin

I. INTRODUCTION

Alkali atom gas undergoes phase transition to a superfluid phase at very low temperatures (~ 0.1 μ K) to form a Bose-Einstein condensate (BEC) [1, 2, 3, 4]. This new BEC is different from the conventional superfluid ⁴He in that (i) it is a weakly coupled system for which the Gross-Pitaevskii equation is applicable with high precision at low temperatures (ii) alkali atoms have hyperfine spin degrees of freedom \mathbf{F} and, accordingly, the order parameter has 2F + 1 components [5, 6] while ⁴He atoms have no such internal structure (iii) external magnetic field couples with the hyperfine spin, allowing for easy control of the condensate order parameter, among others. For example, the atoms ²³Na and ⁸⁷Rb have internal states F = 1 and F = 2, for which the number of components is 3 and 5, respectively.

Associated with BEC is a quantized vortex, which demonstrates the existence of coherent property and superfluidity of the condensate. The study of vortices in BEC of alkali atoms started as soon as the BEC was discovered and several scenarios for vortex formation were proposed, namely (i) dynamical phase imprinting [7, 8], (ii) optical spoon [9, 10, 11] (iii) rotating asymmetric trap [12, 13] and (iv) topological phase imprinting [14, 15, 16, 17, 18]. We will be concerned in the present paper with a vortex formation in the last scenario under the gravitational field.

In topological phase imprinting, the BEC is confined in a quadrupole magnetic field and a bias field orthogonal to it. As the bias field is adiabatically reversed, the condensate spin follows the direction of the local magnetic field and position dependent order parameter phase is imprinted in BEC in such a way that a vortex is created along the axis of the trap when the bias field is reversed. This scenario has been verified in beautiful experiments at MIT and reported in Leanhard *et. al.* [18], in which F = 1 and F = 2 hyperfine states of ²³Na have been utilized. The analysis based on Berry's phase [16, 19], as well as numerical solutions [15, 16, 17], predicts that a vortex thus created has the winding number 2F, which was also verified in [18].

In recent experiments conducted at Kyoto University [20], where BEC of ⁸⁷Rb has been used, they observed that fine-tuning of the field reverse time $T_{\rm rev}$ is required for topological formation of a stable vortex. Vortex fragmentation or no vortex has been observed for different choices of $T_{\rm rev}$. We show, in this paper, the existence of a narrow window in $T_{\rm rev}$ for successful formation of a stable vortex is attributed to a subtle role played by the gravitational field and the heavier mass of ⁸⁷Rb compared to ²³Na.

This paper is organized as follows. In Sec. II, we outline the formalism of the problem based on the multicomponent spinor Gross-Pitaevskii equation. Section III is devoted to the numerical results which verify our statements. It is shown that our $T_{\rm rev}$ for stable vortex formation approximately reproduces that obtained in Kyoto experiments. Conclusions and discussion are given in Sec. IV.

II. TOPOLOGICAL PHASE IMPRINTING UNDER GRAVITATIONAL FIELD

We will be mostly concerned with BEC of ⁸⁷Rb in F = 2 hyperfine state. The case F = 1 may be analyzed in a similar manner with considerably less effort. We first introduce the order parameter for F = 2 BEC and the Gross-Pitaevskii equation which describes the dynamics of the condensate [21, 22]. Topological vortex formation in the presence of a gravitational field is then discussed in detail.

A. Order Parameter

Let us consider a uniform BEC with hyperspin F = 2. The internal state of the condensate may be classified according to the eigenvalue m_z of the operator F_z , where $-2 \le m_z \le 2$. The corresponding eigenvector is denoted as $|m_z\rangle$: $F_z|m_z\rangle = m_z|m_z\rangle$. As for the eigenvectors we employ the following convention

$$\begin{aligned} |2\rangle &= (1,0,0,0,0)^T, \ |1\rangle = (0,1,0,0,0)^T, \\ |0\rangle &= (0,0,1,0,0)^T, \ |-1\rangle = (0,0,0,1,0)^T, \\ |-2\rangle &= (0,0,0,0,1)^T, \end{aligned}$$
(1)

where T stands for transpose operation. An arbitrary order parameter is then expanded as

$$|\Psi\rangle = \sum_{m_z=-2}^{2} \Psi_{m_z} |m_z\rangle = (\Psi_2, \Psi_1, \Psi_0, \Psi_{-1}, \Psi_{-2})^T.$$
(2)

In case the external magnetic field B is positiondependent, the classification of the hyperfine state in terms of m_z is not appropriate and, instead, the eigenstates of $F_B \equiv \mathbf{F} \cdot \mathbf{B}/B$ must be utilized.

Consider the order parameter

$$|\Psi\rangle_0 = f_0|2\rangle,\tag{3}$$

which satisfies the eigenvalue equation $F_z |\Psi\rangle_0 = 2|\Psi\rangle_0$. The corresponding eigenstate with respect to an arbitrary F_B , $F_B |\Psi\rangle = 2|\Psi\rangle$, with

$$\boldsymbol{B}(\mathbf{r}) = B \begin{pmatrix} \sin\beta\cos\alpha\\ \sin\beta\sin\alpha\\ \cos\beta \end{pmatrix}$$
(4)

is obtained by rotating $|\Psi_0\rangle$ through Euler angles α, β and γ . Explicit calculation shows that

$$\begin{aligned} |\Psi\rangle &= \exp(-i\alpha F_z) \exp(-i\beta F_y) \exp(-i\gamma F_z) |\Psi_0\rangle \\ &= f_0 e^{-2i\gamma} \begin{pmatrix} e^{-2i\alpha} \cos^4\frac{\beta}{2} \\ 2e^{-i\alpha} \cos^3\frac{\beta}{2} \sin\frac{\beta}{2} \\ \sqrt{6} \cos^2\frac{\beta}{2} \sin^2\frac{\beta}{2} \\ 2e^{i\alpha} \cos\frac{\beta}{2} \sin^3\frac{\beta}{2} \\ e^{2i\alpha} \sin^4\frac{\beta}{2} \end{pmatrix} \equiv f_0 |2\rangle_B, \ (5) \end{aligned}$$

where the last equality defines $|2\rangle_B$. This state is under an attractive force toward a region with smaller $B = |\mathbf{B}|$ and hence is called a weak-field-seeking state (WFSS). We also obtain $|1\rangle_B$ starting from $|1\rangle$ in Eq. (1), which is also called a weak-field-seeking state. The states $|-1\rangle_B$ and $|-2\rangle_B$, obtained from $|-1\rangle$ and $|-2\rangle$, respectively, are called strong-field-seeking states (SFSS) while the state $|0\rangle_B$ is independent of the magnetic field and will be called the neutral state (NS).

B. Gross-Pitaevskii Equation

The dynamics of F = 2 BEC in the limit of zero temperature is given, within the mean field approximation, by the time-dependent Gross-Pitaevskii (GP) equation which is extended so that the spin degrees of freedom are taken into account as [21]

$$i\hbar\frac{\partial}{\partial t}\Psi_{m} = \left[-\frac{\hbar^{2}}{2M}\nabla^{2} - Mgx\right]\Psi_{m}$$

+ $g_{1}|\Psi_{n}|^{2}\Psi_{m} + g_{2}\left[\Psi_{n}^{\dagger}(F_{k})_{np}\Psi_{p}\right](F_{k})_{mq}\Psi_{q}$
+ $5g_{3}\Psi_{n}^{\dagger}\langle 2m2n|00\rangle\langle 00|2p2q\rangle\Psi_{p}\Psi_{q}$
+ $\frac{1}{2}\hbar\omega_{Lk}(F_{k})_{mn}\Psi_{n},$ (6)

where summations are over k = x, y, z and $-2 \leq n, p, q \leq 2$. Here, M is the mass of the atom and the gravitational force is assumed to be along the positive x axis. The Larmor frequency is defined as $\hbar\omega_{Lk} = \gamma_{\mu}B_k$, where $\gamma_{\mu} \simeq \mu_B$ is the gyromagnetic ratio of the atom, μ_B being the Bohr magneton. The interaction parameters $\{g_i\}$ are expressed in terms of the *s*-wave scattering length a_F , F being the total hyperfine spin of the two-body scattering state, and are given by [21]

$$g_{1} = \frac{4\pi\hbar^{2}}{M} \frac{4a_{2} + 3a_{4}}{7}$$

$$g_{2} = -\frac{4\pi\hbar^{2}}{M} \frac{a_{2} - a_{4}}{7}$$

$$g_{3} = \frac{4\pi\hbar^{2}}{M} \left(\frac{a_{0} - a_{4}}{5} - \frac{2a_{2} - 2a_{4}}{7}\right).$$
(7)

The parameters are $a_0 = 4.73$ nm, $a_2 = 5.00$ nm and $a_4 = 5.61$ nm for ⁸⁷Rb atoms.

C. Topological Phase Imprinting

Suppose a WFSS with $m_B = 2$ is placed in a Ioffe-Pritchard trap. We consider a condensate uniform along the z axis and confined within the xy plane by the quadrupole magnetic field

$$\boldsymbol{B}_{\perp}(\boldsymbol{r}) = \begin{pmatrix} B_{\perp}(r)\cos(-\phi) \\ B_{\perp}(r)\sin(-\phi) \\ 0 \end{pmatrix}$$

where $B_{\perp}(r)$ is, to a good approximation, linear in r within the Thomas-Fermi radius; $B_{\perp}(r) = B'r$. Here (r, ϕ, z) are the cylindrical coordinates where the axis of the magnetic trap is taken as the z axis. To prevent the condensate from escaping from the trap through Majorana flips, a uniform bias field $B_z(t)$ must be applied along the z axis, where we have explicitly written the t dependence of the bias field, which is necessary for topological phase imprinting. The total magnetic field is thus given by

$$\boldsymbol{B}(\boldsymbol{r},t) = \boldsymbol{B}_{\perp}(\boldsymbol{r}) + \boldsymbol{B}_{z}(t) = \begin{pmatrix} B_{\perp}(r)\cos(-\phi) \\ B_{\perp}(r)\sin(-\phi) \\ B_{z}(t) \end{pmatrix}.$$
 (8)

The condensate would be cylindrically symmetric around the z axis if it were not for the gravitation field. In the presence of the gravitational field with a potential -Mgx, in contrast, the condensate is not symmetric any more.

The initial condensate profile is determined by solving the stationary GP equation, in which the $m_B = 2$ WFSS (5) is substituted. The angles in (5) are now given by

$$\alpha = -\phi = -\tan^{-1}\frac{y}{x},$$

$$\beta = \tan^{-1}\frac{B_{\perp}(r)}{B_{z}(t)} = \tan^{-1}\frac{B'\sqrt{x^{2} + y^{2}}}{B_{z}(t)}.$$
(9)

It is assumed that the initial state is vortex free, which forces us to choose $\alpha = -\gamma(= -\phi)$ in Eq. (5). The ground state condensate profile corresponds to the lowest energy eigenvalue of the equation

$$\left[-\frac{\hbar^2}{2M} \nabla^2 - Mgx \right] (f_0 v_m) + (g_1 + 4g_2) f_0^3 v_m + \hbar \omega_L f_0 v_m = \mu f_0 v_m,$$
(10)

where $v_m = \langle m | 2 \rangle_B$, $\nabla^2 = \partial^2 / \partial x^2 + \partial^2 / \partial y^2$ and

$$\hbar\omega_L = \gamma_\mu \sqrt{B'^2 (x^2 + y^2) + B_z(t)^2}.$$
 (11)

The eigenvalue μ is identified with the chemical potential. If $\{v_m\}^{\dagger}$ is multiplied from the left and $\sum_m |v_m|^2 = 1$ and similar identities are employed, we obtain the reduced GP equation for f_0 ;

$$-\frac{\hbar^2}{2M}\left[\nabla^2 f_0 + \sum_m v_m^* \left\{ (\nabla^2 v_m) f_0 + 2\nabla v_m \cdot \nabla f_0 \right\} \right] -Mgx f_0 + (g_1 + 4g_2) f_0^3 + \hbar \omega_L f_0 = \mu f_0, \quad (12)$$

The initial condensate profile and the chemical potential μ are obtained by solving (12) numerically.

The uniform bias field is then reversed as

$$B_z(t) = \begin{cases} B_z(0) \left(1 - \frac{2t}{T_{\text{rev}}}\right) & 0 \le t \le T_{\text{rev}} \\ -B_z(0) & T_{\text{rev}} < t. \end{cases}$$
(13)

It has been shown, in the previous works [16, 17] without taking gravity into account, that a vortex formation takes place at the center of the condensate when the bias field has been reversed. The bias field disappears at $t \sim T_{\rm rev}/2$ and the $m_B = 2$ condensate transforms into $-2 \leq m_B \leq 1$ components through Majorana flips. The components with $m_B \leq 0$ are not confined and escape from the trap. The final condensate is then made of a mixture of the $m_B = 1$ and $m_B = 2$ WFSS. It is found from Eq. (5) with $\beta = \pi$ that the vortex in the $m_B = 2$ component has the winding number four while a similar condensate amplitude for $m_B = 1$ tells us that the vortex in this component has the winding number three [17]. It is essential, therefore, to employ the full spinor GP equation (6) to analyze this system.

In the presence of the gravitational field, however, the center of the condensate shifts from the axis of the magnetic trap and, moreover, the minimum of the trapping potential, including gravity, depends on the hyperfine state due to the last term in (6). To be more concrete, the m_B component of the condensate in the Ioffe-Pritchard trap is subject to the external potential

$$V(x, y, t) = \frac{1}{2}m_B\gamma_\mu\sqrt{B'^2(x^2 + y^2) + B_z(t)^2} - Mgx.$$
(14)

Note that the center of the quadrupole field is (0, 0) while the minimum of the potential is

$$(x_0, y_0) \equiv \left(\frac{2Mg|B_z(t)|}{B'\sqrt{B'^2 m_B^2 \gamma_\mu^2 - 4M^2 g^2}}, 0\right)$$
(15)

where we have assumed that $B'm_B\gamma_{\mu} > 2Mg$, which always holds in actual experiments. Otherwise, there is no stable minima in the x-direction and the condensate cannot be confined. Observe that the deviation x_0 has the same time dependence as $|B_z(t)|$ and that it is larger for $m_B = 1$ than for $m_B = 2$, implying that there is a finite distance between the centers of the $m_B = 1$ and $m_B = 2$ condensates. It is important to note also that x_0 is proportional to the atomic mass M, provided that $B'm_B\gamma_{\mu} \gg 2Mg$, and hence the effect of the gravity on the condensate is more prominent for atoms with heavy mass.

The potential V(x, y, t) is approximated by a displaced harmonic potential when $|B_z| \gg |B_{\perp}|$, taking the form

$$V(x, y, t) \simeq \frac{m_B \gamma_\mu {B'}^2}{4|B_z(t)|} (x^2 + y^2) - Mgx + \frac{1}{2} m_B \gamma_\mu |B_z(t)|$$

= $\frac{1}{2} M \omega_{\rm HO}^2(t) \left[\left(x - \frac{g}{\omega_{\rm HO}^2(t)} \right)^2 + y^2 \right]$
 $- \frac{Mg^2}{2\omega_{\rm HO}^2(t)} + \frac{1}{2} m_B \gamma_\mu |B_z(t)|,$ (16)

where

$$\omega_{\rm HO}^2(t) = \frac{m_B \gamma_\mu}{2M |B_z(t)|} {B'}^2.$$
(17)

The displacement $x_0 = g/\omega_{\rm HO}^2(t)$ found from (16) is in agreement with the result (15) when $B'm_B\gamma_{\mu} \gg 2Mg$. The frequency $\omega_{\rm HO} \equiv \omega_{\rm HO}(0)$ serves as an energy scale of the system. The gravitational potential in Eq. (14) leads to two remarkable effects on vortex formation. First, for F = 2 BEC, there are two WFSS, one $(m_B = 1)$ has three units of vorticities while the other $(m_B = 2)$ has four units. Their positions deviate due to the difference in m_B , which makes the interaction between the condensate even more complicated. Secondly, the minimum of the potential shifts from the center of the quadrupole field, where the topological vortex formation takes place. A highly quantized vortex with winding number $|n| \ge 2$ is unstable against decay into |n| singly quantized vortices. The lifetime of a highly quantized vortex is longer if its axis is at the center of the condensate. If it is off-centered, in contrast, it is expected that the vortex moves toward the edge of the condensate and split into |n| singly quantized vortices. Therefore a topologically created vortex under gravity will be unstable against decay unless some caution is exercised, see the next section. If the deviation of the center of the quadrupole field is large compared to the Thomas-Fermi radius, the "vortex formation" takes place outside the condensate and it is impossible to observe the vortex.

These effects are more prominent in ⁸⁷Rb compared to ²³Na. In Kyoto experiments, the parameter $\omega_{\rm HO} \simeq 2\pi \times 330$ [rad/s] is taken to be the same as the MIT experiment. Then the Thomas-Fermi radius $r_{\rm TF} = a_{\rm HO}\sqrt{2\mu/M\omega_{\rm HO}^2}$ has mass dependence $\sim M^{-1/2}$ through $a_{\rm HO} = \sqrt{\hbar/M\omega_{\rm HO}}$ since the factor μ/M roughly takes the same value for both experiments.

The above consideration shows that the behavior of the condensate depends heavily on the atomic mass M and the reverse time $T_{\rm rev}$. We solved the spinor GP equation (6) numerically for various $T_{\rm rev}$ for both ²³Na and ⁸⁷Rb. In the next section, we outline mainly the results for the F = 2 condensate of ⁸⁷Rb and then compare them with those for ²³Na.

III. NUMERICAL RESULTS

We have solved the stationary GP equation (12) numerically to obtain the vortex-free initial condensate profile $f_0(x, y)$ and the chemical potential μ . We then solved the time-dependent spinor GP equation (6) with $\Psi_m = f_0 v_m$ as the initial state. We had to pay special attention to particles escaping form the trap. This is taken care of by introducing an appropriate absorption potential beyond which the condensate amplitude decays exponentially. We found slight interference patters due to reflection at the absorption potential, although we believe that this does not cause any qualitative change in conclusion.

As for numerical values, we take the following numbers reproducing the Kyoto experiments: $N = 5 \times 10^5$, $\omega_{\rm HO} = 2\pi \times 330$ [Hz], $\omega_z = 2\pi \times 17$ [Hz]. The Thomas-Fermi radius is then $r_{\rm TF} = 3.1 \ \mu {\rm m}$. The initial bias field is $B_z(0) = 0.5 \ {\rm G}$, which is then reduced to $B_z(T_{\rm rev}) = -0.5 \ {\rm G}$.

It turns out that a stable vortex formation takes place only for $T_{\rm rev}$ in a small window around $T_{\rm rev} \sim 2$ ms. The behavior of the BEC is qualitatively different for $T_{\rm rev}$ out of this window from the case $T_{\rm rev} \sim 2$ ms. This is in harmony with the observation made by the Kyoto group [20]. Therefore we take $T_{\rm rev} = 4$ ms, 2 ms and 1.5 ms as typical values representing the three classes of $T_{\rm rev}$.

A. $T_{\rm rev} = 4 \, {\rm ms}$

The change in B_z is slow in this case and each WFSS component of the condensate follows its equilibrium position (15) as B_z is reversed. There is essentially a single condensate with $m_B = 2$ at $t < T_{\rm rev}/2$. Majorana flips take place at $t \sim T_{\rm rev}/2$ in the vicinity of the point where the magnetic field vanishes. The center of $m_B = 2$ condensate is separated from that of $m_B = 1$ condensate from then on. There exists a vortex with the winding number four (three) in the $m_B = 2$ ($m_B = 1$) condensate, which are created at the center of the quadrapole field at around $t \sim T_{\rm rev}/2$. The center of the condensate is at the center of the quadrupole field only at $t = T_{rev}/2$ and its subsequent position follows the minimum of the potential, which depends on m_B . Then these components interact in a complicated manner with each other and vortex fragmentation takes place.

Figure 1 shows the total density profile $\sum_{m} |\Psi_{m}|^{2}$ and the component profile $|\Psi_{m_{B}}|^{2}$ for $m_{B} = 1, 2$ with $T_{rev} = 4$ ms.

B. $T_{\rm rev} = 2 \, {\rm ms}$

A window for stable vortex formation exists in the vicinity of $T_{\rm rev} \sim 2$ ms. The condensate is pushed up by reducing $B_z(t)$ and the center of the condensate reaches the center of the quadrupole field at $t \simeq T_{\rm rev}/2$ as in the previous case. The minimum of the potential follows the path it took for $0 < t < T_{\rm rev}/2$ backward after $t = T_{\rm rev}/2$. The condensate, however, fails to follow the potential minimum since it has been accelerated upward. During the acceleration, all atoms are in a single hyperfine state and equally accelerated. Following the Majorana flips at $t \simeq T_{\rm rev}/2$, each component eventually reaches a peak with some delay, after which it starts to fall chasing for the corresponding potential minimum. The delay is longer if the acceleration is larger, i.e. $T_{\rm rev}$ is smaller, and the strength of the confinement is weaker. The latter condition depends on m_B as shown explicitly in Eq. (17).

If $T_{\rm rev}$ is fine-tuned to be around 2 ms, the distance between the two condensates with $m_B = 1$ and $m_B = 2$ happens to be small at $t = T_{\rm rev}$ in spite of separated potential minima for respective components. Therefore the $m_B = 2$ vortex with the winding number four is not yet disturbed by the $m_B = 1$ vortex with the winding number three, see Fig. 2. Observe that the center of the $m_B = 1$ component is below (above) that of the $m_B = 2$ component at $t = T_{rev}$ in Fig. 1 (Fig. 3). Vortex fragmentation occurs at $t > T_{rev}$ when the distance between the condensates becomes larger as in the previous case.

C. $T_{\rm rev} = 1.5 \,\,{\rm ms}$

Since the change in $B_z(t)$ is fast, the condensate cannot follow the minimum of the potential (15) and does not reach the center of the quadrupole field at $t = T_{\rm rev}/2$. The center of the vortex always appears in the center of the quadrupole field and thus the vortex axis appears above the center of the condensate in this case. The vortex thus created has the winding number four and a highly quantized off-centered vortex is expected to decay quickly into four singly quantized vortices [23]. This is in fact manifest in Fig. 3 at $t = T_{\rm rev}$. In Kyoto experiments [20], the wavy edge of the condensate is observed when $T_{\rm rev}$ is smaller compared to that for stable vortex formation. This might be attributed to the fragmented vortices.

IV. CONCLUSIONS AND DISCUSSION

In summary, we have shown that the effect of the gravitational field on the topological vortex formation in BEC of heavy atoms, such as ⁸⁷Rb, is not negligible. Unless the reverse time $T_{\rm rev}$ is fine-tuned, fragmentation of a multiply quantized vortex takes place during topological phase engineering. This fragmentation is attributed to the existence of two WFSSs with $m_B = 1$ and 2, whose centers are separated, under gravity, by distance comparable to the Thomas-Fermi radius. WFSS with $m_B = 1$ supports a vortex with three units of winding number while that with $m_B = 2$ supports four units.

When the two vortices have the same center, there exists an axially symmetric stable solution [17]. If the vortex centers are displaced from each other, however,

the two WFSSs interfere with each other through the g_{2} and g_{3} -terms in Eq. (6) so that the deviation from axial symmetry is further amplified, leading to fragmentation observed in [20].

When the field is reversed so slowly that each hyperfine state follows its potential minimum, the center of two hyperfine components deviate from each other as soon as Majorana flips take place at $t \sim T_{\rm rev}/2$, leading to vortex fragmentation. When the field is reversed so fast, in contrast, the condensate fails to follow the potential minimum and the deviation of two components at $t = T_{\rm rev}$ is minute. The vortex is, however, imprinted near the edge of the condensate, which leads to spliting of the multiply quantized vortex into singly quantized vortices. The fragmentation pattern often has two-fold symmetry, which originates from the vertical displacement of two condensates [23]. To observe a stable multiply quantized vortex, the field reverse time must be taken somewhere between above two cases.

We have also studied the effect of the gravitational field on the BEC of ²³Na with F = 2, which corresponds to the MIT experiments. We have shown that there exist a similar window of $T_{\rm rev}$ for a topological formation of a stable vortex in this case.

Acknowledgements

We are grateful to Tsutomu Yabuzaki, Mitsutaka Kumakura and Takashi Hirotani for informing us of their experimental results prior to publication. The computation in this work has been done using the facilities of the Supercomputer Center, Institute for Solid State Physics, University of Tokyo. YK and TO are supported by the Grant-in-Aid for the 21st Century COE "Center for Diversity and Universality in Physic" from the Ministry of Education, Culture, Sports, Science and Technology (MEXT) of Japan. YK would like to acknowledge support from the Fellowship Program of the Japan Society for Promotion of Science (JSPS) (Project No. 16-0648). MN is grateful for partial support of a Grants-in-Aid for Scientific Research from MEXT (Project No. 13135215) and JSPS (Project No. 14540346).

- M. Inguscio, S. Stringari, and C. E. Wieman (eds.), Bose-Einstein Condensation in Atomic Gases, (IOS Press, Amsterdam, 1999).
- [2] S. Martellucci, A. N. Chester, A. Aspect, and M. Inguscio (eds.), *Bose-Einstein Condensates and Atom Lasers*, (Kluwer Academic/ Plenum Publishers, New York, 2000).
- [3] C. J. Pethick and H. Smith, Bose-Einstein Condensation in Dilute Gases, (Cambridge University Press, Cambridge, 2002).
- [4] L. P. Pitaevskii and S. Stringari, Bose-Einstein Condensation, (Oxford University Press, Oxford, 2003).

- [5] T. Ohmi and K. Machida, J. Phys. Soc. Jpn. 67, 1822 (1998).
- [6] T.-L. Ho, Phys. Rev. Lett. 81, 742 (1998).
- [7] J. E. Williams and M. J. Holland, Nature 401, 568 (1999).
- [8] M. R. Matthews, B. P. Anderson, P. C. Haljan, D. S. Hall, C. E. Wieman, and E. A. Cornell, Phys. Rev. Lett. 83, 2498 (1999).
- [9] K. W. Madison, F. Chevy, W. Wohlleben ,J. Dalibard, Phys. Rev. Lett. 84, 806 (2000).
- [10] K. W. Madison, F. Chevy, W. Wohlleben ,J. Dalibard, J. Mod. Opt. 47, 2715 (2000).

- [11] J. R. Abo-Shaeer, C. Raman, J.M. Vogels, W. Ketterle, Science **292**, 476 (2001).
- [12] E. Hodby, G. Hechenblaikner, S. A. Hopkins, O. M. Maragò and C.J. Foot, Phys. Rev. Lett. 88, 010405 (2002).
- [13] P. C. Haljan, I. Coddington, P. Engels, E. A. Cornell, Phys. Rev. Lett. 87, 210403 (2001).
- [14] M. Nakahara, T. Isoshima, K. Machida, S.-I. Ogawa and T. Ohmi, Physica B 284-288, 17 (2000).
- [15] T. Isoshima, M. Nakahara, T. Ohmi, and K. Machida, Phys. Rev. A 61, 063610 (2000).
- [16] S.-I. Ogawa, M. Möttönen, M. Nakahara, T. Ohmi and H. Shimada, Phys. Rev. 66, 013617 (2002).
- [17] M. Möttönen, N. Matsumoto, M. Nakahara and T. Ohmi, J. Phys.: Condens. Matter 14, 13481 (2002).
- [18] A. E. Leanhardt, A. Görlitz, A. P. Chikkatur, D. Kielpinski, Y. Shin, D. E. Pritchard, and W. Ketterle, Phys. Rev. Lett. 89, 190403 (2002).
- [19] M. Berry, Proc. Roy. Soc. Lond., A392, 45 (1984).
- [20] T. Hirotani, T. Fukuhara, A. Kobayashi, M. Kumakura, Y. Takahashi and T. Yabuzaki, private communication.
- [21] C. V. Ciobanu, S.-K. Yip and T.-L. Ho, Phys. Rev. A 61, 033607 (2000).
- [22] M. Koashi and M. Ueda, Phys. Rev. Lett., 84, 1066 (2000).
- [23] Y. Kawaguchi and T. Ohmi, cond-mat/0402553.

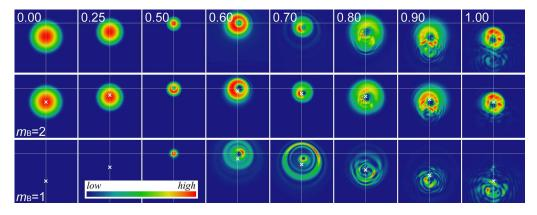


FIG. 1: (Color) Time development of the condensate with $T_{rev} = 4$ ms. The white lines show the coordinate system, the origin of which is the center of the quadrupole field where the vortex formation takes place. Upper panel shows that total density of the condensate. The number in the panel shows the normalized time t/T_{rev} . The middle (lower) panel the density of $m_B = 2$ ($m_B = 1$) component. The cross (×) shows the minimum of the potential for the respective component. Observe that the center of each m_B component follows the minimum of the respective potential and accordingly the center of the the $m_B = 1$ component is below that of the $m_B = 2$ component at $t = T_{rev}$.

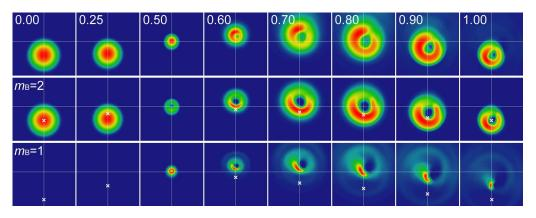


FIG. 2: (Color) Time development of the condensate with $T_{rev} = 2$ ms. See the caption of Fig. 1 for the definition of the symbols. The condensate is pushed up while the potential is deformed by reversing B_z . The $m_B = 1$ component is still above the minimum of its potential at $t = T_{rev}$ so that the center of the component is close to that of the $m_B = 2$ component.

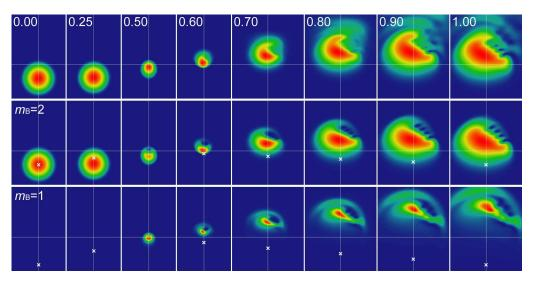


FIG. 3: (Color) Time development of the condensate with $T_{rev} = 1.5$ ms. See the caption of Fig. 1 for the definition of the symbols. The condensate is pushed up by a quick deformation of the potential and the centers of both m_B components are still above the minima of the potentials at $t = T_{rev}$. This is more eminent for $m_B = 1$ component so that the center of the $m_B = 1$ component is above that of the $m_B = 2$ component.