Evolution M anagem ent in a C om plex A daptive System : Engineering the Future

David M D. Sm ith^1 and Neil F. Johnson²

 $^{\rm 1}$ M athem atics D epartm ent, O xford U niversity, O xford, O X 1 2E L, U K .,

² Physics Department, Oxford University, Oxford OX1 3PU, U.K.

(D ated: A pril 14, 2024)

We exam ine the feasibility of predicting and subsequently managing the future evolution of a C om plex A daptive System . Our archetypal system m in ics a competitive population of mechanical, biological, informational or human objects. We show that short-term prediction yields corridors along which the system will, with very high probability, evolve. We then show how small amounts of population engineering' can be undertaken in order to steer the system away from any undesired regimes which have been predicted. Despite the system 's many degrees of freedom and inherent stochasticity, this dynam ical 'soft' control over future risk requires only minim al know ledge about the population's composition.

PACS numbers: 02.50 Le, 87.23 Kg, 89.65 Ef, 05.40 2a

C om plex A daptive System s (CAS) are of great interest to theoretical physicists because they comprise large num bers of interacting components or 'agents' which, unlike particles in traditional physics, m ay change their behavior based on past experience [1]. Such adaptation yields complicated feedback processes at the m icroscopic level, which in turn generate complicated global dynam – ics at the m acroscopic level. CAS also arguably represent the hard' problem in biology, engineering, computation and sociology [1]. D epending on the application dom ain, the agents in CAS m ay represent species, people, bacteria, cells, computer hardware or software, and are typically fairly num erous, e.g. 10^2 10^3 [1, 2].

There is also great practical interest in the problem of predicting and subsequently controlling a Complex A daptive System . Consider the enorm ous task facing a Complex Adaptive System In anager' in charge of overseeing som e com plicated com putational, biological, m edical, sociologicalor even econom ic system . He would certainly like to be able to predict its future evolution with su cient accuracy that he could foresee the system heading towards any 'dangerous' areas. However, prediction is not enough. He also needs to be able to steer the system away from this dangerous regime. Furtherm ore, the CAS-manager needs to be able to achieve this without detailed know ledge of the present state of its thousand di erent com ponents, nor does he want to have to shut down the system completely. Instead he is seeking som e form of soft' control. Unfortunately, his task looks hopeless. E ven in purely determ inistic system swith only a few degrees of freedom, it is well known that highly complex dynam ics such as chaos can arise [3] m aking both prediction and controlvery di cult { for exam ple, the butter-

y e ect' wherein sm all perturbations have huge unpredictable consequences. Consequently, one would think that things would be considerably worse in a CAS, given the much larger num ber of interacting objects. As an additional complication, a CAS may also contain stochastic processes at the microscopic and/or macroscopic levels, thereby adding an inherently random element to the system's dynam ical evolution. The Central Lim it Theorem tells us that the combined e ect of a large number of stochastic processes tends fairly rapidly to a Gaussian distribution. Hence, one would guess that even with reasonably complete know ledge of the present and past states of the system, the evolution would be essentially di usive and hence di cult to control without im posing substantial global constraints.

In this paper, we exam ine this question of evolution m anagem ent for a sim pli ed, yet highly non-trivialm odel of a CAS.W e show that a surprising level of prediction and subsequent control are indeed possible. First we show that with very little know ledge about the system 's past behavior, one can produce corridors (Future-Casts) along which the system will subsequently move, characterized by their width (Characteristic Stochasticity) and their average direction (Characteristic Direction). Although these corridors evolve as the system evolves, at any particular point in time they provide an accurate prediction regarding the subsequent evolution of the system . We then show that if the Future-Cast predicts signi cant future risk, the system's subsequent evolution can be steered to a safer regime via population engineering', i.e. by introducing sm all perturbations to the population's heterogeneity. Despite the many degrees of freedom and inherent stochasticity both at the microscopic and m acroscopic levels, this global control requires only m in in al know ledge and intervention on the part of a CAS manager. For the som ew hat sim pler case of Cel-Jular Autom ata, Israeli and Goldenfeld [4] have recently obtained the remarkable result that computationally irreducible physical processes can becom e com putationally reducible at a coarse-grained level of description. Based on our ndings, one could speculate that similar ideas hold for populations of decision-taking, adaptive agents. We nish the paper by discussing a number of possible practical applications of our ndings.

It is widely believed (see for example, Ref. [5]) that Arthur's ElFarolBarProblem [6] provides a representative toy model for CAS's which comprise a population of

objects competing for som e limited global resource (e.g. space in an overcrow ded area). To make this modelmore com plete in term s of real-world com plex system s, the effect of network interconnections has recently been incorporated [7]. As mentioned later, our present analysis also applies to such networked populations. The ElFarol BarProblem concerns the collective decision-making of a group of potential bar-goers (i.e. agents) who use lim ited global information to predict whether they should attend a potentially overcrow ded bar on a given night each week. The StatisticalM echanics community has adopted a binary version of this problem, the so-called M inority Game (MG) [8, 9], as a new form of Ising model which is worthy of study in its own right because of its highly nontrivial dynam ics. Here we consider a generalized version of such multi-agent binary gam es which (a) incorporates a nite time-horizon T overwhich agents remember their strategies' past successes, to re ect the fact that them ore recent past should have more in uence than the distant past, (b) allows for uctuations in agent num bers, since agents m ight only participate if they possess a strategy with a su ciently high success rate, and (c) allows for a general reward structure thereby disposing of the MG's restriction to autom atically rewarding the m inority [9]. The formalism is applicable to any CAS which can be mapped onto a population of N objects which repeatedly taking actions in some form of global 'gam e'. For sim plicity, we restrict ourselves here to sim ply invoking competition for a limited resource L. Our model therefore incorporates the features typically associated with com plex system s: strong feedback, adaptation, interconnectivity etc. At each tim estep t, each agent m akes a (binary) decision a (t) in response to some global information (t). This global information is a bitstring of length m , and m ay for exam ple represent the history of past global outcom es. The global outcom e at a given tim estep is based on the aggregate action of the agents and the value of the global resource level L. Each agent holds k strategies (com prising a response to every possible history) em ploying the one which would have proved most successful over the last T timesteps. By assigning these random ly to each agent, we minic the e ect of large-scale heterogeneity in the population. The strategy allocation is xed at the start of the game, and can be described by a tensor of rank k or Quenched Disorder Matrix' (QDM) [9]. Adding network connections sim ply has the e ect of redistributing elements within the ${\tt QDM}$. The agents' aggregate action at each timestep t is represented by D (t), and S (t) = S (t 1) + D (t 1) gives the current global output value [10]. Stochasticity arises via coin-tosses at both the microscopic level (to resolve an agent's tied strategies) and the macroscopic level (to resolve any ties when deciding the global outcom e). This stochasticity in plies that for a given QDM, the system 's output is not unique. In short, the future evolution of the system results from the time-dependent

interplay of tim e-dependent determ inistic and stochastic processes. W e refer to the set of all possible future trajectories of the gam e's output at t 1 tim esteps in the future, as the Future-C ast distribution.

The gam e's dynam ics can be transferred into a tim ehorizon space t spanned by all possible combinations of the last m + T global outcom es (or equivalently, the winning actions) [9]. For a binary game, t has dimension 2^{m+T} . For any given time-horizon state t in this space, there exists a unique score vector G (t) whose elem ent G_R (t) is the score for strategy R at time t. Each time a particular time-horizon state is reached, the actions of the agents holding strategies whose scores are not tied, or agents holding tied strategies which prescribe the same action, will necessarily be the same. In addition, the num ber of rem aining agents (i.e. those holding tied strategies prescribing di erent actions, which need to be resolved via a coin-toss) will also be the same. Subsequently, the probability distribution of D (t) will be identical each tim e this tim e-horizon state occurs. The probabilities associated with the global outcom es which represent the transitions between these time-horizon states are also static. Hence it is possible to construct a M arkov Chain description for the evolution of the probabilities P ($_{t}$) for these tim e-horizon states:

$$P(t) = \underline{T} P(t_1):$$
(1)

The transition matrix \underline{T} is time-independent and sparse since there are only two possible global outcom es for each state. The number of non-zero elements in the matrix is $2^{(m + T + 1)}$. These values can be generated directly thus from the QDM [12]. It is straightforward to obtain the stationary state solution of Eq. (1) in order to calculate the system 's tim e-averaged m acrosopic quantities. Generating the Future-Cast probability distributions involvesm apping from the internal (tim e-horizon) state dynamics of the system to its global output. This requires (i) the probability distribution of D (t) for a given tim ehorizon T, (ii) the corresponding global outcom e for a given D (t), and (iii) an output generating algorithm expressed in term s of D (t). We know that in the transition m atrix, the probabilities represent the sum m ation over a distribution which is binom ial in the case where the agents are limited to two possible decisions. Using the output generating algorithm, we can construct an adjacency matrix _ to the transition matrix \underline{T} , with the sam e dim ensions. The elements of _ contain probability functions corresponding to the non-zero elements of the transition m atrix, together with the discrete convolution operator. For the increm ental algorithm described above, we de ne and use a convolution operator such that (f g) j $f_{j=1}^{1}$ f(i j) g(j) (see Ref. = [12] for full mathematical details). Consider an arbitrary timestep in the game, and label it as t = 0 for convenience. The adjacency matrix can then be applied to

a vector &(S;t=0), where the element of &(S;0) corresponding to the current time-horizon state comprises a probability distribution function for the current output value. Since &(S;t) = $_^{t}$ (S;0), the Future-Cast at t tim esteps in the future, (S;t), is given by:

$$(S;t) = \sum_{\substack{2 \leq X^{+T} \\ k_{1} \leq 1}}^{2 \leq X^{+T}} \&_{i} (S;t): \qquad (2)$$

Due to the state dependence of the Markov Chain, this Future-Cast probability distribution is non-Gaussian. Consider t = 1. Since we are not interested in transients, we really need a 'steady state' form $_1 =$ (S;1) 1 representing a time-average over an in nitely long period. Fortunately, we have the steady state solutions of P () = \underline{T} P () which are the (static) probabilities of being in a given state at any time. By representing these probabilities as the appropriate functions, we can construct an initial vector _, which is equivalent to & (S;0) [12]. Hence we can generate the Characteristic Future-Cast 1, describing the characteristic behavior of the Future-Cast projected forward from a general time t, for a given QDM. The element $_{i}$ is simply the point (0;P_i()). Characteristic Future-Casts for any number of tim esteps t 1 into the future, can be generated by simply premultiplying _ by __t: i.e. use Eq. (2) with $\underline{\&} = \underline{t}$. Hence the Characteristic Future-Cast over t tim esteps is simply the Future-Cast of length t from all the $2^{m + T}$ possible initial states, with each contribution being given the appropriate weighting factor. Note that + is not equivalent to the convolution of 1 with itselft times, and hence is not necessarily Gaussian. In other words, the Central Limit Theorem does not provide a good estim ate of the future behavior of the system . The system is only quasi-di usive at best.

Figure 1 shows a typical example of the evolution of the Future-Cast at t tim esteps ahead of the present tim estep (which we label t = 0). The Future-Cast acts to provide non-Gaussian 'corridors' along which the system subsequently evolves. The reason for the non-di usive behavior is that, unlike the standard binom ial paths set up during a simple coin-toss experiment, not all paths are realized at every tim estep. The stochasticity generated at a given tim estep, and hence the possible future paths, are conditional on the system 's past history. Now suppose that an externalCAS m anager decides it dangerous for the system to have a large positive S (t) for t > 0. Figure 2 shows the corresponding QDM for t < 0, together with the QDM perturbation which the system manager decides to introduce at t = 0. Such population engineering' can be achieved by switching on/o , rewiring or reprogram m ing a group of agents in a situation where the agents are accessible objects, or by introducing som e form of communication channel { or even a more evolutionary approach whereby a sm all subset of agents ('species') are removed from the population and a new subset added

3

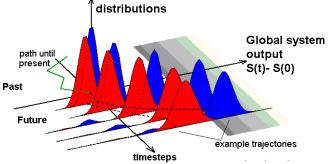


FIG.1: Evolution of the unperturbed Future-Cast probability distribution (blue solid) during a typical run of a gam e with the Quenched Disorder Matrix (QDM) of Fig. 2. The region of large positive deviation S (t) is considered dangerous territory. Red distributions show corresponding evolution following a minor QDM perturbation (i.e. population engineering of Fig. 2) introduced at t = 0. Examples of future trajectories also shown. Note that t = 0 labels an arbitary tim estep chosen after initial transients have disappeared.

to replace them . This evolutionary mechanism need neither be completely deterministic (i.e. knowing exactly how the form of the QDM changes) nor completely random (i.e. a random perturbation to the QDM). In this sense, it seem squite close to som em odern ideas of biologicalevolution, whereby there is some purpose mixed with som e random ness. Figure 1 shows the impact that this relatively m inor perturbation has on the Future-Cast. In particular, the system gets steered 'away from danger' (i.e. toward smaller S (t) values). Note that a substantial reduction in future risk has been achieved without needing to know the microscopic details of each agent's individual strategies, since each QDM corresponds to a m acrostate in the physical sense: i.e. it is only the aggregate number of agents holding each strategy pair which m atters, not what an individual agent is holding.

Engineering an appropriate QDM perturbation involves understanding the interplay between the (i) the m ean of the Future-Cast distribution, referred to as the Characteristic Direction which acts as a 'drift' in terms of the future output signal, and (ii) the spread in the Future-Cast distribution, referred to as the Characteristic Stochasticity which acts as hoise' in terms of the future output signal. Figure 3 shows how these quantities vary for di erent QDM s for the illustrative case of m = 1 with a small population. This indicates the effects of adding such a population as a perturbation to an unbiased system . In order to reliably steer S (t) toward larger/sm aller values, the Characteristic Direction must be much larger than the Characteristic Stochasticity. As shown, the perturbation must therefore be biased

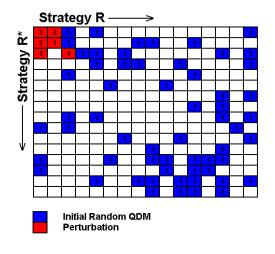


FIG. 2: The unperturbed Q uenched D isorder M atrix QDM (blue) and its perturbation (red) used to generate Fig. 1. The i-j coordinates represent strategy labels for the k = 2 strategies per agent, R and R. These binary strategies R and R are ordered according to their decimal equivalent. Here m = 2. The value in each box represents the number of agents assigned that particular pair of strategies during the initial random allocation. An empty bin in plies no agent holds that particular strategy pair.

toward the upper-left/low er-right half of the QDM (but not both). This means that the perturbed population is less adaptive than the unperturbed one (i.e. more agents hold two identical strategies) and less heterogenous (i.e. more agents populate the same region of the QDM). This observation explains why the QDM perturbation of Fig. 2 had the desired steering e ect shown in Fig. 1. By contrast for perturbations which are unbiased in term softhe upper-left/low er-right half of the QDM, the Characteristic D irection is zero and hence there is no net steering, while the Characteristic Stochasticity is now large. These e ects can be understood in term soft row d-Anticrow d form ation in the strategy space [8, 9].

Finally, we give some examples to justify why we think our C om plex-A daptive-System s control problem is so generic. Next-generation aircraft wings may contain thousands of autonom ousm in i- apsplaced along the rear of a wing [11]. D enoting the binary actions of each m in i-

ap as up' and down', and rewarding aps for their actions given the 'resource level' L (e.g. the plane's current tilt), Fig. 3 shows that one can simply switch on a small number of additionalm ini aps in order that the aircraft then m oves autonom ously in a given direction. This is achieved without requiring sophisticated control of individual m ini aps, or inter-m ini ap communication [11]. In hum an health, there is a possible application in socalled dynam ic diseases. For example, Epilepsy is a dynam ic disease involving sudden changes in the activity of m illions of neurons. O urw ork raises hopes that one could

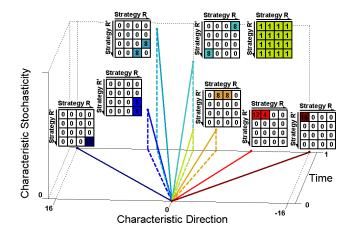


FIG.3: Characteristic D inection and Characteristic Stochasticity, for illustrative QDM s with m = 1 and k = 2. Results are shown for t = 1 timesteps into the future.

develop a relatively non-intrusive brain de brillator' using brief electrical stimuli over a sm all part of the brain, rather than intrusive control over each and every one of the constituent agents (i.e. neurons). In the area of cancer therapy, the tum or to be eradicated com prises a population of cancerous and norm al cells which compete for a lim ited resource (i.e. oxygen in blood supply, and space to grow). It is possible that by understanding how the overalltum or cell population behaves, one could do som e population engineering of a sm all group of the m alignant cells in order to steer the tum our toward benign status. Even in the imm une system, where the body supposedly self-regulates itself as a result of the interaction of hundreds of di erent biological processes (agents), and where the corresponding 'steering wheel' rem ains unknown, our work suggests that one m ight be able to engineer one part of the system so that it boosts or suppresses the overall immunological activity level. In a nancial setting, where intervention in a market costs money, one could im agine that an external regulator could use our analysis to steer a particular market indicator or exchange rate into a desired range without having to invest huge am ounts of m oney. Further details of these applications will be published elsewhere. In short, we believe that the present problem lies at the heart of com plex system s science both in term s of fundam ental non-linear dynam ical behavior and the consequences for practical safety m anagem ent.

DMDS thanksRoyalBank of Scotland for funding under an EPSRC Case studentship. We are grateful to Prof. Ilan Kroo and Dr. David Wolpert for suggesting the aerospace application.

- [2] D.H. Wolpert, K. W heeler and K. Tumer, Europhys. Lett. 49, 708 (2000).
- [3] S. Strogatz, Nonlinear Dynamics and Chaos (Addison-W esley, Reading, 1995).
- [4] N. Israeliand N. Goldenfeld, Phys. Rev. Lett. 92, 074105 (2004).
- [5] J.L. Casti, W ould-be W orlds (W iley, New York, 1997).
- [6] B. Arthur, Amer. Econ. Rev. 84, 406 (1994); Science 284, 107 (1999); N F. Johnson, S. Jarvis, R. Jonson, P. Cheung, Y R. Kwong, and P M. Hui, Physica A 258 230 (1998).
- [7] M.Anghel, Z.Toroczkai, K.E.Bassler, G.K roniss, Phys. Rev.Lett.92,058701 (2004); S.G ourley, S.C.Choe, N.F. Johnson, and P.M.Hui, Europhys.Lett. (2004), in press; S.C.Choe, N.F.Johnson, and P.M.Hui, Phys.Rev.E (2004), in press; T.S.Lo, H.Y.Chan, P.M.Hui, and N. F.Johnson, Phys.Rev.E (2004) in press.
- [8] D. Challet and Y.C. Zhang, Physica A 246, 407 (1997); D. Challet, M. Marsilli, and G. Ottino, cond-

m at/0306445; N F. Johnson, S.C. Choe, S. Gourley, T. Jarrett, and P M. Hui, in Advances in Solid State Physics Vol. 44 (Springer, Heidelberg, 2004), p. 427. See also http://www.unifr.ch/econophysics.

- [9] W e originally introduced the nite tim e-horizon M G, plus its grand canonical' variable-N and variable-L generalizations, to provide a m inim almodel for nancial m arkets. See M L. Hart, P. Je eries and N F. Johnson, Physica A 311, 275 (2002); M L. Hart, D. Lamper and N F. Johnson, Physica A 316, 649 (2002); D. Lamper, S. D. How ison, and N. F. Johnson, Phys. Rev. Lett. 88, 017902 (2002); N F. Johnson, P. Je eries, and P M. Hui, Financial Market C om plexity (O xford University Press, 2003). D. Challet, A. Martino, M. Marsili, I. Castillo also recently studied this nite tim e-horizon M G m odel (condm at/0407595).
- [10] This approach can be used to generate equivalent results for any of the system's outputs (e.g. number of agents participating).
- [11] See I. K roo's work at http://aero.stanford.edu/People/kroo.html and D. W olpert's work at http://ic.arc.nasa.gov/ dhw/.
- [12] See http://wwwmaths.oxac.uk/ smithdm/transferpdf