Therm opower of the Hubbard model: E ects of multiple orbitals and magnetic elds in the atom ic lim it

Subroto M ukerjee Department of Physics, Princeton University (Dated: March 22, 2024)

We consider strongly-correlated systems described by the multi-orbital Hubbard model in the atom ic lim it and obtain exact expressions for the chem ical potential and them opower. We show that these expressions reduce to the Heikes form ula in the appropriate lim its ($k_B T = U$) and ($k_B T = U$) and obtain the full temperature dependence in between these regimes. We also investigate the elect of a magnetic eld introduced through a Zeem an term and observe that the therm opower of the multi-orbital Hubbard model displays spikes as a function of magnetic eld at certain special values of the eld. This elect might be observable in experiments for materials with a large magnetic coupling.

PACS num bers: 71.10 Fd, 72.15 J

I. IN TRODUCTION

The therm opower of strongly correlated materials has received a lot of attention following the observation of a very large therm opower at room tem perature in $NaCo_2O_4$ [1]. These and other similar materials can be described by single orm ulti-orbital Hubbard models with strong interactions. Several measurements of the therm opower of organic systems have been also carried out and the results were found to be describable by m odels of strongly interacting electrons on a lattice [2, 3]. In these models, the hopping energies were assumed to be much sm aller than the correlation energies and tem peratures. This limit is the so-called atom ic limit. The e ects of strong correlations on the therm opower has been studied in the whole range described by the atom ic lim it earlier for the single band H ubbard m odel [4]. The therm opower of the multi-orbital Hubbard model has also been studied earlier, but only in the low and high tem perature lim its of the atom ic lim it [5, 6]. In these lim its, the therm opower is essentially the entropy carried per unit charge and can be calculated from therm odynam ics alone without using the heat and charge currents of the system . A calculation over the entire atom ic lim it for the multi-band Hubbard m odelas done in this paper requires explicit form s for the charge and heat currents which are derived later. O ther approaches to the calculation of the therm opower in these system s involve techniques such as dynam icalm ean-eld theory [7, 8] and exact diagonalization [9].

O ibital degeneracy has a signi cante ect on the therm opower of a system. The increased entropy coming from the larger phase space due to the orbitals serves to enhance the therm opower. Such an e ect has indeed been observed in LaC rO₃ and LaM nO₃ where the degeneracy of the 3d orbitals causes an enhancem ent of therm opower [10, 11]. O ibital degeneracy has also been considered as a candidate to explain the high therm opow er of the cobaltates [12]. The presence of m any orbitals how ever brings up issues of H und's rule coupling and energy level splitting which com plicate the study of them oelectric transport. These e ects are very di cult to take into account analytically if one is interested in calculating the tem perature dependence of the therm opower and have only been studied num erically [12]. The H ubbard m odel without H und's rule coupling does how ever lend itself to analytic treatm ent in the atom ic lim it as will be dem onstrated.

The elects of interaction on the therm opower beyond the atom ic lim it have been considered analytically for a single band H ubbard m odel in certain cases. O guri and M aekawa [13] studied the U = 1 m odel near half lling using a retraceable path approximation and Sta ord [14] used the B ethe ansatz to study the therm opower at low temperatures near half lling for the H ubbard chain. M ore recently, P aul and K otliar [15] have calculated the therm opower in the H ubbard m odel in the in nite dimensional lim it. The absence of an elecient large U perturbation theory for the H ubbard m odel m akes the calculation of the therm opower and other transport coel cients dif-

cult in the presence of strong correlations. The atom ic lim it is thus most am enable to transport calculations in nite dimensions for a large range of tem peratures and carrier densities.

A magnetic eld is expected to suppress the therm opower by lifting the degeneracy of levels and reducing the entropy. Such an e ect has recently been observed experim entally in NaCo₂O₄ [16] where the magnetic eld lifts the spin degeneracy of the carriers drastically reducing the therm opower. The e ect is expected to be more pronounced in the presence of orbital degeneracy. The magnetic eld a ects not just the entropy but also that part of the therm opower which arises from a consideration of transport in the system. It will be shown that one sees spikes in the therm opower at certain special values of the magnetic eld when that e ect is considered.

In section II, we treat the single band H ubbard m odel in a magnetic eld and get exact expressions for the chem ical potential and therm opower. We show that the

E lectronic address: m ukerjee@ princeton.edu

expression for the therm opower has particle-hole sym m etry and reduces to that obtained by a consideration of free spins in the $U = k_B T$ 1 lim it. Section III deals with the multiple orbital Hubbard model. Here we consider a system with degenerate orbitals and no H und's rule coupling and derive expressions for the therm opower and fugacity as a function of tem perature. We obtain the appropriate particle-hole sym m etric H eikes expressions by considering the two $\lim its U = k_B T$ 1 and $U = k_B T$ 1. Finally, in section IV, we consider the multi-orbital Hubbard model in the presence of a magnetic eld. We notice the appearance of spikes for certain special values of the magnetic eld and dem onstrate how this follows as a consequence of energy conservation.

II. SINGLE ORBITAL HUBBARD MODEL IN A MAGNETIC FIELD

The Hamiltonian we wish to consider is X X X X

$$H = t c_{j}^{+} c_{j+1} + h c + U n_{j"} n_{j\#} + gB (n_{j"})$$

$$j j$$
(1)

where t is the hopping parameter, U the interaction, g the Zeem an coupling and B, the magnetic eld. The index j runs over all the sites in the chain. The Ham iltonian as written corresponds to a single orbital H ubbard chain with a magnetic eld that couples to the carriers through only a Zeem an term. We note that all calculations in the atom ic lim it are carried out to lowest order in the hopping t (order t^2) and to this order, the results are the same for higher dimensional lattices, there is a term in the Ham iltonian arising from the magnetic eld that couples to the hopping t to be easily and the magnetic eld that couples to the carriers through in the Ham iltonian arising from the magnetic eld that couples to the hopping parameter. This term can also be neglected to lowest order in perturbation theory in the atom ic lim it. The expressions for the charge and heat current operators J_e and J_Q are given by

$$J_{e} = \lim_{k! 0} \frac{q}{\sim k}^{X} [h_{j}; H e^{ikja}]$$
(2)
$$J_{Q} = \lim_{k! 0} \frac{1}{\sim k}^{X} [h_{j}; H e^{ikja}]$$

where n_j and h_j are the local charge and energy densities, a, the lattice constant and q, the charge of a carrier. For the Ham iltonian given by Eqn. 1, the currents are

$$J_{e} = \frac{qat^{X}}{i^{*}} c_{j}^{*} c_{j 1} c_{j 2}^{*} c_{j+1}$$
(3)

$$J_{Q} = \frac{at^{X}}{i^{*}} (c_{j}^{+} c_{j1} + c_{j1}^{+} c_{j1} + c_{j1}^{+}) (U n_{j1} + g B) + \frac{at^{2}}{i^{*}} (c_{j1}^{+} c_{j2} + c_{j1}^{+} c_{j2} + c_{j1}^{+})$$

$$(4)$$

Here $g_{*} = g$ and $g_{\#} = g$. The therm opower is given by

$$S = \frac{L_2 = L_1 + = q}{T}$$
 (5)

where T is the temperature and the chemical potential. The coe cients L_2 and L_1 are proportional to the Peltier coe cient and conductivity respectively and are given by the K ubo form ulae.

$$L_{1} = \frac{\substack{R_{1} \\ 0} d \operatorname{Tr}[e^{-(H - N)} (J_{e}J_{e}() + J_{e}J_{e}())]}{\operatorname{Tr}[e^{-(H - N)}]}$$
(6)

$$L_{2} = \frac{\prod_{0}^{R_{1}} d \operatorname{Tr}[e^{-(H-N)} (J_{Q} J_{e}() + J_{e} J_{Q}())]}{\operatorname{Tr}[e^{-(H-N)}]}$$
(7)

N~ is the number of carriers and $~=~1{=}k_{\rm B}\,T$. The time shifted current operators are given by $n_{i\#})$

$$J () = e^{H} J e^{H}$$
 (8)

It should be noted that both L_1 and L_2 are in nite in the atom ic lim it but their ratio is not. This is because the decays of the current-current correlation functions are assumed to be the same in both the heat and charge channels. This assumption presumably breaks down in the lim it where real dissipation is introduced at higher orders of t=U. The procedure outlined from here on is similar to the calculation by Beni [4] in the absence of a magnetic eld. We calculate the coe cients L_1 and L_2 to low est order in t (order t^2) and keep the hopping param eter in the calculation only in the current and not the exponential factors. W e can also neglect the second term in the expression for the heat current Eqn. 4. The nearest neighbor hopping allow s us to take the trace over only a pair of nearest neighbor sites (1 and 2) with the constraint of energy conservation n_2 = n₁ . The resultant expression for the therm opower is

$$S = \frac{k_{B}}{q} \frac{U x^{2}}{e^{U} + x^{2}} + gB \tanh(gB) \frac{x^{2} e^{U}}{x^{2} + e^{U}} \ln x$$
(9)

x = e is the fugacity and can be obtained from the equation

$$\frac{\Theta Z}{\Theta x} = \frac{Z}{x}$$
(10)

where $Z = Tre^{(H N)}$ is the partition function and is the carrier density, with half-lling corresponding to = 1. In the present case, x is the root of a quadratic equation and is given by

$$x = \frac{(1)\cosh(gB) + (1)^{2}\cosh^{2}(gB) + (2)e^{U}}{(2)e^{U}}$$
(11)

The rst two terms of the expression for the therm opower Eqn 9 correspond to the contribution form transport and the third term corresponds to the entropy. The temperature dependence is given by the rst two terms which disappear in the Heikes lim it. In the lim it of large $\frac{U}{k_B T}$, the therm opower reduces to

$$S = \frac{k_B}{q} \left[\frac{\ln}{\left| \frac{\ln (1)}{2} \right|^2} \right] \frac{\ln f2 \cosh (gB)g + gB \tanh (gB)}{\left| \frac{1}{2} \right|^2}$$
(12)

for < 1 and

$$S = \frac{k_{B}}{q} \left[\frac{\ln(1)}{\log \left\{ z - \frac{1}{2} \right\}} + \frac{\ln f 2 \cosh(gB)g}{\ln \left\{ z - \frac{1}{2} \right\}} \frac{gB \tanh(gB)}{g} \right]$$
(13)

for > 1.

where the rst term corresponds to the con gurational entropy and the second term gives the spin entropy corresponding to free spins. The full temperature dependence is shown in Fig. 1. We can see that the therm opower is particle-hole symmetric and disappears at half lling (=1). For low and high values of the carrier density, the therm opower goes down in m agnitude with increasing magnetic eld (or decreasing temperature) corresponding to the reduction of entropy. For intermediate values, the therm opower changes sign going from particle like to hole like or vice versa because of the elect of the transport term. Indeed, the transport term can cause a change in the sign of the therm opower as a function of temperature even in the absence of a magnetic eld [4]. This elect is suppressed as one approaches the Heikes lim it.

III. MULTIPLE ORBITAL HUBBARD MODEL

Let us now look at the multiple orbital Hubbard model. We assume that every site has a set of degenerate levels for the carriers and there is a probability for a carrier to hop from a level on one site to any level on an adjacent site. In addition, the carriers interact with all other carriers on the same site with an interaction strength U.A more general model would include dierent interaction strengths for each set of orbitals and exchange energies (Hund's rule couplings). However such a model is not easy to treat analytically even at the atom ic level and we consider this simplier ed model which still captures a lot

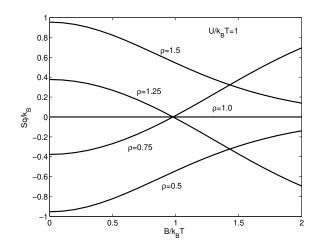


FIG. 1: Therm opower as function of magnetic eld for the single band H ubbard m odel. The curves are sym m etric about half lling = 1 and the therm opower goes down with applied eld for low and high carrier concentrations. For interm ediate values, the therm opower changes sign with eld.

of the essential physics. O ur H am iltonian is thus

$$H = \begin{array}{c} X \\ H = \begin{array}{c} & t \\ & c_{j}^{+} \\ & c_{j+1} \\ & + \frac{U}{2} \\ & & i \\ & + \frac{U}{2} \\ & & n_{j} \\ & & n_{j} \\ & & n_{j} \\ & & i \end{array}$$
(14)

The currents are once again given by Eqn. 3 and in this case are

$$J_{e} = \frac{qa}{i^{*}} \int_{j}^{X} t c_{j+1}^{+} c_{j} t c_{j}^{+} c_{j+1}$$
(15)

$$J_{Q} = \frac{Ua \bigotimes_{i \sim}^{6} X}{\sum_{j \neq 1}^{7} (t c_{j+1}^{+} c_{j} t c_{j}^{+} c_{j+1}) n_{j+1}} + \frac{a}{i \sim} X + t c_{j+2}^{+} c_{ja} t t c_{j}^{+} c_{j+2}$$

Here , and are orbital indices while and $^{\rm 0}$ are spin indices. The K ubo form ulae Eqns. 6 and 7 give the following upon reduction of the problem to a trace over two sites as before.

$$\frac{L_2}{L_1} = \frac{I_2}{I_1}$$
(17)



$$I_{1} = Tr \beta (fn_{1_{1}}; n_{2_{2}}g) \qquad f \qquad f \qquad n_{1})^{2}]$$
(18)

+ $\frac{1}{2} X$ (t $c_{j+1}^{+} \circ c_{j} \circ t c_{j}^{+} \circ c_{j+1} \circ)n_{j+1}$

$$I_{2} = Tr \beta (fn_{1_{1}}; n_{2_{2}}g) U f \dagger j f(n_{2} n_{1})^{2} n_{2} + j f(n_{2} \circ n_{1} \circ)^{2} n_{2} g]$$
(19)

and the traces have to be perform ed subject to the constraint that

$$U(n_{1} + n_{1} \circ n_{2} + n_{2} \circ) = 0$$
(20)

 $e^{0} e^{0} e^{0}$

which is just the condition of energy conservation that says that the number of carriers on any two sites participating in a hop should be the same. We have used the fact that t = t in the above expressions. In order to perform the traces, we make a further sim plifying assumption that t = t for all and . W ith this sim pli cation, we are able to obtain the exact expression

$$S = \frac{k_{B}}{q} - \frac{U \frac{P_{2N-1}}{n=0} n \frac{2N-1}{n} \frac{2N-1}{x^{2n+1}} \frac{2}{x^{2n+1}} e^{-n^{-2}U}}{n x^{2n+1}} - \ln x$$
(21)

where N is the number of orbitals per site and the fugacity x is given from Eqn.10 by

$$\hat{X}^{N}$$
 2N (n)e $U^{n(n-1)=2}$ $x^{n} = 0$ (22)

It is straightforward to show that the above equation has exactly one non-negative root for all values of . For U $$k_{\rm B}\,T$, we obtain

$$x = \frac{1}{2N(1)}$$
 (23)

which is positive only for < 1 thereby preventing double occupancy. This gives us them ulti-orbital Heikes form ula

$$S = \frac{k_B}{q} \left[\frac{\ln}{\{z_{\text{con gurational}}} \right] \left[\frac{\ln 2}{\{z_{\text{con gurational}}} \right] \left[\frac{\ln 2}{\{z_{\text{con gurational}}} \right] \frac{\ln 2}{\{z_{\text{con gurational}}} \right]$$
(24)

It should be noted that Eqn. 21 is particle-hole symmetric about half lling = N. For < N, the transport part ($L_2=L_1$) goes to zero in the U=k_B T 1 limit. For > N, however, the contribution of the transport part has to be considered in addition to the entropic part and only a proper addition gives the right Heikes limit. For

3

(16)

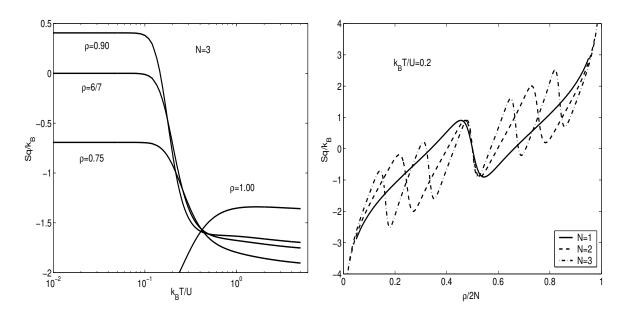


FIG.2: (Left) Them opower plotted as a function of $k_B T=U$ for di erent values of less than half lling for N = 3. The them opower goes to zero in the limit of small $k_B T=U$ for = 6=7 and is of opposite sign for values of above and below this value. The curve for = 1:2 diverges in this limit. (Right) Them opower plotted as a function of =2N for different values of N. The them opower is non-monotonic and oscillates with the num ber of maxim a on either side of half-lling (=2N = 1) equal to the number of orbitals. These

oscillations go away in the lim it of large $k_B T=U$ when all the curves collapse onto a single curve given by Eqn. 27.

> N, we obtain

$$S = \frac{k_{B}}{q} \left[\frac{\ln (2N)}{\cos qurational} \right] \frac{\ln (2N + 1)}{\sin q} \left[\frac{\ln 2}{12} \right] \frac{\ln N}{12} \frac{1}{12} \frac{\ln N}{12} \frac{1}{12} \frac{1}{12$$

S is thus nite only for 2N = 1 if > N. For values of between 1 and 2N = 1, the therm opower is divergent in this limit except at half lling (= N) where it is identically zero. In the opposite limit U $k_B T$, one obtains

$$x = \frac{1}{2N}$$
 (26)

The therm opower in this lim it is

$$S = \frac{k_B}{q} \ln \frac{2N}{(27)}$$

where all values of between 0 and 2N give a nite therm opower. Eqn. 27 is the so-called generalized Heikes

IV. MULTIPLE ORBITAL HUBBARD MODEL IN A MAGNETIC FIELD

We now consider a multiple orbital Hubbard model in the presence of a magnetic eld. Once again, the eld

form ula previously obtained through direct com binatrics [5, 9]. The expression for the therm opower in this lim it is explicitly particle-hole symmetric since the contribution to the therm opower for all values of comes only from the entropic term. The tem perature dependence between the two lim its considered above is given by Eqn. 21. The therm opower changes sign as a function of 11ing both below and above half-lling. Fig.2 shows the dependence of therm opower on tem perature and carrier concentration for N = 3. Below half lling, the thermopower changes sign at = 2N = (2N + 1) which for N = 3 is = 6=7, for sm all $k_B T = U$ and always remains negative for sm all $k_{\rm B}$ T =U . Thus the curves with $~>~6{=}7$ change sign as a function of the parameter $k_B T = U$. It can also be seen that the curves are not monotonic at a xed value of kg T=U with =2N and display oscillations. The num ber of maxim a on either side of half-lling (=2N = 0.5) is equal to the num ber of orbitals. The oscillations disappear in the lim it of large $k_B T = U$ and all the curves collapse onto a sm ooth curve as given by Eqn. 27.

is introduced through a Zeem an term , which couples dif-

ferently to dierent orbitals. The Hamiltonian for such a system is

where the heat current now picks up an additional contribution from the transport of magnetic energy in the same way as Eqn. 4. Once again, the therm opower is given by Eqns. 5, 6, 7 and 17 where

$$I_{1} = Tr \beta (fn_{1_{1}}; n_{2_{2}}g) \quad j = j^{2} (n_{2} n_{1_{1}})^{2}]$$
(31)

U (n₁

The charge and heat current operators are given by

$$J_{e} = \frac{qa}{i^{*}} \int_{j}^{X} t c_{j+1}^{+} c_{j} t c_{j}^{+} c_{j+1}$$
(29)

+ g B) +
$$\frac{1}{2} \int_{j}^{X} (t c_{j+1}^{+} \circ c_{j} \circ t c_{j}^{+} \circ c_{j+1} \circ)n_{j+1} \int_{5}^{7}$$

3

and

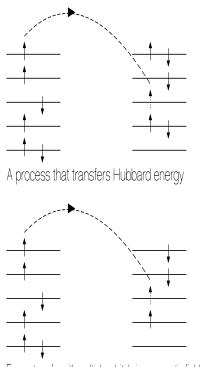
$$I_{2} = Tr \left[B \left(fn_{1}, r_{2}, g\right)f + f(n_{2}, n_{1}, r_{2}, g)f + f(n_{2}, n_{1}, r_{2}, g)f + f(n_{2}, n_{1}, r_{2}, g)f + f(n_{2}, r_{2}, r_{1}, r_{2}, g)f + f(n_{2}, r_{2}, r_{2}, r_{2}, g)f + f(n_{2}, r_{2}, r_{2}, r_{2}, r_{2}, g)f + f(n_{2}, r_{2}, r$$

after reducing the problem to a trace over two sites. The constraint on the trace is

This constraint di ers from the one in Eqn. 20 by the last term involving the magnetic eld. This has interesting consequences as it produces spikes in the thermopower as shown in Fig. 4 at certain integer values of the magnetic eld. This can be understood as follows: The constraint on the trace is just a statem ent of the conservation of energy. W ithout a magnetic eld, all the orbitals are degenerate and the conservation of energy condition in plies that the num ber of carriers on the two sites participating in a hop should be the sam e because the only energy involved is the Hubbard energy. In the presence of a magnetic eld, the degeneracy of the levels is lifted and now the energy that has to be conserved is a combination of the Hubbard energy and the magnetic energy. The constraint condition Eqn. 32 reduces to Eqn. 20 except for special values of the magnetic eld

when $(g \ g \)B = U$ is an integer. This involves two di erent kinds of orbitals (and) where the Zeem an energy transferred is equal to the negative of the transferred H ubbard energy. This transfer can take place only through two di erent kinds of orbitals because the hops are spin conserving and hence such spikes will not be observed in a system with just one kind of orbital. This is illustrated in Fig. 3.

The spikes shown in Fig. 4 could be observed in experim ents provided the magnitude of the Zeem an coupling is large. This is likely to happen in compounds with heavy transition and actinide metalions such as the ruthenates and uranium based compounds where the strongly correlated electrons involved in transport are in the forbital. The spikes in an actual experiment will be broadened due to thermale ects such as coupling with phonons or some other excitations which will relax the energy conservation constraint. The e ect of phonons on therm opower in strongly correlated system s has been investigated earlier in a di erent context [17].



Energy transfer with multiple orbitals in a magnetic field

FIG.3: (Left) Energy conservation in the absence of a m agnetic eld. The Hubbard energy has to be conserved and hence the total number of carriers on the sites participating in the hopping process has to be the same. (R ight) Energy conservation with a magnetic eld. The Hubbard energy and m agnetic energy have to be conserved together and thus the number of carriers need not be the same on the two sites anym ore. The di erence in Hubbard energy can be compensated by the gain in magnetic energy because of the di erent coupling strengths of the orbitals involved in the hop.

V. CONCLUSIONS AND COMMENTS

We have studied the therm opower in the atom ic limit in the presence and absence of a magnetic eld in the single and multiple orbital Hubbard model. We obtained exact expressions for the therm opower and chem – ical potential and obtained the full tem perature dependence of these quantities between the strong correlation $U = k_B T$ 1 and high tem perature $U = k_B T$ 1 limits where they reduce to the corresponding Heikes form ulae previously obtained using combinatric arguments. The therm opower of the multiple orbital system shows spikes as a function of magnetic eld for certain special values of the magnetic eld due to a transfer of commensurate

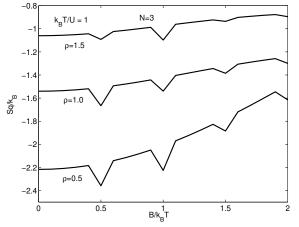


FIG.4: Them opower as a function of magnetic eld for the multiple band Hubbard model with N = 3. The values of the coupling constant are $g_{1\#} = 3=2;g_{1\#} = 1=2;g_{1\#} = 1=2;g_{1\#} = 1=2;g_{1\#} = 1=2;g_{1\#} = 1=2;g_{1\#} = 1=2;g_{1\#} = 3=2$. The therm opower consequently has spikes as a function of the magnetic eld at special values of the eld as explained in the text. The seem ingly nite width of the spikes in the gure is due to the discrete nature of the points in the plot.

Zeem an energy along with the Coulomb energy during hopping processes. We conjecture that it might be possible to observe these spikes in some form in complexes of higher transition m etal ions.

A cknow ledgm ents

The authorwould like to thank D avid H use and Vadim O ganesyan for enlightening discussions and review ing the m anuscript.

- [1] I.Terasaki, Y.Sasago, and K.Uchinokura, Phys. Rev.B 56, R12685 (1997).
- [2] A.J.Epstein, J.S.M iler, and P.M. Chaikin, Phys. Rev. Lett. 43, 1178 (1979).
- [3] J.F.Kwak, G.Beni, and P.M.Chaikin, Phys. Rev. B 13, 641 (1976).
- [4] G.Beni, Phys. Rev. B 10, 2186 (1974).

- [5] P.M. Chaikin and G. Beni, Phys. Rev. B 13, 647 (1976).
- [6] D.B.Marsh and P.E.Parris, Phys. Rev. B 54, 7720 (1996).
- [7] G. Palsson and G. Kotliar, Phys. Rev. Lett. 54, 7720 (1998).
- [B] J. Merino and R. H. Mckenzie, Phys. Rev. B 61, 7996 (2000).

- [9] W. Koshibae and S. Maekawa, Phys. Rev. Lett. 87, 2336603 (2001).
- [10] R.Ra aelle, J.S.Shapiro, H.U.Anderson, P.E.Parris, and D.M.Sparlin, Ceram ic Trans. 24, 239 (1992).
- [11] J.W .Stevenson, M.M. Nasrallah, H.U.Anderson, and D.M.Sparlin, J.Solid State Chem. 102, 175 (1993).
- [12] W . Koshibae, K. Tsutsui, and S. Maekawa, Phys. Rev. B 62, 6869 (2000).
- [13] A.Oguriand S.M aekawa, Phys.Rev.B 41, 6977 (1990).
- [14] C.A.Sta ord, Phys.Rev.B 48,8430 (1993).
- [15] I. Pauland G. Kotliar, Phys. Rev. B 67, 115131 (2003).
- [16] Y. W ang, N. S. Rogado, R. J. Cava, and N. P. Ong, Nature 423, 425 (2003).
- [17] M.Barma, Phys.Rev.B 13, 1805 (1976).

