Particle Content of the Nonlinear Sigma Model with θ -Term: a Lattice Model Investigation

L Campos Venuti¹, C Degli Esposti Boschi², E Ercolessi^{1,2,3}, F Ortolani^{1,2,3}, G Morandi^{1,2,3}, S Pasini^{1,3} and M Roncaglia^{1,2,3}

 1 Physics Department, University of Bologna, 6/2 v.
le B. Pichat, I-40127, Bologna, Italy.

² INFM, Research Unit of Bologna, 6/2 v.le B. Pichat, I-40127, Bologna, Italy.

³ INFN, Section of Bologna, 6/2 v.le B. Pichat, I-40127, Bologna, Italy.

Abstract. Using new as well as known results on dimerized quantum spin chains with frustration, we are able to infer some properties on the low-energy spectrum of the O(3) Nonlinear Sigma Model with a topological θ -term. In particular, for sufficiently strong coupling, we find a range of values of θ where a singlet bound state is stable under the triplet continuum. On the basis of these results, we propose a new renormalization group flow diagram for the Nonlinear Sigma Model with θ -term.

PACS numbers: 75.10.Pq, 11.10.St, 11.10.Lm, 03.65.Vf

E-mail: roncaglia@bo.infn.it

A large class of 1D quantum spin models maps onto the O(3) Nonlinear Sigma Model (NL σ M), described by a vector field **n**, with the constraint $|\mathbf{n}| = 1$. The action is written as

$$S = \frac{1}{2g} \int d\tau dx \left(\frac{1}{v} |\partial_{\tau} \mathbf{n}|^2 + v |\partial_x \mathbf{n}|^2 \right) + i\theta T , \qquad (1)$$

where g is the coupling constant and the topological charge T is an integer number given by

$$T = \frac{1}{4\pi} \int d\tau dx \quad \mathbf{n} \cdot (\partial_{\tau} \mathbf{n} \times \partial_x \mathbf{n}) \ . \tag{2}$$

The angle θ determines the phase-shift contribution of a given field configuration in every topological sector.

It is well known that in the case of antiferromagnetic Heisenberg chains, the coefficient of the topological term is $\theta = 2\pi S$ [1]. So, the topological term is irrelevant for integer-spin chains, which show a dynamically generated spin gap and exponentially decaying correlation functions. For half-odd integer spins, we have $\theta = \pi$ and the model is gapless with nonuniversal critical exponents, corresponding in the infrared limit to

the $SU(2)_{k=1}$ Wess-Zumino-Novikov-Witten (WZNW) model, a c = 1 conformal field theory [2, 3].

In a recent Letter [4], the O(3) NL σ M for generic values of θ close to π has been approached using form factor perturbation theory on a related double-frequency sine-Gordon model. As soon as one moves away from $\theta = \pi$ towards $\theta = 0$, parity $(\mathbf{n} \rightarrow -\mathbf{n})$ is broken and the spinons get confined, forming a stable triplet of massive particles, with mass M_t . The authors of reference [4] have obtained an indication that above the triplet there exists also a singlet state, with mass M_s , which remains stable at least in a small interval of θ around π . As it is known from the exact solution [5], at the limiting value $\theta = 0$ there is no trace of the singlet state. Hence, they conjectured the existence of a critical value θ_c , below which the singlet state becomes a resonance, that lies above the two-triplet continuum ($M_s > 2M_t$). In this paper, we will discuss the same problem from the point of view of quantum spin chains.

The O(3) NL σ M with arbitrary values of θ can be obtained starting from the dimerized spin-1/2 chain with frustration:

$$H = J \sum_{i} \left[\left(1 + \delta(-1)^{i} \right) \mathbf{S}_{i} \cdot \mathbf{S}_{i+1} + \alpha \ \mathbf{S}_{i} \cdot \mathbf{S}_{i+2} \right], \tag{3}$$

where δ is the parity-breaking coefficient responsible for the dimerization and α is a next-to-nearest neighbors (NNN) coupling constant, that for positive values induces frustration. Besides its relevance to spin-Peierls [6] and spin-ladder [7] compounds, the model is interesting also from a theoretical point of view as it contains two independent mechanisms for spin-gap formation. At $\alpha = \alpha_c \approx 0.241$ ([8] and references therein) there is a transition into a spontaneously dimerized ground state, for $\alpha > \alpha_c$ a gap appears in the spectrum even with $\delta = 0$ and the elementary excitations are massive spinons. For α close to the critical value and in absence of dimerization, we can use bosonization to obtain the sine-Gordon (SG) action:

$$\mathcal{A}_{\pi}^{\text{eff}} = \int \mathrm{d}\tau \mathrm{d}x \left(\frac{1}{2} \partial_{\mu} \varphi \partial^{\mu} \varphi + \gamma \cos \beta \varphi \right) \,, \tag{4}$$

where both $(8\pi - \beta^2)$ and γ are proportional to $(\alpha - \alpha_c)$ and lie on the marginally irrelevant branch of the separating curve in the Kosterlitz-Thouless RG-flux diagram, as required by the SU(2) invariance [9]. Switching on the dimerization, $\delta \neq 0$, gives rise to another term proportional to $\delta \sin \frac{\beta}{2} \varphi$, which is strongly relevant and is responsible for the opening of a gap M_t for $\alpha < \alpha_c$. The corresponding elementary excitation is a magnon triplet [2, 3]. The model with both δ and γ different from zero is known as the double-frequency sine-Gordon (DSG) model.

Using the usual Haldane ansatz around the Neél classical solution, and taking the continuum limit after integrating out the fast modes [1], the model Hamiltonian (3) maps onto the O(3) NL σ M [10], with

$$g = \frac{2}{S\sqrt{1 - 4\alpha - \delta^2}}, \qquad \theta = 2\pi S(1 - \delta); \tag{5}$$

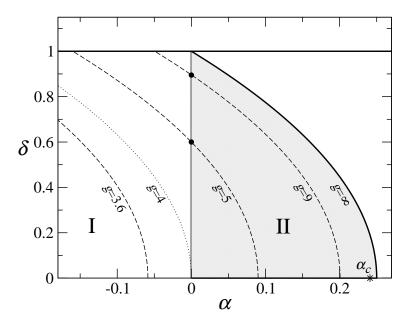


Figure 1. The Neél phase in the dimerized S = 1/2 chain with frustration. In the shaded region (II) the singlet state is stable, while in region (I) is not. The curves given in equation(6) are plotted for several values of g (dashed). For reference, we have indicated the spontaneous dimerization point $\alpha_c \approx 0.241$.

and v = 4J/g. The domain of validity of the classical solution is $4\alpha + \delta^2 < 1$ [10]. The equations (5) are not to be intended as a strict correspondence between the bare lattice couplings (δ, α) and the NL σ M, since we have partially lost the correct parameter renormalization during the continuum limit procedure. The Haldane mapping is supposed to work well when the correlation lenght, ξ , is much larger than the lattice spacing, a, which is surely realized for large S. However, there are many examples in the literature showing that the continuum approach is reliable down to S = 1/2 for ladders [11] and to S = 1 for chains [12], examples for which ξ/a turns out to be of the order of few units. For our purposes we can adopt equations (5) as approximate relations between microscopic and continuum parameters, in order to infer the particle content of the NL σ M from the low-energy spectrum of the spin chain.

Since in the model (1) the parameter g essentially sets the energy scale, we investigate the behaviour of the lowest levels when θ is varied and g is held fixed. This can be realized in the lattice model by varying θ via δ while moving α on the parabolas:

$$\alpha(\delta) = \frac{1}{4} \left(1 - \delta^2 - \frac{16}{g^2} \right) , \tag{6}$$

which are displayed in figure 1, for several values of g. Note that for g > 4 the curves span positive (region (II)) as well as negative (region (I)) values of α , while for g < 4they lie entirely in region (I). This introduces the need for investigating the model (3) also in region (I) where $\alpha < 0$. To our knowledge, region (I) has never been studied in the literature, perhaps because it was not considered relevant for experiments.

Letter to the Editor

One of the most important peculiarities of the spin model (3) is that regions (I) and (II) mark two different low-energy physics. In region (I) the first excited states form a magnon triplet, labeled by the quantum numbers $S_{\text{TOT}}^z = -1, 0, 1$. Besides the triplet, in region (II) there appears also a singlet state. This fact was observed numerically by exact diagonalization in reference [8], where the mass ratio $R = M_s/M_t$ was computed for $0 \le \alpha < 0.5$, which includes our region (II). It was found that in this range the singlet is always stable, that is R < 2, the ratio R changing monotonically with α and reaching the two-particle continuum (R = 2) at $\alpha = 0$. Moreover, it was observed that, as long as $\alpha < \alpha_c$ the functions $R(\alpha)$ obtained at different values of δ seem to collapse onto a single universal curve, showing that R is almost independent from δ . The value $R \cong \sqrt{3}$ is found only at $\alpha = \alpha_c$, consistently with the fact that in this case the only nonvanishing potential term in the DSG model is $\sin \sqrt{2\pi\varphi}$. Therefore, on the basis of the results of [8] and keeping in mind equations (6) and (5) we are led to identify the critical θ , at a given g, with:

$$\theta_{\rm c} = \pi (1 - \delta_{\rm c}), \qquad \delta_{\rm c} = \sqrt{1 - \frac{16}{g^2}}, \qquad g > 4;$$
(7)

and $\theta_{\rm c} = \pi$ for $g \leq 4$.

In order to support our identification of $\theta_{\rm c}$ with equation (7), we have to make sure that the singlet remains above the continuum in region (I), where the NNN coupling is ferromagnetic and classically gives further contributions to the Neél ordering created by the antiferromagnetic NN coupling. Since this point was not addressed in the literature, and is at the core of our analysis, we have computed the mass ratio for $\alpha < 0$ using the density-matrix renormalization group (DMRG) method, which allows to investigate chains with several tenths of sites and a very good numerical accuracy. As it will be discussed below, this is important because large system sizes are necessary to obtain a good estimate of the singlet gap $M_{\rm s}$. We used White's original finite-system algorithm [13] with three iterations and the so-called thick-restart Lanczos routine (with tolerance 10^{-10}) to extract the ground state of the superblock as well as a given number of excited states [14]. The number of optimized DMRG states was fixed to m = 256, and periodic boundary conditions have been used. Although this choice in principle requires a larger m, its rationale is that we expect a smaller finite-size contribution due to the absence of borders. As a preliminary step, we have checked and reproduced some of the results of [8] in region (II). As regards $\alpha < 0$, we have selected four representative points with the following results. Fixing $\delta = 0.02$ we can follow the singlet state up to L = 120 sites finding R = 2.06 for $\alpha = -0.03$ and R = 2.07 for $\alpha = -0.10$. With $\delta = 0.10$, instead, we estimate R = 1.96 and R = 1.98, for $\alpha = -0.03$ and $\alpha = -0.10$, respectively, on a range of L that does not exceed 80. The error on R can be assumed to be a few percent, to the extent that we considered the DMRG data to be reliable whenever the triplet degeneracy is mantained within 0.5% and the fitted values of $M_{\rm t}$ and $M_{\rm s}$ also vary less than 0.5% when the maximal L included in the fit is varied. Briefly, we can say that the singlet state remains at threshold R = 2 for $\alpha \leq 0$.

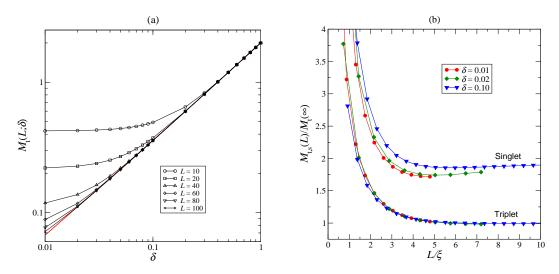


Figure 2. (a) Triplet gap M_t as a function of the dimerization δ for different lenghts at $\alpha = 0$. The solid line is the theoretical prediction equation (29) in reference [15]. (b) Scaling plot of the singlet gap for the same parameters as above. The values of $M_t(\infty)$ at different values of δ are estimated directly using the theoretical curve in (a) and $\xi = v/M_t$ with $v = \pi/2$.

In order to check in which regime our approach can provide accurate information on the spectrum of the corresponding effective field theory, we have calculated the triplet gap M_t as a function of δ for the lattice model (3) in the case $\alpha = 0$. Recently, Orignac [15] has provided detailed analytical predictions by using a renormalization group analysis that takes into account the logarithmic corrections due to the marginal term in the DSG model. From figure 2(a) we see that the DMRG data for the lattice model fit very well the theoretical curve calculated using the results in [15] also for large values of δ , i.e. much beyond the small-gap regime. We notice that our data agree with the ones reported in [16] and extend the analysis to a wider range.

The infinite-size values of the gaps M_t and M_s used to compute the ratio R have been extrapolated by means of the fitting functions given in [8]. While the finitesize triplet gap $M_t(L)$ converges monotonically from above, the analogous function $M_s(L)$ for the singlet first exhibits a minimum at a characteristic length L_{\min} and then saturates from below to its asymptotic value [8]. To obtain an accurate estimate of M_s we considered only chains with at least L_{\min} sites. Since L_{\min} gets larger as δ becomes smaller, we have to exclude from our investigation values of $\delta \leq 0.01$, for which L_{\min} exceeds the maximum reliable size reachable with our DMRG. In previous exact diagonalization studies [8], M_s has been extrapolated on chains shorter than L_{\min} . A possible justification for using a nonmonotonic fit on data that still do not display a minimum lies in the existence of a scaling function that describes the finite-size effects at different δ (and fixed α) once that the gaps and L are suitably rescaled by M_t and ξ respectively. Figure 2(b) contains an example of such a scaling plot for $\alpha = 0$ at three different values of δ . It is seen that the data (especially the triplet) tend to collapse onto two common curves showing that asymptotically R does not depend on δ . A theoretical justification for these scaling functions is an open problem which is currently under investigation.

For large δ all the excited states that we can target with the DMRG (up to ten in each sector of S_{TOT}^z) are eventually exhausted by one-particle excitations with energy $\sqrt{M_t^2 + v^2 q^2}$ and small momenta $q \propto 2\pi/L$, so that the singlet state is not detectable anymore. In summary, we have confidence on our DMRG data in an intermediate range of δ .

To study the singlet state for high dimerization values $(1/2 \leq \delta \leq 1)$, we have considered a completely different approach. A sophisticated study of the low-energy spectrum of the Hamiltonian (3) was performed analytically in reference [17], treating the excitations as a gas of hard-core bosons, which are very dilute in the vicinity of the "full-dimer" point ($\delta = 1, \alpha = 0$). The authors have developed a detailed diagrammatic analysis that allows to calculate the single-magnon spectrum Ω_q with good accuracy. In the Neél-like phases (I) and (II), the minimum of excitation lies at the centre of the Brillouin zone (BZ) q = 0 (remember that we have doubled the unit cell). Once obtained the single-particle energies, it is possible to derive the Bethe-Salpeter equation for the singlet wave function $\psi_s(q)$, as:

$$[E_{\rm s} - \Omega_q - \Omega_{-q}]\psi_{\rm s}(q) = \int \mathrm{d}p \ M_{\rm s}(q, p)\psi_{\rm s}(p) \,, \tag{8}$$

where E_s is the singlet-energy eigenvalue and $M_s(q, p)$ is the scattering amplitude in the singlet channel (see reference [17] for details). The singlet state here is viewed as a bound state formed by two elementary excitations with zero total momentum Q = 0, getting contribution from various relative momenta q.

We have also calculated the singlet-triplet mass ratio R for various values of α and $\delta \gtrsim 0.5$, adapted to our needs. We have found again that in region (I) the singlet state at rest stays at the continuum threshold, while in region (II) it becomes a stable particle. In figure 3 we have plotted R as a function of the angle θ as predicted by the hard-core boson method, establishing via equation (5) the connection with the NL σ M parameters g and θ . This allows for a visual localization of the point where the singlet goes below the continuum R = 2, identifying the critical value θ_c , as conjectured in [4]. Note that as g is increased θ_c shifts towards zero .

One delicate issue concerns whether or not our observations are "corrupted" by lattice effects that are not present in the continuum theory. For instance, at $\delta = 1$ the model (3) can be thought as a two-leg ladder with AF coupling 2J along the rungs and αJ along the legs. It is well-established that the NL σ M with $\theta = 0$ describes the low energy sector of the even-legged ladder [11]. For $\alpha > 0$, the excitations are a magnon triplet with mass M_t at the boundary of the BZ, $q = \pi/2$. From the exact solution of the NL σ M [18], it is known that the multi-particle continuum sets in at $3M_t$. However, calculations in the lattice for small $\alpha > 0$ [19] reveal that a singlet bound state appears at $q = \pi$ below a continuum with threshold less than $3M_t$, at variance with the field

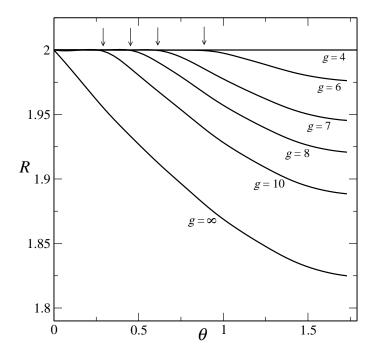


Figure 3. Singlet-triplet mass ratio R as a function of the angle θ . These values are calculated in the lattice model with the hard-boson method, establishing via equation(5) the connection with the NL σ M parameters g and θ . The arrows indicate the location of the critical value θ_c for various g.

theoretical prediction. The reason for this discrepancy is that in the lattice, Lorentz invariance is manifestly broken. In fact, at the boundary of the Brillouin zone, the continuum and the singlet bound state get contribution from pairs of particles with momenta which are far from $q = \pi/2$. Now, it is clear that a continuum theory that, for its nature, involves a small range of momenta centred around $q = \pi$, cannot give rise to such a continuum threshold and singlet binding energy. On the contrary, in the present paper we have considered the region where the classical Neél phase is stable, giving rise to a magnon triplet at q = 0. Here the continuum starts at $2M_t$ where it gets contribution from single particle excitations around the centre of the BZ. Moreover, we have also checked explicitly that $|\psi_s(q)|^2$, the square of the solution of Bethe-Salpeter equation (8) for the singlet at Q = 0, is sharply peaked around q = 0. This fact tells us that the singlet at rest receives contributions mainly from single particles with small relative momentum. In other words, in the continuum limit where only long wavelength excitations are significant, the bound states are composed by slowly moving particles, thus belonging to the same theory. On the basis of this analysis we are confident that the information gained on the spectrum of the lattice model may be applied on the NL σ M with θ -term.

Collecting results, some important facts seem to emerge, namely:

i) if $\theta \leq \theta_{c}(g)$ the NL σ M with θ -term has only a triplet of elementary excitations and lies in the same universality class of the model without the topological term.

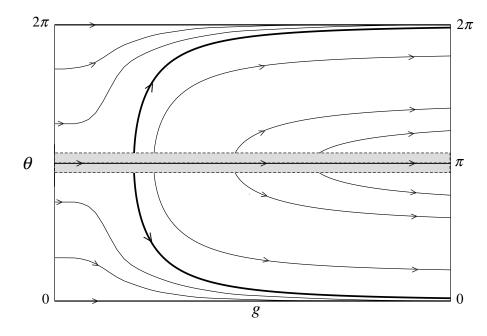


Figure 4. RG-flux diagram for the NL σ M with θ -term. The thick line is separates the $\theta = 0$ regime (left) and the nonuniversal regime (right) where the curves tend asymptotically to $\theta \neq 0$. With our arguments we cannot deduce the behaviour of the flux lines inside a thin strip (shaded area, actually exaggerated) around the $\theta = \pi$ line.

- ii) if $\theta > \theta_c(g)$ the spectrum is enriched by the appearance of a stable singlet state with mass $M_s = RM_t$. The nonuniversal parameter R, labels different theories in the infrared limit, identifying an RG-flux invariant. This has been shown at least for θ not too close to π ($|1 - \theta/\pi| \leq 0.01$). This region is hard to investigate using the presently available methods, but in the sequel we will sketch some qualitative feature of the flux in the framework of the DSG.
- iii) the numerical observation that in the chain R does not change with δ leads to the conclusion that all the NL σ M's corresponding to constant α flow towards the same point. So, it is possible to identify the RG-flux trajectories $\theta(g)$:

$$\theta(g) = \pi \left(1 \pm \sqrt{1 - 4\alpha - \frac{16}{g^2}} \right) , \qquad (9)$$

labeled by the flux invariant α (i.e. R).

All these considerations can be summarized in a proposal for the RG-flux diagram of the NL σ M with θ -term, that we have displayed in figure 4. We distinguish between two regimes separated by the curve given in equation (9) with $\alpha = 0$ (thick line). On the left of this line, we have the $\theta = 0$ regime. At weak coupling g renormalizes towards higher values while θ does not renormalize. Hence the flux lines exit horizontally from g = 0 and move to $\theta = 0 \pmod{2\pi}$ for strong coupling. Differently, on the right of the separating curve, the flux lines tend to different asymptotes $\theta = \pi \left(1 \pm \sqrt{1-4\alpha}\right)$, that identify the different theories labeled by R. Around the line $\theta = \pi$ we have sketched a strip that covers a quasi-critical regime. We guess that all the flux lines that exit from this strip, actually should bend and orient parallel to the line $\theta = \pi$ as they get closer to it. We can be convinced of this fact by looking at the DSG RG-flux [20]. The parameter $\gamma \propto (\alpha - \alpha_c)$ flows marginally to zero, while δ is relevant. Starting with γ and β^2 on the BKT separating curve and perturbing with a very small $\delta \ll \gamma$, it is possible to identify two regimes: a *quasi-critical* regime, where $\gamma \to 0$ faster than the growth of δ ; a *massive* regime where δ grows so rapidly that γ may be regarded as a constant. On the basis of our calculation, we deal with parameters whose values fall in the second regime, while we cannot say much on the *quasi-critical* regime. In view of the fact that all the curves exit horizontally from g = 0, only two scenarios are possible, namely: i) either the two branches of the separating curve start at different points on the g = 0axis or: ii) they originate from a fixed point $g = g^*$ of O(1) on the $\theta = \pi$ axis (where parity symmetry is spontaneously broken [2]) together with all the trajectories on the right of the separating curve.

In conclusion, we have obtained some interesting information on the low-energy spectrum of the NL σ M with θ -term. We identify two regimes, a universal one where θ flows always to $0 \pmod{2\pi}$ and a nonuniversal one where the infrared theories are labeled by a parameter R. This differs partially from what suggested by Affleck in [2] due to the existence of the universal regime. This leads to a new proposal for the RG-flux diagram of the NL σ M with θ -term.

Acknowledgments

The authors are grateful to G Mussardo and D Controzzi for interesting discussions that have stimulated the subject of this paper. This work was partially funded by the TMR network EUCLID (contract number: HPRN-CT-2002-00325), and the Italian MIUR through COFIN projects (prot. n. 2002024522_001 and 2003029498_013).

References

- Haldane F D M, 1983 Phys. Rev. Lett. 50 1153. For a review see: Auerbach A, 1994 Interacting Electrons and Quantum Magnetism (Berlin: Springer-Verlag)
- [2] Affleck I, 1990 Fields, Strings and Critical Phenomena: Les Houches 1988, Session XLIX, edited by Brézin E and Zinn-Justin J (Amsterdam: North-Holland) p 563
- [3] Gogolin A O, Nersesyan A A and Tsvelik A M, 1998 Bosonization and Strongly Correlated Systems (Cambridge: Cambridge University Press)
- [4] Controzzi D and Mussardo G, 2004 Phys. Rev. Lett. 92 021601
- [5] Zamolodchikov A B and Zamolodchikov Al B, 1979 Ann. Phys., NY 120 253
- [6] Among the various experimental papers on CuGeO₃ we quote: Aïn M *et al*, 1997 *Phys. Rev.* Lett. **78** 1560, addressing just the appearance of a second definite excitation gap. As concerns α' -NaV₂O₅, we cite: Weiden M *et al*, 1997 Z. *Phys.* B **103** 1. In the latter case the singlet state lies very close to threshold (see also the analytical/numerical study in: Augier D *et al*, 1997 *Phys. Rev.* B **56** R5732, where it is assumed $\alpha = 0$).
- [7] See, for instance: White S R and Affleck I, 1996 Phys. Rev. B 54 9862
- [8]Bouzerar G, Kampf A P and Japaridze G I, 1998 Phys. Rev. B ${\bf 58}$ 3117
- [9] Fabrizio M, Gogolin A O and Nersesyan A A, Nucl. Phys. B 580 647

- [10] Rao S and Sen D, 1997 J. Phys.: Condens. Matter 9 1831
- [11] Dell'Aringa S, Ercolessi E, Morandi G, Pieri P and Roncaglia M, 1997 Phys. Rev. Lett. 78 2457
- [12] Ercolessi E, Morandi G, Pieri P and Roncaglia M, 2000 Phys. Rev. B 62 14860
- [13] White S R, 1993 Phys. Rev. B 48 10345
- [14] Degli Esposti Boschi C and Ortolani F, 2004 Eur. Phys. J. B 41 503
- [15] Orignac E, 2004 Eur. Phys. J. B 39 335
- [16] Papenbrock T, Barnes T, Dean D J, Stoitsov M V and Strayer M R, 2003 Phys. Rev. B 68 024416
- [17] Shevchenko P V, Kotov V N and Sushkov O P, 1999 Phys. Rev. B 60 3305
- [18] Essler F H L, 2000 Phys. Rev. B 62 3264
- [19] Sushkov O P and Kotov V N, 1998 Phys. Rev. Lett. 81 1941; Jurecka C and Brenig W, 2000 Phys. Rev. B 61 14307
- [20] Ye F, Ding G H and Xu B W, 2003 Comm. Theor. Phys. 40 169