0 rE.Alon, Alexej I. Streltsov and Lorenz S. Cederbaum

Theoretische Chemie, Physikalisch-Chemisches Institut, Universitat Heidelberg, Im Neuenheimer Feld 229, D-69120 Heidelberg, Germany

## Abstract

Quantum phases and phase transitions of weakly- to strongly-interacting bosonic atoms in deep to shallow optical lattices are described by a single multi-orbital mean- eld approach in real space. For weakly-interacting bosons in 1D, the critical value of the super uid to M ott insulator (M I) transition found is in excellent agreement with many-body treatments of the Bose-Hubbard model. For strongly-interacting bosons, (i) additional M I phases appear, for which two (or more) atoms residing in each site undergo a Tonks-G irardeau-like transition and localize and (ii) on-site excitation becomes the excitation lowest in energy. Experimental implications are discussed. PACS numbers: 05.30 Jp, 03.75 Lm, 03.75 Kk, 32.80 P j

Typeset using REV T<sub>E</sub>X

E-mail: o retc.pciuni-heidelberg.de

Loading and manipulating cold bosonic atom s in optical lattices is a fascinating, rapidly growing branch of cold-atom physics, see, e.g., Refs. [1 [3]. In a pioneering experiment, G riener et al. [1] have demonstrated the quantum phase transition from the super uid (SF) to M ott insulator (M I) phase of a cold gas of  $^{87}$ Rb atom strapped by a three-dimensional simplecubic-type optical lattice. M ore recently, the SF to M I transition has been demonstrated in an elective one-dimensional (ID) optical lattice [2]. In the SF phase, which has no excitation gap, atom s are free to m ove throughout the lattice and are associated with a coherent state of matter. The M I phase amounts for commensurate lling of the optical lattice and has an excitation gap associated with moving an atom from one site to an occupied neighboring site. The SF to M I transition (in deep optical lattices) involves weakly-interacting bosons and is well described by the B ose-H ubbard model [4[6] which assumes all bosons to occupy the lowest band of the lattice. R ecently, the so-called Tonks-G irardeau gas, i.e., the strongly-interacting regime, was realized in an optical lattice [3]. G enerally, as the interaction between atom s increases { in deep as well as in shallow optical lattices { additional possibilities open up for the trapped cold atom s which can now occupy higher bands.

O ur purpose in this letter is to explore quantum phases and excitations of cold bosonic atom s in optical lattices not accounted for so far. We will present an approach which is able to treat weakly- to strongly-interacting bosons in the entire range of deep to shallow optical lattices. To peruse the above, we would like to describe cold bosonic atom s in optical lattices directly in real-space, i.e., to provide their spatial wavefunction. Specifically, we will adopt our recently introduced multi-orbitalm ean-eld [7,8] to cold bosonic atom s in optical lattices. A swe shall see below, already for the standard case of weakly-interacting atom s we found a promising and intriguing result concerning the critical value of the SF to M I transition in 1D. A librough our approach is mean-eld, it is not this value to be 3.855(7), in excellent agreement with density matrix renormalization group and other many-body calculations, see Ref. [9] and references therein.

Our starting point is the many-body Ham iltonian describing N bosons in an optical

2

lattice,  $\hat{H} = {}^{P} {}_{\substack{j=1}{}}^{N} \hat{T}(r_{i}) + V(r_{i})^{i} + {}^{P} {}_{\substack{j>j=1}{}}^{N} U(r_{i} r_{j})$ . Here,  $r_{i}$  is the coordinate of the i-th particle,  $\hat{T}(r_{i})$  and  $V(r_{i})$  stand for the kinetic energy and optical lattice potential, respectively, and  $U(r_{i} r_{j})$  describes the pairwise contact interaction between the i-th and j-th atom s.

As mentioned above, we are going to obtain a real-space, wavefunction picture of the quantum state of cold atoms in the optical lattice. How are we going to achieve that? To this end, we attach an orbital to each of the N atoms. The sim plest choice is the G ross-P itaevskii approach, for which all bosons reside in the same orbital. There can be, how ever, m any other situations for bosons [7]. G enerally, we m ay take  $n_1$  bosons to reside in one orbital, '\_1(r),  $n_2$  bosons to reside in a second orbital, '\_2(r), and so on, distributing the N atoms among  $n_{orb} > 1$  orthogonal orbitals. At the other end to the G ross-P itaevskii approach lies the situation where each boson in the optical lattice resides in a di erent orbital, i.e.,  $n_{orb} = N$ . M ore form ally, the multi-orbital mean- eld wavefunction for N interacting bosons is the follow ing single con guration wavefunction [7]

$$(\mathbf{r}_{1};\mathbf{r}_{2};:::;\mathbf{r}_{N}) = \hat{S} f'_{1} (\mathbf{r}_{1})'_{2} (\mathbf{r}_{2}) \qquad _{N} (\mathbf{r}_{N}) g; \qquad (1)$$

where  $\hat{S}$  is the symmetrization operator. Note that the Gross-Pitaevskii approach is a speci c case of Eq. (1) where all orbitals are alike [7,8]. In order to nd the ground state of the many-bosonic system with the ansatz (1) one has to minimize the energy  $\langle j\hat{H} j \rangle$  with respect to , Eq. (1). This results in a set of n<sub>orb</sub> coupled, non-linear equations for the n<sub>orb</sub> orbitals that have to be solved self-consistently. To full the variational principle, we should search for the energy minimum of  $\hat{H}$  with respect to: (i) the shape of the self-consistent orbitals  $'_i(r)$ , (ii) the occupation of each orbital and (iii) the number n<sub>orb</sub> of di erent orbitals.

The multi-orbitalm ean-eld wavefunction (1) has been successfully employed and led us to the prediction of macroscopic fragmentation of repulsive condensates in the ground and excited states, see Ref. [8]. In macroscopic fragmentation, a large number of atoms reside in a small number of orbitals. Speci cally, two or three orbitals were considered in Ref. [8] within Eq. (1). W hat we have found out is that, when the number of orbitals is of the order of N (number of atom s), the multi-orbital ansatz (1) is physically very relevant for various situations of atom s in optical lattices, see below. At the same time, we can now handle practically any number of atom s and sites in optical lattices. Speci cally here, we employ m ore than 100 bosons/sites, i.e., the number of orbitals is  $n_{orb} > 100$ . M ore details will be reported elsewhere.

In this work, we concentrate on 1D optical lattices, V (x) =  $V_0 \sin^2 (kx)$ , where k is the wave vector. A susual, periodic boundary conditions are assumed, thus we employ a supercell of a large number  $N_w$  of potential wells (unit cells). The strength of the inter-particle interaction is expressed via the dimensionless parameter =  $m g = h^2 n$ , where m is the mass of the atom s, n is the density, and g is related to the scattering length and the transverse harm onic con nement [10]. Optical potential depths,  $V_0$ , and energies will be expressed in terms of the recoil energy,  $E_R = h^2 k^2 = 2m$ .

We begin our study with bosons in a deep optical lattice,  $V_0 = 25E_{\rm R}$ , with commensurate lling of one atom per lattice site. This familiar SF to MI phase transition is to serve as a test tool for our multi-orbital mean-eld approach. The MI phase in this system will be denoted by MI(1). In practice, we minimized the energy of the Hamiltonian  $\hat{H}$  with respect to the ansatz (1). For weakly-interacting bosons we found that all bosons reside in one orbital, namely, that the Gross-Pitaevskii approach provides the lowest energy. This state, naturally, corresponds to the SF phase. For stronger interactions, the situation for the ground state changes completely: each and every atom occupies now a di erent selfconsistent, orthogonal orbital! This, as we shall see below, is the MI(1) phase. In other words, we employ the ansatz (1) with n<sub>orb</sub> = N equations to describe the MI(1) phase. In Fig. 1A, we plot the energy per particle " of the SF and MI(1) states as a function of the dimensionless parameter for N<sub>w</sub> = 102 sites. The crossing of the energy curves indicates the critical value for which the phase transition from the SF to the MF(1) phase occurs. It is found to be  $_c = 0.007777(3)$ . It is instructive to translate this value to the \language" of the Bose-H ubbard model, i.e. express the corresponding U=J (on-site interaction divided by hopping) in term  $\operatorname{sofV}_0 = \operatorname{E}_R$  and , see [5,6]. The resulting critical value corresponding to our  $_{\rm c}$  is readily found to be  $(U=J)_{\rm c} = 3.855(7) = 2$  1.927(8). It is very encouraging to nd out that, although our approach is mean-eld in real space, it nds a value which is in excellent agreement with density matrix renormalization group and other many-body calculations of the 1D Bose-Hubbard model, see Ref. [9] and references therein. We remind in this context that the mean-eld critical value of the 1D Bose-Hubbard model is  $(U=J)_{\rm c} = 2.5.8$ , rather o this value, see [5] and references therein.

How do the corresponding wavefunctions (orbitals) look like? In Fig. 1B we show the SF phase orbital, i.e., the corresponding G ross-P itaevskii orbital. It, of course, extends throughout the optical lattice, representing a coherent state. In Fig. 1C shown are a few adjacent orbitals describing the M I(1) phase. We rem ind that these orbitals are obtained self-consistently as the solution of a coupled system of  $n_{orb} = 102$  non-linear equations, follow ing ansatz (1). N am ely, no prelim inary assumptions are m ade regarding their shape. D ue to the translational symm etry, a set of equivalent orbitals is obtained, each centered around one lattice site. It can be proved that, for vanishing inter-particle interaction, these orbitals approach the low est-band W annier functions. This suggests a very appealing physical m eaning to the ansatz (1). It describes the M I(1) phase with orbitals that can be interpreted as boson-dressed W annier functions.

W ith a successful mean-eld real-space description of the standard SF to M I transition, we set in to exploit more advantages of our method. The next system we considered is the SF to M I(1) phase transition in shallow optical lattices (here we took  $V_0 = E_R$ ), i.e., for a system of strongly-interacting bosons. For shallow optical lattices the M I(1) orbitals become more di usive, as can be seen in Fig. 1D, and extend beyond the next-nearest neighbor sites. A coordingly, the corresponding spatial density becomes atter { compare Figs. 1C and 1D. A lso, notice the negative values of the orbitals in the nearest neighbor wells which ensure their orthogonality. For  $V_0 = E_R$ , the value of the SF to M I phase transition has been determined to be  $_c = 3:4$  (9). It is instructive to not this mean-eld value to agree very well with that found by Buchler et al. in the limit  $V_0$  ! 0 by employing the sine-G ordon problem [6].

A in ing at exploring m ore physical situations in optical lattices, we considered another scenario of commensurate lling { with two atoms per lattice site. For weak interaction, the ground state is, of course, the SF phase where all bosons reside in a single orbital. As the interaction increases, a phase transition to the M I phase, which will be denoted here by M I(2), occurs. We obtained the M I(2) phase as the ground state of the system by ansatz (1). Technically, this is done by determining the  $n_{orb} = N = 2$  self-consistent orbitals m inim izing the energy with 2 bosons per orbital. As is further increased, it passes another critical value, and we indicate the M F (2) phase where they reside in the same orbital. We denote this new M I phase by M F (1,1) (for obvious reasons). In real space, the two atoms in each site bocalize at the borders of the site, leading to m inim a in the spatial density.

Figs. 2B and 2C present the wavefunctions (orbitals) of the standard and new M Iphases, M I(2) and M I(1,1), respectively. The appearance of on-site m inim a in the corresponding spatial density is a clear ngerprint of the new M Iphase, di erentiating it from the standard M I(2) quantum phase. D i erences between the standard and the new M Iphase should also m anifest them selves in other observable quantities. For instance, the m on entum prole of the M I(1,1) phase should be atter with respect to that of the M I(2) phase. Similarly, absorption in ages resulting from a sudden release of the atom s from the optical lattice in the M I(2) phase, where each site houses 2 coherent atom s, should have a slightly sharper interference pattern with respect to the M I(1,1), where each site houses 2 atom s in orthogonal states. The transition of M I(2) to the quantum phase M I(1,1) when the interaction is increased can be interpreted as an on-site transition to the Tonks-G irardeau regine of the M F (2) phase. The results obtained so far are straightforwardly extended to m ore M Iphases with m ore atom s per site. For instance, the M I phase, M I(1,1,1), where all three atom s per lattice site, which we denote by M I(3), would eventually end up as the new M Iphase, M I(1,1,1), where all three atom s reside in di erent orbitals, and two on-sitem inim a now appear in the spatial

6

density.

So far, we successfully applied the ansatz (1) to the ground state of atom s in optical lattices. This has been obtained by solving a coupled system of  $n_{orb}$  non-linear equations for the orbitals. It is natural to ask whether the ansatz (1) can also provide physical inform ation on self-consistent excited states. We remind in this respect that ansatz (1) boils down to the G ross-P itaevskii approach if all orbitals are alike [7,8]. The self-consistent excited states of the latter { solitons and vortices { are well-known and have been observed for condensates, see, e.g., Ref. [11] and references therein. In optical lattices, the self-consistent excited states are the non-linear B both bands, the lowest of which is quadratic in k and has zero gap [12]. By de nition, in the self-consistent excited states of the G ross-P itaevskii approach all bosons reside in the same, higher-energy orbital. In contrast, the exibility of putting atom s in di erent orbitals suggests that Eq. (1) can also be employed to describe m any self-consistent excited states.

In the following, we would like to employ ansatz (1) to understand the nature of the gap in the M I phase of strongly-interacting atoms in optical lattices. For this, we recall that for weakly-interacting bosons in the M I(1) phase the lowest-in-energy excitation is obtained by m oving one boson from its site to a neighboring site, see, e.g., Refs. [1,5]. But, what happens when the interaction between bosons increases, entering even deeper to the M I regim e? In that case, the energy of this excited state increases substantially due to the onsite interaction between the two bosons. W e, therefore, employed ansatz (1) and searched for the low-lying self-consistent excited states of the system. W e found m any such states, where, e.g., two atoms reside in a single delocalized orbital, or where two atoms in the same site occupy di erent orbitals localized at the borders of this site (sim ilarly to F ig. 2C). For su ciently strong interaction, the excitation lowest in energy does not accomm odate two bosons in the same site or orbital. Rather, it emerges as an on-site excitation { see F ig. 3. It is instructive to compare the energy of the self-consistent on-site excitation with the excitation gap of a single well in the harm onic approximation given by  $\frac{P}{4V_0E_R}$  [5]. For the parameters used here, = 76.64,  $V_0 = 25E_R$  and  $N_w = 102$ , we not this value to be

7

 $0.90^{p}$   $\overline{4V_{0}E_{R}}$ , slightly lower than the bare-well gap. The di erence comes from the strong repulsion between atom swhich lowers the gap in comparison to the interaction-free problem.

In conclusion, weakly- to strongly-interacting cold bosonic atoms in deep to shallow optical lattices have been described by a multi-orbital mean-eld approach in real space, giving the wavefunction of cold atoms in the lattice. W ith it, we described quantum phases and phase transitions of cold bosonic atoms in 1D optical lattices not accounted for so far. As the interparticle interaction is increased, on-site excitation becomes the excitation lowest in energy. The employment of self-consistent mean-eld orbitals has been shown to provide an accurate value of the SF to M I transition in 1D. The indiges demonstrate the wide potential of our multi-orbital ansatz for cold bosonic atoms and motivate concrete studies in higher dimensions. Finally, the predictions obtained are within reach of (e ective) interaction strengths presently employed in experiments, where values up to = 200 have been realized [3]. In addition if needed, Feshbach-resonance techniques can be employed to further increase scattering lengths.

## ACKNOW LEDGMENTS

W e thank Jorg Schm iedm ayer for discussions.

## REFERENCES

- [1] M. Greiner, O. Mandel, T. Esslinger, T. W. Hansch. and I. Bloch, Nature (London) 415, 39 (2002).
- [2] T. Stoferle, H. Moritz, C. Schori, M. Kohl, and T. Esslinger, Phys. Rev. Lett. 92, 130403 (2004).
- B. Paredes, A. Widera, V. Murg, O. Mandel, S. Folling, I. Cirac, G. V. Shlyapnikov,
  T. W. Hansch, and I. Bloch, Nature (London) 429, 277 (2004).
- [4] M.P.A.Fisher, P.B.W eichman, G.Grinstein, and D.S.Fisher, Phys. Rev. B 40, 546 (1989).
- [5] D. Jaksch, C. Bruder, J. I. Cirac, C. W. Gardiner, and P. Zoller, Phys. Rev. Lett. 81, 3108 (1998).
- [6] H.P.Buchler, G.Blatter, and W. Zwerger, Phys. Rev. Lett. 90, 130401 (2003).
- [7] L.S.Cederbaum and A.I.Streltsov, Phys.Lett.A 318, 564 (2003).
- [8] L.S.Cederbaum and A.I.Streltsov, Phys. Rev. A 70, 023610 (2004); A.I.Streltsov, L.S.Cederbaum, and N.Moiseyev, ibid, 053607 (2004).
- [9] S.Rapsch, U.Schollwock, and W. Zwerger, Europhys. Lett. 46, 559 (1999).
- [10] M.Olshanii, Phys. Rev. Lett. 81, 938 (1998).
- [11] A.J.Leggett, Rev.M od.Phys. 73, 307 (2001).
- [12] M.Kramer, C.Menotti, L.Pitaevskii, and S.Stringari, Eur. Phys. J.D 27, 247 (2003).

## FIGURES

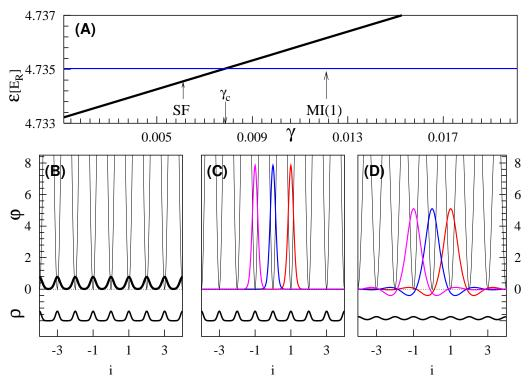


FIG.1. Quantum phase transition from the SF to M I(1) phase and corresponding orbitals ' and densities (shifted low er curves) for weakly-interacting bosons in optical lattice with  $V_0 = 25E_R$  and  $N_w = 102$  sites. O rbitals and densities are norm alized (on the segment of length 2) and are plotted against the site index \i". The optical lattice is illustrated for guidance by the background sinusoidal curve. (A) The phase transition is described by the intersection of the SF and M I(1) energy per particle curves, ", which occurs at  $_c = 0.007777(3)$ . (B) O rbital and density of the SF phase for = 0.00776002. (C) O rbitals and density of the M I(1) phase for = 0.00777731, slightly above  $_c$  (shown are 3 adjacent orbitals). (D) O rbitals and density of the M I(1) phase for strongly-interacting bosons in shallow er optical lattice with  $V_0 = E_R$  for = 3.491, slightly above the corresponding  $_c = 3.4(9)$  (shown are 3 adjacent orbitals).

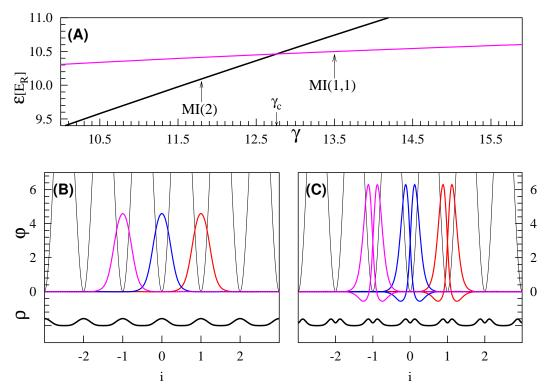


FIG. 2. Quantum phase transition from the MI(2) to MI(1,1) phase and corresponding orbitals ' and densities (shifted lower curves) for weakly-interacting bosons in optical lattice with  $V_0 = 25E_R$  and  $N_w = 51$  sites. Orbitals and densities are normalized (on the segment of length 2) and are plotted against the site index \i". The optical lattice is illustrated for guidance by the background sinusoidal curve. (A) The phase transition is described by the intersection of the MI(2) and MI(1,1) energy per particle curves, ", which occurs at  $_c = 12:7$  (6). (B) Orbitals and density of the MI(2) phase for = 12:7418 (shown are 3 adjacent orbitals). (C) Orbitals and density of the MI(1,1) phase for = 12:7609, slightly above  $_c$  (shown are 6 adjacent orbitals). Notice the on-site minim a in the density of the MI(1,1) phase in comparison to the standard MI(2) phase.

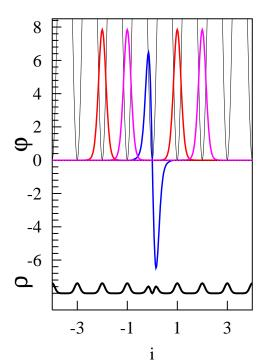


FIG.3.0 n-site self-consistent excited state of the MI(1) phase in optical lattice with  $V_0 = 25E_R$ and N<sub>w</sub> = 102 sites for strongly-interacting bosons, = 76:64.0 rbitals and density (shifted lower curve) are normalized (on the segment of length 2) and are plotted against the site index \i". The optical lattice is illustrated for guidance by the background sinusoidal curve. Shown are the excitation site and 4 adjacent orbitals. For the present , this is the excitation lowest in energy, accomm odating the energy gap of the MI(1) phase calculated here to be 0:90<sup>P</sup>  $\overline{4V_0E_R}$ .