G as perm eation through a polym er network

B.Schm ittm ann¹z, M anojG opalakrishnan², and R.K.P.Zia¹

¹P hysics D epartm ent and C enter for Stochastic P rocesses in Science and Engineering, V irginia Tech, B lacksburg, VA 24061-0435, U SA

²M P I fur Physik kom plexer System e, N othnitzer Str. 38, 01187 D resden, G erm any

A bstract. We study the di usion of gas molecules through a two-dimensional network of polymers with the help of M onte Carlo simulations. The polymers are m odeled as non-interacting random walks on the bonds of a two-dimensional square lattice, while the gas particles occupy the lattice cells. When a particle attempts to jump to a nearest-neighbor empty cell, it has to overcome an energy barrier which is determined by the number of polymer segments on the bond separating the two cells. We investigate the gas current J as a function of the mean segment density , the polymer length `and the probability q^m for hopping across m segments. Whereas J decreases monotonically with for xed `, its behavior for xed and increasing ` depends strongly on q. For sm all, non-zero q, J appears to increase slow ly with `. In contrast, for q = 0, it is dom inated by the underlying percolation problem and can be non-m onotonic. We provide heuristic arguments to put these interesting phenomena into context.

PACS num bers: 05.40 Fb, 64.60 Ak, 61.41.+ e

1. Introduction

Permeation of gas molecules through an amorphous polymer Im is a problem of considerable scientic interest, as well as industrial signi cance [1]. For example, the selective permeability of certain types of polymeric materials is often used for gas separation. It is therefore of primary importance to understand how the di usivity of di erent gases depend on various factors, such as the temperature, the size of the penetrant molecule, and the total amount and distribution of accessible free volume inside the polymer matrix [2]. In a typical gas permeation experiment, a polymer Im, formed by cooling the polymer from the rubbery state below the glass transition, is subjected to a pressure gradient across the Im, so that gas molecules permeate the Im. A fiter a time lag , the pressure on the low-pressure side starts to increase, and eventually, a stationary gas current across the Im equilibrate; this late stage is not of interest here. The important parameters which are often used to describe the permeation process are (i) the solubility S, which gives the total amount of gas trapped in the membrane

and (ii) the di usion coe cient D of a gas molecule inside the network. To determ ine the latter, one approximates the late-time dependence of the pressure by a straight line and obtains its intercept, t_o , with the zero pressure axis. The di usion coe cient then follows from the relation $t_o = L^2=6D$, where L is the thickness of the lm. The product of the solubility and di usion coe cient is referred to as the permeability P = DS, and is a direct measure of the e ciency of the permeation process.

From a slightly di erent point of view, the gas permeation problem may be discussed in the language of (electric) resistor networks. The pressure gradient set up across the membrane is analogous to a xed voltage di erence. Local con gurational uctuations inside the polymer matrix allow gas molecules to jump across energy barriers between voids, forming a connected set of \resistors" which control the ow of the gas current. In fact, passage of (electric) current through a set of random ly distributed resistors is a problem that has been extensively studied in statistical physics [3]. From this perspective, gas di usion through a polymer network is quite intriguing since the matrix of energy barriers and voids can hardly be considered random or uncorrelated.

It is therefore natural to explore the role of these correlations in the transport process. The primary objective of this paper is to introduce a lattice-gas model with correlated, quenched energy barriers to study the transport of gas molecules through the polymer network. While we simplify the description significantly, by reducing it to two dimensions, and modeling polymers as simple non-interacting random walks, we nevertheless retain an essential feature of the original problem, namely, the elect of correlations induced by the polymer connectivity. We not that the currents through this network depend very sensitively on (i) whether particle motion can be completely blocked by certain energy barriers; and (ii) whether these spatially correlated barriers can percolate across the lattice. Our discussion draws on an earlier study [4] in which we investigated the percolation properties of random walks of varying length.

The remainder of this paper is divided into three sections: Section II contains the model description, Section III discusses the M onte C arlo simulation results and Section IV outlines our conclusions.

2. The model

W e consider a polymer network whose large scale structure is static over the time scale of the simulations. This is a reasonable simplication since typical permeation experiments use polymers in the glassy state: Such membranes over better selectivity than those in a nubbery state. Small local rearrangements { which let gas molecules pass from one void to another { do occur and will be modeled via a distribution of energy barriers which the molecules need to overcome. The polymer network is generated by placing N non-interacting random walks of length ` (referred to as \ `-m ers") on a two-dimensional square lattice with L² sites. Each bond of the lattice can carry one orm ore segments (i.e., steps of the random walk), with an average segment density per bond of $= N = 2L^2$. The gas molecules are modeled as hard-core particles which occupy the cells of the

lattice, and no more than one particle is allowed per cell.

W hile modeling polymers as non-interacting (rather than self-avoiding) walks is almost certainly an oversimpli cation, we can o er two motivations for such a simple description. First, real membranes are produced by rapid cooling of a rubbery melt; hence, typical polymer con gurations are \frozen" high-temperature states for which interactions are less important. Second, when discretizing a real network, it is natural to choose the lattice spacing to be comparable to the polymer persistence length. In this case, a polymer \segment" contains many monomers. Since the persistence length is typically much larger than the size of a monomer unit, we have in e ect adopted a coarse-grained description. On this length scale, self-avoidance and other complications may be neglected.

Each polymer segment constitutes an energy barrier in the path of a gas molecule. The dynam ics of the molecules is modeled as activated hopping over these barriers. Once a particle-hole pair, separated by such a barrier, is chosen, the probability for them to exchange is q^m , where m is the number of segments in the barrier and q is just e , with being an energy scale and = $1=k_B T$ being the inverse temperature. As an alternate view, one may consider the particle motion as resulting from the short time scale segmental motion of the polymer. If the probability of displacement of a single segment is q, then q^m would be the probability of simultaneously displacing allm segments.

To model the pressure gradient, the cells in the rst row (y = 0) of the lattice are kept led at all times. At the beginning of the simulation (time t = 0), the remainder of the lattice is empty. At times t > 0, each particle random ly selects a direction of motion with probability 1=4, and attempts to cross the barrier between its originating and target cells. Provided the target cell is empty, the particle will be moved with probability q^m. A fler every particle in the system has attempted a move (on average), t is incremented by one M onte C arlo step (M C S). When a particle arrives in a cell within the last row (y = L), it is removed instantaneously from the lattice. C learly, this sets up a density gradient across the system which drives a particle current in the y-direction.

In the simulations, we measure the following quantities:

- (i) The number of particles which have entered the system up to time t, denoted by M $_1$ (t)
- (ii) The number of particles which have exited the system up to time t, denoted by M $_2$ (t).
- (iii) The mean rst passage time, , for the arrival of the rst particle at the far boundary y = L.

At any time t, therefore, the number of particles absorbed by the polymer network is given by M (t) = M₁(t) M₂(t). At su ciently late times, the system approaches a steady state, which is characterized by a time-independent solubility

M (;';q)
$$\lim_{t \ge 1} M(t)$$

(1)

and a constant particle current, or perm eability, J (; ';q), de ned via

$$J(;;';q) = \lim_{t \to 0} \theta_t M_2(t)$$
 (2)

To give a reference point, the current through an empty lattice would be 1=2. The mean rst-passage time provides inform ation about the typical path length travelled by a particle, and how quickly it hops over the barriers encountered along that path.

The num erical sin ulations were carried out for various values of the segment density and polymer length `. We choose a lattice with 128 128 sites for the sin ulations, which was also the largest lattice sin ulated in [4]. We choose polymer lengths in powers of 4: `= 4ⁿ with n = 0;1;2;3;4. The typical span of even the longest polymer (`= 256) is much smaller than the lattice dimension, so that a single polymer only very rarely extends across the whole lattice. Our choices for the segment density were guided by the phase diagram of the q = 0 system which we will sum marize in the next section. The smallest value of was 0.5 and the largest was 1.0. Intermediate values (e.g. = 0:71) are controlled by N, the (integer) number of polymers of length `placed in the system . For dierent 's, we selected N 's to be within less than a percent of 2 L²=`. So far, we considered just two values of the bond-crossing probability: q = 0.0 and q = 0.1. D ue to computational limitations, we generated between 15 and 48 di erent polymer con gurations for each set of parameters (; `;q). M (t) and M₂(t) are collected for 2 10⁶ M C S for each con guration and then averaged.

Let us comment brie y on statistical errors, which can be estimated by comparing currents for diment congurations at the same (;';q). They are smallest (below 5%) for the shortest polymers and q = 0.1. As 'increases, the errors also become larger, reaching about 20% for '= 256 at this q. For q = 0.0 and especially = 0.71, nite-size e ects allow for both blocked and open congurations at the same (;';q), making it di cult to assign error bars reliably. A conservative estimate would give errors as large as the currents them selves, so that our conclusions can only be preliminary until better statistics are available.

3. Num erical R esults

3.1. The q = 0 case: Percolation of occupied bonds

W hen the bond-crossing probability q vanishes (or, equivalently, the zero tem perature lim it), bonds carrying one or more segments become completely impenetrable. As a consequence, the gas current must vanish if the occupied bonds form a connected path (a \spanning cluster") transverse to the density gradient. The problem, therefore, reduces to bond percolation of N $\mbox{-m}$ ers on a square lattice. We studied this problem in [4], and sum marize only the salient results here.

W ith the segment density (per bond) given by $= N = (2L^2)$, the fraction of occupied bonds, p(; '), approaches a well-de ned value in the therm odynam ic lim it. In our simulations, we found that p decreases with ' for xed and increases with for xed '. W hile the latter behavior is obvious, the form er needs some explanation. To

make it more intuitive, let us consider two situations where the density is kept xed, but the polymer lengths (and hence, their numbers) are dierent. Con gurations with few, long polymers are likely to exhibit numerous bonds which are multiply occupied since a simple random walk retraces any given step with probability 1=4. In contrast, such multiple bond crossings are far less likely for short polymers, even at the same , resulting in a larger p. To rephrase, single segments leave far fewer bonds unoccupied (\free") than longer polymers.

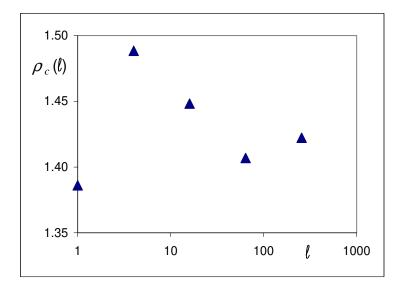
W ith a qualitative understanding of p(;), it is natural to ask how the percolation threshold, $p_c()$, is crossed as one increases at given `. From simulations, we nd that $p_c()$ is a monotonically decreasing function of `, i.e., when ` is large, a smaller number of occupied bonds already su ces to ensure the presence of a spanning cluster. We believe that this is primarily due to long polymers forming extended cigar-shaped objects [5] which percolate more easily [6] than single occupied bonds or short polymers.

Clearly, two consequences of polymerization compete with one another: the elongated shape of the polymers tends to lower, while the presence of multiple occupancies tends to increase, the percolation threshold. Due to this competition, the critical segment density per bond, $_{\rm c}$ ('), is a non-monotonic function of ', shown in Fig.1 for a 128 128 square lattice. We see that $_{\rm c}$ (') increases from $\ln 2 = 0.692$ for ' = 1 to 0.744 for ' = 4 but decreases beyond that to 0.724 (' = 16) and 0.703 for ' = 64. For shorter polymers, $_{\rm c}$ (') is dominated by the elect of multiple occupancies (which increase with '), but for longer ones, their tendency to form extended objects which percolate more easily, takes over. When ' becomes comparable to L, nite-size elects become noticeable, causing $_{\rm c}$ (') to increase again: $_{\rm c}$ (256) = 0.718 for L = 128. Here, multiple occupancies dominate again, this time due to large sections of di erent polymers overlapping one another. Not surprisingly, this elect is more pronounced on smaller lattices, making it di cult to extrapolate the behavior of $_{\rm c}$ ('). We hatever the eventual resolution of these nite-size elects, in the thermodynamic limit $_{\rm c}$ (') plays the role of a phase boundary: a gas current can ow only if $<_{\rm c}$ (').

3.2. The gas current J

Our earlier ndings [4] provide an answer to a simple \yes/no" question: W ill a gas current ow or not? We now turn to a much more detailed question: If a current does ow, what are its quantitative characteristics? By measuring currents, we are probing not only the mere existence of open channels, but also their number and their length: How many distinct paths are there for a gas molecule to travel from one edge of the system to the other, and how many cells will it visit along a given path? A gain, we use a combination of simulations and simple intuitive arguments to explore the answers. We begin with systems in the low temperature lim it q = 0.0, i.e., occupied bonds cannot be crossed at all, and then consider the elects of softening this constraint by having non-zero q.

Our num erical results for the steady-state particle current J (; ';q) are presented



F igure 1. The critical segment density $_{\rm c}$ (') vs. polymer length 'at the percolation threshold for system size 128 128 [4].

in Figs. 2 and 3. In Fig. 2, we show J plotted vs. polymer length ', for xed = 0.5 and q = 0.0. A coording to the results summarized in the previous section, this value of

is well below the percolation density $_{c}$ (') for all 'considered here; hence the current is non-zero for these '. In contrast, the inset shows J vs. 'at a higher density, = 0:71, which is within a few percent of the critical $_{c}$ ('). In fact, for '= 1, lies slightly above the critical $_{c}$ (1) = ln 2, and consequently, no current should ow for this '. As one m ight anticipate, the absolute values for the currents are much sm aller (by at least a factor of 10) for the larger , since m ore bonds are blocked in that case. On a m ore quantitative level, we observe very di erent behaviors at the two densities. For = 0.5, J decreases with ', for all but the sm allest '. In contrast, at = 0:71, the current rst increases, then drops o again to a m inim um at '= 64, after which it recovers. Thus, polymerization has very di erent e ects on the current, at low and high segment density.

We now attempt to interpret these ndings, in the light of our percolation study sum marized above. Considering, rst, = 0.5, we note that this value is wellbelow $_{\rm c}$ (') for all 'considered. In other words, a typical con guration exhibits only nite clusters of occupied bonds, allowing for num erous current-carrying channels with a length of O (L). Polymerizing single segments ('= 1) into short polymers (say, '= 4) frees some occupied bonds (by increasing multiple occupancies) but has little e ect on the number or the length of the conducting channels. Thus, the current for '= 4 is, at best, slightly enhanced over the current at '= 1. However, as the polymers become longer, they also extend further, forcing particles to ow around them. Moreover, longer polymers begin to form \loops" which enclose a fair fraction of free, but now inaccessible, bonds. Hence, having a few long polymers in the system can increase the elective length of the

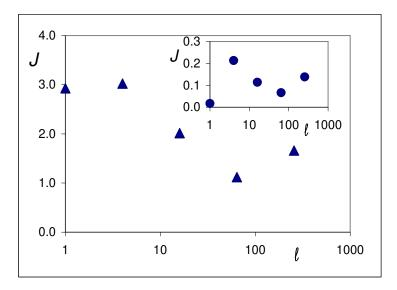


Figure 2. The gas current J (; ';q), integrated over 100 M C S, vs. polymer length ' for = 0:5 and = 0:71 (inset), at q = 0.0 for an 128 128 system.

conducting channels signi cantly and thus decrease the current, as illustrated by Fig.2.

Turning to the inset of Fig. 2, the picture changes drastically. This density (=0.71) is within a few percent of the percolation threshold, $_{\rm c}(`)$; if any open channels exist, they are rare and fractal. Even m inor rearrangements of occupied bonds suce to open a new channel, or block an existing one. Turning to specify "s, we recall that = 0.71 is slightly above the percolation threshold for single segments: $_{\rm c}(1) = 0.692$. Hence, for `= 1 no current should ow, at least in the therm odynamic limit. However, nite-size e ects wash out a sharp percolation threshold, so that a very small current is observed: a few of the simulated polymer congurations did not percolate.

If single segments are tied together into longer polymers with, say = 4, the number of occupied bonds is lowered signi cantly, since higher occupancies will be generated. As a result, a much larger segment density is required for percolation: $_{\rm c}(4) = 0.744$. Translated into currents, this implies that the = 4 system will carry a signi cant current at = 0.71, as borne out by the data shown in the inset. Yet, the tendency of polymers to form extended objects competes with this trend. We believe that the minimum, observed at = 64, is genuine (even though it lies well within the error bars) due to the fact that this system is extremely close to the percolation threshold: $_{\rm c}(64) = 0.703$. If it were not for nite-size elects, we would expect the current to vanish here. To summarize, J (0.71; ';0.0) is dominated by the behavior of $_{\rm c}(')$: J vanishes if $> _{\rm c}(')$, and otherwise roughly follows $_{\rm c}(')$: the distance to the percolation threshold $_{\rm c}(')$ controls the number of open channels which, in turn, control the current. Of course, there is no need to simulate system s with densities $> _{\rm c}(')$ since the currents are expected to vanish.

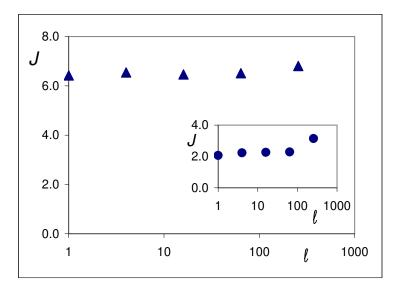


Figure 3. The gas current J (; ';q), integrated over 100 M C S, vs. polymer length ' for = 0.5 and = 1.0 (inset), at q = 0.1 for an 128 128 system .

Let us now compare these ndings to currents measured in systems with nite energy barriers. Speci cally, we choose q = 0:1 for the rate with which a singly occupied bond is crossed by a gas molecule. For a bond occupied by m segments, this rate drops to q^m . Fig. 3 shows the corresponding currents for = 0.5 and = 1.0 (inset). Both data sets show currents J (; ';0:1) which appear to increase gently with '. In terms of absolute values, J (0:5; ';0:1) is larger than J (1:0; ';0:1) because fewer bonds are occupied at the lower density. O f course, J (0:5; ';0:1) is also larger than J (0:5; ';0:0): even though both cases have (on average) the same number of occupied bonds, these are blocked completely in the latter, but not the form er case.

For q = 0:1, a singly occupied bond allows gas molecules to cross in one out of 10 attempts. In order to block e ciently, a bond should carry, say, three orm ore segments, so that the rate of crossing is reduced to 10⁻³ or less. W hile such \highly occupied" bonds exist, of course, they are extremely unlikely to form large connected clusters, even for the largest `: they constitute less than about 10% of bonds for = 0.5, and less than about 15% for = 1.0. As a result, there are no extended objects that might impede the ow of particles; instead, the currents are dominated by the number of completely free (m = 0) and singly occupied (m = 1) bonds. Unlike the q = 0.0 case, domains of unoccupied bonds inside polymer boops can now be accessed and contribute to the currents. This e ect is particularly stark for systems above the percolation threshold: e.g., at density = 1.0 with q = 0, all currents would vanish.

Regarding the small dip observed in the = 0.5 data, we have no convincing explanation to o er at this stage. W ith statistical errors of about 10%, it seems hardly signi cant. Yet, it is conceivable that the J(;';q) data relect, in some very loose sense, the \sum " of a residual current owing only across connected free bonds (given by J(; `;0:0)), plus a contribution carried by the remaining (isolated) free bonds and singly occupied ones. Since the latter is likely to increase monotonically with `, while J(0:5; `;0:0) is monotonically decreasing, one might interpret the dip in J(0:5; `;0:1) as being the result of \adding" the two trends. Better data are needed before these questions can be settled satisfactorily.

3.3. Solubility M and rst passage time

In very general terms, the current J may be thought of as dependent on two major factors: how many particles are present inside the matrix at any given time, and how fast they move across barriers, on average. In order to quantify these, we measured the particle 'solubility' M (; ';q) in the steady state and the mean 'rst passage time', which is the time it takes for the rst particle to emerge out of the network at its far end. If we adopt a simplistic view and imagine that the (barrier-hopping) motion of a single particle inside the polymer network is simply di usion with an elective di usion coelected, then the rst passage time provides a measure of D: longer time intervals imply lower D.

We nd that the solubility M (;';q) roughly trails the current data: Higher currents are associated with larger M (;';q), and vice versa. Given that higher currents in ply more open channels (which can then be led with additional particles) and fewer (if any) inaccessible domains, this seem s plausible. Our data for the mean rst passage time in q = 0.0 system s are unfortunately very noisy, so that no reliable conclusions can be drawn. For the q = 0.1 system s, decreases with ', indicating that particles encounter fewer obstacles on their way through the network. A gain, this broadly m irrors the current data.

4. Conclusions

In this paper, we studied a simple model of gas transport through a polymermem brane. The membrane is modeled as a network of non-interacting random walks, placed on the bonds of a square lattice in two dimensions. The network is characterized by the total segment density, , and the length, ', of the random walks. The gas molecules are modeled as hard-core particles performing activated hopping from one lattice cell to a nearest neighbor. When they cross a bond carrying mission entropy barrier q^n , with q = e. At one end of the lattice, the particle density is held at unity; at the other end, particles are immediately removed. These boundary conditions drive particles across the network. To quantify the transport properties of the network, we focus priminarily on the gas current, J (; ';q), in the steady state. We explore in particular how polymerization at is easyment density (i.e., joining a given number of segments into polymers of varying length) a ects the currents. We also measure the total number of particles stored in the network, as well as the mean inst passage time for the rist particle to arrive at the far end of the lattice.

It is immediately obvious that this problem will be most interesting, and most di cult, in the low temperature regime, when the polymers form signi cant obstacles. Considering therefore small values of q, including q = 0, our observations suggest that the transport properties of such a polymer network are a ected by a competition of two main features. (i) W hen the total segment density is xed, the fraction of multiply occupied bonds increases since random walks frequently \retrace" their last step. As a result, polym erization generates a larger num ber of completely free (m = 0) bonds which facilitate particle motion. (ii) As the polymers increase in length, their radius of gyration also increases, as . The polymers form extended, cigar-shaped objects which m ay enclose dom ains of unoccupied bonds and block particles very e ciently, especially for q = 0. As a result, for q = 0, the current is controlled by the underlying polymer percolation problem : it is strictly zero when the polymers form a connected cluster of occupied bonds transverse to the density gradient. Exploring the associated percolation threshold, $c(\mathbf{)}$, as a function of **'**, we not that increasing the fraction of free bonds tends to shift it to higher densities while creating extended ob jects and \loops" pushes it towards lower densities; hence, $_{\rm C}$ (') is actually non-m onotonic in '. Not surprisingly, the behavior of the currents is very subtle: For = 0.5 (well below the percolation threshold), the current decreases with ', as larger polymers block more e ciently; for = 0:71, the current is non-monotonic, rejecting the behavior of $_{c}$ (').

For nonzero q, speci cally q = 0.1, the picture changes signi cantly. The nite extent of the polymers becomes far less important when particles can cross occupied bonds with nonzero probability. As a result, the dominant factor is now the number of bonds which allow for high particle throughput, namely, m = 0 bonds. Since their number increases with ', the currents generally increase. Of course, the picture m ight become more complex again when the segment density becomes excessively large, generating a large number of highly occupied" bonds.

To sum marize, the transport properties of a random walk network are highly nontrivial. C learly, we have explored only a small dom aim of the full parameter space, and our statistical errors are still large. Moreover, to reject real polymers, more sophisticated models should surely be invoked, and more surprises may well be in store.

A cknow ledgem ents. It is a pleasure to acknow ledge fruitful discussions with E. M arand and H.H ilhorst. O ver the years, both BS and RKPZ have enjoyed m any hours with L.Schafer who taught us much of what we know about polymers. This work was partially supported by NSF DMR-0088451 and DMR-0414122. GM thanks the M ax P lanck G esellschaft for nancial support and computational resources.

- E.Kesting and A.K.Fritzsche, Polymeric gas separation membranes (John W iley and Sons, New York 1993).
- [2] A.Thran, G.K roll, F.Faupel, J.Polym. Sc. B 37, 3344 (1999).
- [3] S.Kirkpatrick, Rev.M od.Phys.45, 574 (1973); I.W ebm an, Phys.Rev.Lett.47, 1496 (1981); A.
 B.Harris and T.C.Lubensky, Phys.Rev.E 35, 6964 (1987); O.Stenull, H.K. Janssen and K.
 O erding, Phys.Rev.E 59, 4919 (1999).

G as permeation through a polymer network

- [4] Manoj Gopalakrishnan, B. Schm ittm ann, and R. K. P. Zia, J. Phys. A: Math. Gen. 37, L337 (2004).
- [5] H W . Diehland E. Eisenriegler, J. Phys. A 22, L87 (1989); F. Fougere and J. Desbois, J. Phys. A 26, 7253 (1993); L. Schafer, Excluded Volum e E ects in Polymer Solutions, as Explained by the Renormalization Group. Springer, Berlin (1999).
- [6] M.F.Thorpe and P.N.Sen, J.Acoust. Soc. Am. 77, 1764 (1985); W.Xia and M.F.Thorpe, Phys. Rev. A 38, 2650 (1988).