Jerem y M. Moix and Rigoberto Hernandez

Center for Computational and Molecular Science and Technology,

School of Chemistry and Biochemistry,

Georgia Institute of Technology,

Atlanta, GA 30332-0400

(Dated:March 22, 2024)

Abstract

In the Langevin form alism, the delicate balance maintained between the uctuations in the system and their corresponding dissipation may be upset by the presence of a secondary, space-dependent stochastic force, particularly in the low friction regime. In prior work, the latter was dissipated self-consistently through an additional uniform (mean-eld) friction [Shepherd and Hernandez, J. Chem. Phys., 115, 2430-2438 (2001).] An alternative approach to ensure that equipartition is satis ed relies on the use of a space-dependent friction while ignoring nonlocal correlations. The approach is evaluated with respect to its ability to maintain constant temperature for two simple one-dimensional, stochastic potentials of mean force wherein the friction can be evaluated explicitly when there is no memory in the barriers. The use of a space-dependent friction is capable of providing qualitatively sim ilar results to those obtained previously, but in extrem e cases, deviations from equipartition may be observed due to the neglect of the memory e ects present in the stochastic potentials.

I. IN TRODUCTION

In the theory of diusion processes over xed barriers, num erous studies have shown that the dissipative term in the Langevin equation is rarely constant along the reaction coordinate.^{1,2,3,4,5,6,7,8} A general rate theory when the friction is both space-and time-dependent has been developed to account for this phenom enon over the entire friction regim e.9,10,11 O nem ight naively expect that a space-dependent com ponent must be included in the friction kernel to capture the essential dynam ics of a given system . However, this is not always the case. Several groups have shown that the average dynam ical properties m ay still be adequately described by a generalized Langevin equation with space-independent friction even when the reaction coordinate has a strong spatial dependence.^{2,4,6,12} An analysis by Haynes and Voth concluded that the key factor is not whether the friction is space-dependent, since it generally will be, but rather how the friction varies along the reaction coordinate.¹³ In particular, they suggest that the symmetry of the spacedependent friction with respect to the barrier can be used as a metric for evaluating the role of the friction in the dynam ics. Sim ilar product and reactant states will give rise to sim ilar (sym m etric) friction com ponents about the transition state. Perhaps surprisingly, an antisymmetric friction does not have a signi cant impact on the dynamics, while a symmetric friction can result in large deviations from the predictions of standard rate theories for processes with space-independent friction.^{3,4,6,8,13,14} Thus, the Langevin model with a uniform e ective friction can often approximate the dynamics of projected variables even if the form al projection would have required a space-dependent m odel.

The central question explored in this work is whether a single uniform e ective friction su ces even when the Langevin system is subjected to an external space-

dependent stochastic potential. The behavior of a Brownian particle di using across various subsets of this class of potentials has been the subject of intense research.^{15,16,17,18,19,20,21,22,23} This activity has largely been motivated by the discovery of resonant activation in which the rate of transport over a stochastic barrier exhibits a maximum as a function of the correlation time in the uctuations of the barrier height.¹⁵ However, until recently, simulations of these systems have not been performed in the low friction regime, where deviations from equipartition may occur, due to an inability to adequately describe the friction in the presence of an additional stochastic force.^{24,25} In previous work, the dissipation of this excess energy was achieved through a self-consistent approach in which the friction constant is renorm alized iteratively until equipartition is satis ed.24 This renorm alization is approxim at because it does not explicitly account for the correlations between the external stochastic forces across space and time, but rather uses a single mean friction to dissipate theses forces at times longer than their correlation times. A possible im provem ent to the self-consistent approach can be obtained by allowing the friction to be space-dependent while explicitly ignoring the memory in the stochastic potential, In the special case that the stochastic potential has no m em ory, then this treatm ent is exact. How ever, this approxim ation is often not justi ed when m odeling real systems and therefore, the model potentials employed are chosen to have an exponentially decaying m em ory of their past states. In the most extrem e cases, these correlations can result in deviations from equipartition during the course of the simulation, although the space-dependent friction dissipates such uctuations correctly in most situations. The general conclusion appears to be that the more detailed space-dependent approach is in qualitative agreement with the self-consistent approach and hence, as in the xed barrier case, Langevin

systems with stochastic forces may be dissipated by a single (though renorm alized) uniform friction.

The conclusions of this work are supported by a study of two di erent classes of one-dimensional problems in which the particle di uses across a periodic array of coherent or incoherent barriers. These two cases can be specied by sinusoidal or merged-harm onic-oscillator potentials, respectively. For such simple forms of the stochastic potential, analytic expressions for the friction as a function of the spatial coordinate can readily be obtained and are presented in Sec. II. The resulting Langevin dynam ics across these potentials dissipated either uniform ly or through the space-dependent friction are illustrated in Sec. III.

II. LANGEVIN MODEL WITH STOCHASTIC POTENTIALS

An equation of motion describing the di usion of a particle in uenced by a stochastic potential of mean force can be adequately described by a phenom enolog-icalLangevin equation of the form,

$$v = (t)v + (t) + F(x;t);$$
 (1)

where F(x;t) $r_x U(x;t)$ is an external stochastic force, and (t) is the friction required to dissipate both the therm all forces and those due to the external stochastic potential. The therm all bath is described by (t), which is a G aussian white noise source with time correlation given by the uctuation-dissipation relation (FDR),

h (t) (
$$t^0$$
) i = 2 k_B T _{th} (t t^0) : (2)

In the lim it that F(x;t) = F(x;0) for all t, these equations reduce to the Langevin equation with (t) = th. O therw ise, the question remains as to what is the appropriate form of (t). Two approaches for addressing this question are presented in Sections IIB and IIC, after rst describing the explicit form s of the stochastic potentials.

A. Stochastic Potential R epresentation

The space-dependent friction (SDF) that arises from the uctuations in F (x;t) can readily be evaluated analytically for two di erent classes of one-dimensional stochastic potentials. The rst of these is a sinusoidal potential taking the general form,

$$U(x;t) = E_b + \frac{1}{2}(t) \sin \frac{x}{2} + 1;$$
 (3)

in which the barriers uctuate coherently with each other. The second is constructed using a series of m erged harm onic oscillators (M HOs) in which each barrier is allowed to uctuate independently (incoherently) of one another, and is speci ed by

$$U (x;t) = \begin{cases} \frac{1}{2}k_{0}(x \ x_{m}^{0})^{2} & \text{for } x_{m}^{0} < x \ x_{m} \\ V_{m}^{z} + \frac{1}{2}k_{m}^{z}(x \ x_{m}^{z})^{2} & \text{for } x_{m} < x \ x_{m}^{+} ; \\ \frac{1}{2}k_{0}(x \ x_{m+1}^{0})^{2} & \text{for } x_{m}^{+} < x \ x_{m+1}^{0} \end{cases}$$
(4)

where the mth well and adjacent barrier are centered at $x_m^0 = = 2 + m$ and $x_m^z = m$, respectively. The connection points are chosen to ensure continuity in the potential and its rst derivative such that $x_m = k_0 = (2k_0 - 2k_m^z) + m$. As opposed to the sinusoidal potential, the width of the M HO barriers varies stochastically in time according to the relation $k_m^z =$

 $(k_0 + (m;t))$, which, in turn, de nes the barrier height $V_m^z = k_0 k_m^z$ ² = $(8k_0 \ 8k_m^z)$. The remaining parameters in the potentials are chosen such that the lattice spacing is 4 and the thermal energy of the particle is 1=6 of the average value of the barrier heights.

The stochastic term, (t), is de ned as an Omstein-Uhlenbeck process governed by the following di erential equation,

$$\underline{(t)} = \frac{(t)}{c} + \frac{2^{2}}{c} (t);$$
 (5)

with the probability distribution,

P ((t)) =
$$p \frac{1}{2^{2}} \exp \left(\frac{(t)^{2}}{2^{2}}\right)$$
; (6)

and time correlation,

h (t) (t⁰)i =
$${}^{2} \exp \frac{t}{c} t^{0} j$$
; (7)

The variance of the distribution is given by 2 , $_c$ is the correlation time, and (t) is an additional white noise source. The distribution of barriers heights for the sinusoidal potential is given directly by the distribution of (t), but due to the nature of the expression for the barrier heights of the MHOs, the resulting distribution for this potential takes on a more complex form that is sharper and slightly skewed compared with Eq. 6. As a result, a much smaller range of uctuations is allowed for the MHO than the sinusoidal potential to ensure that the distribution does not become a signi cantly non-G aussian. M ore details on the exact behavior of the MHO barrier heights are provided in Ref. 24.

B. Uniform Dissipation

In previous work,²⁴ a self-consistent procedure was developed to ensure that the evolution of the system using Eq. 1 remains in thermal equilibrium. This was accomplished through an iterative procedure in which the friction, given by the sum of the two contributions

from the therm albath and the stochastic potential, i.e.: $_{\rm th}$ + $_{\rm F}$, is renorm alized according to the relation,

$${}^{(n+1)} = {}^{(n)} \frac{hv^2(t)i_n}{k_b T}$$
 : (8)

The friction for the next iteration is determ ined from the value of the friction at the current step scaled by the magnitude of the deviation from equipartition seen in the dynam ics until convergence is reached to within a desired accuracy. Them ain criticism to this approach lies in the approximation made in developing Eq.8 in which the stochastic potential is treated as a local noise source, F, obeying a uctuation-dissipation relation equivalent to Eq.2. However, the stochastic potentials have mem – ory and are therefore nonlocal in nature leading to nonvanishing cumulants at third and higher orders. These e ects are included, but only in an average manner, to second order in this approach.

C. Space-D ependent D issipation

An alternative approach to dissipating the external stochastic force relies on replacing the space- and timedependent friction, (x;t), by a space-dependent friction,

(x(t)), satisfying a local FDR.G iven that the size of the uctuations in F (x;t) depend on x at a given t, a B row nian particle m oving quickly across the surface will experience a series of forces whose relative m agnitudes depend on the particle's velocity. How ever when the the B row nian particle m oves slow ly, the particle w ill sam ple only the local uctuations of the stochastic potential in the vicinity of its local position x. In this regime, the particle arrives at a local quasi-equilibrium which must necessarily satisfy the FDR locally. This suggests that the dissipation should not be uniform, but rather should depend on position, and therefore indirectly on time. It should be noted that while the mean-eld approach described in the previous subsection is capable of including the average of the correlations between the uctuations, the approximation made here does not account for any of the memory e ects. However, in the lim it that there is no memory in the external stochastic potential, the following results are exact.

The question now arises of how to explicitly describe the friction constant in the presence of an additional uctuating force resulting from the potentials of mean force given in Eqns. 3 and 4. The friction constant must dissipate the excess energy that arises from the uctuating forces through a local space-dependent FDR,

$$2k_{\rm B} T_{\rm c}(x;t) = h F_{\rm c}(x;t)^2 i;$$
 (9)

where the cum ulative force is simply the sum of the thermalG aussian noise and the stochastic force arising from the external potential, $F_c = F_{th} + F_U$. Assuming the respective uctuations in the bath and the potential are

uncorrelated, i.e. $h F_{th} F_{U} i = 0$, then Eq. (9), reduces to

$$2k_{\rm B}T_{\rm c}(x;t) = h(t)(t^{0})i + hF_{\rm U}(x;t)^{2}i;$$
(10)

The therm al uctuations are ohm ic as given in Eq.2, and the relationship for the uctuations in the force is $F_U(x;t) = F_U(x;t) + F_U(x;t)i$, where the average is taken with respect to the auxiliary stochastic variable, . The average value of the force can be determined according to the usual integrals,

$$hF_{U}(x;t)i = \frac{\prod_{1}^{R_{1}} dP()r_{x}U(x;t)}{\prod_{1}^{L} dP()}; \quad (11)$$

where the uctuations in the force are governed by the stochastic O mstein-U hlenbeck process, , whose probability distribution is given by Eq. 6.

The remaining steps of the derivation rely upon the specic form of the potential. As an illustration, the SDF is evaluated explicitly below for the simpler sinusoidal (coherent) stochastic potential. (The results for the incoherent M HO potential can be found in the Appendix.) The derivation begins by direct evaluation of Eq. 10 for the specic c class of potentials. As remarked above, the rst term reproduces the FDR, Eq. 2, for the therm al forces. Ignoring the correlation in the forces at di erent times, the second reduces to:

$$h F_{U} (\mathbf{x}; \mathbf{t})^{2} \mathbf{i} = \frac{2}{4} \cos^{2} \frac{\mathbf{x}}{2}; \mathbf{t}$$

$$d E_{b} + \frac{1}{2} P(\mathbf{i})$$

$$h^{-1} \frac{\mathbf{x}}{2} \cos \frac{\mathbf{x}}{2}; \mathbf{t}$$

$$Z_{-1}^{2} \mathbf{k} + \frac{1}{2} P(\mathbf{i})^{2} : (12)$$

The Gaussian integrals are readily evaluated to yield:

h F_U (x;t)²i =
$$\frac{2}{16} \cos^2(\frac{x}{2};t)$$
: (13)

Upon substitution into Eq.9, the explicit form of the SDF is

$$_{c}(x;t) = _{th}(t t^{0}) + \frac{2 2}{32k_{B}T}\cos^{2}(\frac{x}{2};t):$$
 (14)

This is the simplest possible form for this result, and is due to the separability of the potential into a sum of determ inistic and linear stochastic terms. In fact, it is easily shown that for any separable potential of the form,

$$U(x;t) = U(x) + (t)W(x);$$
 (15)

where U(x) is the determ inistic component of the potential of mean force, then the additional friction due to the stochastic potential is given by

$$h F_{U} (x;t)^{2} i = (r_{x} W (x))^{2} d (^{2}) P();$$
 (16)

provided the distribution is norm alized. The M HO does not satisfy the condition of Eq. 15 and hence its friction correction can not be obtained by Eq. 16. The form of the friction correction for the M HO consequently contains m ore terms, but the requisite approximation (that the forces are uncorrelated at di erent times) enters the derivation in a conceptually equivalent way.

D. M ean First-Passage T im es

The dynam ics of the system were characterized by the mean rst passage time (MFPT) of a particle to escape its initialm inim a and establish a quasi-equilibrium within another well. With periodic, stochastic potentials, this may be accomplished by de ning a region of the phase space of the particle bounded by an energetic constraint.²⁶ The MFPT is simply the average of a sufcient number of rst passage processes into this region, with the corresponding rate given by the inverse of the MFPT.W hile the incorporation of a space-dependent friction in the algorithm for the numerical integration of the equations of motion would seem ingly result in a dram atic increase in computational expense, the actual e ort is comparable to the previous mean-eld approach because the prelim inary convergence procedure for the friction constant is now unnecessary.

III. RESULTS AND DISCUSSION

The analytic and numerical space-dependent components of the friction over one period of the MHO and sinusoidal potentials can be seen in the bottom panel of Figs. 1 and 2, respectively, with the numerical results averaged over 500 representative trajectories.

The top panels display the uctuations in the potential and the resulting forces that give rise to the spacedependent friction. The analytic form s of the SDF, displayed as the dotted white line, agree with the corresponding num erical results, and exact agreem ent is obtained upon further averaging. The uctuations in the forces reach a maximum at approximately the midpoint between the m inim a and m axim a, where deviations from the average force take on the largest values. The uctuations in the potential are largest at the barriers, while the forces are zero at these locations. This leads to a vanishing contribution to the total friction from the spacedependent com ponent at these points. In the well region, the behavior of the SDF for the sinusoidal and MHO potentials is inherently di erent. The SDF for the MHO is zero outside of the barrier region since the wells do not uctuate by construction. However, the sinusoidal potential uctuates continuously throughout leading to a friction correction along the entire reaction coordinate. C onsequently, the m agnitude of the friction correction in sim ulations employing the sinusoidal potential are slightly larger than that in those employing the MHO.But, as

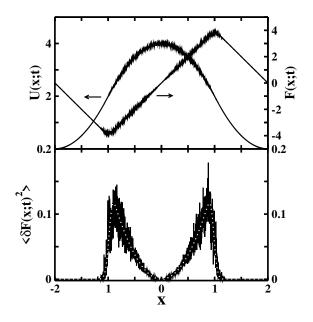


FIG.1: Representative uctuations over one period of the M H O potential and force (top panel), and the resulting spacedependent friction (bottom panel). The num erical component in the bottom panel is displayed as the solid black line, with the analytic result, given in the Appendix, as the dotted white line. The temperature is 2/3, the variance is 0.22, and the therm al friction is 0.08.

illustrated below, this e ect does not have a dram atic e ect on the resulting dynam ics.

Values of the friction corrections calculated from the iterative and space-dependent approaches for the MHO and sinusoidal potentials are displayed in Table I with the values of the therm al friction listed in the left-most column.

The variance and correlation time for both potentials is 0.22 and 1, respectively. The resulting tem peratures, hv²i), are also listed for the space-dependent (k_B T approach. The friction correction in the self-consistent method ensures equipartition by de nition, and therefore, is not listed. The magnitude of the SDF for all values of c follow accordingly; how ever this is the only value with respect to the given variance for which any deviation from equipartition is observed. As can be seen, both the self-consistent and space-dependent components of the total friction for each potential provide negligible contributions for this variance since the magnitude of the uctuations in the barrier height are relatively sm all. Therefore the total friction is a sum of a large therm al com ponent, and a space-dependent contribution. The slight di erences in the magnitudes of the SDF for the two potentials can be attributed to the piecew ise nature of the MHO potential. The particles spend most of the simulation time in the wells which do not uctuate. A contribution to the total friction from the space-dependent term is included only when the energetically-lim ited particle accum ulates enough energy to explore the upper portion

		МНО		Sin			
th	$h_{\rm F} i_0$	h _F i _{sdf}	$hv^2 i_{sdf}$	h _F i ₀	h _F i _{sdf}	$hv^2 i_{sdf}$	
0:08	0:00	0:01	0 : 67	0:00	0:03	0:69	
0:2	0:00	0:01	0 : 67	0:00	0:03	0 : 68	
0:4	0:00	0:01	0 : 67	0:01	0:03	0 : 67	

TABLE I: The average of the friction corrections, $_{\rm F}$, calculated by the iterative self-consistent (0) and space-dependent (sdf) approaches for the MHO and sinusoidal potentials. The resulting temperatures are also included for the space-dependent friction. In all cases the temperature is 2/3 (in units of a standard temperature, $k_{\rm b}T_0$), the variance, $^2 = 0.22$, and the correlation time, $_{\rm c} = 1$.

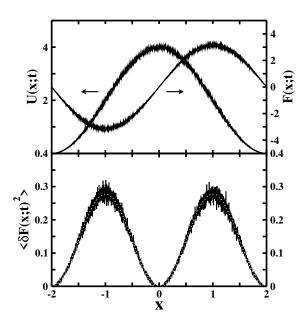


FIG. 2: Representative uctuations over one period of the sinusoidal potential and force (top panel), and the resulting space-dependent friction (bottom panel). The num erical result is displayed as the solid black line, with the analytic result, given by Eq. 14, shown as the dotted white line. The parameters used are the same as in Fig. 1.

of the MHO potential.

To further explore the accuracy of the space-dependent approach, the sinusoidal potential has been studied with a ten-fold increase in the variance from 0.22 to 2.2. The values of the friction correction from these simulations are listed in Table II.

The displayed correlation times, c, are those that exhibit the largest resonant activation. Consequently, if memory elects in the barrier heights are important in determining the friction constant, it should be manifested here. A lthough not shown for brevity, outside this region of the correlation time, the magnitude of the deviations from equipartition decrease rapidly, but the size of the space-dependent components remains roughly constant. Similarly, the corresponding corrections arising in the self-consistent method also approach zero. A s can be seen from Table II, the space-dependent approach results

in a correction that is roughly constant for all values of the correlation time, while the iterative approach does exhibit some variation with _c. This is the expected result since the space-dependent friction assumes the uctuations in the potential are local and therefore, ignores any correlation in the barrier heights. The iterative approach, how ever, is capable of incorporating the mem ory of the potential into the friction correction, but only in an averagem anner. As a consequence, signi cant deviations from equipartition may be observed when simulations are performed with a space-dependent friction that ignores the correlation e ects, as illustrated by this extrem e example.

Figs. 3 and 4 display the MFPTs obtained for the MHO potential with the results from the spacedependent and self-consistent approaches in the top and bottom panels, respectively.

The results in Fig. 3 have been calculated using a variance of $^2 = 0.05$, while those in Fig. 4 use $^2 = 0.22$. The corresponding results for the sinusoidal potential using a variance of 0.22 can be seen in Fig. 5. The values on the broken axis represent the num erically calculated MFPTs in the lim its of correlation time, c. In the zerocorrelation time limit, the uctuations in the potential are so rapid that the particle e ectively experiences the average, stationary potential, from which the dynam ics were calculated. In the lim it of in nite correlations, uctuations in the potential are nonexistent, and therefore the particle experiences a single realization of the potential with constant barrier heights determ ined by the initial value sam pled from the distribution. The MFPTs displayed in Fig. 4 obtained with a larger variance alters the magnitude of the resonant activation, but in uences the results for the two approaches equally. The results from the simulations with a space-dependent friction are system atically shifted to low erM FPT sas seen in all three gures. This trend is most readily explained through by the trends in Table. I. In the low friction regime, an increase in the friction increases the corresponding rate of transport. The average space-dependent contribution is always larger than its respective mean eld counterpart, and is expected to have the largest e ect on the results with the sm allest therm al friction. The uctuations present along the entire reaction coordinate of the sinusoidal potential do not appear to have a dram atic e ect

	c = 10 ¹			${\rm c} = 10^{0}$			$_{\rm c} = 10^1$		
th	h _F i ₀	h _F i _{sdf}	hv ² i _{sd f}	h _F i ₀	h _F i _{sdf}	$hv^2 i_{sdf}$	h _F i ₀	h _F i _{sdf}	$hv^2 i_{sdf}$
0:08	0:04	0:28	0:72	0:05	0:29	0:74	0:01	0:28	0:68
0:2	0:04	0:28	0:71	0:05	0:29	0:72	0:01	0:28	0 : 68
0:4	0:04	0:28	0:70	0:06	0:29	0:71	0:01	0:28	0 : 67

TABLE II: The average of the friction corrections, $_{\rm F}$, calculated by the iterative self-consistent (0) and space-dependent approaches (sdf) for the sinusoidal potential. The resulting temperatures are also included for the space-dependent friction m ethod. The temperature is 2/3 in all cases and the variance, $^2 = 22$.

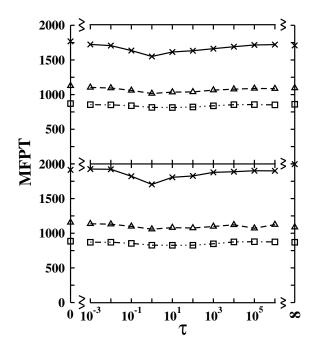


FIG.3: The mean rst-passage times (MFPT) for a particle di using across the MHO stochastic potential are displayed for two possible scenarios of the dissipative mechanism. The top panel uses space-dependent friction, and the bottom displays the uniform friction determined by the self-consistent method. The variance for both is 0.05, and the three lines correspond to values of the thermal friction of 0.08 (solid curve with x symbols), 0.2 (dashed curve with triangles), and 0.4 (dot-dashed curve with squares). The symbols on the broken axis represent the num erically calculated MFPTs at the limits of the correlation time.

on the dynam ics. The results in Fig. 5 for the sinusoidal potential follow the sam e trend as those in Figs. 3 and 4 for the M HO potential indicating that the SDF approach is capable of adequately describing the uctuations in the system. A side from the shift, the general behavior of the M FPT is adequately reproduced by both m ethods, particularly at larger values of the therm al friction when the space-dependent component becomes less signi cant. At this level of description, each of the two approaches for constructing the friction are capable of capturing the essential dynam ics of the system. How ever, som e advan-

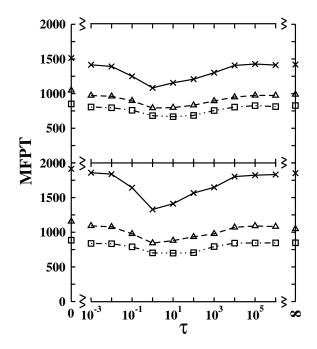


FIG.4: The mean rst-passage times (M FPT) for a particle di using across the M HO stochastic potential are displayed for two possible scenarios of the dissipative mechanism. The parameters are the same as in Fig.3, except the variance is 0.22.

tage is gained by using the self-consistent method because it ensures the system is kept at constant tem perature for all values of the correlation time throughout the simulation, while the space-dependent approach may lead to deviations in extreme cases. The most signi cant di erence between the two methods can be seen at interm ediate correlation times, in which the resonant activation observed from the iterative approach is slightly more pronounced. This can particularly be seen in the MFPTswhen the friction case takes on the sm allest value of th = 0.08. Since the resonant activation arises from correlations in the barrier heights, it is not surprising that simulations incorporating a friction capable of accounting for this phenom enon can have a noticeable impact on the dynamics, even if it does so only in an average m anner.

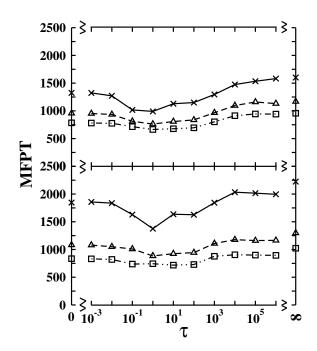


FIG. 5: The mean rst-passage times (MFPT) for a particle di using across the sinusoidal stochastic potential are displayed for two possible scenarios of the dissipative mechanism. O ther than for the change from the MHO to the sinusoidal potential, the parameters are the same as in Fig. 4.

IV. CONCLUSIONS

The space-dependent friction arising from the presence of a secondary (external) stochastic potential in the Langevin equation has been explicitly derived for two sim ple classes of the stochastic potentials. The num erical results are in excellent agreement with analytic expressions describing the space-dependent friction. The resulting dynam ics have been com pared to those obtained

VI. APPENDIX

using an alternate approach in which a uniform correction is calculated self-consistently. A lthough the latter approach does e ectively include the tim e correlation between the barrier uctuations at long times, the former does not in any sense. This neglect may result in deviations from equipartition in some extrem e cases. How ever, both approaches are capable of capturing the essential dynamics of the system and lead to the now expected resonant activation phenom enon. Consequently, the central result of this paper is that the Langevin dynamics of a particle under external stochastic potentials can be properly dissipated by a single uniform renorm alized friction w ithout loss of qualitative (and often quantitative) accuracy.

The role of the memory time in an external stochastic potential acting on a particle described by a generalized Langevin equation of motion is still an open question. In this limit, there would presum ably be an interplay between the memory time of the thermal friction and that of the stochastic potential. When the latter is small compared to the former, the quasi-equilibrium condition central to this work would no longer be satised by the particle, and hence it is expected that a non-uniform (and time-dependent) friction correction would then be needed.

V. ACKNOW LEDGMENTS

RH gratefully acknow ledges A braham N itzan for an insightful question whose answer became this paper. This work has been partially supported by a National Science Foundation G rant, No.NSF 02-123320. The Center for C om putational Science and Technology is supported through a Shared U niversity Research (SUR) grant from IBM and G eorgia Tech. A dditionally, RH is the G oizueta Foundation Junior Professor.

The piecew ise nature of the MHO potential results in a piecew ise form for the associated SDF. A lthough incoherent, every barrier gives rise to the same averages, and hence the procedure needs to be carried out only over a small region de ned by the closed interval, $[x_m^0; x_m^z]$. The limits of integration over this region can be determined from the expression for the connection points

$$x_{m} = \frac{k_{0}}{2k_{0} - 2k_{m}^{z}} + m ; \qquad (17)$$

where $k_m^z = (k_0 + (t))$. This can equivalently be expressed as

$$(t) = \frac{k_0}{2(x_m m)} - 2k_0 :$$
(18)

At the top of the barrier, when $x_m = x_m^2$; (t) = 1 : In the interm ediate region for arbitrary x,

(t) =
$$\frac{k_0}{2(x m)} = 2k_0$$

: (19)

O therwise, at the minimum when $x_m = x_m^0$; (t) = k_0 .

A lthough it is apparent from the expression for the barrier height that the corresponding distribution is non-Gaussian, the resulting forces are Gaussian with the probability given by Eq. 6. The average force for a given x is simply the weighted average of the forces when x is in the respective regions, $(x_m^0; x_m)$ and $(x_m; x_m^z)$, which correspond to regions of $(k_0;)$ and (; 1). The resulting integral for the average value of F (x;t) is now:

$$hF_{U}(x;t)i = \frac{\frac{R_{k_{0}}dF(x)P(x) + \frac{R_{1}}{k_{0}}dF(x)P(x)}{\frac{R_{1}}{k_{0}}dP(x)} :$$
(20)

Here, one must be careful in determining which portion of the force to use in the above equation. For example, when < , the majority of the force is due to the barrier portion of the potential, not the well component. The average

can thus be expressed as

$$hF_{U}(x;t)i = \begin{cases} Z_{1} & Z \\ d_{k_{0}}(x x_{m}^{0})P^{0}() + d_{k_{0}}(k_{0} +)(x x_{m}^{z})P^{0}(); \end{cases}$$
(21)

where P $^{0}($) is de ned through the norm alization condition, i.e.,

$$Z = Z_{1}$$

$$d P^{0}() + d P^{0}() 1;$$
(22)

which leads to the probability distribution

$$P^{0}() = \frac{2}{P^{\frac{2}{2}}} \frac{\exp \left(\frac{2}{2}\right)^{2}}{1 + \operatorname{erf} \left(\frac{P^{k_{0}}}{2}\right)^{2}}; \qquad (23)$$

where erf(x) is the standard error function. Use of the norm alization condition reduces the average force to

The remaining integrals are readily computed; the explicit form of the average force is

The second quantity to be computed is the average of the square of the force, and the derivation follows that (above) of the average force. The lim its of integration are the same and the Gaussian integrals can be calculated in the same manner. A gain using the norm alization requirement, the rst integral is elim inated such that

$$hF_{U}(x;t)^{2}i = k_{0}^{2}(x \quad x_{m}^{z})^{2} + [k_{0}^{2}(x \quad x_{m}^{0})^{2} \quad k_{0}^{2}(x \quad x_{m}^{z})^{2}] \quad d P^{0}()$$

$$+ 2k_{0}(x \quad x_{m}^{z})^{2} \quad d P^{0}() + (x \quad x_{m}^{z})^{2} \quad d^{2}P^{0}():$$
(26)

The rst two integrals are the same as before, and the third can be obtained with little e ort. The resulting mean squared force is

$$hF_{\rm U}(\mathbf{x};t)^{2}i = k_{0}^{2}(\mathbf{x} \ \mathbf{x}_{\rm m}^{\rm z})^{2} + k_{0}^{2}(\mathbf{x} \ \mathbf{x}_{\rm m}^{\rm 0})^{2} \ k_{0}^{2}(\mathbf{x} \ \mathbf{x}_{\rm m}^{\rm z})^{2} \ \theta \frac{1}{1 \ \text{erf} \ \frac{\mathbf{p}_{2^{2}}}{1 \ \text{erf} \ \frac{\mathbf{p}_{2^{2}}}{2}} \mathbf{A}}$$

$$+ \frac{4k_{0}^{2}}{2^{2}}(x - x_{m}^{z})^{2} 4 \frac{\exp - \frac{k_{0}^{2}}{2^{2}} - \exp - \frac{(-)^{2}}{2^{2}}}{1 + \exp - \frac{(-)^{2}}{2^{2}}} 5$$

$$+ \frac{2}{2}(x - x_{m}^{z})^{2} 4 \frac{\exp - \frac{pk_{0}}{2^{2}}}{1 + \exp - \frac{pk_{0}}{2^{2}}} 5$$

$$r - \frac{2}{2^{2}}(x - x_{m}^{z})^{2} 4 - \frac{\exp - \frac{(-)^{2}}{2^{2}} + k_{0}\exp - \frac{k_{0}^{2}}{2^{2}}}{1 + \exp - \frac{k_{0}}{2^{2}}} 5 : (27)$$

The SDF for the MHO potential is then obtained by appropriate substitutions into Eq.9.

Author to whom correspondence should be addressed; E lectronic address: hemandez@ chem istry.gatech.edu.

- ¹ B.Carmeli and A.Nitzan, Chem. Phys. Lett. 102, 517 (1983).
- ² J.E.Straub, M.Borkovec, and B.J.Berne, J.Chem.Phys. 89, 4833 (1988).
- ³ S.B. Zhu and G.W. Robinson, J. Phys. Chem. 93, 164 (1988).
- ⁴ R.Krishnan, S.Singh, and G.W. Robinson, Phys. Rev. A 45, 5408 (1992).
- ⁵ E.Pollak and A.M. Berezhkovskii, J.Chem.Phys. 99, 1344 (1993).
- ⁶ J.B. Straus, J.M. Gom ez{Llorente, and G.A. Voth, J. Chem. Phys. 98, 4082 (1993).
- ⁷ E. Neria and M. Karplus, J. Chem. Phys. 105, 10812 (1996).
- ⁸ D.Antoniou and S.D.Schwartz, J.Chem.Phys.110, 7359 (1999).
- ⁹ G.R.Haynes, G.A.Voth, and E.Pollak, J.Chem.Phys. 101, 7811 (1994).
- ¹⁰ G.R.Haynes, G.A.Voth, and E.Pollak, Chem. Phys. Lett. 207, 309 (1993).
- ¹¹ G.A.Voth, J.Chem.Phys. 97, 5908 (1992).
- ¹² B.J.Gertner, J.P.Bergsma, K.R.W ilson, S.Lee, and J.T.Hynes, J.Chem. Phys. 86, 1377 (1987).
- ¹³ G.R.Haynes and G.A.Voth, J.Chem. Phys. 103, 10176

(1995).

- ¹⁴ J.E.Straub, M.Borkovec, and B.J.Berne, J.Phys.Chem. 91, 4995 (1987).
- ¹⁵ C.R.D oering and J.C.G adoua, Phys. Rev. Lett. 69, 2318 (1992).
- ¹⁶ L.Gammaitoni, P.Hanggi, P.Jung, and F.Marchesoni, Rev.Mod.Phys.70, 223 (1998).
- ¹⁷ E. Pollak, J. Bader, B. J. Berne, and P. Talkner, Phys. Rev.Lett. 70, 3299 (1993).
- ¹⁸ P.Talkner, E.Hershkovitz, E.Pollak, and P.Hanggi, Surf. Sci. 437, 198 (1999).
- 19 R . A stum ian and F . M oss, C haos 8, 533 (1998).
- ²⁰ C.V.den Broeck, Phys. Rev. E 47, 4579 (1993).
- ²¹ P.Reim ann, Phys.Rev.E 52, 1579 (1995).
- ²² R.Bartussek, A.J.R.M adureira, and P.Hanggi, Phys. Rev.E 52, R2149 (1995).
- ²³ J.M. Porra, J.M asoliver, and K. Lindenberg, Phys. Rev. E 50, 1985 (1994).
- ²⁴ T.Shepherd and R.Hemandez, J.Chem.Phys.115, 2430 (2001).
- ²⁵ T. Shepherd and R. Hemandez, J. Phys. Chem. B 106, 8176 (2002).
- ²⁶ T.Shepherd and R.Hemandez, J.Chem.Phys.117, 9227 (2002).