Landau Damping of Spin W aves in Trapped Boltzm ann Gases

R.J.Ragan, W.J.Mullin, and E.B.W iita

Physics Department University of W isconsin at Lacrosse, La Crosse, W I 54601, USA Physics Department Hasbrouck Laboratory, University of Massachusetts, Amherst, MA 01003

A sem iclassicalm ethod is used to study Landau dam ping of transverse pseudospin waves in harm onically trapped ultracold gases in the collisionless Boltzm ann lim it. In this approach, the time evolution of a spin is calculated num erically as it travels in a classical orbit through a spatially dependent mean

eld. This m ethod reproduces the Landau dam ping results for spin-waves in unbounded systems obtained with a dielectric form alism. In trapped systems, the simulations indicate that Landau dam ping occurs for a given spin-wave mode because of resonant phase space trajectories in which spins are \kicked out" of the mode (in spin space). A perturbative analysis of the resonant and nearly resonant trajectories gives the Landau dam ping rate, which is calculated for the dipole and quadrupole modes as a function of the interaction strength. The results are compared to a num erical solution of the kinetic equation by N ikuni et al.

1. IN TRODUCTION

Recent experiments at JILA^{1;2} have demonstrated transverse spin waves in the pseudo spin dynamics of the hyper ne levels of trapped ultra-cold ⁸⁷Rb atoms in the nondegenerate regimes. As in spin-polarized Boltzm ann gases, an exchange mean- eld supporting collective spin behavior can occur when the thermal de Broglie wavelength exceeds the e ective range of the interaction between colliding atom $s^{3;4}$. Numerical simulations of the appropriate kinetic equations with JILA parameters have been shown to reproduce the observed pseudo-spin oscillations.⁵ U sing a moments method, N ikuni et al.⁶ obtained analytic expressions for the spin-wave frequencies and dam p-

R.J.Ragan and W.J.Mullin

ing rates of the dipole and quadrupole modes in a trapped Boltzm ann gas. The results were found to be in excellent agreement with a one dimensional numerical solution of the kinetic equation, except at intermediate densities, where Landau damping was thought to be important. However, an estimate using the Landau damping result for a homogeneous system⁷ yielded a rate that was order of magnitude too large.

O ne of the disadvantages of the m om ents m ethod is that the truncated form of the distribution functions do not account for the m ean eld coupling of the collective m odes to higher excitations that give rise to Landau dam ping. Indeed, Landau dam ping usually requires a pole in the spin distribution function.⁸ A trapped system poses another problem in that the excitation spectrum is discrete, w hereas Landau dam ping calculations usually involve integration over a continuous spectrum . O ne m ethod that is often used is to look at elongated clouds and treat the long axis of the trap as in nite⁹, but the applicability of this approximation to low lying states is questionable. In the follow ing we use a sem i-classical approach to extend the m om ents m ethod to account for Landau dam ping in trapped system s.

2. HOM OGENEOUS SYSTEM S

Before considering trapped system s, we review Landau damping in a hom ogeneous system . We start with the kinetic equation for the norm alized transverse spin distribution s^+ (z;p) in the collisionless regime, linearized for small tip angles

$$(\theta_t s^+ (z;p) = (p=m) (\theta_z s^+ (p;z) i [s^+ (z;p) S^+ (z)]$$
 (1)

where is the mean-eld frequency, $S'(z) = {R \atop s^+(z;p)n(p)} dp$ and $n(p) = (2 m k_B T)^{1=2} exp[p^2 = (2m k_B T)]$ is the norm alized distribution in momentum space. Now substituting traveling wave solutions of the form $s^+(z;p) = s^+(p) exp[i(qz !t)]$, and solving for $s^+(p)$ we get

$$s^{+}(p) = \frac{S^{+}}{qp=m + !}$$
 (2)

Integrating over p and taking into account the pole at $p_L = (m = q) (!)$ we get the same result obtained in Ref.7 using an RPA approximation:

$$! = \frac{k_{\rm B} T}{m} q^2 \qquad \frac{2}{1} r \frac{m}{2k_{\rm B} T} \exp \left(\frac{1}{2} \frac{2}{q^2} \frac{m}{k_{\rm B} T}\right)$$
(3)

Landau Dam ping of Spin waves in Trapped Boltzm ann Gases

3. SEM ICLASSICAL APPROACH

The above calculation of the dam ping rate is direct and simple, but it cannot be easily adapted to trapped system s. We now recalculate the above dam ping rate for the unbounded case using a sem iclassical approach. In the next section we adapt this approach to a num ericalm ethod for trapped system s.

If we consider the small transverse component of a spin as it travels along the helix, we nd that its equation of motion is given by $d^{(t)}=dt = (t) S[z(t)]$. In linearized form this becomes

where in the collisionless regime, $!_q = k_B T = m q^2$ and z(t) = pt=m. The solution is given by

+ (t) = 2i
$$\frac{\sin [(qp=m + !_q)t=2]}{(qp=m + !)}e^{i(qp=m !_q)t=2}$$
 (5)

O by iously, we have resonance at p_L (!q)m =q in which case we have j^+ (t) $j^=$ t. O therwise, + is oscillatory, with an amplitude 2m = q(p p) and a beat frequency ! beat = $q(p p_L) = m$. We note that in the absence of damping the amplitude of + is constant. Thus, the derivative of + gives the Landau damping rate. U sing Eq.5 we have

$$\lim_{t \ge 1} j(t) j^2 = t = 2 \frac{m^2}{q} (p (l_q) m = q)$$
(6)

The contribution to the Landau dam ping of s^+ is half this value.⁹ To nd the total landau dam ping rate we integrate over the p distribution according to 7

$$L = \frac{m^{2}}{q} n(p) (p - p) dp$$
 (7)

which gives, assuming ! , the same result as Eq.3.

We now outline a numerical procedure to different nd the Landau damping rate that can be generalized to trapped systems. First we search for the resonant momentum p_L . We then measure the slope of the growth of j⁺(t) j at resonance to get eff. Finally we different frequency exhibited by s⁺(t) when p is slightly or resonance. According to Eq.5 we have q_{eff} (p p_L)T_{beat}=m = 2 or

$$q_{eff} = \frac{2 m}{(p p_{L})T_{beat}}$$
(8)

R.J.Ragan and W.J.Mullin

4. TRAPPED SYSTEM S

We restrict our attention to elongated (quasi-1d) clouds. For a trapped system the trajectories through phase space are no longer straight lines of constant p, but ellipses of constant energy $E = p^2 = 2m + m !_z^2 z^2 = 2$, where $!_z$ is the axial trap frequency. Eq.4 generalizes according to

$$_{-}^{+} = i (z) ^{+} S^{+} (z;t)$$
 (9)

with $z(t) = {}^{p} \overline{2E = (m!_{z}^{2})} \cos(!_{z}t)$ and $(z) = {}_{0}n(z)=n_{0}$, where ${}_{0}$ is radially averaged exchange frequency⁴ and $n(z)=n_{0} = \exp(m!_{z}^{2}z^{2}=2k_{B}T)$ is the ratio of the density of the cloud to its peak value. For the transverse magnetization we use as an approximation the results from the moments m ethod of N ikuniet al.⁶ for the dipole and quadrupole m odes:

$$S_1^+(z) = c_1 z e^{\frac{i!}{2} t}$$
 (10)

$$S_2^+(z) = c_2(z^2 - 1)e^{i!_2 t}$$
 (11)

where the frequencies are given by $j_j = 0^p = \frac{p}{8} + \frac{p}{2} = \frac{2}{2} + \frac{j^2}{z} + \frac{j^2}{z}$ and the normalization constants c_j are determined from the condition

$$1 = \dot{p}^{+} (z;p) f^{2} n (z;p) dz dp$$
 (12)

where n (z;p) = $!_z = (2 k_B T) \exp(E(z;p) = kT)$. The Landau dam ping rate is then given by

$$L = \frac{1}{2} \frac{Z}{\frac{j^{+}(t)f}{t}n(z;p)dzdp}$$

$$= \frac{m \frac{2}{eff} Z}{q_{eff}} \frac{Z}{m} \frac{\frac{2E}{m}}{k_{B}T} e^{E=k_{B}T} (E E_{L})dE$$

$$= \frac{m \frac{2}{eff}}{q_{eff}} \frac{S}{m} \frac{\frac{2E}{m}}{k_{B}T} e^{E_{L}=k_{B}T}$$
(13)

To calculate the Landau damping rate we use the numerical procedure described in the previous section. Solutions of Eq.9 (See Fig.1) show the same sort of resonant behavior as the exact solution for the hom ogeneous system. However, the electrice parameters for the trapped system are very dimensional terms of the hom ogeneous system. For $_0 = 2!_z$ in the quadrupolem ode we india much smaller electrice value $_{eff} = 0.38!_z$. For the same $_0$ we get $q_{eff} = 0.237z_T^{-1}$ where $z_T = (k_B T = m!_z^2)^{1=2}$ is the thermal cloud size. This is much smaller than an estimate in which the distance between the nodes is taken to be a halfa wavelength, giving $q = 1.57!_z$. (Not

Landau D am ping of Spin waves in Trapped Boltzm ann G ases

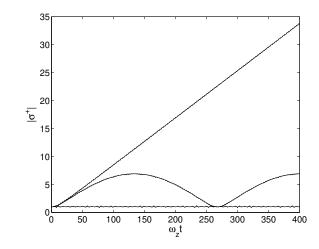
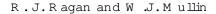


Fig. 1. Time evolution of the transverse component of a spin as it moves through the dipole mode for $_0 = 3.5!_z$ at: the resonant energy $E = E_L$ (straight line), slightly o resonance showing beats, and far from resonance.

surprisingly, the dipole mode has a smaller value $q_{eff} = 0.158z_T^{-1}$.) Again for $_0 = 2!_z$, in the trapped system we nd $E_L = 4.36k_B T$ whereas the argument of the exponential in Eq.3 gives 0.811. Fig.2a shows the Landau damping rate calculated from Eq.13. Fig.2b shows the collisional damping rate calculated via the moments method⁶ as well as the sum of the Landau and collisional damping rates. For comparison the numerical solutions of the kinetic equation of N ikuni et al.⁶ are also shown. A lthough the location of the Landau damping peaks are correct and they are of the right order of magnitude, there are qualitative di erences with the numerical solutions. The peak Landau damping rate for the dipole mode is too large, whereas it is too large for the quadrupole at high densities.

There are two possible in provements to the model that immediately come to mind: 1) Better approximations of the functions $S_j^+(z)$ and the frequencies $!_j$ could be used. These could be obtained by including higher moments in the moments calculation and should give a more accurate value of the exchange eld experienced by spins, especially in orbits with $E > l_g T$. 2) The elects of collisions on Landau damping could be included. Although these might be rather dicult to incorporate within the framework of the current model, they might be easy to analyze for the homogeneous system, in Eqs.(1-3), for example, and perhaps the predictions of the trapped model could then be modiled in a simple way. We have this for future work.



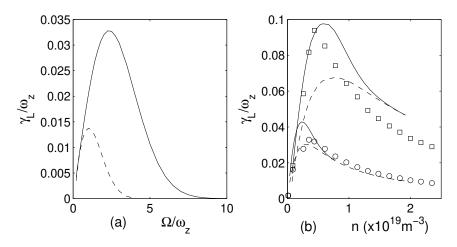


Fig.2.a) Landau dam ping rate of the dipole (dashed) and quadrupole (solid) m odes as a function of the exchange frequency. b) D am ping rates calculated by N ikuni et al.⁶ with a num erical solution of the kinetic equation for the dipole (circles) and quadrupole (squares) m odes for ⁸⁷Rb at T = 800nK. A lso shown are the dam ping rates calculated with the moments m ethod⁶ (dashed), and with Landau dam ping included (solid).

ACKNOW LEDGMENTS

This research was supported by NSF G rant DMR-0209606.

REFERENCES

- 1. H.J. Lew andow ski, D.M. Harber, D.L.W. hitaker, and E.A. Comell, Phys. Rev. Lett. 88, 070403 (2002).
- 2. JM .M cG uirk, H J. Lew andow ski, D M . Harper, T . N ikuni, JE .W illiam s, and E A .C ornell, Phys. Rev. Lett. 89, 090402 (2002).
- 3. C. Lhuillier and F. Laloe, J. Physique 43, 197, 225 (1982).
- 4. M O.Okteland L.Levitov, Phys. Rev. Lett. 88, 230403 (2002); J.W illiam s, T. Nikuni and C W .Clark, Phys. Rev. Lett. 88 230405 (2002).
- 5. JN.Fuchs, K Gangradt and F.Labe, Phys. Rev. Lett. 88, 230404 (2002).
- 6. T.N ikuni and JE.W illiam s, Jour. Low Tem p. Phys. 133, 323 (2003).
- 7. M O.Okteland LS.Levitov, Phys. Rev. Lett 83 6 (1999).
- 8. J.Reidl, A.Csordas, R.Graham, and P.Szepfalusy, Phys. Rev. A 61, 043606 (2000).
- 9. M. Guilleum as and L.P. Pitaevskii, Phys. Rev. A 61, 013602 (2000).