H igh eld properties of geom etrically frustrated m agnets

M.E.Zhitomirsky¹ and Hirokazu Tsunetsugu²

¹C om m issariat a l'Energie A tom ique, D SM /D R FM C /SP SM S, 38054 G renoble, France, ²Y ukawa Institute for Theoretical Physics, K yoto University,

K yoto 606-8502, Japan

(Received June 14, 2005)

Above the saturation eld, geom etrically frustrated quantum antiferrom agnets have dispersionless low-energy branches of excitations corresponding to localized spin- ip modes. Transition into a partially magnetized state occurs via condensation of an in nite number of degrees of freedom. The ground state below the phase transition is a magnon crystal, which breaks only translational symmetry and preserves spin-rotations about the eld direction. We give a detailed review of recent works on physics of such phase transitions and present further theoretical developm ents. Speci cally, the low -energy degrees of freedom of a spin-1/2 kagom e antiferrom agnet are m apped to a hard hexagon gas on a triangular lattice. Such a mapping allows to obtain a quantitative description of the magnetotherm odynam ics of a quantum kagom e antiferrom agnet from the exact solution for a hard hexagon gas. In particular, we nd the exact critical behavior at the transition into a magnon crystal state, the universal value of the entropy at the saturation eld, and the position of peaks in tem perature-and eld-dependence of the speci c heat. A nalogous m apping is presented for the saw tooth chain, which is mapped onto a model of classical hard dimers on a chain. The nite m acroscopic entropies of geom etrically frustrated m agnets at the saturation eld lead to a large m agnetocaloric e ect.

x1. Introduction

Theoretical investigation of nite eld properties of geom etrically fustrated m agnets is a new rapidly developing direction of research, which is to a large extent stim ulated by the experimental studies. There are now a few examples of frustrated m agnetic compounds such as pyrochlore $G d_2 T i_2 O_7$,¹⁾ garnet $G d_3 G a_5 O_{12}$,²⁾ and spinel C dC $r_2 O_4$,³⁾ for which full or partial reconstruction of the phase diagram in m agnetic eld has been done. From theoretical point of view, an applied m agnetic eld competes with antiparallel alignment of spins favored by antiferrom agnetic exchange interaction and creates an extra source of frustration. This may lead to various interesting phenomena at high m agnetic elds such as exotic quantum ground states, novel types of the critical behavior, the m agnetization jumps and plateaus and so on. Here we give a detailed overview and present further development of the recent theoretical works on a universal behavior of geom etrically frustrated m agnets in the vicinity of the saturation eld H s.^{4){10}

At high elds H eisenberg antiferrom agnets exhibit a phase transition between a fully polarized state and a state with reduced m agnetization. A partially m agnetized state typically breaks spin-rotational sym m etry about the eld direction and has a long-range order of transverse spin components. Since the quantum ground state at H > H $_{\rm s}$ is known exactly one can also calculate an exact spectrum of single m agnon excitations ! (k).¹¹⁾ For ordinary nonfrustrated antiferrom agnets ! (k) has a well de ned m in imum at a certain wave-vector Q with a gap = H H_s. The high-eld transition can be described as a Bose condensation of spin-ips with mom enta $k = Q \cdot \frac{12}{2}$ The above simple picture fails, however, for frustrated m agnets. Re exting degeneracy of classical ground states at $H < H_{s}$, the m agnon dispersion at H > H s has a continuous set of degenerate m in in a. For two well-known frustrated models, Heisenberg antiferrom agnets on a face centered cubic lattice and on a frustrated square lattice, single m agnon spectra in the saturated phase are degenerate on lines in the Brillouin zone. The phase transition at $H = H_s$ is, therefore, associated with condensation of an in nite number of soft modes. This yields an e ective dimensionality reduction and change in the critical behavior.¹³⁾ Geometrically frustrated antiferrom agnets on kagom e, checkerboard, and pyrochlore lattices exhibit even stronger degeneracy with a completely at lowest branch of m agnons: H_s. The theory of such phase transitions is discussed below on two ! (k) Η exam ples of the saw tooth chain and the kagom e antiferrom agnet, Fig. 1.

x2. Localized m agnons

W e consider nearest-neighbor H eisenberg antiferrom agnets in an external eld

$$\hat{H} = \begin{array}{ccc} X & X \\ J_{ij}S_i & S & H \\ & S_i \end{array}$$
(2.1)

with a general value S of on-site spins. The exchange coupling constants J_{ij} connect only the nearest neighbor sites. The couplings are all the same for a kagome lattice J_{ij} J, while the saw tooth chain is described by two exchange constants: J_i for base-vertex bonds and J_2 for base-base bonds, see Fig. 1. A bove the saturation eld H_s the ground state of (2.1) is a ferrom agnetic vacuum Di = j""" :::i, where all spins are in a state with the maximum possible value of $S_i^z = S$. The low-lying excitations are spin ips jii = S_i Di. D is possible since $S_{tot}^z = \int_i S_i^z$ commutes with \hat{H} , one nds an exact one-particle spectrum J^{11}

The primitive unit cell of a kagom e lattice contains three sites. A coordingly, there exist three branches of m agnons for every wave-vector:

$$!_{1}(k) = H$$
 6JS; $!_{2;3}(k) = H$ 3JS JS $\overline{3(1+2_{k})}$; (2.2)

where $_{k} = 1 = 6^{P}_{1} e^{ik} = is$ a sum over six nearest-neighbor sites on a triangular B ravais lattice. The lowest energy branch $!_{1}(k)$ has no dispersion and its energy vanishes at the saturation eld H $_{s} = 6JS$. Am ong the two dispersive branches the lower one $!_{3}(k)$ has also a vanishing gap at the saturation eld.

In the case of the saw tooth chain, one, generally, nds two dispersive branches of one-m agnon excitations:

$$q = \frac{q}{1_{1,2}}$$
 (k) = H 2J₁S J₂S (1 cosk) S J₂² (1 cosk)² + 2J₁² (1 + cosk) : (2.3)

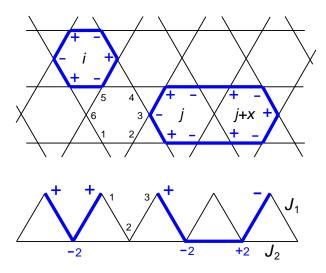


Fig.1. K agome lattice (top) and the saw tooth chain (bottom) with localized m agnons shown by thick lines. Am plitudes and phases of spin-down states are indicated near each site.

However, for a special choice of the coupling constants $J_2 = 0.5J_1 (J_1 J)$, the lower branch becomes dispersionless:

$$!_{1}(k) = H \quad 4JS ; !_{2}(k) = H \quad JS(1 \quad cosk) :$$
 (24)

The above two branches are separated by a nite gap ! = 2JS.

The two form ulated spin models are related to several magnetic materials. A kagom e lattice model is applicable, for example, for SrC $r_{9p}Ga_{12}$ $_{9p}O_{19}$,¹⁴⁾ while the saw tooth chain describes magnetic delafossite Y CuO_{2:5}.¹⁵⁾ Unfortunately, both compounds have rather large exchange constants J 500K, which makes in possible to reach their high-eld regimes H H_s .

The dispersionless excitations correspond in real space to localized states. Spin ips are completely localized excitations in Ising models, while for H eisenberg interaction they hop between adjacent lattice sites and generally acquire a nite dispersion. In the two considered examples localization of spin ips is determined by lattice topology. For a kagom e lattice a simplest localized state corresponds to a magnon trapped on a hexagon void. Its wave function is given by

$$j_{i}i = \frac{1}{p_{12S}} \int_{n=1}^{X^{6}} (1)^{n-1} S_{ni} p_{i}; \qquad (2.5)$$

where numbering of sites inside the i^{th} hexagon goes counterclockwise starting with the lower left corner, see Fig. 1. An outside spin on one of the triangles surrounding hexagon is connected to two sites, where a localized magnon has equal amplitudes and opposite phases. This produces destructive interference and the amplitude of spin ip on surrounding sites vanishes. The energy of the localized magnon (2.5) is H 6JS, that is the same as $!_1$ (k). More complicated eigenstates with the same energy are constructed by taking closed loops with even number of spins, which contain only two sites of any crossed triangle. The wave-function of a localized state has equal amplitudes on all chosen sites with alternating phases 0 and . An example of a spin ip localized on two hexagons is shown in Fig. 1. The wave-function of such a state is a linear combination of simple hexagon states: $j_{j;j+x}i / (j_{j}i+j_{j+x}i)$.

The localized modes on smallest hexagons can be used as a nonorthogonal basis in the subspace of one-m agnon states from the dispersionless branch $(2\cdot 2)$. To show this we note, rst, that there are as m any hexagons N $_{\rm h}$ = N = 3 on an N -site lattice as the number of states in the Brillouin zone. Second, there is only one linear relation $a_i \mathbf{j}_i = 0$ between hexagon states for a cluster with periodic boundary conditions. It is constructed using the following arguments. An arbitrary site is shared between only two hexagons i and j. W ave-functions of the corresponding localized states have opposite signs for spin- ip amplitudes on the chosen site. A coordingly, the two amplitudes a_i and a_j from a linear relation must be equal. This property, when extended by induction, leads to a unique linear relation between hexagon states: a sum of all states with equal amplitudes $a_i = const.$ The torus topology of a periodic cluster allows presence of a few other one-magnon states with the same 6JS, which cannot be decomposed into a hexagon basis. Such localized energy H m agnon states correspond to closed lines with nontrivial winding around the cluster. The localized m agnon loops obtained as linear com binations of hexagon states have, in contrast, zero winding and are contractable into a point. In the therm odynam ic limit N ! 1 presence of a few states with nontrivial winding is unimportant and the localized hexagon states can be used as a real-space basis for the lowest branch in Eq. (2.2).

For the saw tooth chain a localized m agnon is trapped in a valley between two triangles. Its wave-function is

$$J_{ii} = \frac{1}{p_{12S}} (S_{1i} \quad 2S_{2i} + S_{3i}) J_{ii} :$$
 (2.6)

The numbering of spins inside one valley is shown in Fig.1 with identity S_{1i} $S_{3;i}$ 1. The probability for a spin- ip to jump to an outside site vanishes in the state (2.6) due to the relation $J_1 = 2J_2$. The N = 2 valley states again form a complete nonorthogonal basis in the subspace of the low est branch $!_1$ (k) (2.4). Since bottom (base) spins are not shared between adjacent valleys, the linear independence of states (2.6) is full led even for nite periodic chains. A more extended localized state on a saw tooth chain shown in Fig.1 is a linear combination of states in the two adjacent valleys.

Localized one-m agnon states allow to construct a class of exact multiparticle states. Con gurations, where localized spin ips occupy isolated clusters, become exact multim agnon states of the quantum spin H am iltonian. Note, that for nonfrustrated quantum m agnets in two or three dimensions, it is not possible to construct exact multiparticle states beyond the two-m agnon subsector.¹¹⁾ Am ong all exact eigenstates with noninteracting localized m agnons, states with the highest density of spin ips play a special role. These are constructed as close-packed structures of m agnons localized on sm allest clusters: hexagons or valleys. For a kagom e lattice the close-packed structure is constructed by putting localized m agnons on every third hexagon, see Fig. 2. Such a m agnon crystal with N_{max} = N =9 localized spin ips

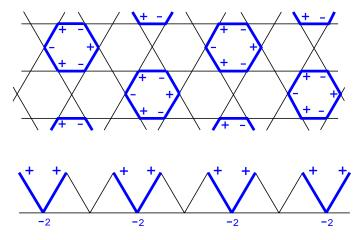


Fig. 2. Magnon crystals built from localized spin ips for a kagom e lattice (top) and the saw tooth chain (bottom).

breaks a three-fold translational sym m etry of the m agnetic H am iltonian. Transverse components of spin operators on sites belonging to di erent localized m agnons remain uncorrelated. The m agnon crystal does not break, therefore, spin-rotational sym m etry about z-axis. A m agnon crystal for the saw tooth chain has $N_{max} = N = 4$ localized spin- ips and is two-fold degenerate.

Since isolated localized m agnons do not interact with each other, it is plausible that they correspond to the lowest energy states in every n-m agnon subsector with n $N_{m ax}$. The proof of the above property is easily form ulated for lattices with a uniform exchange constant $J_{ij} = J$ like kagome, checkerboard, and pyrochlore antiferrom agnets.⁵⁾⁽⁷⁾ Let us consider, for sim plicity, only S = 1=2 case. The H eisenberg H am iltonian (2.1) can be split into an Ising and a transverse parts according to

$$\hat{H}^{zz} = J \sum_{\substack{\text{hiji}}}^{X} S_{i}^{z} S_{j}^{z} + H \sum_{i}^{X} S_{i}^{z}; \quad \hat{H}^{?} = \frac{1}{2} J \sum_{\substack{\text{hiji}}}^{X} S_{i}^{+} S_{j} + S_{i} S_{j}^{+}; \quad (2.7)$$

Below we always subtract energy of the ferrom agnetic state from \hat{H}^{zz} . A quantum state of n isolated localized m agnons is an eigenstate of \hat{H} with $E_n = n (H - H_s)$, where $H_s = 3J$ for a spin-1/2 antiferrom agnet on a kagom e lattice. In addition, such a state is also an eigenstate of \hat{H}^{zz} and $\hat{H}^?$ with $E_n^{zz} = n (H - 2J)$ and $E_n^? = nJ$, respectively. The idea of the proof is to show that for an arbitrary n-m agnon state: $h\hat{H}^{zz}_{z} = E_n^{zz}$ and $h\hat{H}^?$ i $E_n^?$.

For \hat{H}^{zz} the form ulated relation holds trivially: once all spin ips occupy di erent bonds the Ising part of the H am iltonian has the minim alenergy: $E_n^{zz} = n (H = \frac{1}{2}zJ)$, where z = 4 is the number of nearest neighbors for a kagome lattice. In order to show that a similar inequality holds for the transverse part \hat{H}^2 we map the n-m agnon subspace of a spin-1/2 m odel onto the H ilbert space of n hard-core bosons B_n . The transverse part of the H eisenberg H am iltonian is, then, the kinetic energy of bosons \hat{H}^2 \hat{K} . In addition, we de ne the H ilbert space of n bosons without the hard-core constraint B_{n0} with an evident relation B_n B_{n0} . The minimum of the kinetic energy is easily found in B_{n0} : all n particles must occupy one of the lowest energy single-particle states with the kinetic energy $E_K = -J$ found from Eq. (2.2). If the hard-core constraint is imposed, then, from the variational principle, the expectation value of \hat{K} can only increase: minh $\hat{K} i_{B_n}$ mink $\hat{K} i_{B_{n0}} = nJ = E_n^2$.

The above proof does not immediately apply to the saw tooth chain, which has nonequivalent bonds. A localized m agnon (2.6) is an eigenstate of the total H am iltonian \hat{H} , but not of $\hat{H}^?$ or \hat{H}^{zz} . In order to solve this problem we rewrite the Ising part in Eq. (2.7) and split the H eisenberg H am iltonian as $\hat{H} = \hat{H}_1 + \hat{H}_2$,

Localized states (2.6) are eigenstates of \hat{H}_1 with the eigenvalue H 2J (S = 1=2) and, trivially, of \hat{H}_2 with zero eigenvalue. Then, the proof for the saw tooth chain copies the above arguments for the kagome antiferrom agnet applied to \hat{H}_1 and \hat{H}_2 instead of \hat{H}^2 and \hat{H}^{zz} . Similar conclusion has been earlier obtained using a somewhat di erent approach in Ref. 6).

A fier establishing that isolated localized m agnons are the low est energy states, the high-eld m agnetization process of geom etrically frustrated spin system s at T = 0can be understood as follows. Above H_s all magnetization subsectors are separated from the ferrom agnetic ground state by nite gaps $E_n = n$ (H H_s). At the saturation eld all gaps in subsectors with n N_{max} vanish and a huge degeneracy of the quantum ground state develops for frustrated antiferrom agnets. Below H $_{\rm s}$ the subsector with the largest possible density of localized magnons $n = N_{max}$ corresponds to the lowest energy. Therefore, there is a nite jump of the magnetization at H = H_s between a saturated phase and a magnon crystal state. Such universal jumps with $M = N_{max} = N$ have been found in numerical exact diagonalization studies of nite clusters of the saw tooth chain, kagom e and checkerboard lattice antiferrom agnets and several other frustrated one-dimensionalm odels.^{4),5),8){10}} It is intuitively clear that noninteracting localized m agnons being the lowest energy state in the corresponding magnetization subsectors make also the largest contribution to the partition function at low tem peratures. Moreover, since the localized excitations have no dynam ics their statistics is equivalent to statistics of specially chosen classicalparticles. Using such a mapping one can nd an exact low temperature behavior of quantum frustrated magnets in the vicinity of the saturation eld.⁷⁾ Corrections to such an asymptotic behavior should be exponentially sm all once the isolated bcalized m agnons are separated from from higher-energy propagating states by nite gaps. Below we consider separately the low-tem perature properties of the saw tooth chain and kagom e antiferrom agnet.

High eld properties of geom etrically frustrated m agnets

x3. The saw tooth chain

Contribution of degenerate levels to the partition function is determined by dimensionality of the corresponding subspace of the total Hilbert space of a quantum system. In order to calculate the dimensionality we can utilize an arbitrary basis for degenerate states. Such a basis has to be complete but not necessarily orthogonal. Am ong di erent con gurations of noninteracting localized m agnons only states form ed by m agnons localized in isolated valleys have to be counted for the saw tooth chain. Extended localized states, such as a state on the right-hand-side of Fig. 1, are represented as linear combinations of the basis valley states. The multim agnon Valley' states can be associated with dim er coverings of a base chain: once a localized spin-ip (2.6) occupies a given valley or a site of the base chain it is impossible to put another localized m agnon to the sam e or the adjacent valleys. The hard-dim er states in a given magnetization subsector are linearly independent. This property can be proven by induction using linear independence of the valley states (2.6) in the one-m agnon subsector. In the following, we estimate gaps which separate the hard-dimer states from a continuum of the scattering states and then calculate the low tem perature therm odynam ics of the saw tooth chain.

3.1. Two-magnon bound states

The scattering states of two magnons can be in principle calculated exactly using a general method discussed in Ref. 11). We shall adopt instead a variational approach, which is much simpler for the present problem. The two branches of single magnon excitations for the saw tooth chain Eq. (2.4) are separated by a nite gap ! = 2JS. The low-energy scattering states are, therefore, formed by magnons from the lowest branch $!_1$ (k). In the two-magnon sector there are $\frac{1}{2}$ (N =2) (N =2 + 1) states constructed from N =2 one-magnon states of the dispersionless branch. The number of the basis hard-dimer states is $\frac{1}{2}$ (N =2) (N =2 3). The di erence between the two yields the number of low-energy scattering states correspond to localized magnons occupying either the same $j'_{1}^{2}i$ or the adjacent $j'_{1}i'_{1+1}i$ valleys. We again assume S = 1=2 for simplicity and construct accordingly the follow ing variational basis for the low-energy interacting two-particle states:

$$j_{i}i = \frac{1}{9} \frac{1}{35} (S_{1i} \quad 2S_{2i} + S_{3i}) (S_{1;i+1} \quad 2S_{2;i+1} + S_{3;i+1}) j i' j'_{i'i+1}i$$

$$j^{e}_{i}i = \frac{1}{6} (S_{1i} \quad 2S_{2i} + S_{3i})^{2} j i' j'_{i}^{2}i: \qquad (3.1)$$

The exclusion principle of spin- ips has been used for normalization in the above equation. States $j_{i}i$ and $j_{i}e_{i}i$ have nonvanishing overlaps:

$$h_{ij_{i}1i} = 1=35; h_{ij}e_{ii} = h_{ij}e_{i+1i} = \frac{p_{i+1}}{5=63};$$
 (3.2)

The nonzero matrix elements of the Ham iltonian between these states are

$$h_{i} f_{ji} = 2H - \frac{24}{7} J; h_{i} f_{ji} = 2H - 2J; h_{i1} f_{ji} = \frac{2H}{9} - \frac{4J}{35};$$

M.E.Zhitom irsky and H.T sunetsugu

$$h_{i}^{e} f_{j}^{e} i = \frac{1}{9} J; \quad h_{i}^{e} f_{j}^{e} i = h_{i+1}^{e} f_{j}^{e} i = \frac{10H}{3} \frac{14J}{35};$$
 (3.3)

A simple variational ansatz for a propagating state of two localized m agnons in adjacent valleys is constructed as $ki = \frac{ikr_i}{i}e^{-ikr_i}j_i$. It has the following energy

$$E(k) = \frac{hk \dot{H} \dot{K}i}{hk \dot{K}i} = 2(H \quad 2J) + \frac{20J}{35 + 2\cos k} :$$
(3.4)

Two interacting localized magnons cannot scatter on each other because of an absence of propagating one-particle states at low energies. Instead they form a bound two-magnon pair with energy E (k). Finite dispersion of such pairs comes from assisted hopping of adjacent localized m agnons. The m inim al value of E (k) is reached at k = 0 with the gap = 20=37J 0:54J separating the low-energy boundary 2J) from the higher energy states. Numerical minimization of E (k) $E_2 = 2$ (H for an improved variational ansatz $ki = \int_{i}^{i} e^{ikr_{i}} (j_{i}i + cj^{e_{i}}i) yields$ 0**:**44J with an optim al value c 0:24. This value of the gap com pares very well with the num erical diagonalization result 0:42J.⁹ The gap is determ ined mostly by a nearest-neighbor repulsion of localized m agnons in adjacent valleys. The dispersion of bound two-magnon complexes E (k) is weak and does not exceed 7% . We conjecture that the intervalley repulsion leads to a similar behavior in all n-m agnon sectors: the lowest energy states with $E_n = n (H)$ 2J) are separated from the scattering states by a nite gap n = 0 (J). At tem peratures T min_nf_ng one can neglect the higher energy states and consider only the contribution of isolated localized magnons. The latter problem is equivalent to a one-dimensional lattice gas of particles with energies H 2J and on-site and nearest-neighbor exclusion principle, which is also known as a classical hard-dimermodel.

3.2. Low-tem perature behavior

We consider classical hard dimers on a periodic chain of length L = N = 2, Nbeing the number of spins in the sawtooth chain. The partition function of this model is "#

$$Z = \mathop{\exp}_{fg} \frac{X}{T} \mathop{\exp}_{i} \frac{X}{T} (1 \quad ij); \qquad (3.5)$$

where = H_s H is the chemical potential and i = 0;1 are the occupation num bers for dimers and k_B 1. The nearest-neighbor exclusion principle is imposed by the last term. The partition function (3.5) can be exactly calculated using the standard transferm atrix approach. In the therm odynam ic lim it the free energy is determ ined by the largest eigenvalue of the transferm atrix:

$$F = N = \frac{1}{2}T \ln \frac{1}{2} + \frac{1}{4} + e^{-T}$$
 : (3.6)

The entropy S = @F = @T depends on external magnetic eld and tem perature via =T:

$$S = N = \frac{1}{2} \ln 1 + \frac{p}{1 + 4e^{-T}} = \frac{1}{2} \ln 2 = \frac{1}{4T} + 1 = \frac{1}{1 + 4e^{-T}} = (3.7)$$

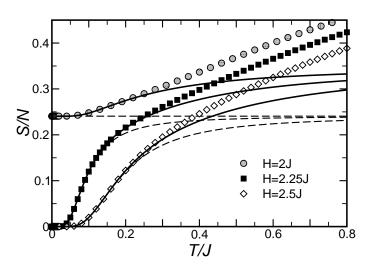


Fig. 3. Tem perature dependence of the entropy of the saw tooth chain in m agnetic eld. Sym bols are exact diagonalization data,⁹⁾ dashed lines correspond to the hard-dim er m odel, solid lines are obtained in the elective Ising m odel.

During an adiabatic process the combination (H H_s)=T remains constant and, consequently, temperature drops to zero as H ! H_s . Such a very strong magnetocaloric e ect is a direct consequence of the condensation of a macroscopic number of soft modes at H = H_s .¹⁶⁾ At H = H_s the entropy remains nite down to T = 0 and has a universal value:

$$S = N = \frac{1}{2} \ln \frac{1 + \frac{p}{5}}{2} = 0.34712 \ln 2 :$$
 (38)

The localized m agnons of the saw tooth chain behave, therefore, sim ilar to param – agnetic degrees of freedom in an elective eld $h = H = H_s$. The major di erence with an ideal param agnet is that the entropy of the latter at h = 0 depends on a spin length, whereas the residual entropy of frustrated m agnets at $H = H_s$ has a geom etric origin.

Using the transfer matrix technique, one can also calculate the dimerdimer correlation function. The result is

$$h_{i}_{j}i = {}^{2} + (1)^{i}_{j} (1) e^{jr_{i}r_{j}};$$
 (3.9)

where the average dim er density and the correlation length are given by

$$= \sin^{2} \frac{1}{2} = \frac{2e^{-T}}{1 + 4e^{-T} + p}; \quad \tan \qquad 2e^{-2T}$$

$$\frac{1}{2} = 2\log \cot \frac{1}{2} = \log \frac{p}{\frac{1 + 4e^{-T}}{1 + 4e^{-T}}}; \quad (3.10)$$

The correlation length exponentially diverges $e^{=2T}$ as T ! 0.

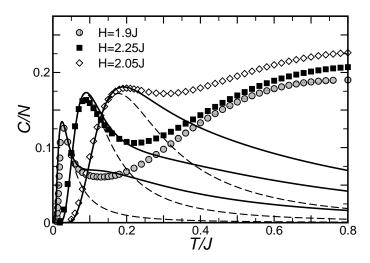


Fig. 4. Temperature dependence of the speci c heat of the saw tooth chain in magnetic eld. Symbols are exact diagonalization data,⁹⁾ dashed lines correspond to the hard-dimermodel, solid lines are obtained in the elective Ising model.

The specic heat is obtained by taking temperature derivative of the internal energy E = 1=2:

$$C = N = \frac{2}{8T^2} \sin^2 \cos = \frac{2}{2T^2} \frac{e^{-T}}{(1 + 4e^{-T})^{3-2}}$$
: (3.11)

The specic heat as a function of x = -T has two peaks at x = x determined by solutions of the following equation:

$$x + 2 = 2e^{x}(x + 4)$$
 for $x_{+} = 4.0526$; $x = 2.8159$: (3.12)

C om parison of the entropy and the speci c heat of the saw tooth chain calculated in the hard-dimer model and by a full numerical diagonalization of a cluster with $N = 20 \text{ sites}^{9)}$ is shown in Figs. 3{5. The analytic and the numerical results agree well with each other below T 0:1J. In particular, the hard-dimer representation correctly reproduces the residual entropy at $H = H_s$ (Fig. 3). At T > 0:1J a them al contribution of the higher energy states becomes signi cant. Those states can be partially taken into account by using analogy with Ising models near the saturation eld, which are also mapped to statistical models of hard-core objects.^{17),18)} For the saw tooth chain such a generalized Ising representation can be constructed because of a weak dispersion of bound two magnon pairs (3-4). Once the k-dependence of E (k) is ignored, there are no zero-point uctuations and we end up again with a model of classical hard-core particles, where the nearest-neighbor exclusion is replaced by an Ising type repulsion:

$$H = \begin{bmatrix} x \\ i + V \\ i \\ i \end{bmatrix} + V_{i i+1} ; i = 0;1 : (3.13)$$

For the strength of the Ising interaction we have to choose the gap, which separates bound two-m agnon pairs from noninteracting localized m agnons: V = 0.44J.

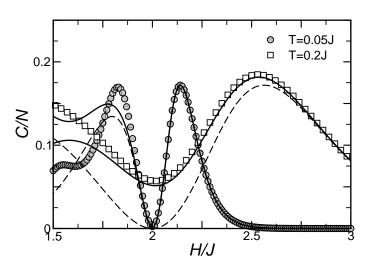


Fig. 5. Field dependence of the speci c heat of the saw tooth chain. Sym bols are num erical data,⁹⁾ dashed lines correspond to the hard-dim erm odel, full curves are calculated in the e ective Ising m odel.

The classical Ising m odel (3.13) is solved exactly by the transfer-m atrix m ethod w ith the following result for the free energy:

$$F = N = \frac{1}{2}T \ln \frac{1}{2}1 + e^{(V)} = T + \frac{1}{4}1 + e^{(V)} = T^{2} + e^{-T}$$
 (3.14)

The above expression transforms into the hard-dimerresult (3.6) for T V. Comparison between numerical exact diagonalization results and the two analytic approximations is presented in Fig. 3. The entropy calculated in the Ising model shows a nice agreement with the numerical data up to a remarkably high T 0.3J. Note, that the Ising repulsion V is not a tting parameter, but has been calculated above.

The speci cheat of the saw tooth chain as a function of tem perature in a constant magnetic eld H H_s (Fig. 4) has a peak at $T_m = (H_s H) = x$, where correspond to $H < H_s$ and $H > H_s$, respectively. Such a low-tem perature peak appears due to a freezing of localized degrees of freedom and is well described by both analytic approaches. At higher tem peratures T J, the speci c heat has a second peak, which re ects development of one-dimensional short-range spin correlations. Its presence is not captured, of course, by the low-tem perature hard-dimer mapping. Experimental observation of the double-peak structure in tem perature dependence of the speci c heat of real frustrated magnetic compounds can be a clear sign of localized magnons.

Field dependence of the speci c heat is presented in Fig. 5. C (H) has a deep m inimum at the saturation eld. The m inimum occurs due to a weak temperature dependence of S (T; H_s), which is completely T-independent in the hard-dimerm odel. A coording to Eq. (3.12), the high-and low - eld peaks in the speci c heat correspond to H_m = H_s Tx . C om parison between the three types of the results for the speci c heat shown in Fig. 5 allows also to determ ine the eld range, where the localized m agnons play a dom inant role: H > 0.8H_s.

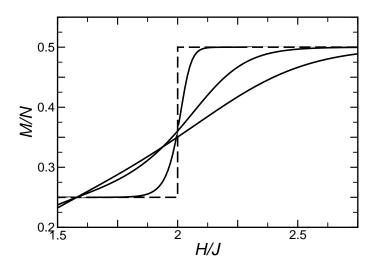


Fig. 6. M agnetization curves of the saw tooth chain obtained in the elective Ising m odel. Full lines correspond from top to bottom to T = 0:02J, 0:05J, 0:1J, and 0:2J; dashed line is the zero-tem perature m agnetization jump.

The zero-tem perature jump between a half-m agnetization plateau and the fully saturated phase is smeared at nite tem peratures. A coording to the hard-dimer representation, the magnetization curves M (H;T) = p(1)=2 cross at H = H_s with the universal value M (T;H_s)=N = $(1 + \frac{P}{5})=4 \cdot 5$. The nite-tem perature width of the jump is approximately H $p_{1} 4T$. The above value of the magnetization corresponds to an average density n = $(5 \ 1)=4 \cdot 5 \ 0$:1382 of localized m agnons. M agnetization curves of the saw tooth chain are illustrated in Fig. 6 by using the e ective Ising m odel, which give m ore accurate results for the selected tem peratures than the hard-dimer mapping.

x4. K agom e antiferrom agnet

Follow ing our analysis of the saw tooth chain, we de ne a class of hard-hexagon states for a kagom e antiferrom agnet near the saturation. They are built from m agnons localized on sm allest hexagon voids of a kagom e lattice, such that no two hexagons have common sites. The hard-hexagon states are linearly independent in the therm odynam ic lim it with at most one linear relation in every m agnetization subsector. The centers of hexagons form a triangular lattice and the above states are, therefore, m apped onto a classical gas of hard-core particles on a triangular lattice with the nearest-neighbor exclusion principle. The latter is a fam ous exactly solvable m odel¹⁸⁾ and, therefore, a great deal of the exact inform ation is known about such states. However, in order to apply the available results to a kagom e antiferrom agnet we rst have to show that (i) the hard-hexagon states are separated by nite gaps from the higher-energy states and (ii) there are no other low -energy states in every m agnetization subsector with n Nm ax or their contribution is vanishingly sm all.

High eld properties of geom etrically frustrated m agnets

4.1. Two-magnon bound states

Low energy part of the two-m agnon subsector of a kagom e antiferrom agnet consists of $\frac{1}{2}$ (N =3) (N =3+1) states constructed from one-particle states of the at branch $!_1$ (k). These include $\frac{1}{2}$ (N =3) (N =3 7) hard-hexagon states. Additional 4N =3 interacting or scattering states correspond to N states of localized m agnons, which occupy adjacent hexagons, $\mathbf{j}_{i'}$ $_{i+a_1}$ i, and to N =3 states with two spin ips on the same hexagon, \mathbf{j}_{i}^2 i. In a simple treatment of a spin-1/2 m odel we neglect the latter states and de ne the following real-space basis for the form er N states:

$$j_{li}i = \frac{1}{p_{35}} \int_{n,n^{0}=1}^{X^{6}} (1)^{n+n^{0}} S_{ni} S_{n^{0}i+a_{1}} \mathcal{D}i; \qquad (4.1)$$

where $l = 1\{3 \text{ and } a_1 = (1;0) \text{ and } a_{2;3} = (1=2; 3=2) \text{ are three nearest-neighbor sites on a triangular lattice of hexagons. The norm alization factor in Eq. (4.1) takes into account the exclusion principle of spin ips. The overlap matrix elements for the above states are$

$$h_{2ij_{1i}i} = 1=7$$
; $h_{3ij_{1i}i} = h_{1i_{a_{10}}j_{1i}i} = 1=35$: (4.2)

The Ham iltonian (2.1) has the following nonzero matrix elements

$$h_{1i}$$
 $f_{j_{1i}} = 2H - \frac{40}{7}$ J_{i} h_{2i} $f_{j_{1i}} = \frac{10H - 29J}{35}$; h_{3i} $f_{j_{1i}} = \frac{2H - 6J}{35}$; (4.3)

A llother nonvanishing matrix elements are obtained from Eqs. (4.2) and (4.3) by applying symmetry operations of a kagome lattice. Using ansatz $ki = \lim_{il} e^{-ikr_i}c_{ij} \lim_{il} for a bound state of two magnons we calculate its energy as$

$$E (k) = \frac{hk fl ki}{hk ki} = 2 (H \quad 3J) + "(k);$$

$$(44)$$

$$"(k) = \frac{2}{7} \frac{j_1 f + j_2 f + j_2 f + j_3 f \frac{1}{10} P_k}{(j_1 f + j_2 f + j_2 f + j_3 f) [1 + \frac{2}{35} (\cos k_1 + \cos k_2 + \cos k_3)] \frac{1}{7} P_k + \frac{1}{35} Q_k}{j_1 Q_k};$$

$$P_k = c_1 c_2 (1 + e^{-ik_3}) + c_2 c_3 (1 + e^{ik_1}) + c_3 c_1 (e^{-ik_1} + e^{ik_3}) + c:c:;$$

$$Q_k = c_1 c_2 (e^{ik_1} + e^{-ik_2}) + c_2 c_3 (e^{ik_2} + e^{-ik_3}) + c_3 c_1 (1 + e^{i(k_3 - k_1)}) + c:c:;$$

where $k_1 = k$ a Theminimum of "(k) occurs at zero totalmomentum k = 0 for $c_1 = c_2 = c_3$ with a gap = 0.24 J. This value of the gap can be again used as an estimate for the repulsion between localized m agnons on adjacent hexagons, though dispersion of bound pairs 12% is somewhat larger in two dimensions.

A m ong various states of n isolated localized m agnons there are also states, which do not obey the hard-hexagon rules. The simplest example of such a 'defect' state is shown in Fig. 7: two localized m agnons reside on a small j_i and a large j_L i hexagons. The large hexagon state is decomposed into a basis hexagon states (2.5) as

$$\mathbf{J}_{\mathrm{L}}\mathbf{i} = \int_{\mathbf{i}=1}^{\mathbf{X}^{\mathrm{6}}} \mathbf{J}_{\mathbf{i}+a_{1}}\mathbf{i} + \mathbf{J}_{\mathbf{i}}\mathbf{i} :$$
(4.5)

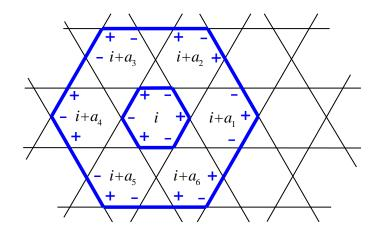


Fig. 7. The defect state of two localized m agnons, which breaks the hard-hexagon rule.

The two-particle state $j_{\rm L}'_{\rm i}$ is corresponds, therefore, to a special linear combination of states (4.1) and state j_i^2 and, obviously, breaks the hard-hexagon rules. By analogy with Fig. 7 a general defect two-m agnon state $J_{L}'_{L^0}$ is constructed by drawing two closed lines L and L^0 on a kagom e lattice such that (i) the lines can host localized m agnons and (ii) one of the lines L^0 lies inside the area A_L enclosed by the second line: $L^0 = A_L$. Such states are, however, topologically equivalent to the two-magnon state in Fig. 7 and can be represented as linear combinations of normal hard-hexagon states and the primitive defect state. In addition, if one or both lines L and L^0 have nonzero winding around the cluster, the corresponding two-magnon state cannot again be decomposed into hard-hexagon states (see discussion in Sec.2). In the two-m agnon subsector the total num ber of states breaking the hard-hexagon rule is / N, that is a factor of 1=N sm aller than the number of hard-hexagon states. Sim ilar estim ate holds for the three-m agnon subsector: $O(N^2)$ defect states versus $0 (N^3)$ hard-hexagon states and so on. In addition, in m agnetization subsectors with nite densities of m agnons the num ber of defect states is further reduced. Indeed, the defect state shown in Fig. 7 exists only if there are no localized m agnons on any of 12 sm all hexagons surrounding the larger loop. As the total density n=N of (localized) m agnons grows, there is less and less space for the composite defect states. Finally, if there are more than two magnons on every 19 hexagons or n=N > 2=(19)3) 0:035, the number of defect states becomes signi cantly suppressed and eventually goes to zero.

A nother com plication for the kagom e antiferrom agnet com es from the fact that the gap for one of the dispersive branches in Eq. (2.2) also vanishes at the saturation eld. The corresponding propagating m agnon has the same energy $!_3(0) = H = 3J$ as localized m agnons from the at branch. The low est-energy states in the two-m agnon subsector contain apart from the isolated localized m agnons also superposition states of one localized m agnon and one propagating m agnon. Such states form a continuum above the low -energy threshold $E_2 = 2$ (H 3J). The same is true for all n-m agnon subsectors with n N. Once n becomes a nite fraction of N the above picture changes. The low energy propagating magnons experience multiple scattering from an in nite num ber of localized m agnons. Such scattering produces a nite shift of the energy of propagating m agnons. An exact value of energy shift for $!_{3}(k)$ depends on a precise pattern of localized m agnons. An explicit estimate can be obtained for an average uniform ' state of n-localized m agnons, corresponding to a low-tem perature ensemble of states with dierent translational patterns. We bosonize the spin Hamiltonian using, e.g., the Dyson-M aleev transform ation: $S_i^+ = \frac{1}{2S} (1)$ bbi=2S)bi, $S_i = \frac{1}{2S} b_i^y$, for an arbitrary value of on-site spin S. D is gonalization of quadratic terms gives the excitation spectrum (2.2). E ect of interaction between m agnons is treated in the lowest order by using the Hartree-Fock approximation. We de ne two averages: for an on-site density $m_1 = hb_i^y b_i i$ and for a nearest-neighbor hopping $m_2 = hb_i^y b_i i$. After a mean-eld decoupling of four-boson terms the e ect of interaction is reduced to a renormalization S ! (S $m_1 + m_2$) in the quadratic term s. The low est point of the dispersive branch is at $!_3(0) = H$ 6J (S $m_1 + m_2)$, which reduces at the saturation eld H_s = 6JS to $_{d}$ = 6J (m₁ m₂). For a single localized magnon (2.5) one nds $m_1 = m_2 = 1=6$. Hence, the dispersive mode propagating through an 'averaged ensemble' of n localized magnons acquires a nite gap d = 3Jn = N, which separates the dispersive branch from the localized m agnons. At low enough tem peratures T d the dispersive modes have a negligible contribution to the therm odynam ics of a kagom e antiferrom agnet. Note, that characteristic tem perature, where the above approxim ation becomes valid, depends on an average density of m agnons and, therefore, on an applied m agnetic eld.

4.2. Low-tem perature behavior

In the above analysis we have established that the hard-hexagon description of low est energy states is valid at su ciently high densities of m agnons. High or low m eans here in comparison to the density of the m agnon crystal: n=N = 1=9. Let us now discuss the therm odynam ic properties of a spin-1/2 kagom e antiferrom agnet in the hard-hexagon approximation. The partition function of the hard-hexagon lattice gas is given by the same expression (3.5), where the site index runs over N = N=3 sites of a triangular lattice form ed by centers of hexagon voids of the original kagom e lattice. This model was solved by Baxter with the help of a corner transfer m atrix m ethod.¹⁸ Speci cally, the norm alized partition function Z^{1=N} and the fugacity $z = e^{-T}$ are expressed as functions of a real auxiliary parameter x: at the high- eld region $0 < z < z_c$ (1 < x < 0),

$$z = x \frac{H^{5}(x)}{G^{5}(x)}; \quad H(x) = \sum_{n=1}^{\frac{1}{2}} [(1 \quad x^{5n-4})(1 \quad x^{5n-1})]^{-1}; \quad (4.6)$$

$$G(x) = \sum_{n=1}^{\frac{1}{2}} [(1 \quad x^{5n-3})(1 \quad x^{5n-2})]^{-1}; \quad Q(x) = \sum_{n=1}^{\frac{1}{2}} (1 \quad x^{n}); \quad (4.6)$$

M.E.Zhitom irsky and H.T sunetsugu

$$Z^{1=N} = \frac{H^{3}(x)Q^{2}(x^{5})}{G^{2}(x)} \frac{\Psi}{n=1} \frac{(1 \quad x^{6n-4})(1 \quad x^{6n-3})^{2}(1 \quad x^{6n-2})}{(1 \quad x^{6n-5})(1 \quad x^{6n-1})(1 \quad x^{6n})^{2}};$$

whereas at the low - eld region $z > z_c$ (0 < x < 1),

$$z = x^{-1} \frac{G^{5}(x)}{H^{5}(x)}; \quad R(x) = \frac{Q(x)Q(x^{5})}{Q^{2}(x^{3})}; \qquad (4.7)$$

$$Z^{-1=N} = \frac{x^{-1=3}G^{-3}(x)Q^{2}(x^{5})}{H^{-2}(x)} \frac{Y}{n=1} \frac{(1 - x^{3n-2})(1 - x^{3n-1})}{(1 - x^{3n})^{2}}; \qquad (4.7)$$

A nonanalytic behavior of the partition function at $z = z_c = (11 + 5^{p} \overline{5})=2$ 11:09017 as x ! 1 indicates presence of a critical point. Such a continuous order-disorder transition corresponds to a spontaneous occupation of one of the three triangular sublattices at high densities. Expansion of Z in powers of z z yields exact critical exponents of the hard-hexagon m odel,¹⁸⁾ whereas num erical evaluation of rapidly converging in nite products provides dependence of various physical quantities on the chem ical potential (tem perature).

Low tem perature behavior of a spin-1/2 kagom e in the vicinity of the saturation eld can be obtained from the above exact solution by a trivial rescaling from the number of hexagons to the number of spins and using the relation $= H_s$ H. The entropy as a function of magnetic eld at constant T reaches a sharp maximum at $H = H_s$. At the saturation eld (z = 1, x = 0.25496) both the entropy and the magnetization have universal tem perature independent values:

$$S_s = N = 0.11108 \quad 0.16026 \ln 2; \quad M_s = N = 0.44596:$$
 (4.8)

The above value of the magnetization corresponds to the density $n_s=N = 0.054$ of localized magnons. This density well exceeds an estimate n = 0.035 from the previous subsection, which signiles suppression of the non-hard-hexagon states. As an external eld is further decreased there is a continuous crystallization transition into a close-packed structure (Fig. 2) with broken translational symmetry. The transition takes place at a temperature dependent critical eld H $_c(T)$:

$$H_{c}(T) = H_{s} T \ln z_{c} 3J 2:40606T;$$
 (49)

whereas the magnetization has again a universal value:

$$M_{c}=N = 1=2$$
 $1=3_{c}$; $c = (5 \quad 5)=10$: (4.10)

The density of m agnons at the transition point $n_c=N = c=3$ 0.0921 is about 20% smaller than the density of the ideal close-packed structure n=N = 1=9. The second order transition at $H_c(T)$ belongs to the universality class of a two-dimensional three-state Potts model¹⁹⁾ and has the following exact critical exponents: = 1=3, = 1=9, = 13=9, and $= 5=6^{18}$. The uniform susceptibility = 0M = 0H also diverges at the transition point with the same critical exponent as the speci c heat. A part from a sharp lambda-peak at $z = z_c$, the speci c heat has also a rounded Schottky type anomaly at $z_m = 0.03897$ (x = 0.03296, $\ln z_m = 3.24502$).

16

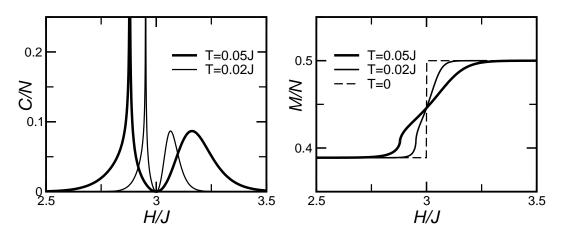


Fig. 8. Field dependence of the specic heat (left) and the magnetization (right) of a spin-1/2 kagom e antiferrom agnet obtained in the hard-hexagon model.

Hard-hexagon results for the eld dependence of the speci c heat and the magnetization of a spin-1/2 kagom e antiferrom agnet are shown in Fig. 8. Positions of two peaks in the specic heat scale linearly with temperature. As a function of tem perature at a xed magnetic eld the speci c heat also exhibits a characteristic low-tem perature peak at $T_m = (H_s)$ H) = $\ln z_{\rm m}$, see Fig. 9. At higher tem peratures J there should be a second maximum in C (T), which is not captured by hard-Т hexagon mapping and corresponds to developm ent of short-range spin correlations. O verall, the behavior of the speci c heat and the m agnetization of a kagom e antiferrom agnet resembles the previous results for the saw tooth chain. Them a prdi erence is that while one-dimensional model has only a nite temperature crossover, in twodimensions the breaking of a discrete translational symmetry occurs via a sharp second-order transition. Experim ental observations of a double peak structure in a tem perature (eld) dependence of the speci c heat and of a characteristic nonm onotonic tem perature dependence of the m agnetization (Fig. 9, right panel) could be a clear signature of degenerate m agnons in a geom etrically frustrated m agnetic m aterial.

Since the gaps between the noninteracting localized m agnons and propagating states are smaller for a kagom e antiferrom agnet, the quantitative validity of the hardhexagon m apping is restricted to lower temperatures $T < 0.05\{0.1J$ and to higher m agnetic elds H $> 0.9 H_{\rm s}$. The critical behavior obtained from the exact solution for hard hexagons should, however, remain valid even beyond the above range. At present there are no num erical results on the m agnetotherm odynam ics of a spin-1/2 kagom e antiferrom agnet in order to com pare them with the hard-hexagon m apping. N ote, that exact diagonalization results on nite periodic clusters should su er from rather strong nite size e ects. They are determined by a presence of large num ber of non-hard-hexagon states of localized m agnons, such as the 'defect' states discussed earlier in this section, whose contribution vanishes only in the therm odynam ic lim it $N \ ! \ 1$.

The order parameter of the hard-hexagon model is de ned as a di erence of

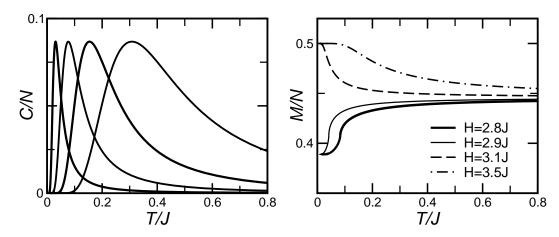


Fig. 9. Tem perature dependence of the speci c heat (left) and the m agnetization (right) of a spin-1/2 kagom e antiferrom agnet obtained in the hard-hexagon m odel. Curves on the left panel correspond to H = 3:1J, 3:25J, 3:5J, and 4J from left to right.

hexagon densities i on adjacent sites: R = i i + a.¹⁸⁾ Up to a renom alization prefactor R is equal to the Fourier harm onics q at q = (4 = 3a; 0), where a is a period of a triangular lattice. In a kagom e antiferrom agnet the m agnon crystal has two types of spins, on hexagons with localized m agnons and between them. The two sublattices have di erent average m agnetizations: $hS^{z}i = 1=3$ and 1/2 at T = 0. Hence, the crystalline order of m agnons reveals itself as an extra Fourier harm onics in the m agnetic structure factor $S^{zz}(q)$. The wave-vector of m agnon crystal is the same one as for a so-called 73 3 structure, stabilized in zero eld for a kagom e antiferrom agnet with large S $1.^{20}$ N ote, that the m agnon crystal state is not reduced to a sem iclassical collinear two-sublattice order. The quantum coherence of spin- ip propagating around one hexagon plays a crucial role in stabilizing the m agnon crystal.

Finally, the schematic phase diagram of a Heisenberg spin-1/2 kagom e antiferrom agnet in external magnetic eld is shown in Fig. 10. In zero magnetic eld this quantum frustrated model has a nonmagnetic ground state with a large num ber of low -lying singlet excitations between the ground state and the low est excited triplet.^{21),22)} Presence or absence of a nite-tem perature phase transition at H = 0depends on whether such a singlet ground state is a valence bond crystal, which breaks certain discrete lattice symmetries, or a true spin-liquid state with full symmetry of the Heisenberg Hamiltonian. The answer to this question is not known at present due to a limited size of clusters accessible for num erical diagonalization. Applied magnetic eld eventually closes the triplet gap and the system transform s into a state with nite magnetization. Num erical investigations of the magnetization curve of a spin-1/2 H eisenberg m odel nd a clear plateau at 1/3 of the saturation magnetization.^{23),24)} The ground state at the 1/3-plateau has a long-range order of valence-bond type with the same $\frac{1}{3}$ 3 periodicity as the maqnon crystal in Fig. 2.²⁵⁾ There is, therefore, a line of phase transitions, which separates the 1/3plateau state from a param agnetic phase and phases above and below the plateau.

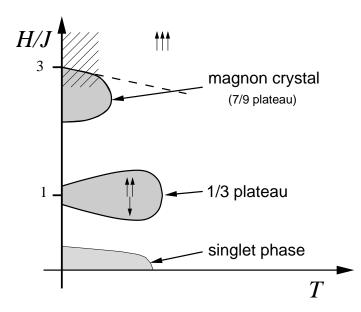


Fig. 10. Schem atic H {T phase diagram of a H eisenberg spin-1/2 kagom e antiferrom agnet. D ashed area shows a region of applicability of the hard-hexagon m apping.

The m agnon crystal state is the third presently known phase of a spin-1/2 kagom e antiferrom agnet, which is stabilized in the vicinity of the saturation eld. At zero tem perature the m agnon crystal corresponds to the 7/9-m agnetization plateau. The hard-hexagon m apping obtained in R ef. 7) and further developed in the present work is valid in the dashed region of the phase diagram. Being restricted to high elds and low tem peratures the hard-hexagon m apping is, nevertheless, quite in portant, since it provides the only exact inform ation about the phase diagram of a spin-1/2 H eisenberg antiferrom agnet on a kagom e lattice.

Between the above three phases, magnetization of a kagom e antiferrom agnet grows continuously,^{23),24)} which points at a gapless excitation spectrum. The number and the nature of such interm ediate phases remain an open issue. G apless states with nite magnetization can also have nontrivial properties and exotic order parameters even in the classical limit S ! 1 .26

x5. D iscussion

The above analysis of the magnetotherm odynam ics of the saw tooth chain and of the quantum kagom e antiferrom agnet has been focused mainly on spin-1/2 models. Apart from a detailed presentation of the previous results^{4),6),7)} we have have developed an elective Ising description of localized magnons for the saw toth chain, which is valid up to signi cantly higher temperatures than the hard-dimer approximation. Most of the discussed results remain valid for an arbitrary quantum spin S. These include the universal values of the entropy at $H = H_s$ and the nite temperature transition into the magnon crystal state for a kagom e lattice model. The zero temperature magnetization jumps become, how ever, increasingly small for large

S: a relative height of the jump decreases as M = 1=(9S) for a kagom e antiferrom agnet. The tem perature range for stability of the m agnon crystal also becomes smaller with increasing S. Indeed, the gap between localized m agnon states and higher-energy propagating states is proportional to the exchange constant J. (Variational calculations for the S = 1 saw tooth chain yield only a slightly di erent gap

= 0.41J compared to the S = 1=2 result of Sec. 3.) The crystallization temperature scales, therefore, as $T_c = 0$ (J) and becomes a small fraction of the Curie-W eiss constant $T_c = {}_{CW} \qquad 1=S^2$. The domain of quantum elects is pushed to extremely low temperatures for semiclassical spins S $\qquad 1$

A strong magnetocaloric e ect discussed in Sec. 3 remains, however, present even in the classical lim it S ! 1 .¹⁶⁾ Recently, a large tem perature decrease during an adiabatic dem agnetization process has been measured in pyrochlore compound $Gd_2Ti_2O_7$ with $S = 7=2.^{27}$ Note, that antiferrom agnets on a pyrochlore and a checkerboard lattices also have localized m agnon excitations. Their low-tem perature behavior is, therefore, m apped to lattice gas m odels of hard-core classical particles. For the checkerboard antiferrom agnet an appropriate low-tem perature m odel is a square lattice gas of hard-core particles with nearest- and next-nearest neighbor exclusions. There is no exact solution for such statistical model. Still, e ective representations may be quite useful, because lattice gas models can be e ciently studied with a powerful classical M onte Carlo method. The therm odynamics of the corresponding lattice models generally depends on a dimensionless fugacity z = $e^{(H_s H)=T}$. This immediately implies a strong magnetocaloric e ect T ! 0 as H ! H_s for all frustrated magnets with localized spin-ips. The residual entropy at $H = H_{s}$, which determines a cooling power, does depend on a lattice geometry. An interesting open problem is calculation of the residual entropies for pyrochlore and checkerboard antiferrom agnets in order to determ ine the favorable geom etrically frustrated spin system for applications in adiabatic refrigerators.^{28),29)} There is also a certain di erence in the magnetocaloric e ect for quantum and (sem i) classical frustrated magnets. The quantum spin system s exhibit a strong cooling on the two sides of the saturation eld when H ! H_s 0: both the saturated phase at H > H_s and the m agnon crystal at H < H $_{s}$ have no entropy at T = 0. Frustrated classical spin system has in contrast in nite degeneracy of the ground state for H $\,$ < H $_{\rm s}.$ Therefore, a much stronger cooling e ect is found when applied eld is decreased towards H_s from the high-eld side.¹⁶⁾ For intermediate values of spin S > 1 the quantum order by disorder e ect³⁰⁾ lifts the classical degeneracy at H < H $_{s}$ and restores zero entropy. This leads to an asymmetric eld dependence for T_S (H) with the steepest slope at $H > H_s$ and the lowest temperature achievable in the vicinity of the saturation eld.

Realm agnetic m aterials usually have additional weak interactions apart from a nearest-neighbor H eisenberg exchange. These include, for example, various anisotropies, next-nearest-neighbor exchanges, and the dipolar interactions. Such extra interactions lift the classical degeneracy of frustrated m agnets and in the quantum case induce a weak dispersion of the lowest m agnon branches (2.2) and (2.4). Phase transition at $H = H_s$ corresponds, then, to a usual condensation of a single m agnon m ode at a certain wave-vector Q. The nite zero-tem perature entropy at

the saturation eld is completely destroyed in such a case. The question, whether some of the e ects described in the present paper are still observable or not, can be solved by a simple comparison of the energy scales. If the gap in a magnon crystal state exceeds the bandwidth W of the lowest branch $!_1(k)$, then there has to be a subsequent phase transition between a state with transverse magnetic order in the im mediate vicinity of H $_{\rm s}$ and the crystal state without such ordering. (There will be, of course, zero-point uctuations in the magnon crystal ground state on top of a simple product of localized m agnon wave-functions, Fig. 2.) As long as the energy scale for weak residual interactions is signi cantly sm aller than the nearest-neighbor J, a frustrated m agnet continues to exhibit a large m agnetocaloric exchange W e ect. The lowest reachable tem perature is, however, limited to T_{min} W . Finally, one of the suitable ways to detect experim entally nearly dispersion less magnon bands in frustrated magnets is to measure a low-temperature peak in the speci c heat for $T_m = (H)$ H_s)= $\ln z_m > W$.

A cknow ledgm ents

W e are grateful to A. Honecker for providing us the num erical data for the saw – tooth chain. H.T. is supported by a Grant-in-Aid from the M inistry of E ducation, Science, Sports, and Culture of Japan.

References

- 1) A.P.Ram irez, B.S.Shastry, A.Hayashi, J.J.K rajewski, D.A.Huse, and R.J.Cava, Phys.Rev.Lett.89 (2002), 067202.
- 2) S.Hov, H.Bratsberg, and A.T.Skjeltorp, J.M agn.M agn.M ater. 15 {18 (1980), 455.
- 3) H.Ueda, H.A.Katori, H.M itam ura, T.Goto, and H.Takagi, Phys. Rev. Lett. 94 (2005), 047202.
- 4) J. Schulenburg, A. Honecker, J. Schnack, J. Richter, and H.-J. Schmidt, Phys. Rev. Lett. 88 (2002), 167207.
- 5) J.Schnack, H.-J.Schmidt, J.Richter, and J.Schulenburg, Eur. Phys. J.B 24 (2001), 475.
- 6) H.-J.Schmidt, J.Phys.A 35 (2002), 6545.
- 7) M.E.Zhitom irsky and H.Tsunetsugu, Phys.Rev.B 70 (2004), 100403.
- 8) J.R ichter, J.Schulenburg, A.Honecker, J.Schnack, and H.-J.Schm idt, J.Phys.: Condens. Matter 16 (2004), S779.
- 9) M.E.Zhitom irsky and A.Honecker, J.Stat.Mech.: Theor. Exp. (2004), P07012.
- 10) O.Derzhko and J.Richter, Phys.Rev.B 70 (2004), 104415.
- 11) D.C.M attis, The Theory of Magnetism I (Springer, Berlin, 1981).
- 12) E.G.Batyev and L.S.Braginskii, Zh.Eksp.Teor.Fiz.87 (1984), 1361 [Sov.Phys.JETP 60 (1984), 781].
- 13) G.Jackeliand M.E.Zhitomirsky, Phys. Rev. Lett. 93 (2004), 017201.
- 14) A.P.Ram izez, G.P.Espinosa and A.S.Cooper, Phys. Rev. B 45 (1992), 2505.
- 15) K.Isawa,Y.Yaegashi,M.Komatsu,M.Nagano,S.Sudo,M.Kamppinen, and H.Yamauchi, Phys.Rev.B 56 (1997), 3457.
- 16) M.E.Zhitom insky, Phys. Rev. B 67 (2003), 104421.
- 17) B.D.Metcalf and C.P.Yang, Phys.Rev.B 18 (1978), 2304.
- 18) R.J.Baxter, Exactly Solved M odels in Statistical M echanics (A cadem ic P ress, London, 1982); R.J.Baxter, J.Phys.A 13 (1980), L61; R.J.Baxter and S.K.Tsang, J.Phys.A 13 (1980), 1023; R.J.Baxter and P.A.Pearce, J.Phys.A 15 (1982), 897.
- 19) F.Y.Wu, Rev.Mod.Phys.54, (1982), 235.
- 20) A.Chubukov, Phys. Rev. Lett. 69 (1992), 832.
- 21) P. Lechem inant, B. Bernu, C. Lhuillier, L. Pierre, and P. Sindzingre, Phys. Rev. B 56

(1997),2521.

- 22) Ch.W aldtm ann, H.-U. Everts, B. Bernu, C. Lhuillier, P. Sindzingre, P. Lechem inant, and L. Pierre, Eur. Phys. J. B 2 (1998), 501.
- 23) K.Hida, J.Phys.Soc.Jpn.70 (2001), 3673.
- 24) D.C.Cabra, M.D.Grynberg, P.C.W. Holdsworth, and P.Pujol, Phys. Rev. B 65 (2002), 094418.
- 25) D.C.Cabra, M.D.Grynberg, P.C.W. Holdsworth, A.Honecker, P.Pujol, J.Richter, D. Schmalfu, and J.Schulenburg, Phys. Rev. B 71 (2005), 144420.
- 26) M.E.Zhitom irsky, Phys. Rev. Lett. 88 (2002), 057204.
- 27) S.S.Sosin, L.A.Prozorova, A.I.Smirnov, A.I.Golov, I.B.Berkutov, O.A.Petrenko, G.Balakrishnan, M.E.Zhitomirsky, Phys. Rev. B 71 (2005), 094413.
- 28) O.V.Lounasm aa, Experim ental Principles and M ethods B elow 1K, chapter 5 (A cadem ic Press, London, 1974).
- 29) J.A.Barclay and W.A.Steyert, Cryogenics 22 (1982), 73.
- 30) E.F.Shender, Zh.Eksp.Teor.Fiz.83 (1982), 326 [Sov.Phys.JETP 56 (1982), 178].