## Saturated Ferrom agnetism from Statistical Transm utation in Two D im ensions

Yasuhiro Saiga<sup>1</sup> and Masaki Oshikawa<sup>2</sup>

<sup>1</sup>D epartm ent of Physics, Nagoya University, Nagoya 464-8602, Japan <sup>2</sup>D epartm ent of Physics, Tokyo Institute of Technology,

Oh-okayama, Meguro-ku, Tokyo 152-8551, Japan

The total spin of the ground state is calculated in the U ! 1 Hubbard model with uniform magnetic ux perpendicular to a square lattice, in the absence of Zeem an coupling. It is found that the saturated ferrom agnetism emerges in a rather wide region in the space of the ux density and the electron density  $n_e$ . In particular, the saturated ferrom agnetism at  $= n_e$  is induced by the form ation of a spin-1/2 boson, which is a composite of an electron and the unit ux quantum.

PACS num bers: 71.10 Fd, 71.27.+ a

Ferrom agnetism rem ains a challenging problem in spite of being am ong the best known phenom ena in condensed m atter physics. In particular, the origin of ferrom agnetism in electron systems is fundam entally quantum m echanical and non-perturbative [1]. There are rather few established m echanisms of ferrom agnetism, especially those of the saturated (com plete) ferrom agnetism. Saturated ferrom agnetism is de ned as the ground state of the m any-electron system with spin-independent interaction having the m axim um possible total spin.

N agaoka's theorem is one of few rigorous results on the saturated ferrom agnetism [2]. It guarantees that the saturated-ferrom agnetic state is the unique ground state when a single hole is inserted in the half- lled Hubbard model with in nite on-site repulsion U. Unfortunately, this theorem is limited to the single-hole case. Num erical studies suggest that N agaoka ferrom agnetism is unstable in the therm odynam ic limit at nite hole densities [3].

The at-band ferrom agnetism is another rigorous result [4, 5]. Namely, the saturated ferrom agnetism is proved rigorously under certain conditions, in electron system swith a (nearly) at dispersion in the lowest band for a single electron. The ferrom agnetism in a system with the low electron density and singular density of states near the Ferm i level [6] m ay also be related to the at-band m echanism . However, as these results still have limited applicability, it is worth pursuing other m echanism s of (saturated) ferrom agnetism .

The di culty in realizing the ferrom agnetism in manyelectron system sm ay be attributed to the Pauliprinciple for electrons. In the absence of interaction, the ground state of the system is generally paramagnetic, because the lower energy bands are lled with up and down spins. If we consider a system of bosons rather than fermions, the intrinsic tendency to favor paramagnetism may be absent. In fact, it was proved that in a continuous system with spinful bosons, one of the ground states is always fully polarized if explicit spin-dependent interactions are absent [7, 8]. This statement holds also in a lattice model [8, 9]. In particular, for the in nite-U Hubbard model with spin-1/2 bosons, the total spin of the ground state is shown to be maxim al for all hole densities, unlike in the electronic Hubbard model [9].

Thus, the saturated ferrom agnetism could emerge in an electron system if the statistics of the electron is transmuted to bosonic. In fact, the statistical transmutation is indeed possible in two-dimensional (2D) systems [10, 11], and it has been applied to fractional quantum H all effect [12].

Combining these ideas, we can expect that the 2D electron system in the presence of an external gauge (magnetic) eld exhibits the (saturated) ferrom agnetism thanks to the form ation of the com posite boson. Namely, when the applied magnetic eld amounts to unit ux quantum per electron, the magnetic- ux quantum may be assigned to an electron. The composite particle consisting of an electron and the attached ux is then expected to have spin 1=2 and to obey the Bose statistics with hard-core constraint. In this way, in the mean-eld level, the original system can be mapped into a spin-1/2 boson system without magnetic eld, which exhibits the saturated ferrom agnetism [7, 8, 9]. How ever, as the \ ux attachm ent" argum ent is not rigorous, w hether this mechanism actually leads to the ferrom agnetism in an electron system has to be checked.

In quantum H all systems in the continuum, the fully spin-polarized ground state is favored for the lling factor = 1 (and in general, for = 1=m with m odd), without the Zeem an energy [13, 14, 15]. This is referred to as quantum H all ferrom agnets [16]. W hile this ferrom agnetism is usually associated with the antisymmetric nature of the orbital part of the wavefunction, it could also be regarded as a consequence of the form ation of a spin-1/2 boson which is composed of an electron and m ux quanta [16]. On the other hand, the dispersion in quantum H all systems in the continuous space is completely

at (Landau levels). Thus the saturated ferrom agnetism m ay also be understood as a special case of the at-band ferrom agnetism [17]. It is not clear whether the statistical transmutation is essential to realize the saturated ferrom agnetism in quantum H all system s.

In order to clarify this issue, in this Letter we study an electron system on a lattice. We demonstrate an example of saturated ferrom agnetism which is due entirely to statistical transmutation and is distinct from the at-band variety.

Let us introduce the U ! 1 Hubbard model on a square lattice, with the gauge (magnetic) ux perplaquette [18]:

$$H = \begin{array}{cccc} X & h & i & X \\ H = & t_{ij}(_{ij})c_i^y c_j + H c: + U & n_{i''}n_{i\#}; (1) \\ & & & i \\ t_{ij}(_{ij}) & texp(i2 & ij= 0); \\ & & X \\ = & & ij; & 0 & h=e & 1; \\ & & & & oriented plaquette \end{array}$$

where hiji refers to the nearest-neighbor pairs. Periodic boundary conditions are imposed in both directions, unless explicitly mentioned otherwise. In the U ! 1 limit, we have

$$H = \begin{array}{c} X \quad h & i \\ H = & t_{ij} (i_j) e_i^y e_j + H x; ; \quad (2) \\ & & \\ hiji \end{array}$$

where  $c_i = c_i$  (1  $n_{ij}$ ), which means that double occupancy at each site is excluded. We stress that, in ourm odel (2), we have not included the Zeem an coupling of spins to the magnetic eld. The model is therefore completely isotropic in the spin space, and the total spin is a conserved quantum number.

Exact num erical diagonalization for 4 4; 18  $p_{-}$  p 20 20 clusters is employed in our study. W e and <sup>\*</sup> study the system with various values of the electron density ne and the ux per plaquette . In particular, we need to investigate the case  $= n_e$  where the statisticaltransmutation to boson would occur. Under periodic boundary conditions, the total ux of the system is quantized to an integer. Thus can take only integralm ultiples of 1=N, where N is the num ber of sites (plaquettes). In order to study all the possible values of , we need to use the string gauge [19]: Choosing a plaquette S as a starting one, we draw N 1 outgoing arrows (strings) from the plaquette  ${\rm S}$  , so that each plaquette other than  ${\rm S}$ is the endpoint of a string. Then we set ij on a link ij to N  $_{\rm ij}$  taking account of the orientation, where N  $_{\rm ij}$  is the num ber of strings cutting the link ij. W e have checked that the single-electron spectrum for a small system size (N 20) in the string gauge approximately reproduces the Hofstadter butter y in the therm odynam ic lim it [20].

The total spin  $S_{tot}$  at zero temperature can be evaluated from the expectation value of  $(S_{tot})^2 = (\ ,S_{\cdot})^2$  in the ground state, where  $S_{\cdot}$  is the spin operator at site  $\cdot$ . In Fig. 1 we show the scaled total spin  $S_{tot}=S_{max}$  in the  $\{n_e \text{ plane}$ . Here  $S_{max}$  is given by  $N_e=2$  with  $N_e$  being the number of electrons. Red regions correspond to saturated-ferrom agnetic states. In addition to N agaoka ferrom agnetism in the single-hole case with = 0, we not two common features irrespective of the system size. (i) Saturated ferrom agnetism appears along a straight line with  $= n_e$  (or  $= 1 \quad n_e$ ) except 0.6  $\leq n_e \leq 0.7$ . (ii)

Saturated ferrom agnetism appears in the triangular region surrounded by three straight lines:  $n_e = 0$ ,  $= n_e$ , and = 1  $n_e$ .

The result (i) con  $\,m\,s$  the expectation based on the statistical transmutation. Moreover, we  $\,nd\,that$ , in most cases of  $\,=\,n_e$ , the saturated ferrom agnetism is robust against twisting the boundary condition. This is in contrast to N agaoka ferrom agnetism , where the total spin of the ground state is changed from maximum to zero as the boundary is twisted [21]. Besides, we have checked for  $N\,=\,16$  and 18 that the saturated-ferrom agnetic ground state at  $\,=\,n_e$  is nondegenerate except for the trivial  $2S_{m\,ax}\,+\,1$ -fold degeneracy. This is consistent with the ferrom agnetism for spin-1/2 bosons [8, 9].

In order to distinguish the ferrom agnetism due to the statistical transmutation from possible \ at-band" varieties, we de ne the spectral functions

$$D \quad (!) = \frac{1}{N} X_{;n} \quad j_{n} (N * 1; N *; ) j_{0} * j_{0} (N *; N *; ) j_{1}^{2}$$
$$[! + E_{n} (N * 1; N *; ) E_{0} (N *; N *; ) + ]; \quad (3)$$

$$D^{+}(!) = \frac{1}{N} X_{in} h_{n}(N_{*} + 1; N_{\#}; ) jc_{i*}^{y} j_{0}(N_{*}; N_{\#}; ) j_{2}^{y}$$

$$[! E_n (N_{ "} + 1; N_{ \#}; ) + E_0 (N_{ "}; N_{ \#}; ) + ]:$$
(4)

Here is the chemical potential, and j  $_n$  (N  $_*$ ;N  $_{\#}$ ; )i denotes an eigenstate with energy E  $_n$  (N  $_*$ ;N  $_{\#}$ ; ) in the system with N  $_*$  up-spins, N  $_{\#}$  down-spins, and the ux . We de ne the index n so that n = 0 corresponds to the ground state with the given N  $_*$  and N  $_{\#}$ . In the following, we set N  $_*$  = N  $_{\#}$  = N  $_{e}$ =2 for N  $_{e}$  even. D can be estimated numerically by the continued-fraction m ethod [22]. Below, we show the results for two values of n $_{e}$ ; n $_{e}$  = 4=20 and n $_{e}$  = 18=20 as representatives of the \low electron density" and \high electron density" regim es, respectively.

First let us focus on the \low electron density" case,  $n_e = 4=20$ . Figure 2(a) shows the evolution of D (!) with varying . The sum of D<sup>+</sup> and D corresponds to the density of states (either occupied or unoccupied). Apparently it is always spread over a similar range of energy, representing the \bandwidth" which is about 8t although there is som e -dependence.

On the other hand, at this density, we nd a crucial di erence in the spectral function D corresponding to magnetism. Namely, D is concentrated in a narrow range of energy when the system exhibits the saturated ferrom agnetism for = 4=20;5=20;; 9=20 (and 1). In contrast, when the saturated ferrom agnetism is absent, D is spread over a region of energy. Intuitively, the spectral function D corresponds to the density of states occupied by electrons. The narrow distribution of D com pared to the \bandwidth" indicates a variant of the narrow or nearly at-band ferrom agnetism [6].

In fact, there is more di erence in D between the

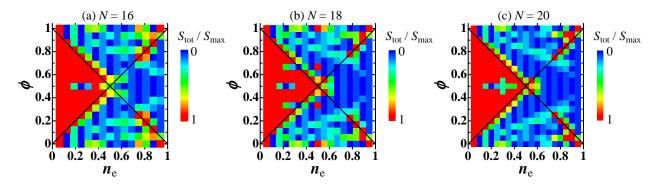


FIG.1: Total spin of the ground state as functions of the electron density  $(n_e)$  and the ux perplaquette () in the 2D U ! 1 Hubbard model. Solid lines are straight lines with  $= n_e$  and = 1  $n_e$ , where statistical transmutation is expected.

cases with and without saturated ferrom agnetism, than what is visible in Fig. 2. D vanishes completely below a certain threshold (!=t=0.550; 0.229; 0.474 respectively for =4=20; 6=20 and 9=20) when the system exhibits the saturated ferrom agnetism. In contrast, there is a continuous \shoulder" of low intensity (invisible in Fig. 2) down to much lower energy !=t 20 when saturated ferrom agnetism is absent. This seems to be consistent again with our interpretation.

In particular, for  $= 4=20 (= n_e)$ , the spectral function D is localized within a narrow energy band below an apparent gap around the Ferm i level. This appears sim ilar to the quantum Hall ferrom agnet at = 1 in the continuum [16]. In this case, the statistical transm utation mechanism and the at-band mechanism appear indistinguishable.

Now let us discuss the saturated ferrom agnetism observed in the hhigh electron density" regime, at =  $n_e = 18=20$ . Figure 2(b) shows the spectral functions in this case. Clearly, the spectral function D spreads over almost the entire bandwidth even though the system does exhibit the saturated ferrom agnetism. Thus the ferrom agnetism at =  $n_e = 18=20$  is di cult to be understood in term softhe at-band m echanism, and appears to be exclusively due to the statistical transm utation m echanism. In fact, changing the value of destroys the saturated ferrom agnetism at this electron density, as expected from the statistical transm utation scenario.

In order to further con m the statistical transmutation scenario at = n<sub>e</sub>, we de ne the following operators:  $b_{1} = e^{iJ}c_{1}$  and  $b_{1}^{V} = c_{1}^{V}e^{iJ}$ , where  $J_{1} =$ = ";#  $c_i^y c_i$  . In general, m  $i(f_{i})$   $in_{i} w ith n_{i} =$ denotes the number of magnetic- ux quanta, and we set m = 1 in the present case.  $_{i}$  is the argument of the vector drawn from site i to site '. Note that the relaholds for i€ '. Then we can prove tion 🗤 i • = that these operators satisfy the commutation relations of bosons for two di erent sites. There is a large freedom in determining explicit values of in. Here we follow a prescription introduced in Ref. [23], although this prescription unavoidably breaks translation invariance of a

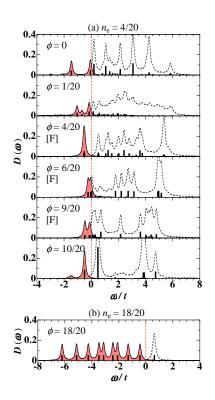


FIG.2: Spectral functions D in the 2D U ! 1 Hubbard model. (a)  $n_e = 4=20$  with various values of ; (b)  $n_e = 18=20$  with = 18=20. The delta functions (vertical bars) are broadened by a Lorentzian with a width of 0:1t. The chem icalpotential is located at the zero energy. Cases with [F] exhibit saturated ferrom agnetism. Colored regions represent D , while the dashed curves show D<sup>+</sup>.

periodic cluster. The order parameter for the condensation of the composite bosons may be de ned by

$$O_{B} = \frac{1}{N} X_{,} \quad j_{h 0} (N + 1; N +; \frac{1}{N}) j_{h + j 0} (N +; N +; ) i_{j}^{2}:$$
(5)

We again set N  $_{*}$  = N  $_{\#}$  = N  $_{e}$ =2 for N  $_{e}$  even, and N  $_{*}$  = N  $_{\#}$  + 1 = (N  $_{e}$  + 1)=2 for N  $_{e}$  odd. Figure 3 (a) shows O  $_{B}$  as a function of n  $_{e}$  (= ). The order parameter has a pronounced enhancement in both the high-density region

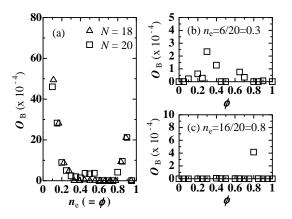


FIG.3:0 rderparam eter of spin-1/2 bosons in the 2D U ! 1 Hubbard model. (a)  $n_e (=)$ -dependence; (b) -dependence for  $n_e = 6=20$ ; (c) -dependence for  $n_e = 16=20$ . In (b) and (c), data are not plotted where the initial and/or nal states in Eq. (5) have degeneracy.

 $(0:7 < n_e < 1)$  and the low-density one  $(0 < n_e < 0:3)$ . Figures 3 (b) and 3 (c) depict the -dependence of O<sub>B</sub> for  $n_e = 6=20$  and 16=20, respectively. We nd a salient grow that =  $n_e$  for both densities. We have also observed for  $n_e = 6=20$  that the order parameter given by Eq. (5) with m = 1 has a peak at = 1  $n_e$ . These results again support the ferrom agnetism based on the statistical transmutation.

Finally, we discuss the region  $0.6 < n_e < 0.7$ , where the saturated ferrom agnetism is absent in spite of  $= n_e$ . As a candidate of the competing order, we consider the spin chirality [24] de ned by the order parameter ch = (1=N),  $hS_{\gamma}$ ,  $S_{+\hat{\gamma}}$ ,  $S_{+\hat{\chi}}i$ , where  $\hat{x}$  ( $\hat{\gamma}$ ) is the unit vector along x (y) direction, and h i denotes the expectation value in the ground state. In fact, Nagaoka ferrom agnetism in the single-hole case is known to be destroyed by developm ent of the spin chirality in the presence of a perpendicular magnetic eld [18]. A long the  $= n_{e}$ , we have con med that the spin chirality line vanishes when the system exhibits saturated ferrom aqnetism. On the other hand, the chiral order is indeed developed when the saturated ferrom agnetism is absent (not shown).

In sum m ary, we have calculated the total spin of the ground state in the U ! 1 Hubbard model with m agnetic ux () perpendicular to a square lattice and revealed regions of saturated ferrom agnetism . The saturated ferrom agnetism at  $= n_{\rm e}$  is argued to be due to form ation of spin ful com posite bosons. Statistical transmutation m ay therefore play a key role in ferrom agnetism in strongly correlated system s, just as it did in fractional quantum Halle ect.

The present mechanism may be relevant to future experiments on an articial crystal of a square lattice with quantum dots (i.e., a quantum dot superlattice) [25]. A large lattice constant of such a crystal would enable us to observe the magnetic-eld e ect at a modest magnetic eld of a few tesla. In this situation, the orbital motion rather than the Zeem an e ect could be essential for the emergence of ferrom agnetism. A nother possibility is to induce the e ective gauge eld internally without an applied magnetic eld [26].

We thank D S. H irashim a and M. Koshino for valuable discussions, and I. H erbut for critical reading of the manuscript. Y S. was supported in part by JSPS Research Fellow ships for Young Scientists. The numerical calculations were performed partly at the Supercom puter C enter of the Institute for Solid State Physics, University of Tokyo. The present work is supported in part by G rant-in-A id for Scienti c Research and 21st Century COE programs \N anom eter-Scale Q uantum Physics" at Tokyo Institute of Technology and \OR IJM " at N agoya University, all from MEXT of Japan.

- [1] For a review, see H. Tasaki, Prog. Theor. Physics 99, 489 (1998).
- [2] Y.Nagaoka, Phys. Rev. 147, 392 (1966).
- [3] W O. Putikka et al., Phys. Rev. Lett. 69, 2288 (1992).
   See also F. Becca and S. Sorella, Phys. Rev. Lett. 86, 3396 (2001).
- [4] A. M ielke, J. Phys. A 24, L73 (1991); 24, 3311 (1991); 25, 4335 (1992).
- [5] H. Tasaki, Phys. Rev. Lett. 69, 1608 (1992).
- [6] R.H lubina et al, Phys. Rev. Lett. 78, 1343 (1997).
- [7] A.Sutø, J.Phys.A 26, 4689 (1993).
- [8] E.E isenberg and E.H.Lieb, Phys. Rev. Lett. 89, 220403 (2002).
- [9] A.Fledderjohann et al, Eur. Phys. J.B 43, 471 (2005).
- [10] G.W. Sem eno , Phys. Rev. Lett. 61, 517 (1988).
- [11] E.Fradkin, Phys. Rev. Lett. 63, 322 (1989).
- [12] SM.G invin and A.H.M acD onald, Phys. Rev. Lett. 58, 1252 (1987).
- [13] F C. Zhang and T. Chakraborty, Phys. Rev. B 30, R 7320 (1984).
- [14] E H. Rezayi, Phys. Rev. B 36, 5454 (1987); 43, 5944 (1991).
- [15] P A .M aksym , J.P hys.: C ondens.M atter 1, 6299 (1989).
- [16] A.H.M acD onald et al, Phys.Rev.Lett. 76, 2153 (1996).
- [17] W e note that, however, the  $\$  at-band" interpretation does not apply straightforwardly to cases with < 1, in the light of the results in R ef. [15].
- [18] A J.Scho eld et al, Phys. Rev. B 44, R8349 (1991).
- [19] Y.Hatsugaiet al, Phys.Rev.Lett.83, 2246 (1999).
- [20] D.R. Hofstadter, Phys. Rev. B 14, 2239 (1976).
- [21] K. Kusakabe and H. Aoki, Phys. Rev. B 52, R8684 (1995).
- [22] E R. Gagliano and C A. Balseiro, Phys. Rev. Lett. 59, 2999 (1987).
- [23] D.C. Cabra and G.L. Rossini, Phys. Rev. B 69, 184425 (2004).
- [24] X.G.W en et al, Phys. Rev. B 39, 11413 (1989).
- [25] T.Kimura et al, Phys. Rev. B 65, 081307 (R) (2002).
- [26] Y. Taguchiet al, Science 291, 2573 (2001).