A diabatic-N onadiabatic Transition in the D i usive H am iltonian D ynam ics of a C lassical H olstein Polaron

A lex A. Silvius,¹ Paul E. Parris,^{1,2} and Stephan De B ievre²

¹Department of Physics, University of Missouri-Rolla, MO 65409 ²Laboratoire P.Painleve and UFR de Mathematiques, Universite des Sciences et Technologies de Lille, 59655 Villeneuve d'Ascq, FRANCE (Dated: March 23, 2024)

W e study the H am iltonian dynam ics of a free particle injected onto a chain containing a periodic array of harm onic oscillators in them al equilibrium. The particle interacts locally with each oscillator, with an interaction that is linear in the oscillator coordinate and independent of the particle's position when it is within a nite interaction range. At long times the particle exhibits di usive m otion, with an ensemble averaged m ean-squared displacement that is linear in time. The di usion constant at high tem peratures follows a power law D T⁵⁼² for all parameter values studied. At low tem peratures particle m otion changes to a hopping process in which the particle is bound for considerable periods of time to a single oscillator before it is able to escape and explore the rest of the chain. A di erent power law, D T ³⁼⁴; em erges in this limit. A therm al distribution of particles exhibits therm ally activated di usion at low tem peratures as a result of classically self-trapped polaronic states.

I. IN TRODUCTION

The theoretical problem of an essentially free particle interacting locally with vibrational modes of the medium through which it moves is relevant to a large class of physical systems, and arises in a variety of contexts. It is pertinent to fundamental studies aim ed at understanding the emergence of dissipation in H am iltonian systems [1, 2], and to the outstanding theoretical problem of deriving macroscopic transport laws from the underlying microscopic dynamics [3, 4]. It appears, perhaps most extensively, in the area of solid state physics [5, 6, 7, 8], where a great deal of theoretical work has focused on the nature of electron-phonon interactions, and the rich variety of behavior that occurs: from the simple scattering of particles by phonons [5], to the emergence of polarons in which the itinerant particle is clothed by a local distortion of the medium [6, 7, 8], and even to self-trapped polaron states, in which the particle is bound to the potential well created by such a localized vibrational distortion. Such theoretical issues have also had a rich interplay with experiment, with experimental observations suggesting theoretically predicted band-to-hopping and adiabatic-nonadiabatic polaron transitions of injected charges carriers in organic molecular solids [9].

A line much of the theoretical work on polaronic e ects has appropriately focused on quantum mechanical calculations of polaron hopping rates, di usion constants, and mobilities, there have been some workers who have questioned the degree to which polaronic phenom ena depend intrinsically on their quantum mechanical underpinnings. There is an extensive literature, e.g., dealing with the validity and usefulness of various sem i-classical approximations that have been used to study many aspects of polaron dynam ics [10]. Considerably less work has focused on completely classical versions of the problem and the degree to which classical models might capture essential transport features found in approximate or perturbative quantum mechanical calculations [11]. Moreover, since the exact quantum mechanical dynam ics of the interacting particle/many-oscillator system remains computationally complex due to the enom ous size of the many-body H ilbert space, it is di cult to computationally test perturbative or sem i-classical calculations of such fundam ental transport quantities as the polaron di usion constant. It might be hoped, therefore, that num erically exact calculations of the fullm any-body dynam ics of classical versions of the problem could provide inform ation that would be complem entary to analytical studies and sem iclassical approximations of the full quantum evolution.

M otivated by these considerations, we study here the closed H am iltonian dynam ics of a simple system that corresponds to a classical version of the well-studied H olstein m olecular crystalm odel [7]. The model, in which a free m oble particle experiences a linear, local interaction with vibrationalm odes of xed frequency ! arranged at regular intervals a along the line on which it moves, can also be viewed as a one-dimensional periodic inelastic Lorentz gas.

Sim ilar to what has been observed in quantum mechanical treatments of the polaron problem we nd that there are in this model two di erent types of states of the combined system : self-trapped and itinerant. As their name suggests, self-trapped states are immobile. Itinerant states, by contrast, undergo motion that is macroscopically di usive. We show for our classicalm odel that the di usion constant for itinerant states has a power law dependence on the tem perature T, with two di erent regimes that are similar to the adiabatic and non-adiabatic lim its discussed in the polaron literature. At high tem peratures the di usion constant of the model increases with tem perature as

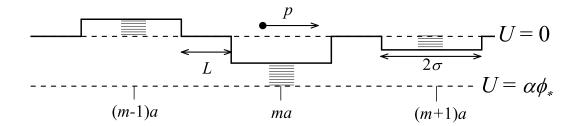


FIG.1: Schem atic illustration of the dynamical model. A particle moves along a line in which are periodically embedded oscillators of frequency ! which oscillate transverse to the particle motion. There is no interaction when the particle is in one of the free regions of length L between adjacent oscillators. The particle exerts a constant force on the oscillator at $q_m = m$ a when it is within a distance of that oscillator. As a result, the oscillator in that cell moves about a shifted equilibrium position $= =!^2$: The thick line shows a snapshot of the instantaneous potential U (q) experienced by the particle at one instant during the evolution of the system. The shaded regions connect the potential in each interacting subcell to the value about which it oscillates.

 $T^{5=2}$ and the transport m echanism is similar to what one thinks of as band transport in a solid, with long excursions before a velocity reversing scattering from one of the oscillators in the system. At low tem peratures transport occurs via hopping of the carrier between di erent unit cells, with the particle spending a long time in the neighborhood of a given oscillator before making a transition to a neighboring one. In this hopping limit the di usion constant for untrapped particles varies as $T^{3=4}$; ultimately vanishing at zero temperature. An ensemble of particles in them al equilibrium with the chain contains both itnerant and self-trapped populations of particles, and exhibits a di usion constant D $T^{1=2}e^{T_0=T}$ that is exponentially activated at low temperatures, with a functional form similar to that derived for polaron hopping in quantum mechanical treatments of the problem.

In the current classical model, we take the particle-oscillator interaction to be linear in the oscillator coordinate when the particle nds itself within a distance < a=2 of the oscillator. Thus, the line on which the particle moves naturally decomposes into unit cells of width a, each centered on an interacting subcell of width 2 : This interacting subcell is surrounded on each side by noninteracting regions of width a 2 = L. (See Fig.1.) The total H am iltonian describing this system can be written [12]

$$H = \frac{1}{2}p^{2} + \sum_{m=1}^{X} \frac{1}{2} \sum_{m=1}^{2} + \frac{1}{2} \sum_{m=1}^{2} + \sum_{m=1}^{X} \sum_{m=1}^{2} n_{m} n_{m} (q)$$
(1)

where p and q are the m on entum and position of the particle, and m and m the m on entum and displacement of the mth oscillator, which is located on the chain at $q = q_m = m a$: In the H am iltonian (1), the function $n_m (q) = (jq_m q)$ governs the range of interaction between the particle and the m th oscillator: it vanishes outside the interaction region associated with that oscillator and is equal to unity inside it. We denote by (x) the unit increasing step function. The parameter governs the strength of the interaction.

A lthough not necessary, it is convenient to think of the oscillator motion in this model as occurring in a direction perpendicular to that of the particle, as depicted in Fig.1. At any given instant the interaction term de ness a disordered step potential $U(g) = \prod_{m \in m} n_m (g)$ seen by the particle as it moves along the chain. Under the classical evolution of the model, the vibrational modes in subcells in which the particle is absent (i.e., modes for which $n_m (g) = 0$) oscillate independently around their non-interacting equilibrium position m = 0: During times that the particle is in one of the interacting regions, however, the associated vibrationalmode in that region oscillates about a displaced equilibrium position $= =!^2$. This local displacement of the medium that \accompanies" the particle as it moves, form ing part of this classical polaron. Indeed, the ground state of this model corresponds to a polaronic \self-trapped" state in which the particle is at rest in one of the interacting regions, with all oscillators at rest in their norm all or displaced equilibrium positions. For this state, the total energy of the system

$$E_g = \frac{1}{2}!^2 = \frac{2}{2!^2} = E_B$$
 (2)

is negative and has a magnitude $E_B = {}^2=2!{}^2$; analogous to what is referred to in the polaron literature as the \polaron binding energy". Thus, the binding energy E_B provides a natural measure of the coupling between the particle and the local oscillator modes.

In our classical model, except for instances when the particle is at the boundary between an interacting and non-interacting region, the particle and oscillatorm otion are decoupled and evolve independently, with the particle moving at constant speed. At \impacts", i.e., at moments when the particle arrives at the boundary between a non-interacting region and an interacting region, the particle encounters a discontinuity U = m in the potential energy, and thus an inpulsive force, that is determined by the oscillator displacement in the interacting region at the time of in pact. When the particle energy " at the moment of in pact is less than ; the particle is rejected back into the subcell in which it was initially moving; when "> the particle moves into the next subcell, with a new speed and energy " f = " governed by energy conservation. Thus, the general motion of the particle along the oscillator chain involves so journs within each interacting or noninteracting subcell it visits, during which it can reject multiple times, interspersed with in pact events in which the particle's energy and the oscillator displacements allow it to pass into a neighboring cell.

This uncoupled evolution of the two subsystems between in pacts makes it easy to perform a numerical \event driven" evolution of the system by focusing on the changes that occur during in pacts. We have performed a large number of such numerical evolutions of this model for a set of initial conditions in which the particle is injected into the chain at its midpoint, with each oscillator initialized to a state drawn independently and random ly from a therm all distribution at temperature T. Our numerical studies, which are supported by theoretical analysis given below, suggest that for such initial states there are three distinct types of dynamical behavior that can occur. One of these is essentially trivial, and leads to localized self-trapped particle motion only. The other two types both give rise to di usive motion of the particle over large time and length scales. In all cases the oscillator distribution as a whole remains in thermal equilibrium.

The self-trapped states of the model correspond to congurations in which a particle is located initially inside an interaction region (at q_n , say), with the energy

$$\mathbf{y}_{int} = \frac{1}{2}\mathbf{p}^2 + \frac{1}{2} \quad {}^2_{m} + {}^{1}_{2} \quad {}^2_{m} + {}^{m}_{m} \qquad (3)$$

of the particle and the oscillator in that region partitioned in such a way that the particle is unable to escape. Such states include all those bound states in which "_{int} is negative. As shown in Ref. [18], however, it also includes a set of positive energy self-trapped states, i.e., all dynam ical states for which $E_B > "_{int} > 0$, and for which the associated oscillator energy

$$\mathbf{"}_{\rm osc} = \frac{1}{2} \quad {}_{\rm m}^2 + {}_{\rm m}^2 ({}_{\rm m})^2 < {}_{\rm E}_{\rm c} = {}_{\rm B} \quad {}_{\rm m}^{\rm m} 1 \quad \frac{{}_{\rm m}^{\rm m}}{4{}_{\rm E}_{\rm B}}$$
(4)

is su ciently low that the potential barrier seen by the particle at each in pact is always greater than its kinetic energy. C learly for all such initial conditions the m ean square displacem ent hq^2 (t) i = hm^2 (t) ia² of the particle, m easured (or course-grained) in terms of the m ean square num ber hm^2 (t) i of unit cells visited, remains equal to zero.

O urnum erical studies indicate that for initial states in which the particle is not in a self-trapped state, the particle at su ciently long times undergoes di usive motion, with a mean square displacement hq² (t)i D t that grows linearly in time. Figure 2 shows a representative set of numerical data for the (dimensionless) mean square displacement hm² (t)i = hq² (t)i=a² for several di erent parameters and temperatures T, the latter expressed in terms of the reciprocal temperature = 1=kT; where k is Boltzm ann's constant, and with each curve corresponding to particle evolutions (or trajectories) averaged over N_t = 10⁵ independent initial conditions [13]. In the numerical calculations presented here, time is expressed in terms of the oscillator frequency through the dimensionless combination = !t; lengths are measured in terms of the width 2 of the interaction region, and energies are measured in terms of the quantity

$$E_{0} = {}^{2}!{}^{2}; (5)$$

which is one-half the kinetic energy of a particle that traverses an interaction region in time $t = ! ^{1}$: Thus, aside from the tem perature, there are only two independent mechanical parameters in the problem, which we can take to be the ratio = 2 =L of the width of the interacting and noninteracting regions, and the ratio " = $E_{\rm B} = E_{0} = ^{2} = 2^{2} !^{4}$ of the polaron binding energy to E_{0} .

The di usion constant D describing the linear increase in the mean square displacement of initially untrapped particles, obtained from a t to the num erical data for hq^2 (t) i in the region where it becomes linear, is found to be a strong function of the mechanical parameters and of the tem perature. Results for a range of parameters and a wide range of tem perature are presented in Fig. 3. Note that data for di erent values of the coupling strength parameter

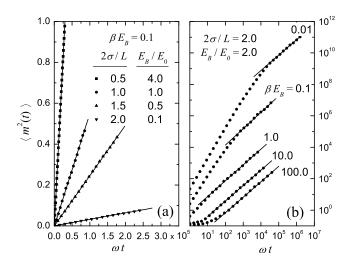


FIG. 2: Mean square displacement (measured in units of the squared cell spacing a^2) for an ensemble of particles injected with positive energy into an oscillator chain in them al equilibrium at temperature T = 1=k, with temperatures, coupling strengths, and mechanical parameters as indicated. For the parameters in the linear plot on the left m^2 (t) i appears linear over the entire range of times. On the log-log plot on the right one can see that linear growth of lm^2 (t) i begins after an initial period of super- or sub-di usive behavior. The temperature range in the latter gure covers both the high temperature and low temperature regimes analyzed in the text.

 $E_B = E_0$ are shifted by powers often to separate the data. If this scaling were not done the data would all lie on a single pair of universal curves. As the gure shows, for any given xed set of parameters, the tem perature dependence of the di usion constant takes two simple limiting forms. At high tem peratures, the dependence of the di usion constant on tem perature follows a power law

$$D = D_{H}^{0} (E_{B})^{5=2}$$
 (6)

where D_{H}^{0} is a constant that depends on the mechanical parameters. In Sec. II we derive an approximate expression for D_{H}^{0} [See Eq. (21)] which we have used to scale the data on the left hand side of the gure. The straight lines in the left hand side of the gure are the function (E_B)⁵⁼²:

A loo as seen in Fig. 3, as the tem perature is low ered the di usion constant crosses over to a weaker power law of the form

$$D = D_{T}^{0} (E_{B})^{3=4}$$
 (7)

where D_{L}^{0} is a dimensional constant, which we derive in Sec. III, below and which we have used to scale the data on the right hand side of that gure. The straight lines in the right hand side of that gure are the function (E_{B})³⁼⁴.

These two di erent power laws result from two quite di erent forms of microscopic dynamics that, in a sense, correspond to the adiabatic and nonadiabatic polaron dynam ics studied in quantum mechanical treatments of the problem. Indeed, at su ciently high tem peratures the characteristic particle speed p kT becomes su ciently large that the time for a particle to traverse the interaction region is short compared to the oscillator period. In this $2E_{B} kT$ encountered by the particle at in pacts becom es sm all lim it, also, the typical potential energy barrier com pared to the particle energy. The picture that em erges is that, at high tem peratures, a particle with a (high) initial speed, close to the therm all average, will pass through many interaction regions in succession, typically losing a sm all am ount of energy to each oscillator as it does so. Eventually, this continual loss of energy, which acts like a source of friction, slows the particle down to a speed where it is more likely to encounter a barrier larger than its energy, at which point it undergoes a velocity reversing (or random izing) kick back up to therm al velocities. By heuristically taking into account a typical excursion '(p) of a particle with initial momentum p we derive in Sec. II the result (6) seen in our num erical data, and in the process derive an approxim at expression for the scaling prefactor D_{μ}^{0} . This regime is similar to the so-called adiabatic limit discussed in the small polaron literature, in which the time for a bare particle to m ove from one cell to the next is short com pared to the evolution time of the oscillator. Indeed, in this lim it the random potential seen by the particle typically changes adiabatically with respect to the particle's net motion.

As the tem perature is lowered, however, the mean particle speed decreases. At low enough tem peratures a typical particle traverses the interaction region in a time that is large compared to the oscillator period, so that at each

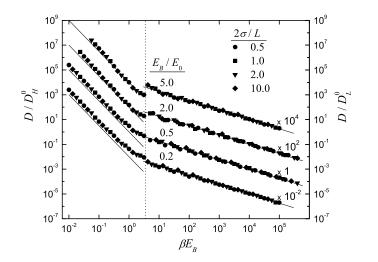


FIG. 3: Division constant obtained from linear ts to long-time mean square displacement, for a wide range of system parameters and coupling strengths as indicated, as a function of the inverse temperature E_B : Curves corresponding to diverent coupling strengths are multiplied by diverent powers of 10 as indicated for clarity. D ata on the left (right) hand side has been scaled by the high (low) temperature value $D_B^{(0)}$ ($D_L^{(0)}$) derived in the text. Straight lines are the power laws (E_B)⁵⁼² for the high temperature data and (E_B)³⁼⁴ for the low temperature data.

in pact the oscillator phase is random ized. In this limit, also, the typical barrier energy $P_{\overline{2E_B} kT}$ becomes large compared to the particle energy. As a result, a particle will typically undergo many rejections inside the interaction region before escaping into one of the adjacent regions. The resulting motion can be described as a random walk between neighboring unit cells, with the di usion constant depending on the escape rate from a given cell. In this low-tem perature hopping limit, the motion is similar to the nonadiabatic limit of small polaron motion, in which the time to move freely from one cell to another is very long compared to the typical oscillator period. In Sec. III we calculate this escape rate in order to produce a theoretical estimate of the di usion constant in the low temperature nonadiabatic limit, represented by the solid lines on the right hand side of Fig. 3.

In Sec. IV we combine the results of the two analyses in the preceding sections to show that the behavior of an ensemble of particles in therm odynamic equilibrium on such a chain would exhibit di usive behavior that retains all essential features of the high temperature limit, but becomes exponentially suppressed in the low temperature hopping limit as a result of the increasing fraction of self-trapped particles at low temperatures. This results in a therm ally activated di usion constant very similar to that derived in the nonadiabatic limit using quantum mechanical arguments. The last section contains a summary and discussion.

II. DIFFUSION OF INJECTED CARRIERS AT HIGH TEMPERATURES

In this section we consider the dynam ical behavior of this model at high tem peratures, i.e., the left hand side of Fig. (3). We note is that when a particle which is initially in one of the non-interacting regions attempts to enter an interacting region, the distribution of potential energy steps = m it encounters is given by the relation

() =
$$\frac{1}{4 E_{B}} e^{-\frac{2}{4} = 4 E_{B}}$$
; (8)

which follows from the assumed therm all distribution $\binom{p}{m} = \frac{p}{!^2 = 2} e^{\frac{2}{m} = 2}$ for the displacement m of the oscillator at the moment of impact and the denition (2). Consequently, the magnitude of the typical (RMS) potential step

$$= \frac{p}{2E_{B}kT}$$
(9)

seen by the particle, independent of its energy, increases only as the square root of the tem perature. At asym ptotically high tem peratures the typical step is, therefore, relatively small compared to the energy "kT=2 of the particle. Therm alized particles will therefore easily pass through m any cells in the same direction with high probability. In this lim it the traversaltim e becomes short compared to the oscillator period, and the particle will tend to lose energy

to the oscillator bath at a well de ned average rate. To see this, we consider a particle with an initially high initial momentum p which has just entered the interaction region associated with one of the oscillators in the chain. Before impact, the oscillator in that region is (by assumption) in thermal equilibrium about the undisplaced equilibrium position (= 0), and so the average energy step h₀i = h₀i encountered by the particle at the interface vanishes. A fler entry, the state of the oscillator in the interaction region is characterized by the distribution

$$(_{0}; _{0}) = \frac{r}{2} e^{\frac{1^{2}}{2}e^{-\frac{1^{2}}{2}e^{-\frac{1}{2}}}} \frac{r}{2} e^{-\frac{2}{0}e^{-\frac{2}{$$

where the upper cuto on associated with the step function arises from the requirement that the initial energy of the particle and the oscillator state be such as to have allowed the particle to enter the interaction region in the rst place. For high temperatures (i.e., E_B 1) and particles with thermal energies p^2 kT; this cuto $_c$ kT=2 is well outside the range the kT=! of the thermal distribution for the oscillator displacement and can be neglected, i.e., $_c =$ th (E_B) $^{1=2}$ 1. Once the particle is in the interaction region, the oscillator state, and hence the distribution (;; ;t) will evolve in time as the oscillator starts to oscillate about its displaced equilibrium position

: A fler a time t = 2 =p; the particle will have traversed the interaction region, and the oscillator coordinate will have changed by an amount

$$= (_{0}) (\cos (2! =p) 1) + \frac{0}{!} \sin (2! =p):$$
(11)

A veraging this over the initial distribution (10) gives the average change in the oscillator displacement

$$h i = (1 \cos(2! = p))$$
 (12)

at the m om ent the particle attempts to leave the interaction region affer one pass. When it does so, the average di erence between the energy steps that the particle crosses between entering and leaving the interaction region must equal the average change h "i in the particle's energy as it passes through that region, i.e.,

h "i= h i=
$$2E_{\rm B} [1 \cos(2!=p)]$$
: (13)

O f course, at tem peratures high enough that $\frac{P}{kT}$ 2 !, the oscillator period will be large compared to the characteristic time for particles of average therm all energy to traverse the interaction region. For such particles, we can expand the cosine in (13) to nd that the average energy change

h "i =
$$4E_B E_0 = p^2$$
 (14)

is negative, simply because the particle exerts a constant force on the oscillator in the interaction region through which it is passes that tends to decrease the potential energy in that region while it does so, and as a result makes it more likely for the particle to lose net kinetic energy when it passes back out into the noninteracting region. Thus the particle tends to slow down in time as it passes through many such cells in succession. The average momentum loss

$$\frac{\mathrm{d}p}{\mathrm{d}n} = \frac{\mathrm{d}p}{\mathrm{d}"}\frac{\mathrm{h}"i}{\mathrm{d}n} = -\frac{4\mathrm{E}_{\mathrm{B}}\mathrm{E}_{\mathrm{0}}}{p^{3}}; \qquad (15)$$

per cell traversed can then be integrated to obtain the typical distance

$$h(p) = an(p) = \frac{p^4 a}{16E_B E_0}$$
 (16)

the particle must travel, losing energy at this rate, to dissipate most of its initial momentum p. This is, in fact, an overestim ate since the particle need only dissipate as much momentum is required for it to encounter, with signi cant probability, a barrier larger than its (reduced) energy. Of course, in the high temperature limit, when barriers of su cient energy are few, the particle will need to dissipate a signi cant fraction of its initial energy. We also note from (15) that for fast enough particles the fractional change in momentum per traversal is small, so the average time to traverse each complete cell can be written dt=dn = a=p: This allows us to integrate the average frictional force"

$$\frac{dp}{dt} = \frac{dp}{dn}\frac{dn}{dt} = -\frac{4E_{B}E_{0}}{p^{2}a}$$
(17)

on particles with large initial m om entum to obtain the characteristic tim e

$$(p) = \frac{p^3 a}{12E_B E_0}$$
(18)

for this slowing down to occur.

The picture that develops from this analysis, therefore, is that, uctuations aside, at high temperature a therm al distribution of particles will contain m any particles of high energy that are slowing down on average in response to a frictional force arising from their interaction with the oscillators through which they pass. This slowing down can not continue, how ever, or else the distribution would not maintain itself in therm al equilibrium. Indeed, once the particle speed is slow enough that it becomes likely to encounter a barrier larger than its kinetic energy it receives a velocity reversing in pulse. A fler such an event, if the time for the particle to traverse the interaction region is still sm all compared to the oscillator period the particle will continue to be energy, on average, until its traversaltime becomes comparable to the oscillator period, in which lim it it can gain as well as be energy due to the random phases of the oscillator at the moment it attempts to leave the interaction region. In the overall process a particle with a given initial momentum p will travel a distance `(p) in a time (p) before ultimately being kicked back up to higher energy. The associated di usion constant can, we argue, be calculated as in a random walk with a distribution of hopping times and step lengths `, i.e.,

$$D = 2 \int_{0}^{2} dp (p) \frac{v^{2}(p)}{(p)}$$
(19)

where $(p) = {p \over 2} e^{p^2 = 2}$ is the therm all distribution of particle speeds. A ssum ing that the main contribution to the growth of the mean square displacement comes from the fast particles with long excursion lengths, as described above, we combine Eqs. (16), (18), and (19) to write the di usion constant in the high temperature limit as

$$D = \frac{3a}{32E_B E_0} \frac{1}{2} \frac{1}{2} p^5 e^{-p^2 = 2} dp = D_H^0 (E)^{5=2}$$
(20)

where

$$D_{H}^{0} = \frac{r}{32} \frac{\overline{E}_{B} a^{2}}{E_{0}} \frac{E_{B}}{E_{0}}$$
(21)

This expression for the di usion constant is represented as the solid lines in the left hand side of Fig. 3. A green ent of the num erical data with the scaling behavior predicted above is excellent. This collapse of the data for a wide range of values of $E_B = E_0$ and 2 = L suggests that the heuristic argum ents given above capture the essential physics taking place in the high tem perature limit, even though they lead to an estimate of D_H^0 that is too low by a num erical factor lying between 1 and 2.5 over the range of parameters studied.

III. DIFFUSION OF INJECTED CARRIERS AT LOW TEMPERATURES

In this section we provide an analysis aim ed at understanding the di usion constant in the system at very low tem peratures, i.e., the right hand side of Fig. (3). As we have already argued, in this lim it the barrier seen by a particle in a given subcell can be large compared to typical particle energies. Consequently, an injected particle that makes its way into an interaction region can rattle around in that region, undergoing many re ections before encountering a barrier su ciently low that it is able to pass back out. A loo, as the tem perature is low ered, the typical time for a therm al particle to traverse the interaction region becomes very large compared to the oscillator period. Hence, after each traversal, the phase of the oscillator is random ized, except for a set of velocities of zero measure for which the traversal time is commensurate with the oscillator period. Thus, the motion of the particle at very low tem peratures becomes a random walk between neighboring cells, and calculating the di usion constant

$$D = a^2$$
 (22)

reduces to a calculation of the average total escape rate for leaving an individual unit cell.

It is relatively easy to see, also, that at low enough tem peratures the time for the particle to leave a given unit cell is dominated by the time for leaving the interaction region at its center. Intuitively this is clear, since as a therm al particle approaches an interface from the non-interacting side, the oscillator displacement in the interaction region

8

 $p = \frac{1}{E_B kT}$ that is large relative to the particle is equally likely to be positive or negative, but with a magnitude energy " kT=2. Hence, at low temperatures the probability for the particle to pass into the interaction region at any given in pact approaches one-half. Once inside the interaction region, however, the oscillator therein starts oscillating about its displaced equilibrium position. The initial amplitude of the oscillator at them om ent the particle enters will typically be negative (so the particle could get in) and with a magnitude j $_0$ j kT=! that is small com pared to the magnitude of the maximum displacement max 2 + j₀j 2 of the oscillations that it will now perform about its suddenly shifted equilibrium position. If, after the particle traverses the interaction region, the phase of the oscillator has become random ized, it is then very unlikely that the amplitude will allow the particle to exit the interaction region, since for most of the oscillation the amplitude is a signi cant fraction of m_{ax} , and thus will present a barrier which is a signi cant fraction of the maximum barrier max 2 $4E_B$; which in the low temperature limit $E_{\rm B}$ 1 is large relative to the particle energy. Consequently, in this lim it the particle will typically relect many times inside the interaction region until it arrives at the interface at a moment when the oscillator phase is very close to its value at the moment it entered.

Calculation of the di usion constant in the low tem perature limit, therefore, reduces to a calculation of the average escape rate for a particle which has made its way into the interaction region from the outside. To this end, we focus on that subensemble of particles which have just entered an interaction region, and which end up with energy $" = p^2 = 2$ once inside the region. As we will see, the conditional distribution P (; j") of oscillator states at the moment a particle enters the interaction region with this energy is straightforward to calculate, and allows us to obtain the corresponding conditional distribution P ("osc j") of oscillator energies. A sum ing that the phase of the oscillator is com pletely random ized as the particle traverses the interaction region, we can then use this to com pute the distribution (j") of potential energy barriers = that a particle with this energy will see as it attempts to leave the region. It will do so if the barrier is less than the energy " of the particle, so the a priori probability Q (") that a particle which has entered the interaction region with energy " will exit the region after any given in pact is

$$Q (") = \int_{-\infty}^{Z} \int_{-\infty}^{\pi} (j'') d :$$
 (23)

The average rate at which a particle of this energy leaves the interaction region can then be written as the product

$$(") = Q (") \frac{p}{2}$$
 (24)

of the attempt frequency = p(") = 2 and the success probability Q ("). The total average rate at which particles leave the interaction region can nally be evaluated

$$= \int_{0}^{\mathbb{Z}_{1}} (\mathbf{u}) (\mathbf{u}) d\mathbf{u}$$
(25)

using the the steady state distribution $\frac{int}{u}$ (") of untrapped particles in the interaction region.

We focus initially, therefore, on particles just about to enter the interaction region, with external initial energy "out; which is assumed to be them ally distributed, $("_{out}) = - = "_{out} \exp(- u_{out})$, as is the state of the oscillator in the interaction region it is attempting to enter. Under these circum stances, the particle can only enter the interaction region if "out is larger than the potential step it encounters, i.e., if "out = " is positive, where " is the energy of the particle once it has entered the interaction region. Up to a norm alization constant, therefore, the joint distribution of the oscillator state and the particle energy at the moment it enters the interaction region is

$$f(;;") = \frac{1}{("+)} \frac{!}{2} e^{(!^{2} + 2) = 2} e^{("+)} ("+)$$
(26)

where the step function ensures that the original particle energy and oscillator conguration were such as to allow it to enter in the stplace. The corresponding conditional distribution of oscillator states in an interaction region into which a particle of energy " has just passed is then

$$P(; j'') = \frac{1}{Z('')} \frac{1}{(''+)} e^{(!^{2} + 2)^{2}} e^{(''+)} (''+)$$
(27)

$$Z(") = \begin{bmatrix} Z_{1} & Z_{1} \\ d & d \end{bmatrix} = \begin{bmatrix} 1 & r & r \\ 1 & r & r \\ 1 & 1 \end{bmatrix} = \begin{bmatrix} 1 & r & r & r \\ 1 & r & r \\ 1 & r & r \\ 1 & r & r \\ 2E_{B} \end{bmatrix} = \begin{bmatrix} r & r & r & r \\ 2E_{B} & r & r \\ 1 & r & r \\ 2E_{B} &$$

In this last expression, K (z) is the modi ed Bessel function, and we have introduced the quantity

$$(") = {}^{p} \underline{E}_{B} 1 \frac{"}{2E_{B}}$$
: (29)

W ith the particle in the interaction region, the total m echanical energy of the oscillator as it oscillates about its displaced equilibrium position can be written

$$\mathbf{"}_{\rm osc} = \frac{1}{2}^{\rm h}{}^2 + {}^2 (\qquad)^2 \frac{1}{2}^{\rm h}{}^2 + {}^2 {}^2 \frac{1}{2}^{\rm h} (30)$$

The conditional distribution for the oscillator energy can be computed from (27) using the relation

0

$$P("_{osc}j") = \begin{pmatrix} 2 & 1 & 2 & 1 \\ 1 & d & d & P(; j") & "_{osc} & \frac{1}{2}^{h} & 2 + \frac{1}{2}^{2} & \frac{1}{2} & \vdots \\ 1 & 1 & 1 & 1 & (31) \end{pmatrix}$$

We nd, after som e work, that

where K (m) is the complete elliptic integral of the rst kind, " = 2 E_B $p_{osc}E_B$, and we have introduced the functions

A ("_{osc};")
$$\frac{3=2}{3=2}$$
 ("_{osc} E_B)¹⁼⁴ Z (") e ("+ "_{osc} E_B) (33)

and

$$("_{osc};") = \frac{p}{\frac{m_{osc} = E_{B}}{2} + " = 2E_{B}} \frac{1}{2};$$
(34)

As we will see below, at very low temperatures the distribution $_{u}^{int}$ (") of untrapped particles in Eq. (25), become sexponentially suppressed at higher energies, and it su ces to consider the form of P (" $_{osc}$ j") for values of "less than or of the order of a few kT E_{B} . For such values of "; the function P (" $_{osc}$ j"); as a function of " $_{osc}$, become esstrongly peaked in the neighborhood of " $_{osc}$ E_{B} . This can be seen from Eq.(32), where it is clear that for values of " in this range the condition for validity of the last line is never satisfied. The rst line then shows that P (" $_{osc}$ j") vanishes except for oscillator energies " $_{osc}$ satisfying

"
$$_{\rm osc}$$
 $E_{\rm B}$ " 1 $\frac{}{4E_{\rm B}}$ $E_{\rm B}$ 1 $\frac{1}{E_{\rm B}}$ (35)

which is very close to, and just below, E_B at low tem peratures. Moreover the function A (" $_{osc}$;") drives the distribution P (" $_{osc}$ j") exponentially towards zero for increasing oscillator energies greater than a few kT of where it rst becomes non-zero. Thus, at low tem peratures, for values of " of interest, the distribution P (" $_{osc}$ j") become sincreasingly peaked in the variable " $_{osc}$ in the neighborhood of E_B : Since the function (" $_{osc}$;") "=4 E_B is small in this region, we can approximate the elliptic integral in (32) by its limiting value K (0) = =2. A filter some analysis, we nd that at low tem peratures the distribution P (" $_{osc}$ j") asymptotically approaches the limiting distribution

$$P("_{osc}j") = \frac{e^{"_{osc}} h}{("_{osc})^{1=4} Z^{0}} " 2 E_{B} "_{osc}E_{B}$$
(36)

where

$$Z^{0} = \frac{3=4; ^{2}}{_{3=4}} \qquad \frac{\exp \quad E_{B} \ 1 \ \frac{\pi}{2E_{B}}}{_{3=4}} \frac{E_{B} \ 1 \ \frac{\pi}{2E_{B}}}{_{2E_{B}}} E_{B} \ 1; \qquad (37)$$

in which (a; z) is the incomplete gam m a function, the asymptotic form of which we have used in the second expression. Now for a given oscillator energy "osc, and assuming uniform ly distributed phases, the conditional distribution for

the displacement of the oscillator about its displaced equilibrium position ; given the oscillator energy $"_{osc}$ is easily computed. Using this, the distribution of barriers = encountered by a particle after traversing an interaction region in which there is an oscillator of energy $"_{osc}$ is readily found to be

$$_{B} (j''_{osc}) = \frac{r}{2} \frac{r'_{osc}}{2} \frac{\frac{1^{2}}{2} - + 2}{\frac{1^{2}}{2} - + 2} :$$
(38)

Multiplying (36) by (38) and integrating over all oscillator energies allow sus to obtain the conditional barrier distribution

$$(j'') = d''_{osc} P (''_{osc} j'')_{B} (j''_{osc})$$
 (39)

where, due to the step functions in (36) and (38), the lower lim it of integration

$$"_{1} = E_{B}$$

$$(40)$$

$$= m ax \quad 1 \quad \frac{m}{2E_B}^2; \quad \frac{1}{2E_B} \quad 1$$
 (41)

in (39) is a function of " and : As we have already observed, at low temperature the integrand in (39) dies away exponentially as a function of " $_{osc}$ from the maximum value it takes on at the lower limit. By expanding to lowest order the non-exponential part of the integrand about the lower limit of integration and performing the resulting integral we not that for E_B 1 and for values of " < 2 E_B ; the function (j") is well approximated by the expression

$$(j'') = \begin{cases} \frac{1}{2 E_B} & 1 & \frac{1}{2 E_B} & 2 & 2^{2} & 1^{2} \\ \frac{1}{2 E_B} & 1 & \frac{1}{2 E_B} & 2 & 2^{2} & 1^{2} \\ \frac{1}{2 E_B} & \frac{1}{2 E_B} & \frac{1}{2 E_B} & 2^{2} & 2^{2} & 1^{2} \\ \frac{1}{4 E_B} & \frac{1}{2 E_B} & \frac{1}{2 E_B} & 2^{2} & 2^{2} & 2^{2} & 1^{2} \\ \frac{1}{4 E_B} & \frac{1}{2 E_B} & \frac{1}{2 E_B} & 2^{2$$

From the barrier distribution (42) we can then compute the probability

$$Q(") = d(j")$$
 (43)

that a particle that has entered the interaction region with energy "will pass out of it as the particle approaches the interface. Since the integrand in (43) only includes values of less than or equal to "; only that part of the distribution (42) on the second line of the expression is needed. Using this in (43) the resulting integral gives for "; 1 2E_B

$$Q(") = \frac{\frac{1}{4}; ^{2} (E_{B})^{1=4}}{P \frac{1}{4}} \frac{(E_{B})^{1=4}}{1} \frac{(E_{B})^{1=4}}{2E_{B}} \exp \left(E_{B}\right) \frac{1}{2E_{B}} \frac{(E_{B})^{2}}{2E_{B}} + \frac{(E_{B})^{2}}{2E_{B}} \exp \left(E_{B}\right) \frac{(E_{B})^{2}}{2E_{B}} + \frac{(E_{B})^{2}}{$$

where in the last line we have again used the asymptotic expansion of the incomplete gamma function for large arguments.

The last distribution needed to calculate the di usion constant using Eqs. (22) and (25) is the steady-state distribution u^{int} (") of untrapped particles inside the interaction region. Starting with the canonical distribution

$$r_{-3}$$
 (45)

of the combined particle-oscillator system inside an interaction region, we exclude that portion associated with trapped states by multiplying by an appropriate step function that incorporates the self-trapping condition of Eq. (4), i.e.,

r

W e now integrate over the oscillator energies to nd the associated particle distribution

$$f_{u}^{\text{int}}(") = \int_{0}^{Z_{1}} \int_{u}^{u} ("_{\text{osc}};") d"_{\text{osc}} = \int_{u}^{e} \frac{e_{B}}{e_{B}} e_{u}^{u} = \frac{e_{B}}{e_{B}} e_{u}^{u} = 2E_{B} > ">0$$

$$(47)$$

which is normalized to the fraction f_u^{int} of untrapped particles in the interaction region in thermal equilibrium. At very low temperatures E_B 1, the fraction of untrapped particles with energy "> 2E_B becomes negligible and we can approximate the normalized distribution _u (") of untrapped particles in the interaction region for all positive " by the form it takes for "< 2E_B; i.e.,

$$\lim_{u} (\mathbf{"}) = \frac{f_{u}^{\text{int}}(\mathbf{"})}{\int_{0}^{1} f_{u}^{\text{int}}(\mathbf{"}) d\mathbf{"}} - \frac{(3=4)}{\mathbf{"}^{2}E_{B}} = \frac{1=4}{e} = \frac{1=4}{e} = (48)$$

U sing Eqs. (24), (25), (44), and (48) the average escape rate can be written

$$= \frac{1}{2} \int_{0}^{Z_{1}} p \frac{1}{2^{"}} \int_{u}^{u} (") Q (") d" = \frac{(3=4)}{p \frac{3=4}{8} \int_{0}^{3=4}} e^{-u^{2} = 4E_{B}} d"$$
$$= \frac{E_{B}}{8 \int_{0}^{2-2}} (3=4) (E)^{3=4}:$$

U sing (22), the resulting di usion constant then takes the form

$$D = D_{L}^{0} (E_{B})^{3=4}$$
(49)

where

$$D_{L}^{0} = \frac{a^{2}}{2} \quad (3=4)^{L} \quad \frac{\overline{E_{B}}}{2^{2}} :$$
 (50)

As seen in Fig. 3, this functional form does an excellent job of describing the tem perature dependence of the di usion constant for injected charges at low tem peratures for a wide range of model parameters.

IV. DIFFUSION OF CARRIERS IN THERMAL EQUILIBRIUM

The previous sections focus on calculating the di usion constant for particles injected into an untrapped state in a therm alized chain of oscillators. An ensemble of noninteracting carriers in them all equilibrium with the oscillators in the chain will contain both itinerant particles, which will exchange energy with the oscillator system as they undergo di usion along the chain, as well as self-trapped particles, with energies satisfying (4) and which remain bound to the same oscillator forever. Since the di usion constant for untrapped particles is identically zero, the ensemble averaged m ean-square displacement of a collection of particles in them all equilibrium will be characterized by a di usion constant that can be written as the product

$$D = D_u f_u$$
(51)

of the di usion constant for untrapped particles, i.e., the di usion constant evaluated in the last two sections for high and low tem peratures, and the fraction

$$f_{u} = \int_{0}^{Z_{1}} f_{u} (") d"$$
(52)

of untrapped particles in the system. To calculate this quantity we note that in them al equilibrium the particle is equally likely to be in any cell in the system. Focusing on the sub-ensemble in which the particle is in a particular cell, the probability of a particle to be in the interacting region or in the noninteracting region is given by an appropriate integral

$$P_{int} = Z_0^{-1} \frac{dq}{dp} \frac{dp}{d} \frac{d}{d} \frac{d}{int} (q;p;;)$$
(53)

$$P_{non} = Z_0^{-1} \frac{dq}{dq} \frac{dp}{dp} \frac{d}{d} \frac{d}{d} \frac{d}{non} (q;p;;)$$
(54)

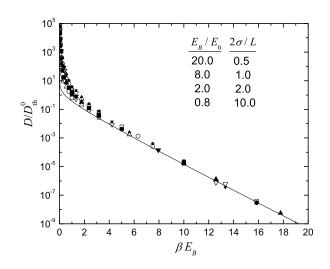


FIG.4: D i usion constant for an ensemble of particles in equilibrium with the oscillator chain at temperature T as a function of the inverse temperature E_B , scaled by the value D_{th}^0 derived in the text. D at points include representatives from all sixteen combinations of the two sets of parameters indicated in the gure. The solid line is the theoretical expression derived in the text for the behavior of the di usion constant at low temperatures.

over the Boltzm ann factors

int (q;p; ;) = exp
$$\frac{p^2}{2} + \frac{1}{2} + \frac{1}{2} + \frac{1}{2} + \frac{1}{2}$$
 (55)

non (q;p; ;) = exp
$$\frac{p^2}{2} + \frac{1}{2} + \frac{1}{2} + \frac{1}{2}^2$$
 (56)

associated with the Ham iltonian in each region, where

$$+ dq dp d d _{non} (q;p;;)$$
(58)

is a norm alization factor (or single cell partition function) that $m \text{ akes } P_{\text{int}} + P_{\text{non}} = 1$. Note that w ithin each region the integrand in (53) and (54) is independent of q, so that the resulting q-integration just gives a m ultiplicative factor proportional to the w idth of the corresponding region. A straightforward evaluation of the remaining integrals gives

$$P_{int} = \frac{2}{Le^{E_B} + 2}$$
 $P_{non} = \frac{Le^{E_B}}{Le^{E_B} + 2}$ (59)

As m ight be expected, at high tem peratures the fraction of particles in each region is simply proportional to the width of that region. At low tem peratures, by contrast, it becomes exponentially more likely to nd the particle in the interaction region than in the non-interacting region. In terms of these probabilities, the fraction of untrapped particles in the ensemble can then be written

$$f_u = P_{int} f_u^{int} + P_{non}$$
(60)

where f_u^{int} ; the fraction of those particles in the interaction region that are untrapped in equilibrium, may be obtained by integrating Eq.(47). The result is

$$f_{u}^{\text{int}} = \underbrace{\begin{array}{c} Z_{2 E_{B}} r \\ - r \\ 0 \end{array}}_{0} \exp \left(r \right) \exp E_{B} 1 \frac{r}{2E_{B}} \frac{2! Z_{1} r}{2E_{B}} \exp \left(r \right) dr \qquad (61)$$

$$= 1 \quad \text{erf}^{p} \frac{p}{2 E_{B}} + \frac{p}{(3=4)} \frac{(1=4; E_{B})}{\frac{p}{2}} \quad (E_{B})^{1=4} \exp(E_{B})$$
(62)

which has the following limiting behavior

$$f_{u}^{\text{int}} = \frac{1}{(3=4)} (E_{B})^{1=4} \exp((E_{B})) \text{ for } E_{B} = 1$$
 (63)

$$f_{u}^{int} = 1 \frac{16}{15} \frac{r}{2} (E_{B})^{3=2}$$
 for $E_{B} = 1$ (64)

at high and low tem peratures. C learly at high tem peratures the fraction of trapped particles is sm all, and the resulting di usion constant for an ensemble of particles in therm al equilibrium will follow the behavior given in Eq.(6), but with algebraic corrections. At low tem peratures, however, Eqs.(59), (60), and (63) show that an exponentially sm all fraction

$$f_u = \frac{1-2}{(3-4)} (E_B)^{1-4} \exp(E_B)$$
 (65)

of particles are in untrapped states. As a result, the di usion constant as given by Eq. (51) becom es exponentially suppressed, and will follow the form

$$D \quad D_{\text{th}}^{0} \frac{\exp\left(-E_{\text{B}}\right)}{E_{\text{B}}} \qquad E_{\text{B}} \quad 1$$
(66)

where

$$D_{\rm th}^{0} = \frac{a^2}{2} \frac{r}{\frac{E_{\rm B}}{2}} :$$
 (67)

In Fig. (4) we show num erical data for the di usion constant of an ensemble of carriers in equilibrium with an oscillator chain as a function of inverse tem perature, plotted on a logarithm ic scale to show the exponential suppression of the di usion constant as T ! 0. The solid curve is the low tem perature limiting form in Eq. (66).

V. CONCLUSION

In this paper we have introduced a simple classical version of the H olstein polaron, namely an otherwise free m obile particle that experiences a linear, local interaction with vibrational modes distributed throughout the medium in which it moves. Similar to what has been observed in quantum mechanical treatments of the problem we nd that there are two di erent types of state of the combined system : self-trapped and itinerant. Self-trapped states include particle-oscillator states at negative energy, as well as some states at positive energies less than the polaron binding energy E_B . As their name suggests, self-trapped states are immobile. Itinerant polaron states, by contrast, undergo motion that is macroscopically di usive. The di usion constant for such states varies as a power of the tem perature, with two di erent regimes similar to the adiabatic and non-adiabatic limits discussed in the polaron literature. At high tem peratures the di usion constant for untrapped particles varies with tem perature as (E_B) ⁵⁼² and the transport mechanism is similar to what one thinks of as band transport in a solid, with long excursions before a velocity reversing scattering from one of the oscillators in the system. At low tem peratures transport occurs via hopping of the carrier between di erent cells, with the particle spending a long time in a given cellbefore making a transition to a neighboring one. In this limit the di usion constant for untrapped particles varies varies as (E_B)

A n ensemble of particles in equilibrium with the chain exhibits a di usion constant that is exponentially activated at low temperatures, with an activation energy equal to the polaron binding energy E_B . The functional form, i.e., exponentially activated with an algebraic prefactor, is reminiscent of the one that has been derived using the small polaron hopping rate for a particle moving through a tight-binding band of states [7]. We anticipate that any mechanism (not included in the present model) that would allow for a slow equilibration or exchange of itinerant and self-trapped particle states would not a ect the functional dependence of the di usion constant with temperature as we have derived in this paper. The present model we believe is simple enough that many aspects of the statistical mechanics of the system in equilibrium can be derived exactly, a circum stance that will facilitate an analysis of transport properties. In a future paper we consider nonequilibrium aspects of this model in an attempt to study, from a microscopic point of view, various aspects of the nonequilibrium statistical mechanics associated with it.

Indeed, there has been continuing interest in the theoretical problem of deriving macroscopic transport laws (such as 0 hm 's law) from microscopic, H am iltonian dynamics [3, 4]. This problem is directly related to the H am iltonian description of friction and di usion, since any such model must describe the dissipation of the energy of a particle

m oving through a m edium with which it can exchange energy and m on entum, and m ust predict the tem perature and param eter dependence of transport coe cients, which will depend on the m odel considered and on its m icroscopic dynam ics. The m odel we have studied here is one of a class of m odels in which a particle, m oving through a d-dim ensional space, interacts locally with vibrational [1] (or rotational [14, 15]) degrees of freedom representing the m edium, with the total energy being conserved during the evolution of the non-linear coupled particle-environm ent system. We have investigated the emergence of m icroscopic chaos arising in the local dynam ics of the current m odel elsewhere [18]. For another such m odel [1], with an in nite number of degrees of freedom at each point in a d-dim ensional space, it was shown rigorously that, at nite total energy, and when a constant electric eld is applied, the particle reaches an asymptotic speed proportional to the applied eld. Positive tem perature states, which would have in nite energy, were not treated in [1]. Their rigorous analysis would be considerably m ore di cult. The m odel studied in the present paper is of the same type as that in [1], but the in nite-dim ensional and continuously distributed harm onic system s of the previous work have been replaced by isolated, periodically-placed oscillators. This, as we have seen, allow s the system to be studied num erically and to som e extent analytically at positive tem perature.

As we have suggested in the introduction, our system can also be thought of as a 1D inelastic Lorentz gas (or P inballM achine). Recall that in the usual periodic Lorentz gas, circular scatterers are placed periodically on a plane, with the particle m oving freely between them, and scattering elastically upon contact with the obstacles. For this system, which has been studied extensively, it has been proven that particle m otion in the absence of an external eld is di usive [16]. The Lorentz gas, however, cannot describe the dissipation of energy of the particle into its environm ent, since all collisions are elastic. To rem edy this situation, the use of a G aussian therm ostat, arti cially keeping the particle kinetic energy constant during the m otion, has been proposed [17] and proven to lead to 0 hm 's law [3]. Rather than using a therm ostat, we have chosen in the present study to im part internal degrees of freedom to the obstacles, and to treat explicitly the H am iltonian dynam ics of the coupled particle-obstacle system , in a spirit sim ilar to [1] and the m ore com plicated two-dim ensionalm odels of [14, 15]. This, as we have shown, leads to a rich, but straightforwardly characterized tem perature and m odel param eter dependence of the di usion constant of the interacting system .

- [1] L.Bruneau and S.DeBievre, Commun.Math.Phys. 229, 511 (2002);
- [2] F. Castella, L. Erdos, F. From m let, and P.A. Markowich, J. Stat. Phys. 100, 543 (2000); A D. Caldeira and A J. Leggett, Annals of Phys. 149, 374 (1983); G W. Ford, J.T. Lew is, and R F. O'Connell, J. Stat. Phys. 53, 439 (1988); Phys. Rev. A 37, 4419 (1988).
- [3] N J.Chemov, G L.Eyink, JL.Lebow itz, and Ya.G.Sinai, Derivation of 0 hm 's law in a determ inistic mechanical model, Phys.Rev.Lett. 70, 2209 (1993).
- [4] See, e.g., M icroscopic Chaos and Transport in M any Particle Systems, edited by R.K lages, H. van Beijem, P.G aspard, and J.R. D orfm an, Physica D 187, 1-396 (2004).
- [5] JM. Zim an, Electrons and Phonons (Oxford University Press, New York, 1960).
- [6] R P Feynm an, Phys. Rev. 97, 660 (1955).
- [7] T. Holstein, Ann. Phys. (N.Y.) 8, 343 (1959); D. Em in, Advances in Physics 22, 57 (1973); ibid. 24, 305 (1975).
- [8] V M. Kenkre and T S. Rahman, Phys. Lett. A 50A, 170 (1974); A C. Scott, Phys. Rep. 217, 1 (1992); A S. Davydov, Phys. Status Solidi 30, 357 (1969); A. C. Scott, P. S. Lom dahl, and J. C. Eilbeck, Chem. Phys. Lett. 113, 29 (1985); M. I. Molina and G. P. Tsironis, Physica D 65, 267 (1993); D. Hennig and B. Esser, Z. Phys. B 88, 231 (1992); V. M. Kenkre and D K. Cam pbell, Phys. Rev. B 34, 4959 (1986); D W. Brown, B.J.West, and K. Lindenberg, Phys. Rev. A 33, 4110 (1986); D W. Brown, K. Lindenberg, and B.J.West, Phys. Rev. B 35, 6169 (1987); M I. Salkola, A R. Bishop, V. M. Kenkre, and S. Raghavan, Phys. Rev. B 52, 3824 (1995). V. M. Kenkre, S. Raghavan, A R. Bishop, and M. I. Salkola, Phys. Rev. B 53, 5407 (1996).
- [9] L.B. Schein and A.R. McGhie, Phys. Rev. B 20, 1631 (1979); L.B. Schein, Philos. Mag. B 65, 795 (1992); L.B. Schein, D. Glatz, and J.C. Scott, Phys. Rev. Lett. 65, 472 (1990).
- [10] V M .Kenkre and L.G iuggioli, Chem .Phys. 296, 135 (2004), and references therein.
- [11] O ther approaches aim ed at understanding purely classical versions of the polaron problem, and which utilize H am iltonians for interacting oscillators (with no itinerant particle, as studied here) reveal curious features in the dynam ics. See.e.g., V M. Kenkre, P.G rigolini, and D.D unlap, \Excim ers in M olecular Crystals", in D avydov's Soliton Revisited, P.L.Christiansen and A.C.Scott, eds., p. 457 (Plenum 1990); V M.Kenkre and X.Fan, Z.Phys.B 70, 233 (1988).
- [12] This Ham iltonian can be obtained from a more general one in which the particle and oscillator masses are explicitly included by an appropriate scale transform ation, see, e.g., Ref. [18].
- [13] The mean-square displacement of many trajectories were collected into bins of appropriately increasing width to produce the evenly spaced data on the log-log plots of Fig. 2a or linear plots of Fig. 2b).
- [14] H. Larralde, F. Leyvraz, and C. Mejia-Monasterio, J. Stat. Phys. 113 (2003), 197; Phys. Rev. Lett. 86, 5417 (2001).
- [15] JP.Eckm ann and L.S.Young, Nonequilibrium energy pro les for a class of 1-D models, mp arc 05-103, preprint 2005.
- [16] L.A.Bunim ovich and Ya.G.Sinai, Commun.Math.Phys. 78, 247 (1980); 78, 479 (1981).

[17] B.M oran and W.Hoover, J.Stat.Phys.48, 709 (1987).[18] S.De Bievre, P.E. Parris, and A.A. Silvius, Physica D, in press.