E lectron Transport in Double Quantum Dot governed by Nuclear M agnetic Field

Oleg N. Jouravlev and Yuli V. Nazarov

K avli Institute of N anoScience, D elft U niversity of Technology, Lorentzweg 1, 2628 C J D elft, T he N etherlands

W e investigate theoretically electron transfer in a doble dot in a situation where it is governed by nuclear magnetic eld: This has been recently achieved in experiment [1]. We show how to partially compensate the nuclear magnetic eld to restore Spin Blockade.

PACS num bers: 85.35 Be,71.70 Jp,73.23.-b

M uch m odern research is devoted to practical realization of quantum manipulation and computation (QMC). Although QMC can be performed with convenient magnetic resonance techniques [2], this necessary involves m acroscopically many identical spins. The challenge is to do QMC with individual spin states, e.g. those of localized electrons. Remarkable experim ental progress has been recently achieved in preparation, manipulation and m easurem ent of individual spin quantum states in quantum dots. An important issue to resolve in this case is the spin m easurem ent: to do this, one has to convert spin into charge and/or electric current [3, 4]. Such conversion has been realized in a single quantum dot [5, 6]. Other experiments were focused on the transport through two coupled quantum dots [7, 8]. A lthough such double dot is a more complicated system with many additional processes in uencing spin and charge transfer, the advantage is an immediate access to spin-charge conversion. In a double dot, two electron spins can be entangled in the course of quantum manipulation forming either symmetric spin singlet or antisymmetric triplet states. This strognly a ects electron transport giving rise to Spin B lockade of electron tunneling [9]. The quantum dots are commonly fabricated in GaAs-based sem iconductor heterostructures. The speci cs of G aAs is a strong hyper-

ne interaction between electron and nuclear spins [10]. Therefore, the spin of an electron localized in a a quantum dot can be strongly a ected by the e ective spin magnetic eld B^N arising from random con guration of m any nuclear spins situated in the dot. This eld helps the transitions between the components of spin doublet [11] as well as between singlet and triplet states [12]. It has been experim entally proved that the nuclear eld not only lifts Spin Blockade in a double dot but gives rise to tim e-dependent spin-driven oscillations of the current [13]. Similare ects have been also observed in Quantum Hall constriction [14]. The origin of the oscillations is the modulation of the current by nuclear eld and feedback of electron spin on nuclear spins that results in their nutations [15]. Since the nuclear eld is random and hardly controllable, its in uence on the electron spin signi cantly complicates QMC. This has motivated intensive research aim ed to measure and to predict the e ect of the nuclei on spins in quantum dots [1, 7, 8].

The study presented here has been stimulated by very

recent experiment in this direction [1]. The advantage achieved in this experiment is the better control of electron levels in the dots and, most importantly, the possibility to control and tune the tunnel coupling between dots in a wide range. Most interesting results were obtained near the boundary of C oulomb diam ond where the states that di er by number of electrons in the dot are aligned in energy. The authors of [1] were able to dem onstrate the order-of-value change of the current by anom alously small external magnetic eld B_{ext} ' 5m T that matches the nuclear eld. By tuning the tunnel coupling, they observe this e ect in several di erent regimes.

W e provide an adequate theoretical fram ework for this experim ental situation. W e derive and solve density m atrix equation valid in the regim es of interest. W e concentrate on the fact that nuclear eld random ly changes at time scale bigger than that of electron dynam ics but sm aller than the m easurem ent time and therefore provides "frozen disorder" for electron spins. W e achieve agreem ent with experim ent in rather ne details. Very im ortant result of our analysis is that for any given con-

guration of nuclearm agnetic eld there is always a value of external magnetic eld at which there is no current | stopping point. This encourages us to speculate that the fast current m easurem ent in this setup can be used to m easure and, via external feedback, partly compensate the nuclearm agnetic eld. The setup would be stabilized in the stopping point where Spin B lockade is resored and QMC is possibly enabled.

The charge con guration of the double dot is given by the number of electrons in the left and right dot (N $_{\rm L}$,N $_{\rm R}$). The gate and bias voltages are tuned in the experim ent to provide the following transport cycle: (1;1) ! (0;2) ! R (0;1) ! L (1;1). Two last processes are incoherent tunnel transitions with electron transfer from the left and to the right lead, the tunneling rates being L and R respectively. The rst transition may be coherent and is due to tunnel coupling t between electron states in di erent dots. If spin is taken into account, there are four possible quantum states in (1;1) con guration: a singlet S(1,1) and there components of the triplet $T_i(1,1)$. As to (0;2) con guration, only a singlet state $S_{\alpha}(0,2)$ participates in the transport: The triplet states of (0;2) are much higher in energy owing to strong exchange interaction between two electrons in the same

dot. The essence of Spin B lockade is the spin selection rule for (1;1)! (0;2). Provided spin is conserved, there is no m atrix element connecting any triplet state T (1,1) and S_g (0,2). Therefore the transition does not take place, the system gets stuck in one of the triplet states and the current is blocked.

The part of the H am iltonian for (1;1) and (0;2) congurations that conserves spin is presented in the tripletsinglet states basis $(T_{ir}S \text{ and } S_{a})$ as

$$\hat{H}_{0} = E \quad \beta ihS j + \int_{i}^{x} J_{i}ihT_{i}j + (E +)\beta_{g}ihS_{g}j + i$$

$$i + t(\beta ihS_{g}j + \beta_{g}ihS j)(1)$$

Here is the detunning of (1;1) and (0;2) states linear in the gate and bias voltages. The experiments were concentated at the edge of the Coulomb blockade diam ond where j j eV;E_c. The tunnel coupling between the dotsmixes two singlets at ' tbut does not alter triplet states. (Fig. 1)

The leakage current in spin blockade regime can only arise from the spin-dependent interactions that mix singlet and triplet states. Theoretically, such interactions can be caused by m any m echanism s [16]. Experim enally, the most relevant one appears to be hyper ne interaction with nuclear spins. Since there are many nuclear spins interacting with an electron state in each dot, their net e ect can be presented in terms of classical variables: e ective elds $B_{L:R}^{N}$ (we measure elds in energy units) In the absence of net nuclear polarization, these elds are random depending on a concrete con guration of nuclear spins [11]. Owing to central lim it theorem, the distribution of both elds is Gaussian with Β² $B_{N}^{2} = E_{n}^{2} = N_{e} , E_{n}$ 0:135m eV for GaAs being the energy splitting induced by fully polarized nuclei, Ne being the e ective number of nuclei in the dot, N_e ' 10⁵ ⁶ for typical dots. It is important for our approach that nuclear elds change at time scale of nuclear spin relaxation (' 1 s), that is much bigger than any time scale associated with electron transport. This is why they can be regarded as stationary random elds. The electron spins inside the dots feel therefore e ective stationary elds described by

$$\hat{H}_{spin} = B_{L}^{N} \qquad S + B_{R}^{N} \qquad S + B_{ext}(S_{L}^{z} + S_{R}^{z}) \qquad (2)$$

 $S_{L,R}$ being the operators of the electron spin in each dot and the external magnetic eld is k z.W e rewrite this in triplet-singlet representation as

$$\hat{H}_{spin} = (B_{ext} + B_s^z)^X s_z^i \mathcal{J}_i ih \mathcal{I}_i j + B_a^z \mathcal{J}_i ih \mathcal{I}_0 j + \frac{B_a^x}{p - 2} \mathcal{J}_0 ih \mathcal{I}_1 j + \frac{B_a^x}{p - 2} \mathcal{J}_a^j \mathcal{J}_i ih \mathcal{I}_1 j + h \varepsilon: (3)$$

where $B_{a;s} = (B_{L}^{N} B_{R}^{N})=2$ and $s_{z}^{i} = 1;0;1$ is the projection of the spin of T_{i} state on z-axis. We see

The energy levels of the resulting H am iltonian $\hat{H}_{st} =$ $\hat{H}_0 + \hat{H}_{spin}$ are determ ined now not only by the tunneling t and m isalignm ent of the levels but also by the elds, the corresponding energy scales can be com parable. The m ixing of the singlet and triplet in the eigenstates of the Hamiltonian can be signi cant as well. A lready from analisys of this simple H am iltonian we can conclude that the current is absent if either $B_s \ k \ B_a$ or B_s ? B_a , since here B_s consists of the external and sum of nuclear magnetic elds. To see this explicitly from (3), let us choose z-axis in the direction of B_s . If $B_s \ k \ B_a$, two triplet states $\int T_1$ i are not mixed with the singlet. If B_s ? B_a , it is one state J_0 i that is not m ixed. In both cases the system stucks in one of the non-mixed triplet states resulting in no current. In portantly, the stopping point $(B_s; B_a) = 0$ can be achieved at any con guration of nuclear elds by adjusting Bext.

To evaluate the current in general situation, we proceed with formulation of a suitable density matrix approach rst elaborated for double quantum dot in [17]. Current for the trasport cycle given is proportional to the probability to md a system in the state S_{g} , $I = e_{R-S_{g}S_{g}}$. A librough the transport involves 7 states, the probabilities of (1;0) doublets are readily expressed via other probabilities. So the density matrix to work with is spanned by ve singlet-triplet states discussed. U sing the equations of motion, we derive the equations for the stationary density matrix (d^=dt = 0). Five diagonal equations read

$$\frac{1}{4} \underset{\text{R } \text{S}_{g}\text{S}_{g}}{\text{Im}_{i}j\hat{H}_{st};}^{1}\text{T}_{i}i = 0$$

$$\frac{1}{4} \underset{\text{R } \text{S}_{g}\text{S}_{g}}{\text{Im}_{s}} \underset{\text{Im}_{s}}{\text{Im}_{s}} \hat{H}_{st};^{1}\text{T}_{i}i = 0$$

$$\underset{\text{R } \text{S}_{g}\text{S}_{g}}{\text{S}_{g}} + \underset{\text{Im}_{s}\text{S}_{s}}{\text{Im}_{s}} \hat{H}_{st};^{1}\text{T}_{s}i = 0 \qquad (4)$$

where, m otivated by experim ent, we also include inelastic transitions between S and S_q with the rate in , in \notin 0 if

< 0. The commutator terms include non-diagonal elements of density matrix, so we also need 20 non-diagonal equations,

$$\frac{1}{2}(j + i)_{jk} \quad ihj \hat{j} \hat{k}_{st}; \hat{j} = 0:$$
 (5)

Here $j;k = T_i;S;S_g$ number the ve states basis, $j \in k$. The "rates" j are zero for triplet states and are $R(i_n)$ for S_g (S). To close the set of equations we use the normalization condition for density matrix, $jj + S_gS_g$ (l + R = L) = 1; $j = T_i;S$.

The solution gives the current for a given realization of nuclear elds. Normally, one expects self-averaging over di erent realizations at time scale of a single measurement. Since nuclear relaxation times are large, this point deserves som e discussion. In fact, raw data aquisition tim e in experim ent [1] was 0:1 s per point, which is probably less than the relaxation tim e. However, the raw data are noisy (see Fig. 4) due to both instrum ental noise and random changes of nuclear elds. An accurate m easurem ent requires, say, 50 data points, this takes tim e much bigger than the relaxation tim e. This leads us to two conclusions: (i) sm ooth part of experimental data corresponds to the current averaged over realizations, (ii) a realistic (factor of 30) in provement of the m easurem ent speed and accuracy will allow to measure current for a given realization. So that, to com pare our theory with experimental results, we average the current obtained from the solution of equation set (4), (5) over G aussian distribution of elds.

B oth solving and averaging can be easily done num erically. To present the physics behind, we give analytical results in two limiting cases. The st, natural limit corresponds to small nuclear eds, $B_N = \max(t; B_{ext})$. In this case, the system is preferentially in one of the triplet states whose energies are 0; B_s . It is convenient in this case to choose spin quantization axis along B_s and work with parallel and perpendicular components of B_a, $B_a^{k;2}$ with respect to this axis. The current reads

$$_{R} = I = \frac{t^{2}}{(B_{a}^{k})^{2}} + \frac{F(B_{s})}{(B_{a}^{2})^{2}};$$

F(B_{s}) = $t^{2} + B_{s}^{2}(2 + (B_{s}^{2} + {}^{2})=t^{2});$ (6)

where the set term is due to transitions from \mathcal{J}_{i} i and the second due to transitions from \mathcal{J}_{1} i. As expected, the current stops if either $B_{a}^{k} = 0$ or $B_{a}^{?} = 0$. The average current in this lim it

$$I=e_{R} = \begin{array}{c} B_{N}^{2} = 15t^{2} & B ! & 0 \\ B_{N}^{2} t^{2} = 3B^{4} & B ! & 1 \end{array}$$
(7)

W e plot the results in this lim it for average curent as well as for two arbitraty realizations of the eld (Fig. 2). The stopping points at B_{ext} ' B_N are visible for realizations, while no features in average current are seen in this range

The alemative limit of big elds is achived provided $B_{ext}; B_{\rm N}$ max(t;t²=). In this case, the system sticks in one of the four states (1,1) with energies (B_L B_R). The current is determined by decay from these states and reads

$$I=e = {}_{R} \frac{t^{2} (n_{L} n_{R})^{2}}{8 ({}^{2} + B_{e}^{2})}$$
(8)

where $n_{L;R}$ are unit vectors in the direction of $B_{L;R}$. At $B_{ext} = 0$ I=e ' $_{R} t^{2}$ = B_{N}^{2} and it drops signi cantly at B_{ext} ' max(B_{N} ;).

Eq. 8 seem ingly contradicts to our general statem ent giving non-zero current at B_s ? B_a . A ne point is that Eq. 8 is not valid in close vicinity stopping point where

two of the four states are degenerate. One has to take into account that this degeneracy is lifted by coupling to S_g . As a result, the current develops a narrow Lorenzian-shaped dip in the vicinity of the stopping point,

$$I=I_{0} = \frac{(B=B_{w})^{2}}{1+(B=B_{w})^{2}};$$

B = B_{ext} B_{ext}⁽⁰⁾; B_w ' $\frac{t^{2}}{2}$

Since the dip is narrow (see Fig. 3), it is washed away upon averaging.

The average current

$$I = e_{R} = \begin{array}{c} t^{2}B_{N}^{2} = 6B^{2}(2 + B^{2}) & ;B & B_{N} \\ t^{2} = 12^{2} & B_{N} & B_{ext} \\ const t^{2} = B_{N}^{2} & ;B & B_{N} \end{array}$$
(9)

We encounter a similar situation under conditions where the four states are emptied by inelastic tunneling, in $_{\rm R}$ (t=)² while their splitting is determined by magnetic eld, $B_{\rm N}$ $_{\rm ST}$. It is experimentally conmed that this always takes place at su ciently big negative . The current is again an inverse of the sum of inverse partial rates and reads

$$I = e = in (n_L n_R)^2$$
 (10)

The average current as a function of ${\rm B}_{\rm ext}$ becomes

$$hIi=e = in S (B_{ext}=B_N); \qquad (11)$$

where

S (x)
$$4=x^2$$
 $6=x^4 + \frac{p}{2} \text{ er} (x=2) (6=x^5)$
 $2=x^3) \exp(x^2=2)$ $3 \text{ er}^2 (x=2) \exp(x^2)=x^6$ (12)

In is interesting to note a special form of this function: The graph of S gives a peak with at top, $S^{(0)}(0) = 0$. This function provides an excellent t to experim ental data (Fig. 4), those are impossible to t with m ore conventional peak functions. Such at peaks are thus speci c for the m odel in use and provide strong support of its experim ental validity.

In conclusion, we have presented the theoretical fram ework for the electron transport via a double quantum dot in uenced and governed by nuclear magnetic eld. Our approach is based on density matrix equations and we achieve good agreement with experiment [1] assuming averaging over realizations of nuclear elds. An important feature which is yet to be observed in the course of faster and more accurate measurement is the presence of stopping points for any given realization of nuclear elds.

If one interprets the e ect of nuclear magnetic elds in terms of spin coherence time, the results of [1] are discouraging if not forbidding for QMC in GaAs quantum dot systems. The coherence time estimated is just

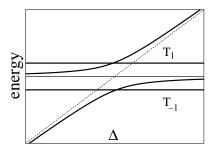


FIG.1: Energies of the states with two electrons. The tunnel coupling between the dots mixes singlet states $S;S_g$ and does not in uence triplet states (split by magnetic eld).

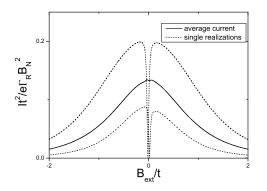


FIG. 2: A verage current (solid) and that for two random realizations of nuclear magnetic eld in the lim it of validity of (6) (t=B_N = 50; =t = 1). Note stopping points at B_{ext} ' B_N seen for the realizations.

too short, ' 10 7 s. We speculate that the presence of stopping points can remedy the situation. Faster current m easurem ent would allow to characterize and, with the aid of external feedback, partially compensate the nuclear elds by stabilizing the system in the stopping point.

W e are grateful to the authors of Ref.[1] for drawing our attention to the topic, many usefull discussions and communicating their results prior to publication. W e acknow ledge the nancial support by FOM.

- F.Koppens et al., Science, July 21 2005 (10.1126/science.1113719).
- [2] L.M.K.Vandersypen and I.L.Chuang Rev M od Phys. 76,1037 (2004).
- [3] D. D. Awshalom, D. Loss, and N. Samarth, eds., Sem iconductor Spintronics and Quantum Computation (Springer-Verlag, Berlin, 2002).
- [4] S.A.W olfet al. Science 294, 1488 (2001).
- [5] T. Fujisawa et al., Nature, 419, 278, (2002)

[6] R.Hanson et al, PhysRevLett. 91, 196802 (2003).

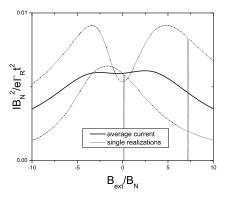


FIG.3: A verage current and that for two relaizations in the lim it of vadility of (8) (t= $B_N = 0.2$; =t = 50). Note narrow dips of the current at stopping points.

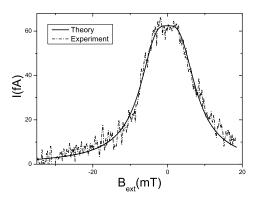


FIG .4: Fit of experim ental data [1] with " at peak" relation (11) gives $B_{\rm N}~=~1.22$ m T , $_{\rm in}~=~0.63$ M H z

- [7] K.Ono et al., Science 297, 1313 (2002).
- [8] A.C. Johnson et al., Nature, 435, 925-928, (2005).
- [9] C. Joachim, J. K. G im zew ski, A. Aviram, Nature 408, 541 (2000).
- [10] D.Paget, Phys.Rev.B 25, 4444 (1982).
- [11] S. I. Erlingsson and Y. V. Nazarov, Phys. Rev. B 66, 155327 (2002).
- [12] S.I.Erlingsson, Yu.V.Nazarov, and V.I.Falko, Phys. Rev.B 64, 195306 (2001)
- [13] K.Ono, S.Tarucha, PhysRevLett. 92, 256803 (2004)
- [14] K. Hashim oto, K M uraki, N. Kum ada, T. Saku, Y. Hirayama, Phys Rev Lett. 94, 146601 (2005).
- [15] Sigurdur I. Erlingsson, O leg N. Jouravlev and Yuli V. Nazarov, cond-m at/0309069, to be published in PRB.
- [16] A.V.Khaetskii and Y.V.Nazarov, Phys. Rev. B 61, 12639–12642 (2000)
- [17] T.H.Stoofand Yu.V.Nazarov, Phys. Rev. B 53, 1050-1053 (1996)