Voltage recti cation in two dim ensional Josephson junction arrays

Veronica I.M arconi

Institut de physique, Universite de Neuchâtel, CH-2000 Neuchâtel, Switzerland.

A bstract

W e study numerically the directed motion of vortices (antivortices) under an applied ac bias in two-dimensional Josephson junction arrays (JJA) with an asymmetrically modulated periodic vortex pinning potential. We nd that the ratchet e ect in large 2D JJA can be obtained using the RSJ model for the overdam ped vortex dynamics. The recti cation e ect shows a strong dependence on vortex density as well as an inversion of the vortex ow direction with the ac amplitude, for a wide range of high magnetic eld around f = 1=2 (f being the vortex density).O ur results are in good agreement with very recent experiments by D E.Shalom and H.Pastoriza Phys. Rev.Lett. 94, 177001, (2005)].

Keywords: Josephson junction arrays, ratchet e ect, periodic pinning PACS: 74.25.Qt

1. IN TRODUCTION

The study of ratchet e ects in superconductors has attracted great interest in recent years due to the possibility of controlling vortex motion [1]. However, only very recently nano-micro engineering has allowed to successfully fabricate di erent types of asym metric pinning potentials for the motion of ux quanta.Voltage rectication was spectacularly observed in Nb lms with a triangular dots array of pinning potential [2] and in Al lms with square arrays of hole pinning sites [3].

R atchet e ect has also been analyzed theoretically and experim entally in Josephson Junctions arrays (JJA), both in the classical and quantum regime, particularly for the cases of 1D parallel JJA, SQUID's or circular arrays [4]. Less attention has been paid how ever to larger two dim ensionalJJA, where collective e ects are expected to play an important role. Indeed, this collective behavior was very recently observed in experiments with large square JJA [5]. In this case, improved elithography techniques were used to modulate the gap between the superconducting islands and thus an asymmetric and periodic saw tooth potential for the vortex-antivortex motion was generated. Voltage rectication was then clearly observed under an applied ac current (rocking ratchet), and analyzed as a function of the vortex density. In this paper we show that them ain experimental results reported in [5] can be successfully reproduced and analyzed in detail by numerical simulations of the overdam ped R SJ model for a large 2D JJA with asymmetrically modulated critical currents.

Preprint submitted to Elsevier Science

14 April 2024

2. M ODEL

W e study the dynam icsofasym m etrically m odulated 2D JJA using the resistively shunted junction (R SJ) m odel for the SN S (superconductor-norm alsuperconductor) junctions in square two dim ensional arrays [6]. The current owing in the junction between two superconducting islands is the sum of the Josephson supercurrent and the norm al current (see details of the m odel in [7]):

$$I(n) = I_0 \sin(n) + \frac{0}{2 \ CR_N} \frac{\theta(n)}{\theta t} + (n;t) (1)$$

where I_0 is the critical current of the junction between the sites n and n + in a square lattice $[n = (n_x; n_y), = \hat{x}; \hat{y}], R_N$ is the normal state resistance and (n) = (n +) (n) A (n) =(n) A (n) is the gauge invariant phase di erence with A $(n) = \frac{2}{0} \frac{R_{(n+)}a}{na} A$ dl being 0 the ux quantum. The Langevin noise term m odels the contact with a thermal bath at

temperature T and satis es h (n;t) \circ (n⁰;t⁰)i = $\frac{2kT}{R_N}$; \circ n;n° (t t⁰).

 $\overline{\mathbb{R}_{N}}$; $\overline{\mathbb{R}_{N}}$; $\overline{\mathbb{R}_{N}}$ the underlying periodic pinning potential is introduced by modulating the critical currents I_0 , and therefore the Josephson coupling energy between islands $E_J = {}_0 I_0 = 2$. Experim entally, the ratchet potential is generated by modulating the gap between the superconducting islands, d, as a saw tooth with a given period, p [5]. For SNS junctions, the coupling energy decrease exponentially with d:E $_{\rm J}$ $exp[d=_N], N$ being the coherence length in the norm alm etal. In our model we make a sim pli cation in order to m odulate the energy couplings through the critical currents. W e consider a saw tooth m odulation of I_0 where $I_0 = f(n_x)$ which increases linearly from $I_{0_{m\ in}}$ to $I_{0_{m\ ax}}$ with each period p.

An external magnetic eld H perpendicular to the sample is applied, such that A (n) = 2 f, where f = H a² = $_0$ is the vortex density and a is the array lattice spacing. In addition, we apply an external ac driving, I = I_{ac} sin (2 !t) in the y direction. We take periodic boundary conditions in both directions.

The dynamical equations for the superconducting phases are obtained after considering conservation of the current in each node (see details in [7]). The resulting set of Langevin equations are solved using a second-order Runge-K utta algorithm with time step t = 0:1 $_{\rm J}$ ($_{\rm J}$ = 2 cR $_{\rm N}$ I $_0$ = $_0$) and time integration ranges 2:10⁶ $_{\rm J}$ 1:10⁷ $_{\rm J}$ after the transient. Under ac external currents applied perpendicularly to the saw tooth m odulation, the current-voltages characteristics are calculated as well as the vortex structure. The norm alization used is the follow ing: currents by I $_0$, voltages by R $_{\rm N}$ I $_0$, tem perature by I $_0$ $_0$ =2 k $_{\rm B}$ and frequencies by ($_{\rm J}$) ¹.

W e study the vortex recti cation on ratchet-like square (L L) JJA, with period p = 8 and linear m odulated critical currents between $I_{0_m in} = 0.5I_0$ and $I_{0_m ax} = 1.5I_0$. A wide range of magnetic eld was explored, from the one corresponding to only one vortex in the system (f = 1=L²) to very high vortex densities. W e use system sizes from L = 32 to L = 128.

3. RESULTS

It is well known that the velocity of an overdam ped particle under an applied ac force can be recti ed by introducing a periodic potential with broken re ection symmetry.We can thus ask whether this e ect, known as rocking ratchet, can be still observed for the motion of interacting vortices in a m odulated 2D JJA. Since vortex velocity is proportional to voltage, this kind of ratchet effect would be observable as a voltage rectication. In Fig.1 we show clear evidence of the latter effect, i.e a net directional vortex m otion under the applied ac-drive of zero m ean. W e see that m ean dc voltage, hV_{dc}i, as a function of I_{ac} presents a maximum for an optimal value of I_{ac} and decreases slowly with increasing I_{ac}. This is the qualitative behavior expected for the one particle rocking ratchet. To study the role of the vortex interactions in Fig.1 (a) examples for di erent vortex densities are presented, f = 1=8; 1=16; 1=32. A decrease in the maximum rectication is seen while the vortex density increases as well as a shift to higher optimal ac amplitude. An important feature is worthy of being mentioned here (see in-

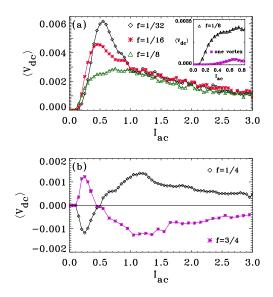


Fig.1. Recti ed vortex motion: (a) I_{ac} V characteristics for low vortex densities. Inset: C om parison with one single vortex. (b) I_{ac} V characteristics for higher vortex densities. Simulations perform ed in 32 32 system size, at T = 0.05 and $! = 10^{-4}$.

set in Fig.1 (a)): the voltage recti cation is highly negligible when only one single vortex is present in the system, corresponding to a vortex density $f = 1 = (32 \quad 32)$ in this case. A more intriguing feature appears when the vortex density is further increased. Examples are shown in Fig.1 (b). For instance, an inversion of the vortex ow direction is observed. These observations provide evidence for the relevant role of vortex interactions. A lso notice the expected re ection symmetry around f = 1=2due to the sym m etries with the magnetic eld of the H am iltonian representing JJA [8]. From f = 0to f = 1=2 the dissipation arises from the motion of \positive" vortices. The opposite occurs for f between f = 1=2 to f = 1 where a ux of negative vortices (antivortices) gives a voltage response of opposite sign. In addition to reproducing the experim ents of R ef. [5], we have observed that the instantaneous vortex lattice dynam ics behind this phenomenon is very complex [9] compared with the vortex motion observed in Ref.[2].

It is important to accurately determ ine the range of parameters where vortex motion rectication is observable. In agreement with experiment,

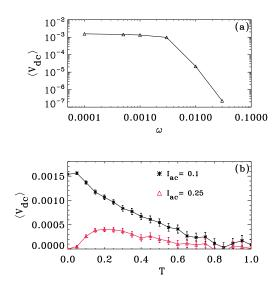


Fig.2. Recti ed dc voltage response dependences: (a) O n frequency, !, for f = 1=8 and $I_{a\,c}$ = 0:25. (b) O n tem perature, T, for $I_{a\,c}$ = 0:1 and $I_{a\,c}$ = 0:25, both examples at ! = 10 4 .

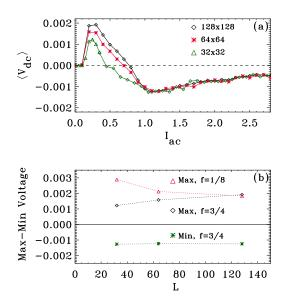


Fig.3.Size analysis: (a) Current-voltage characteristics for a high vortex density (f = 3=4) and di erent system sizes L = 32;64;128. (b) M axim um and m inim um optim um m ean voltages vs system size for f = 3=4 and f = 1=8.

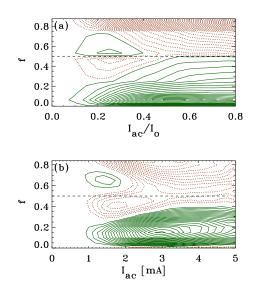


Fig. 4. Recti ed voltage vs f and ac drive am plitude. Red dotted lines represent hV i_{dc} < 0 and green solid lines, hV i_{dc} > 0. (a) Simulations at T = 0:05 and ! = 10⁴ in 32 32 arrays with p=8. (b) Experiments from [5] at T = 3.8K and 2 ! = 1kH z.

we obtain alm ost zero voltage recti cation for all ac am plitudes if the frequencies are larger that $0.001(_{\rm J})^{-1}$ due to the fast changes in potential slope not allow ing vortices to have time to explore the asymmetric underlying potential during a cycle. A plateau of saturation is obtained for very low frequencies (see Fig. 2(a) where an example is shown for f = 1=8 and I_{ac} = 0.25). Most of the results shown here were also obtained at zero tem perature as expected for rocking ratchets. It is also useful to explore the range of tem peratures where recti cation occurs. An analysis is shown in Fig.2(b) for two values of the ac am plitude which are representative of the behavior of alm ost all the vortex densities studied (see also F ig.1): $I_{ac} = 0:1$ and $I_{ac} = 0.2$.

In Fig. 3 (a) we show that our main results at high vortex density (f = 3=4) are independent of system size. The key features, such as vortex rectication and current reversale ects do not depend strongly on system sizes. An analysis for the maximum and minimum values of the recti cation vs L is shown in Fig. 3 (b) for two vortex densities, f =1=8 and f = 3=4 (for more detailed explanation on the dynam ics at interm ediate ac am plitudes see [9]).

Finally, in Fig. 4, contour plots show the occurrence of voltage recti cation in the I_{ac} f plane. The plot was generated from hV i_{dc} vs I_{ac} curves obtained for di erent magnetic elds as those shown in Fig. 1 and Fig. 3 (b). A qualitatively good agreement with experiments [5] is obtained. A more detailed inspection shows some di erences comparing both numerical-experimental data. The denser and softer experimental contours are obtained by continuously changing the magnetic eld while the simulations were performed for a discrete number of vortex densities.

In conclusion, we nd rocking ratchet e ects in asymmetric modulated 2D JJA using the RSJ model for overdam ped vortex dynamics. A strong dependence on vortex density as well as an inversion of the vortex ow is found, in good agreement with experiments.

We acknowledge useful discussions with D. Dom nguez, P. Martinoli, D.E. Shalom (also for experimental data shown), H.Pastoriza and A.B. Kolton. This work was supported by the Swiss National Foundation.

References

- [1] I.D erendeyiet al, Nature 400, 337 (1999).
- [2] J.E.Villegas et al., Science 302, 1188 (2003).
- [3] J. Van de Vondel et al, Phys. Rev. Lett. 94, 057003 (2005).
- [4] I.Zapata et al. Phys. Rev. Lett. 77, 2292 (1996); F Falo et al. Europhys. Lett. 45, 700 (1999); E.Tr as et al., Phys. Rev. E 61, 2257 (2000); M ajer et al., Phys. Rev. Lett. 90, 056802 (2003).
- [5] D. E. Shalom and H. Pastoriza, Phys. Rev. Lett. 94, 177001 (2005).
- [6] J. S. Chung et al, PhysRevB 40, 6570 (1989); D.
 Dom nguez, Phys. Rev. Lett. 72, 3096 (1994); V.I.
 M arconi et al, Phys. Rev. Lett. 82, 4922 (1999); ibid.
 87,0170004 (2001).
- [7] V.I.M arconiet al, Phys.Rev.B.63, 174509 (2001).
- [8] M. Tinkham et al, Phys. Rev. B. 51, 6551 (1995).
- [9] V.I.M arconi [to be published].