R am ping ferm ions in optical lattices across a Feshbach resonance

Helmut G. Katzgraber, Aniello Esposito, and Matthias Troyer Theoretische Physik, ETH Zurich, CH-8093 Zurich, Switzerland

(D ated: D ecem ber 13, 2021)

We study the properties of ultracold Ferm i gases in a three-dimensional optical lattice when crossing a Feshbach resonance. By using a zero-temperature form alism, we show that three-body processes are enhanced in a lattice system in comparison to the continuum case. This poses one possible explanation for the short molecule lifetimes found when decreasing the magnetic eld across a Feshbach resonance. E ects of nite temperatures on the molecule form ation rates are also discussed by computing the fraction of double-occupied sites. Our results show that current experiments are performed at temperatures considerably higher than expected: lower temperatures are required for ferm ionic system s to be used to simulate quantum H am iltonians. In addition, by relating the double occupancy of the lattice to the temperature, we provide a means for them on etry in ferm ionic lattice system s, previously not accessible experimentally. The e ects of ramping a lled low est band across a Feshbach resonance when increasing the magnetic eld are also discussed: ferm ions are lifted into higher bands due to entanglem ent of B loch states, in good agreem ent with recent experiments.

PACS num bers: 03.75.Ss, 05.30 Fk, 71.10.Ca

I. IN TRODUCTION

U ltracold atom s loaded into optical lattices are nearly ideal experim ental realizations of nonrelativistic quantum lattice m odels [1]. Experiments on bosonic atom s in optical lattices have dem onstrated the transition from super uid to M ott insulator states [2], and probed m om entum distribution and excitation spectra in strongly interacting bosonic system s [3, 4]. C om parisons to quantum M onte C arlo [5, 6, 7, 8, 9] and density m atrix renorm alization group calculations [10] exhibit good quantitative agreem ent and con m the quantitative applicability of simple quantum lattice m odels to describe atom ic gases in optical lattices. B osons in optical lattices thus provide an interesting test bed for theoreticalm odels, such as the recently introduced ring-exchange m odel [11].

In contrast to bosonic system s, the physics of strongly interacting ferm ions in two- and three-dimensional lattices is not yet fully understood. Indeed, accurate numerical simulations on interacting ferm ionic systems in two- and three-dimensional lattice models are nondeterministic polynom ial hard [12], and no general numerical or analytical solution exists. Experiments on ultracold ferm ionic gases in optical lattices could thus be very useful in elucidating the properties of the ferm ionic H ubbard model [13, 14] and to probe exotic quantum phases, such as d-wave resonating valence bond phases [15].

P rogress in cooling techniques for ferm ionic atom s has recently allowed the rst experim ents on cold ferm ionic gases in optical lattices to be performed by T. Esslinger and coworkers [16, 17, 18]. In a rst experiment they loaded a weakly interacting cold Ferm i gas into an optical lattice and observed the momentum distribution function. R amping this Ferm i gas across a Feshbach resonance by increasing the magnetic eld has been seen to lift a fraction of the atom s into higher bands. In a second experiment, the atom s were ram ped across the Feshbach resonance by decreasing the magnetic eld, which leads to the form ation of m olecules [19].

In this paper we present analytical and num erical calculations on ferm ions in three-dimensional optical lattices to quantitatively explain the experiments of K ohl et al. [16] when ramping up the eld. We start in Sec. II with a calculation of the two-and three particle densities in optical lattices to compare loss rates in the continuum to lattices. Next we consider the eld. We start in peratures in Sec. III and relate the double occupancy in the lattice to the temperature of the system, thus providing a means for therm on etry [20] in ferm ionic experiments. O ur results show that at experimentally accessible tem – peratures, the double occupancy of lattice sites is substantially reduced compared to the ground state; this has important consequences for the quantitative explanation of the experiments of Ref. [16], discussed in Sec. IV.

II. TW O-AND THREE-PARTICLE DENSITIES

W e start by solving the Schrodinger equation for noninteracting ferm ions in an optical lattice, in order to com pute the two-and three-particle densities.

A. Schrodinger equation

Superim posing two counterpropagating running-wave laser beams of wavelength = 2 = k (k is the wave vector) in all three spatial directions yields a static potential U (r) with periodicity a = =2:

$$U(\mathbf{r}) = \int_{i=1}^{X^{3}} U \sin^{2} (\mathbf{k}_{i} \mathbf{x}_{i}); \qquad (1)$$

where $r = (x_1; x_2; x_3)$. We consider a cubic system with N 3 sites, and a linear extent L = aN . In or-

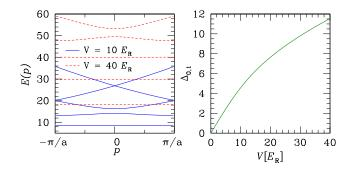


FIG.1: (Color online) Left: Five lowest bands in the rst Brillouin zone plotted as a function of the wave vector p = (p;0;0) for V = 10 (solid lines) and 40 (dashed lines). R ight: Band gap $_{0;1}$ between the lowest and rst excited bands as a function of the potential V in units of E_R .

der to describe ferm ions in an optical lattice, the timeindependent Schrodinger equation

$$\frac{2}{2m}r^{2} + U(r) \quad (r) = E(r); \quad (2)$$

has to be solved for each spin state. Here m represents the atom ic mass. Using a product ansatz $(r) = {}_{1}(x_{1}) {}_{2}(x_{2}) {}_{3}(x_{3})$ with $E = E_{1} + E_{2} + E_{3}$, each com - ponent can be solved via B loch states

$$u_{n_{i},p_{i}}(\mathbf{x}_{i}) = e^{ip_{i}\mathbf{x}_{i}}u_{n_{i},p_{i}}(\mathbf{x}_{i})$$
 (3)

with periodic functions

$$u_{n_{i},p_{i}}(x_{i} + a) = u_{n_{i},p_{i}}(x_{i})$$
 (4)

and corresponding energy eigenvalues E_{n_i,p_i} . Here $n_i 2$ N is the band index and $p_i 2 R$ the quasimomentum. In order to describe nite lattices, we impose periodic boundary conditions $[i_{n_i,p_i}(x_i) = i_{n_i,p_i}(x_i + L)]$ to the solution, yielding a discrete set of N allowed quasi-=a + 2 =L :::; =a 2 =L in m om enta $p_i =$ =a; the rst Brillouin zone (rst BZ) given by the interval (=a;=a). A full three-dimensional B loch state n_{rp} is thus parametrized by two vectors $n = (n_1; n_2; n_3)$ and $p = (p_1; p_2; p_3)$, as well as its energy $E_{n,p} =$ E_{n_1,p_1} + E_{n_2,p_2} + E_{n_3,p_3} , where each band carries N 3 allowed states for each spin state. Figure 1, left panel, shows the velowest bands for $V = U = E_R = 10$ and 40, where $E_R = -k^2 k^2 = 2m$. The right panel of Fig. 1 shows the band gap 0;1 between the ground state and rst excited state as a function of the potential V . Inserting Eq. (3) into Eq. (2), we obtain

$$\frac{1}{k^{2}} = \frac{\theta^{2}}{\theta x^{2}} = 2ip\frac{\theta}{\theta x} + p^{2} + V \sin^{2}(kx) u_{n,p}(x)$$
(5)
= $n_{p}u_{n,p}(x)$:

In Eq.(5) we have expressed the potential U in units of the recoil energy $E_R = -k^2 k^2 = 2m$, i.e., $V = U = E_R$ and

 $n_{\mathcal{P}} = E_{n,\mathcal{P}} = E_R$. We solve Eq. (5) with a Fourier ansatz for periodic functions

$$u_{n,p}(x) = \lim_{\substack{c! \ 1 \\ c! \ 1}} \overline{u}_{n,p;j} e^{ijx^2 = a};$$
(6)

$$\overline{u}_{n,p;j} = \frac{1}{a} \int_{a=2}^{Z} e^{ijx^2 = a} u_{n,p}(x) dx:$$
(7)

Note that in Eqs. (6) and (7) we introduce a cuto c. If we consider only the lowest ve bands $n_{,p}$, n = 1;:::5, convergence beyond machine precision is attained already for c = 6.

B. Two-and three-particle densities

Experim entally, m olecule form ation rates [16] have not been as high as expected. This can be attributed either to temperature uctuations or to three-body processes ham pering the molecule form ation. Naively one would expect that increasing the potential depth V would suppress three-body processes disrupting molecule form ation. In order to test this, we compute the three particle density and show that at moderate potential depths V, in a range relevant for experim ents, it is actually larger than without an optical lattice.

To calculate the probability of having three ferm ions in a small volume, we start with a lled lowest band $n = n_0$ (0;0;0), i.e., each site carries two particles with opposite spin states. The ground state j₀i is then given by

$$\begin{array}{c} Y \\ j_{0}i & \mathbf{b}_{n_{0},p}^{Y}, \mathbf{b}_{n_{0},p}^{Y}, \mathbf{b}_{n_{0},p}^{Y}, \# \mathcal{D}i \end{array}$$
(8)

where $\mathbf{b}_{n,p;s}^{y}$ ($\mathbf{b}_{n,p;s}$) creates (annihilates) a particle in a Bloch state $\mathbf{j}_{n,p}$ i with spin s 2 f";#g. The product over p is carried out over the allowed states in the rst Brillouin zone. The corresponding eld operators de ned in term s of Bloch states are given by

$$\begin{array}{ccc}
 X \\
 b_{s}(\mathbf{r}) & & _{n,p}(\mathbf{r})\mathbf{b}_{n,p,s}; \\
 \overset{n,p}{X} \\
 b_{s}^{y}(\mathbf{r}) & & _{n,p}(\mathbf{r})\mathbf{b}_{n,p,s}^{y}; \\
 & & & \\ & & & \\ & & & \\ & & & n,p \end{array}$$
(9)

where the sum m ation is carried out over all band indices n 2 N_0^3 and allowed p in the rst Brillouin zone. The three-particle density $_3$ in a small volume at a given lattice site is then given by

$${}_{3}(\mathbf{r};\mathbf{r}^{0}) \quad h_{0}j^{b}{}_{*}^{y}(\mathbf{r})^{b}{}_{*}^{y}(\mathbf{r}^{0})^{b}{}_{*}(\mathbf{r}^{0})^{b}{}_{*}(\mathbf{r})^{b}{}_{*}(\mathbf{r})^{b}{}_{*}(\mathbf{r})^{j}$$
(10)

where we have one up and one down spin at position r, and one up spin at position r^0 . The operators $b_{x}^{y}(r)$

[^bs (r)] create (annihilate) a particle with spin state s 2 f";#g at a space point r. These can be inserted into

$${}_{3}(\mathbf{r};\mathbf{r}^{0}) = \sum_{p_{1},p_{2},p_{3}}^{X} j_{n_{0},p_{1}}(\mathbf{r}) j_{n_{0},p_{2}}(\mathbf{r}) j_{n_{0},p_{3}}(\mathbf{r}) j_{n_{0},p_{3}$$

Flipping the signs of the spins at r and r^0 in Eq. (10) does not a ect the expression in Eq. (11).

The two-particle density $_2$ for two atoms in the same spin state is given by

$$_{2}$$
 (r;r⁰) h $_{0}j^{b}$, (r⁰) $_{*}^{b}$, (r) $_{*}^{b}$, (r) $_{*}^{b}$, (r⁰) $_{j}$ $_{0}i$; (12)

and can be evaluated in a sim ilar way as Eq. (10):

$${}_{2}(\mathbf{r};\mathbf{r}^{0}) = \int_{p_{1},p_{2}}^{A} j_{n_{0},p_{1}}(\mathbf{r}^{0}) j_{j_{n_{0},p_{2}}}(\mathbf{r}) j \qquad (13)$$

$$n_{0,p_{1}}$$
 (r⁰) $n_{0,p_{1}}$ (r) $n_{0,p_{2}}$ (r) $n_{0,p_{2}}$ (r⁰) :

F inally, we compute the probability $_2$ of nding two ferm ions in opposite spin states at positions r and r⁰

$$_{2}(\mathbf{r};\mathbf{r}^{0}) = h_{0}jb_{\#}^{y}(\mathbf{r}^{0})b_{\#}^{y}(\mathbf{r})b_{\#}(\mathbf{r})b_{\#}(\mathbf{r}^{0})j_{0}i$$
 (14)

which can also be expressed as

$${}_{2}(\mathbf{r};\mathbf{r}^{0}) = \int_{p_{1},p_{2}}^{\Lambda} j_{n_{0},p_{1}}(\mathbf{r}^{0}) j_{j_{n_{0}},p_{2}}(\mathbf{r}) j : (15)$$

Because of the short-range nature of the three-body interactions, we are most interested in the lim it jr $r^0 j! 0$. Since both $_2$ and $_3$ vanish in that lim it due to the Pauli principle, we calculate their average over a sm all volum e $_{\rm R}$ (a=2 R a=32) around the origin

$$= (V) \frac{1}{j_{R}j_{R}}^{Z} (0;r^{0})dr^{0}:$$
 (16)

In Fig. 2 we show data for the averaged two- and three-particle densities according to Eq. (16) as a function of the potential depth V. The data show a marked peak that exceeds unity for moderate potential depths. This leads to three-particle processes that in turn lead to molecular loss in the ferm ion gas. For large potential depths both densities are exponentially suppressed. This is in contrast to a con guration with only two ferm ions having di erent spins, as can be seen by divergence of $\frac{1}{2}$ in Fig. 2.

C. Partially lled lowest bands at zero tem perature

So far we have not taken into account the Gaussianshaped intensity pro le of the lasers generating the optical lattice which yields a superim posed harm onic con nement [21]. The inhom ogeneity of the trapping potential Eq. (10). A fiter a straightforward derivation one obtains for the three-particle density

$$_{n_{0},p_{1}}(\mathbf{r}) = _{n_{0},p_{1}}(\mathbf{r}^{0}) \mathbf{j}_{n_{0},p_{2}}(\mathbf{r}) \mathbf{j}_{n_{0},p_{3}}(\mathbf{r}^{0}) = _{n_{0},p_{3}}(\mathbf{r}) : (11)$$

n

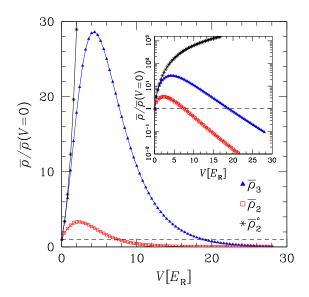


FIG.2: (Color online) A veraged three-particle density $-_{3}$ (V) and average two-particle density $-_{2}$ (V) via Eq. (16) as a function of the optical potential depth V calculated on cubes of linear extent R = a=32 in lattices with N = 65. The graphs are normalized in such a way that $-_{3}$ (V = 0) = 1 (free ferm ion gas). The dashed horizontal line m arks where the densities cross unity. A s shown in the inset, for a completely led low – est band and V & 6, the probability of nding two particles per site in the same spin state is exponentially suppressed, whereas the probability of nding two ferm ions in di erent spin states, $-_{2}$ (V), diverges.

in uences the spatial density distribution of the particles in the lattice. The e ects of the trapping potential are offen considered in a \local density" approximation, where the local properties in the trap are approximated by results obtained from a hom ogeneous system with the same local density.

The partially lled ground state in terms of Bloch states is given by

where is the region of the rst Brillouin zone inside the Ferm i surface. We can again compute the three-particle density now restricted to momenta inside and obtain

$$X_{3}(\mathbf{r};\mathbf{r}^{0}) = \begin{pmatrix} X \\ p_{1};p_{2};p_{3} \end{pmatrix} (p_{2}) (p_{3}) j_{n_{0};p_{1}}(\mathbf{r})^{2} j_{n_{0};p_{2}}(\mathbf{r})^{2} j_{n_{0};p_{3}}(\mathbf{r})^{2} \\ p_{1};p_{2};p_{3} \end{pmatrix} (p_{1}) (p_{2}) (p_{3}) j_{n_{0};p_{1}}(\mathbf{r})^{2} j_{n_{0};p_{2}}(\mathbf{r})^{2} j_{n_{0};p_{3}}(\mathbf{r})^{2} j_{n_{0};p_{3}}(\mathbf{r})$$

$$(p_{1}) (p_{2}) (p_{3}) j_{n_{0};p_{1}}(\mathbf{r})^{2} j_{n_{0};p_{2}}(\mathbf{r})^{2} j_{n_{0};p_{3}}(\mathbf{r})^{2} j_{n_{0};p_{3}}(\mathbf{r})$$

$$(p_{1}) (p_{2}) (p_{3}) j_{n_{0};p_{1}}(\mathbf{r})^{2} j_{n_{0};p_{2}}(\mathbf{r})^{2} j_{n_{0};p_{3}}(\mathbf{r})^{2} j_{n_{0};p_{3}}(\mathbf{r})$$

$$(p_{2}) (p_{3}) j_{n_{0};p_{1}}(\mathbf{r})^{2} j_{n_{0};p_{2}}(\mathbf{r})^{2} j_{n_{0};p_{3}}(\mathbf{r})^{2} j_{n_{0};p_{3}}(\mathbf{r})$$

$$(p_{2}) (p_{3}) j_{n_{0};p_{1}}(\mathbf{r})^{2} j_{n_{0};p_{2}}(\mathbf{r})^{2} j_{n_{0};p_{3}}(\mathbf{r})^{2} j_{n_{0};p_{3}}(\mathbf{r})$$

$$(p_{3}) (p_{3}) j_{n_{0};p_{1}}(\mathbf{r})^{2} j_{n_{0};p_{2}}(\mathbf{r})^{2} j_{n_{0};p_{3}}(\mathbf{r})^{2} j_{n_{0};p_{3}}(\mathbf{r})$$

$$(p_{3}) (p_{3}) (p_{3$$

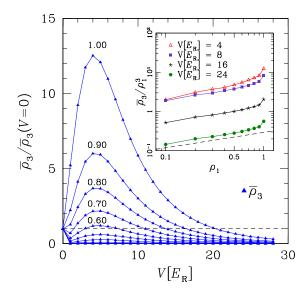


FIG.3: (Color online) A veraged three-particle density $-_{3}$ (V) via Eq. (16) as a function of the optical potential depth V for R = a=2. The graphs are normalized in such a way that $\overline{}_{3}(V = 0) = 1$ (free ferm ion gas). The data are for a partially led lowest band in the ground state. The threeparticle density decreases monotonically when the lling factor $_{1} = N_{0} = (2N^{3})$ is decreased (data for $_{1} = 0:1, 0:2, 0:3,$...1:0). This shows that three-particle processes are suppressed when moving away from the band-insulating regime. The inset shows a log-log plot of the averaged three-particle density divided by ${}_{1}^{3}$, ${}_{3}^{-}$ (V) = ${}_{1}^{3}$, as a function of the lling factor 1 for di erent values of the dimensionless potential depth V . For all V , $\overline{}_3$ (V)= $\frac{3}{1}$ decays according to a power law in $_1$. The dashed line in the inset is a guide to the eye proportional to $1^{0:391}$. The data shown are for a = 1 and N = 65.

where the characteristic function is

(p)
$$\begin{array}{c} 1; p 2 ;\\ 0 \text{ otherw ise:} \end{array}$$
 (19)

In Fig.3 the averaged three-particle density for a partially led lowest band is plotted as a function of the potential strength V for several lling fractions $_1 = N_0 = (2N^3)$, where $_1 = 1$ for a completely led lowest band. For all values of V, the three-particle density decreases with a power-law behavior in $_1$ (inset of Fig.3), thus showing that in parabolic traps three-body processes can be suppressed in partially led lowest bands due to the reduced lling of the lattice.

III. THERMOMETRY AND EFFECTSOF FINITE TEMPERATURES

In order to obtain a realistic estim ate of the molecule formation rate, as well as the lifting of fermions into higher bands (cf. Sec. IV) the e ects of nite temperatures must be taken into account. We start from a tightbinding-like H am iltonian for the fermions,

$$H = t X_{\text{hiji}} (c_{i}, c_{j}^{v} + c_{x};) + \frac{K}{2} x_{j}^{2} n_{j}; ; (20)$$

where the optical lattice potential is quadratic ($r^2 = x^2 + y^2 + z^2$) in units of =2 and n_{j} ; = c_{j}^y , c_{j} ; is the number operator.

U sing experim entally relevant param eters [16] for the trap frequencies, $!_x = 2$ 211 H z, $!_y = 2$ 257 H z, $!_z = 2$ 257 H z, which corresponds to a potential depth of V [E_R] = 15:64, we obtain t=E_R = 0:00652 [22], K_z=E_R = 0:00411, and K_x=E_R = K_y=E_R = 0:00609. We nd that a system of size 100³ is large enough to ensure that the particle density is zero at the edges. For a given temperature in units of the Ferm i energy E_F, we tune the chem ical potential such that for T = 0, as well as for a given T > 0, we obtain 40000 particles in the trap [16].

The fraction d_2 of double-occupied sites is given by

$$d_{2} = \frac{P_{j} m_{j;"} n_{j;\#} i}{p_{j;"} i} = \frac{P_{j} m_{j;"} i m_{j;\#} i}{p_{j} m_{j;"} i}$$
(21)

Here $n_{\,j;}$ is the num ber operator for particles with spin . The second equality in Eq.(21) follows from the fact that the particles are noninteracting. Using $_{\,j} = \, lm_{\,j;}$ if or the expectation value of the num ber operator we obtain

$$d_2 = \frac{p \quad j \quad j}{j \quad j}$$
(22)

D ata for d_2 as a function of tem perature T are shown in F ig. 4 for the experim ental param eters used in R ef. [16]. Empirically we determ ine for several sets of experim ental param eters that in the band-insulating regime for low tem peratures and V & 5

$$d_2 = a + bexp(T);$$
 (23)

where the tem perature is measured in units of the Ferm i energy E_F . Note that for larger V we obtain a = 0 and b = 1 in Eq. (23), i.e., $d_2 = \exp(-T)$. This can be seen

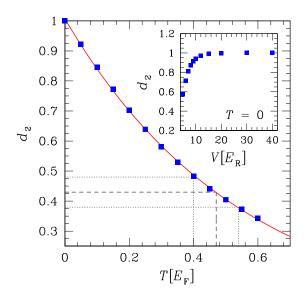


FIG. 4: (Color online) Fraction of double-occupied sites in an optical lattice of size 100^3 with 40000 particles for the experim ental parameters presented in Ref. [16]. The tem – perature is measured in units of the Ferm i energy E_F. The fraction of double-occupied sites decays exponentially with increasing temperature. In the experiments of K ohlet al. [16] $d_2 = 0.43$ 0.05 (dashed dotted lines). This means that the experiment is done at $T=E_F$ 0.47 0.07, which is considerably hotter than expected. The inset shows the fraction of double-occupied sites as a function of the potential depth at T = 0.

in the inset to Fig. 4: for deep lattices, i.e., V ! 1, we obtain d_2 (T = 0) ! 1 (data for 40000 particles and the experim ental param eters used above). For the experim ental param eters of K ohlet al, we nd = 1:818 (a = 0, b = 1) for $0 = T = E_F$ 0:65. Because the double occupancy depends only on the Ferm i distribution and the density of states (which in turn depends on the space dim ension), we expect the functional form to be independent of the trap param eters and only to depend on the space dimension of the lattice (which a ects the density of states). Thus the molecule form ation rate can be used in experiments to determine the temperature of the system, som ething which previously has not been accessible experim entally. These, as well as sim ilar results obtained experim entally by Stoferle et al. [18] show that current experiments with fermions in optical lattices are done at tem peratures considerably higher than in the continuum (Fig. 4).

IV. RAMPING ACROSS A FESHBACH RESONANCE

A magnetic eld tuned near a Feshbach resonance [23] can be used to vary the two-body s-wave scattering length a_0 between two particles in di erent spin states over a broad range which at low tem peratures becomes the only relevant quantity to describe interactions. Experimentally [16] the s-wave interaction is varied on a short time scale compared to the tunneling time between two adjacent potential wells. Thus, the system in the band insulator regime can be regarded as an array of decoupled harm onic potential wells. Therefore, in the presence of a magnetic eld, a cell of the optical lattice with a completely led lowest band is well described by a twobody problem in a harm onic potential with zero-range interaction, a problem that has been studied theoretically in di erent approximation schemes [24, 25, 26, 27].

The scenario considered by Kohlet al. [16] is to start with a completely led lowest band at a certain externalmagnetic eld B_i below the Feshbach resonance. By crossing the resonance with a given velocity (in the experim ent the ram ping velocity is determ ined by maxim izing the molecule form ation rate as a function of the ram ping velocity) and ending at a nalm agnetic eld B f, the large variation of the scattering length a_0 causes an interaction-induced transition between B loch bands, i.e., a fraction of ferm ions is transferred to higher bands. W e can understand this problem theoretically by restricting it at rst to two particles situated at r_1 and r_2 , and choosing B_i and B_f such that $a_0 (B_i) = a_0 (B_f) = 0$. The general solution to this two-body problem [24] is a wave function (r;R) expressed in center-of-m ass $R_{p} =$ 2. $(r_1 + r_2) = 2$ and relative coordinates $r = (r_1)$ $r_2) =$ For a vanishing scattering length a_0 , the initial and nal wave function $_{i=f}(r; R)$ can be expressed as

$$_{i=f}(r; R) = n_{i=f}(R) n_{i=f}(r);$$
 (24)

where $_{\rm n}$ (R) is the harm onic oscillator eigenstate with quantum number n 2 N 3 and

$$h_{n}(\mathbf{r}) = \int_{-\pi}^{h} L_{n}^{1=2}(\mathbf{0}) e^{\mathbf{r}^{2}=2} L_{n}^{1=2} \mathbf{r}^{2}$$
(25)

is the harm onic oscillator s-wave function with quantum number n given in terms of generalized Laguerre polynomials $L_n^{1=2}$ (r) [28]. The relative part of the wave function [cf. Eq. (24)], i.e., the oscillator s-wave function, is then shifted upward by one quantum number when crossing the Feshbach resonance:

$$n_i! n_f = n_i + 1;$$
 (26)

whereas the quantum number of the center-ofm ass contribution n remains unchanged.

In the following we brie y outline our calculations before elaborating on the details. We start by expressing the B loch bands $n_{,p}$ around a potential minimum R by a product of two localized W annier states W $n_{,R}$ (r), i.e.,

$$W_{n;R}$$
 (r) $\frac{1}{N^{3=2}} \bigvee_{p}^{X} e^{ip R}_{n;p}$ (r); (27)

where the sum m ation is perform ed over the N 3 m om enta p in the rst B rillouin zone. W hile the B loch states are

extended over the lattice, the W annier functions peak at a given lattice site with weight in neighboring sites being exponentially suppressed. The rate of exponential decay of W annier functions in one dimension for a given energy band is related to the energy gap between that particular band and any other band [29]. A lthough in one space dimension the energy bands can always be well separated by increasing the optical potential depth V, the situation in three dimensions is more complicated due to entangled energy bands. If there is level crossing it is not possible to construct localized wave functions from Bloch states from one of these bands alone [30]. In this case localization of the corresponding W annier functions is still possible because the potential V (r) allows for the wave functions to separate, i.e., $W_{n;R}(\mathbf{r}) = W_{n_1;R_1}(\mathbf{x}_1)W_{n_2;R_2}(\mathbf{x}_2)W_{n_3;R_3}(\mathbf{x}_3)$, where the single factors $w_{n_i,R_i}(x_i)$ can always be localized. Note that the calculations using W annier functions are done with a cuto in the Fourier expansion of c = 6. Convergence tests show that our results are approximately independent of the lattice size for N 65, and we perform the following calculations for N = 65.

In a next step, the W annier functions are approxim ated with harm onic oscillator eigenstates and are split into center of m ass and relative parts. Each relative part of an element in this approximation is shifted upward by a quantum number, i.e., $_n(r)$! $_{n+1}(r)$. The nal shifted two-particle wave function after passing the Feshbach resonance is then transformed back to absolute coordinates where wave functions in di erent B loch bands then m ix. Applying this procedure to all sites in the lattice yields the nalexcited state of all 2N ³ particles.

In second quantization, we rst express the B loch states in W annier functions by m eans of a unitary transform ation [inverse of Eq. (27)]:

$$E_{n,p;s}^{Y} = \frac{1}{N^{3=2}} \sum_{R}^{X} e^{ip R} i b_{n;R;s}^{Y} ::$$
(28)

The operators $k_{n,p;s}^{y}$ and $w_{n,R;s}^{y}$ in Eq. (28) create a particle with spin s in a Bloch state $_{n,p}$ (r) or W annier state W $_{n,R}$ (r), respectively, where R denotes a site in the lattice. W e next expand the W annier states in harm onic oscillator wave functions, up to order o. Thus the particle number operator for a Bloch state $_{n,p}$ (r) with spin s given by

$$E_{n,p;s}^{Y} E_{n,p;s} = \frac{1}{N^{3}} \sum_{R,p;n}^{X} e^{ip (R - R^{0})} w_{n,R;s}^{Y} w_{n;R;s}$$
(29)

can be approximated as

$$\mathbf{\underline{b}}_{n,p}^{y}, \mathbf{\underline{b}}_{n,p,s}^{y}, \mathbf{\underline{b}}_{n,p,s}^{y}, \mathbf{\underline{b}}_{n,s}^{y}, \mathbf{\underline{b}}$$

where $\mathbf{b}_{n,R}^{Y}$; $\mathbf{b}_{n,R,s}$ creates (annihilates) a particle with spin s in the harmonic oscillator state n (r R). Here $C_{n,k} = h_k \mathbf{j}_{n,0}\mathbf{i}$ is the projection of the W annier state $W_{n,0}$ onto k and $u \ 2 \ f(\ 2;0;0)$; (0; 2;0); (0;0; 2)g, provided that for the sum m ations in Eq. (30) only u are considered for which the components of u + n are nonnegative. Note that, because of the s-wave nature of the ground state, only harmonic oscillator wave functions with an even total order appear in this expansion.

To rst order in the expansion in harmonic oscillator wave functions, only terms containing $c_{n,n}c_{n,n}$ are considered whereas in second order terms containing $c_{n,n}c_{n,n+u}$ are added. In order to measure the quasim omentum distribution, one starts with the initial many-particle wave function

$$j_{i} = \frac{1}{100} \frac{1}{n_{0};R}; \frac{1}{100} \frac{1}{n_{0};R}; \frac{1}{10} \frac{1}{100} \frac{1}{10$$

with $n_0 = (0;0;0)$, where the single $\mathbf{b}_{n_0,R}^{Y}$; $\mathbf{b}_{n_0,R,\#}^{Y}$ can be expanded in rst or second order (in harm onic oscillator functions) in analogy to the terms of the sum in Eq. (30). For a rst-and second-order expansion in harm onic oscillator states, the transform ation to relative and center-of-m ass m otion coordinates can be expressed in a form that transform s back to norm al coordinates after the increm ent of the s-wave functions. Starting from a ground state we obtain

j_fi
$$p_{o,R}^{y}$$
j)i; (32)

where $\mathbf{p}_{o;R}^{y}$ depends only on the site R and the expansion order o 2 f1;2g. The low est-order result is

$$\mathbf{P}_{1;R}^{y} = \frac{1}{\mathbf{p}_{\overline{3}}} c_{n_{0};n_{0}}^{2} \frac{1}{2} \mathbf{h}_{n_{0};R}^{y}; \mathbf{h}_{(0;0;2);R}^{y}; \mathbf{k}^{y}$$
(33)

$$\frac{1}{\mathbf{p}_{\overline{2}}} \mathbf{h}_{(0;0;1);R}^{y}; \mathbf{h}_{(0;0;1);R}^{y}; \mathbf{k}^{y} + \frac{1}{2} \mathbf{h}_{(0;0;2);R}^{y}; \mathbf{h}_{n_{0};R}^{y}; \mathbf{k}^{y}; \mathbf{k}^{y};$$

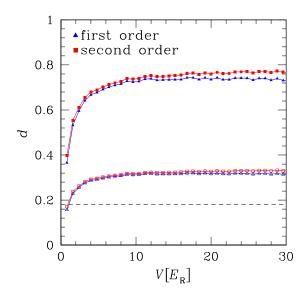


FIG. 5: (Color online) Upper set of curves: Fraction of ferm ions transferred to higher bands for a rst- (o = 1) and second-order (o = 2) expansion Eq. (35)] plotted as a function of the optical potential depth V in units of E_R . For both o 2 f1;2g, the fraction calculated in this work is nonvanishing, thus proving an interaction-induced transition between lowest bands, in qualitative agreement with results of K ohl et al. [16] (dashed line). The lower set of curves takes into account that, at nite temperatures, not all sites are double occupied. Using the parameters from K ohl et al. we expect T 0:47E_F. The sm all discrepancy with the experimental data can be explained due to the parabolic trapping potential (see Sec. IIC).

and the more complex higher-order expression $\not{P}_{2,R}^{y}$ is om itted for the sake of brevity. Note that the quantum numbers of the creation and annihilation operators for harm onic oscillator states (a^(y)) for each term always add to an even number because of the s-wave nature of the local wave functions.

The transform ed multiparticle wave function Eq. (32) can now be used for the quasim om entum measurement

$$\Phi(0;n;p) = \frac{1}{2}h_{f}j p_{n;p}^{y}; p_{n;p}; + p_{n;p}^{y}; p_{n;p}; p_$$

where the particle number operator $b_{n,p,s}^{y}$, $b_{n,p,s}$ from Eq. (30) is also considered in order o. For a rst- and second-order expansion in terms of harm onic oscillator eigenstates, the calculation of the quasimom entum distribution is carried out analytically and the corresponding fraction of particles transferred to higher bands is de ned as

$$d = \frac{\stackrel{\text{P}}{\underset{\text{P}}{\text{P}} \stackrel{\text{P}}{\underset{\text{P}}{\text{P}} 21^{\text{st}_{\text{BZ}}}} \stackrel{\text{N}}{\underset{\text{P}}{\text{N}} (o;n;p)} (35)$$

where the sum m ation over the index n is carried out over N $_0^3$.

In Fig. 5 the fraction of particles transferred to higher bands from Eq. (35) is plotted as a function of the opticalpotential depth V for a calculation in rst-(o = 1)and second-order (o = 2) expansion. Our results show that already for V $[E_R]$ 15 the data have converged to the lim it of a deep lattice. Over the whole range of the potential depth and for both orders, the fraction is nonvanishing, thus proving an interaction-induced transition between lowest bands in qualitative agreement with the results of K ohlet al. [16]. Note that while the relative part of the harm onic oscillator wave functions is lifted to the st band, this is not the case for the particles in the lattice. In the lim it of deep lattices we nd that [see Eq. (33)] only 75% of the particles are lifted: 50% into the rst band and 25% into the second band, while the rest remain in the ground state. Finally, in Fig. 6 the quasimomentum distribution $\mathbb{N}^{p}(o;n;p)$ from Eq. (34) with o = 2 is plotted in an extended zone scheme before (left panel) and after (center panel) ram ping across the Feshbach resonance in comparison to the experim ental results of K ohlet al. [16] after crossing the resonance (right panel). The num erical data are for zero tem perature and illustrate how higher bands are populated when crossing the resonance. In Fig. 7 we show the quasim omentum distribution in an extended zone scheme plot at $T = E_F = 0.47$ before (left panel) and after (right panel) crossing the resonance. The data after crossing the resonance have been computed by taking into account that at $T = E_F = 0.47$ (the tem perature used in the experiments ofK ohlet al. [16]) only 43% of the sites are double occupied in the rst Brillouin zone. In addition, higher-order zones are populated due to therm al uctuations. The theoretical and experim ental data agree well. Note that K ohlet al. used a trap with direction-dependent frequencies, which is why the quasim om entum distribution does not possess fourfold symmetry.

V. CONCLUSIONS

Fem ionic system s in optical lattices show rich physical phenom ena, and the physics of strongly interacting m odels is far from being understood. Before cold ferm ionic gases in optical lattices can be used as quantum simulators [1, 13, 14, 15], the agreem ent between experim ental m easurem ents and theoretical results has to be carefully checked for solvable m odels such as the ones discussed in this paper. One important issue is to ensure that the tem peratures at which the experim ents are perform ed truly probe the ground-state properties that are desired in a quantum simulation.

The calculations presented here for large threedimensional fermionic systems rely on the fact that in experiments [16, 17, 18], the initial and nal states of the fermions are essentially noninteracting. Strong interactions are present [19] only during the short ramping periods, and the e ect of the interaction could be considered locally on the few-body states at each lattice site.

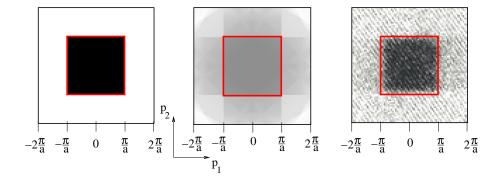


FIG. 6: (Cobr online) Q uasim om entum distribution in the $(p_1; p_2)$ plane, integrated over the third component p_3 at T = 0. Left: M om entum distribution before ramping across the Feshbach resonance. The rst Brillouin zone (black box) is led. Center: Numerical calculation in second order, showing the momentum distribution after crossing the Feshbach resonance. D ata for a potential depth V $[E_R] = 40$ at which the sets of entangled energy bands are well separated from each other to avoid crossovers. The numerical data shown are for a = 1 and N = 65. Right: Experimental data taken from K ohlet al [16]. Note that in the experiment the optical lattice is turned o before the quasimom entum is measured.

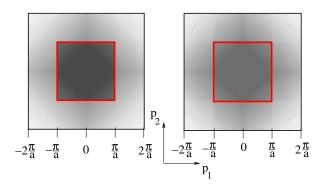


FIG. 7: (Color online) Quasim on entum distribution in the $(p_1;p_2)$ plane, integrated over the third component p_3 at T 0:47E_F, the temperature used in the experiments of K ohl et al. [16] (i.e., $d_2 = 0:43$). Left: Momentum distribution before ramping across the Feshbach resonance. R ight: Num erical calculation in second order, showing the momentum distribution after crossing the Feshbach resonance, taking into account therm all elects.

In order to explain the low molecule formation rates observed in experim ents, we have computed the two-and three-particle densities for ferm ions in optical lattices. In general, one would expect that the three-particle density decreases in a lattice system . Our results show that nontrivial processes occur when placing a ferm ionic gas in an optical lattice. First, the three-particle density increases with increasing potential depth, since up to interm ediate lattice depths the main e ect of the lattice is not a localization of the particles on individual lattice sites, but rather the reduction of the e ective volum e accessible to the ferm ions. The reduced volume leads to a higher ferm ion density at the lattice sites, and hence to larger three-particle densities and scattering. This increase of three-particle densities, which happens for experim entally relevant potential depths, provides an explanation, besides ramping speeds and im aging quality,

why the molecule form ation rates and lifetim es in experim ents [16] are lower than expected. The three-particle density decreases only for very deep lattices, when the W annier functions become strongly localized on single lattice sites and three-body processes should not in uence the experim ents already for V \mathbb{E}_{E}] & 30 [16].

Our calculations show that the fraction of doubleoccupied sites in the optical lattice varies approxim ately exponentially with the tem perature. W hile the direct determ ination of the tem perature of an experim ental setup has proven to be di cult as well as inaccurate, the counting of particles can be done to good precision [18], and therefore the fraction of double-occupied sites can be determ ined. Our results provide a theoretical foundation to recent experim ental work by Stoferle et al. [18] in which the molecule fraction can be used for therm om etry in experim ents, som ething that was previously not available for ferm ions in optical lattices. In particular, our results using standard experimental parameters show that experiments are currently performed in a temperature regim e considerably hotter than for system s in the continuum. It is furtherm ore important to perform these measurem ents in deep lattices, as otherwise increased threebody scattering processes can in uence the molecule formation.

W hen tuning the system across a Feshbach resonance by increasing the eld and thus pushing fermions into higher bands we nd good quantitative agreem ent between our results and the experim ents of K ohlet al. [16].

A cknow ledgm ents

W e would like to thank T.Esslinger, M.Kohl, W ei Ku, H.Moritz, and S.D.Huber for discussions as well as K.Tran for carefully reading the manuscript.Part of the simulations were done on the H reidar cluster at ETH

- D. Jaksch, C. Bruder, J. I. Cirac, C. W. Gardiner, and P. Zoller, Cold Bosonic Atom s in Optical Lattices, Phys. Rev. Lett. 81, 3108 (1998).
- [2] M.Greiner, O.Mandel, T.Esslinger, T.W. Hansch, and I.Bloch, Quantum phase transition from a super uid to a Mott insulator in a gas of ultracold atom s, Nature 415, 39 (2002).
- [3] B. Paredes, A. W idera, V. Murg, O. M andel, S. Folling, I. Cirac, G. V. Shlyapnikov, T. W. Hansch, and I. Bloch, Tonks-G irardeau gas of ultracold atoms in an optical lattice, Nature 429, 277 (2004).
- [4] T. Stoferle, H. Moritz, C. Schori, M. Kohl, and T. Esslinger, Transition from a Strongly Interacting 1D Super uid to a Mott Insulator, Phys. Rev. Lett. 92, 130403 (2004).
- [5] G.G.Batrouni, V.Rousseau, R.T.Scalettar, M.Rigol, A.Muramatsu, P.J.H.Denteneer, and M.Troyer, Mott Domains of Bosons Conned on Optical Lattices, Phys. Rev.Lett. 89, 117203 (2002).
- [6] V.A.Kashumikov, N.V.Prokofev, and B.V.Svistunov, Revealing the super uid-Mott-insulator transition in an optical lattice, Phys. Rev. A 66, 031601 (R) (2002).
- [7] S.W essel, F.A let, M. Troyer, and G.G. Batrouni, Quantum M onte C arb simulations of con ned bosonic atoms in optical lattices, Phys. Rev. A 70, 053615 (2004).
- [8] L.Pollet, S.M. Rom bouts, and P.J.D enteneer, U lbracold A tom s in O ne-D im ensional O ptical Lattices A pproaching the Tonks-G irandeau Regime, Phys. Rev. Lett. 93, 210401 (2004).
- [9] M. Rigol and A. Muramatsu, Quantum Monte Carlo study of con ned ferm ions in one-dimensional optical lattices, Phys. Rev. A 69, 053612 (2004).
- [10] C.Kollath, U.Schollwock, J.von Delft, and W. Zwerger, Spatial correlations of trapped one-dimensional bosons in an optical lattice, Phys. Rev. A 69, 031601 (R) (2004).
- [11] H.P.Buchler, M.Hermele, S.D.Huber, M.P.A.Fisher, and P.Zoller, A tom ic quantum simulator for lattice gauge theories and ring exchange models, Phys. Rev. Lett. 95, 040402 (2005).
- [12] M. Troyer and U. W iese, C on putational C on plexity and Fundam ental Lim itations to Ferm ionic Quantum M onte Carlo Simulations, Phys. Rev. Lett. 94, 170201 (2005).
- [13] W. Hofstetter, J. I. Cirac, P. Zoller, E. Dem ler, and M. D. Lukin, High-Tem perature Super uidity of Fermionic Atoms in Optical Lattices, Phys. Rev. Lett. 89, 220407 (2002).
- [14] C. Honerkamp and W. Hofstetter, Ultracold Fermions and the SU (N) Hubbard Model, Phys. Rev. Lett. 92, 170403 (2004).
- [15] S.Trebst, U.Schollwock, M.Troyer, and P.Zoller, Adiabatic construction of d-wave resonating valence bond

states of ultracold ferm ionic atoms in optical lattices, Phys.Rev.Lett. 96, 250402 (2005).

- [16] M. Kohl, H. Moritz, T. Stoferle, K. Gunter, and T.Esslinger, Ferm ionic Atoms in a Three D imensional Optical Lattice: Observing Ferm i Surfaces, D ynam ics, and Interactions, Phys. Rev. Lett. 94, 080403 (2005).
- [17] H. Moritz, T. Stoferle, K. Gunter, M. Kohl, and T. Esslinger, Con nement Induced Molecules in a 1D FermiGas, Phys. Rev. Lett. 94, 210401 (2005).
- [18] T. Stoferle, H. Moritz, K. Gunter, M. Kohl, and T. Esslinger, Molecules of Fermionic Atoms in an Optical Lattice, Phys. Rev. Lett. 96, 030401 (2006).
- [19] R.B.D iener and T.L.Ho, Ferm ions in Optical Lattices across Feshbach Resonance, Phys. Rev. Lett. 96, 010402 (2005).
- [20] Note that a similar approach has been suggested by Pupillo et al. (see Ref. 31) for bosonic system s.
- [21] R. Grimm, M. Weidmuller, and Y. B. Ovchinnikov, Optical dipole traps for neutral atoms, Adv. At., Mol., Opt. Phys. 42, 95 (2000).
- [22] W. Zwerger, Mott-Hubbard transition of cold atoms in optical lattices, J. Opt. B: Quantum Sem iclassical Opt. 5, 9 (2003).
- [23] C. J. Pethick and H. Smith, Bose-Einstein Condensation in Dilute Gases (Cambridge University Press, Cambridge, 2002).
- [24] T.Bush, B.G.Englert, K.R zazewski, and M.W ilkens, Two Cold Atom s in a Harmonic Trap, Found. Phys. 28, 549 (1998).
- [25] D. Blum e and C. H. G reene, Ferm i pseudopotential approximation: Two particles under external con nem ent, Phys. Rev. A 65, 043613 (2002).
- [26] E.L.Bolda, E.Tiesinga, and P.S.Julienne, E ectivescattering-length m odel of ultracold atom ic collisions and Feshbach resonances in tight harm onic traps, Phys. Rev. A 66, 013403 (2002).
- [27] D.B.Dickerscheid, U.AlKhawaja, D.van Oosten, and H.T.Stoof, Feshbach resonances in an optical lattice, Phys.Rev.A 71, 043604 (2005).
- [28] M. Abram ow itz and I. A. Stegun, Handbook of M athem atical Functions with Form ulas, G raphs, and M athem atical Tables (D over, New York, 1964).
- [29] W .Kohn, Analytic Properties of B loch W aves and W annier Functions, Phys. Rev. 115, 809 (1959).
- [30] M. Marzari and D. Vanderbilt, Maximally localized generalized W annier functions for composite energy bands, Phys. Rev. B 56, 12847 (1997).
- [31] G. Pupillo, C. J. W illiam s, and N. V. Prokof'ev, E ects of nite temperature on the M ott insulator state, Phys. Rev. A 73, 013408 (2006).