C oherent control of population transfer between communicating defects

Christoph Weiss

Institut fur Physik, Carl von Ossietzky Universitat, D-26111 Oldenburg, Germany

(D ated: 3 January 2006)

Population transfer between two identical, communicating defects in a one-dimensional tightbinding lattice can be system atically controlled by external time-periodic forcing. Employing a force with slow ly changing amplitude, the time it takes to transfer a particle from one defect to the other can be altered over several orders of magnitude. An analytical expression is derived which shows how the forcing e ectively changes the energy splitting between the defect states, and numerical model calculations illustrate the possibility of coherent control of the transfer.

PACS numbers: 73.43 Jn, 71.23 An, 72.10 Fk

I. IN TRODUCTION

The possibility to control the state of a quantum system by external forcing, or even to create desired target states by judiciously designed electrom agnetic pulses, is of substantial conceptual and practical interest. In this paper, a speci c scenario is investigated which emerges in one-dimensional tight-binding lattices under the in-

uence of periodic forcing, such as laser-inradiated polym ers, or sem iconductor superlattices interacting with farinfrared radiation. If the on-site energy is deliberately m odi ed in an identical manner at two sites of the otherw ise regular lattice, two defect states emerge which \com municate" if they are not too far apart, i.e., they possess localized eigenstates connecting both defects. It will be shown that the degree of communication, expressed by the splitting of the energies of the two defect states, can be varied over several orders of m agnitude if the system is subjected to strong periodic forcing. From this follows the possibility to achieve well-controlled population transfer from one defect to the other, if the forcing am plitude is suitably shaped.

The paper relies on the fram ework provided by quantum mechanical F loquet theory for periodically forced systems, which has repeatedly been found useful in the analysis of solid-state devices driven by external forces^{1,2,3,4}. The material is organized as follows: Secs. II and III brie y provide the required background on localization at isolated defects, and on the in uence of a periodic external force on a defect state. In Sec. IV an analytical expression for the energy splitting between two defect states is derived, and generalized to describe the relevant quasienergy splitting when the periodic force is turned on. Sec. V explains in detail the strategy for achieving controlled population transfer between the two defects. C onclusions are drawn in the nal Sec. V I.

II. LOCALIZATION AT A SINGLE DEFECT

A single particle on a one-dimensional, in nite, regular lattice with matrix elements connecting neighboring sites only, as is appropriate in the tight-binding limit, is described by the Ham iltonian

$$\hat{H}_{0} = \frac{W}{4} \sum_{i=1}^{N} fj'ih' + 1j + j' + 1ih'jg; \quad (1)$$

where j'i is the W annier state localized at the '-th site, adopting the norm alization $h^{0}j'i = v_{ij}$. Denoting the lattice constant by d, its eigenstates

$$j_{k}i = e^{ik'd}j'i \qquad (2)$$

are extended B loch waves, labeled by the wave num berk. The hopping matrix elements W = 4 in Eq. (1) have been chosen such that the energy dispersion reads

$$E(k) = \frac{W}{2} \cos(kd); \qquad (3)$$

corresponding to a band of width $\mathbf{j} \mathbf{V}$ j. For positive W, its minimum lies at k = 0. In order to introduce a defect into the ideal system (1), the on-site energy at the site is now altered by an amount , giving rise to the perturbation

$$\hat{V}_r = j i h j; > 0:$$
 (4)

The single-defect H am iltonian

$$\hat{H} = \hat{H}_0 + \hat{V}_r \tag{5}$$

then admits a localized state with energy

$$E_{0} = p \frac{W}{2} \frac{r}{W^{2}} \frac{4^{2}}{W^{2}} + 1; \qquad (6)$$

where

$$p = \begin{array}{ccc} 1 & : & \frac{1}{W} > 0 \\ 1 & : & \frac{1}{W} < 0 \end{array}$$
(7)

so that E_0 falls either above (for =W > 0) or below (for =W < 0) the energy band β). The probability to nd the particle at the '-th site, when it is bound by the defect, is given by

$$p_{r} = \frac{2jj}{4^{2} + W^{2}} \qquad r \frac{4^{2}}{W^{2}} + 1 \qquad 2 \frac{!_{2j'}}{W} \qquad ; \quad (8)$$

as can be derived w ith the help of resolvent operator techniques (see, e.g., Ref. 5). In the following, knowledge of the amplitudes a_{\cdot} them selves will be required: A s show n in the Appendix A, the eigenstate corresponding to the defect energy (6) reads

with

$$a_{y} = N (p)' (x)^{j'};$$
 (10)

where N is the norm alization constant, and the auxiliary quantities

$$\mathbf{x} = \frac{r}{\frac{4}{W^2} + 1} 2 \frac{1}{W}$$
(11)

have been introduced. They obey x $x_+ = 1$, and x < x_+ . The fact that the wave function (9) with the amplitudes (10) indeed is normalizable for $\frac{1}{w} \neq 0$, and hence describes a localized state, follows im mediately from 0 < jx j < 1.

III. LOCALIZATION CONTROL BY FORCING

If an oscillating electric eld is applied to the system, linearly polarized along the direction of the lattice and with amplitude F, the interaction is modeled by

$$\hat{H}_{int}(t) = eF d\cos(!t) \qquad j'i'h'j; \qquad (12)$$

where e is the particle's charge. Since the total H am iltonian $\hat{H_0} + \hat{V_r} + \hat{H_{int}}(t)$ then is periodic in time, with period T = 2 =!, the F loquet theorem ^{6,7,8} asserts that there is a complete system of wave functions of the form

$$j$$
 (t) $i = e^{i''t=\tilde{t}}$ i (t) i ; (13)

where ju(t)i is a T-periodic function. The quantity " is called \quasienergy", in analogy to the quasim om entum in solid state physics.

If there is no defect, the quasienergies for a periodically driven particle in a tight-binding lattice with nearest-neighbor coupling read^{9,10}

"(k) =
$$\frac{W}{2}J_0 = \frac{eFd}{-!} \cos(kd) \mod -!$$
; (14)

so that the bandwidth is electively quenched according to the zero-order B essel function J_0 :

$$W_e = W J_0 \frac{eFd}{\sim !}$$
 : (15)

At the zeros of J_0 , the band \collapses". This band collapse manifests itself as dynam ical localization of the

driven particle¹¹, an e ect which should be observable in far-infrared driven sem iconductor superlattices¹².

W ithout periodic forcing, the strength of a defect of the form (4) is determ ined not by the on-site energy alone, but rather by the ratio =W: The larger j =W j the shorter is the localization length of the defect state, as w itnessed by Eq. (8). This leads to the conjecture that in the presence of periodic forcing the defect F loquet state again is described by Eq. (8), but with =W replaced by

=W_e, so that the localization length of the defect state should become strongly dependent on the amplitude of the forcing. In particular, when eF d=(~!) approaches a zero of J_0 , the state should be con ned entirely to the defect site, if only $\in 0$.

As shown in Ref. 5, this conjecture indeed is correct in the high-frequency regime, where ~! is signi cantly larger than the bare band width $\frac{1}{2}$ J. This is illustrated in Fig.1 for a defect with strength =W = 0:1: The upper panel shows the occupation probabilities $p_n = ja_n f$ for a defect located at the site n = 0 in the absence of the periodic force; the discrete values have been connected by lines to guide the eye. The lower panel shows the state under the in uence of a periodic force with high frequency $\sim ! = W = 7.5$ and scaled amplitude $eFd=(\sim!) = j_{0,1}$ ' 2:4048, equal to the rst zero of J_0 : As expected, the state now is con ned almost entirely to the defect site. Hence, the extension of the defect state is governed by the driving force's am plitude. This effect will be exploited in Sec.V to control the population transfer between two communicating defects.

IV. ENERGY SPLITTING AND QUASIENERGY SPLITTING FOR COMMUNICATING DEFECTS

In the following, the real amplitudes a, for the state bound by a single defect placed at a site > 0 are normalized such that

$$\dot{X}^{i}$$
 $\dot{j}_{a}, \dot{j}_{c}^{2} = 1;$ (16)

which implies that the normalization constant N in Eq. (10) is now given by

$$N = \begin{pmatrix} 0 & & 1 & \\ X & X^{2} & X^{i} & X^{2(i)} \\ s & \frac{1}{1 + x^{2}} & x^{2} & \\ \hline 1 & x^{2} & \vdots & 1 \\ \hline 1 & x^{2} & x^{2} & \vdots & \\ \end{pmatrix}$$
(17)

This defect state obeys the Schrodinger equation

$$\hat{H}_{0} + \hat{V}_{r} j_{0}i = E_{0}j_{0}i$$
: (18)

Next, a second, identical defect is introduced into the left half of the lattice at the site labeled , as described by

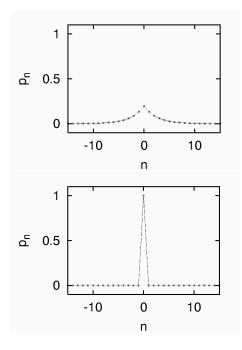


FIG. 1: O ccupation probabilities p_n for a defect state in a one-dimensional lattice (1) with a defect of the form (4) at the site n = 0; the defect strength is = W = 0.1. The upper gure shows the state in the absence of periodic forcing; it is exponentially localized according to Eq. (8). The lower gure shows the defect F loquet state when the system is driven with frequency $\sim !=W = 7.5$ and am plitude eF d=($\sim !$) = 2:4048, corresponding to the rst zero of J_0 . Since the elective band width (15) is zero here, the defect state is localized alm ost entirely at the defect site.

$$\hat{V}_1 = j \quad ih \quad j; > 0:$$
 (19)

The two defects then carry two localized states j_1 and j_2 i, obeying the eigenvalue equations

$$\hat{H}_{0} + \hat{V}_{r} + \hat{V}_{1} j_{1}i = E_{1}j_{1}i;$$
 (20)

$$\hat{H}_{0} + \hat{V}_{r} + \hat{V}_{1} j_{2}i = E_{2}j_{2}i:$$
 (21)

By symmetry, good approximations to these two defect states are given by the even and odd linear combinations

$$j_{1;2}i = \frac{x}{p-2} (a, a, j) j'i :$$
 (22)

From these, auxiliary wave functions

and
$$\mathcal{J}_1$$
 i $\frac{p}{p-2}$ (a, + a,) j' i (24)

are de ned, which have nonvanishing am plitudes in the right half of the lattice only. Form ing the scalar product of Eq. (18) with \Re_1 then gives

$$\hat{P}_{1}\hat{f}_{0} + \hat{V}_{r}j_{0}i = E_{0}\hat{P}_{1}j_{0}i; \qquad (25)$$

form ing that of Eq. (20) with \Re_0 j leads to

$$\hat{P}_{0}\hat{f}_{0} + \hat{V}_{r}j_{1}i = E_{1}\hat{P}_{0}j_{1}i; \qquad (26)$$

since $\Re_0 \mathbf{j} \hat{\gamma}_1 = 0$ (see Eqs. (19) and (23)). By de nition, $\Re_1 \mathbf{j}_0 \mathbf{i} = \Re_0 \mathbf{j}_1 \mathbf{i}$. Hence, subtracting the above two equations yields

$$(\mathbf{E}_0 \quad \mathbf{E}_1) \mathbf{P}_1 \mathbf{j}_0 \mathbf{i} = \mathbf{P}_1 \mathbf{\hat{H}}_0 \mathbf{j}_0 \mathbf{i} \quad \mathbf{P}_0 \mathbf{\hat{H}}_0 \mathbf{j}_1 \mathbf{i} \mathbf{:} \quad (27)$$

It is now stipulated that the localization of the state j $_0i$ around the site > 0 be su ciently strong that its am - plitudes in the left half of the lattice are negligible. One then has

$$\Re_{1}j_{0}i'\frac{1}{p-1}\Re_{0}j_{0}i=\frac{1}{p-2};$$
 (28)

leading to

$$E_{0} = E_{1} ' \frac{W}{4} \frac{X^{2} n}{(a_{1} + a_{2})a_{1} + (a_{2} + a_{3})a_{1}} + \frac{W}{4} \frac{X^{2} n}{(a_{1} + a_{3})a_{1} + (a_{2} + a_{3})a_{1}} + \frac{W}{4} \frac{X^{2} n}{(a_{1} + a_{3})a_{1}} + \frac{W}{a_{1}} \frac{X^{2} n}{(a_{2} + a_{3})a_{2}} + \frac{W}{a_{2}} \frac{X^{2} n}{(a_{2} + a_{3})a_{1}} + \frac{W}{a_{1}} \frac{X^{2} n}{(a_{2} + a_{3})a_{2}} + \frac{W}{a_{2}} \frac{X^{2} n}{(a_{2} + a_{3})a_{3}} + \frac{W}{a_{2}} \frac{W}{a_{2}} + \frac{W}{a_{2}} \frac{W}{a_{3}} + \frac{W}{a_{3}} \frac{W}{a_{3}} + \frac{W}{a_{3}} +$$

These telescope series can be summed immediately $\begin{pmatrix} N \\ n=1 \end{pmatrix} \begin{pmatrix} b_n & b_{n-1} \end{pmatrix} = b_N$ by and $\lim_{n \to 1} a_n = 0$, resulting in

$$E_0 = E_1 = \frac{W}{4} (a_1 = a_1) a_0$$
: (30)

In the sam e m anner, one also derives

$$E_2 \quad E_0 = \frac{W}{4} (a_1 \quad a_1) a_0 :$$
 (31)

Sum m ing these two equations nally leads to a surprisingly simple expression for the splitting of the energies associated with the two defects:

$$E_2 \quad E_1 = \frac{W}{2} (a_1 \quad a_1) a_0 :$$
 (32)

Since $(a_1 \quad a_1) = 2$ can be taken as the discrete derivative of the wave function at the site '= 0, the energy splitting is determined by the product of the wave function

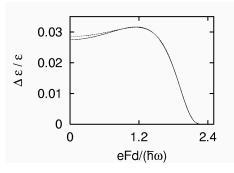


FIG.2: Relative splitting of the quasienergies in a periodically driven lattice with two identical defects of strength =W = 0.1 situated at = 3, under the in uence of forcing with frequency $\sim !=W = 7.5$. The full line shows the exact, num erically obtained data. The dashed line results from the Herring-type approximation (34), with the bandwidth W replaced by the elective band width (15).

itself and its derivative halfway between the two defects, i.e., by the current prevailing there. Thus, this Eq. (32) constitutes a discrete analog of Herring's form ula, which describes the tunneling splitting for wave functions in double well potentials^{13,14,15}. In view of Eqs. (10) and (17), one then has

$$E = p \frac{W}{2} \frac{1}{1 + x^2} \frac{x^2}{x^2} x^2 x x^1 ; \quad (33)$$

or

$$\frac{E}{E_0} = \frac{1}{1+x^2} \frac{x^2}{x^2} \frac{x^2}{1+x^2} \frac{1}{(1+x^2)^2} \frac{1}{(1+x^$$

As with a single defect, the energy eigenvalues are replaced by the corresponding quasienergies in the presence of tim e-periodic forcing, and the energy splitting turns into a quasienergy splitting. The above result (34), with W replaced by W_e according to Eq. (15), should also be a good approximation to the quasienergy splitting if the driving frequency is su ciently high.

In order to check this hypothesis, the time-dependent Schrödinger equation for the periodically forced twodefect system has been solved numerically, and the quasienergies for the localized states have been obtained. The results for two defects at = 3, with =W = 0:1 and \sim ! =W = 7:5, are plotted in Fig. 2 as functions of the scaled am plitude eF d=(\sim !). As can be seen, the agreem ent between the analytical approximation and the exact numerical data becomes excellent when eF d=(\sim !) > 1.

V. CONTROLLED POPULATION TRANSFER

It is assumed now that initially, at time t = 0, the particle is localized at one of the two defects, and the

periodic force is present. Denoting the two F loquet functions associated with the defects at the given driving am – plitude F by $u_{1;2}^{\rm F}\left(t\right)$, and their quasienergies by $"_{1;2}^{\rm F}$, the initial state is given by a superposition

$$j(0)i = \frac{1}{p_{-}} u_1^F(0) u_2^F(0) :$$
 (35)

Under the in usace of forcing with constant amplitude, this state evolves in time according to

$$j(t)i = \frac{1}{\frac{p}{2}} u_1^F(t) u_2^F(t) \exp(i''^F t =)$$

 $\exp(i''_1 t =);$ (36)

where

$$\mathbf{"}^{\mathrm{F}} = \mathbf{"}^{\mathrm{F}}_{2} \qquad \mathbf{!}^{\mathrm{F}}_{1} \tag{37}$$

denotes the quasienergy splitting. Hence, the particle is coherently oscillating between the two defects; the transfer time $T_{\rm trans}$, after which the particle will be found at the other defect, is given by

$$T_{trans} = \frac{\sim}{m_F}$$
(38)

and thus depends on the driving amplitude ${\ensuremath{\mathsf{F}}}$.

W hen the amplitude changes su ciently slow ly in time, the system responds in an adiabatic manner¹⁶. Hence, under the in uence of a slow ly varying amplitude F (t), the initial state (35) follows the instantaneous F loquet states and evolves into

$$j(t)i = \frac{1}{p^{2}} u_{1}^{F(t)}(t)^{E}$$

$$u_{2}^{F(t)}(t) \exp \frac{i}{2} u_{0}^{Z(t)} d^{TF(t)}$$

$$\exp \frac{i}{2} u_{1}^{Z(t)} e^{TF(t)} e^{TF(t)$$

T his in plies that the transfer time from one defect to the other now is given by the relation

$$\frac{1}{2} \int_{0}^{Z_{\text{T}_{\text{trans}}}} d \quad \mathbf{w}^{\text{F}()} = ; \quad (40)$$

which constitutes an immediate analog of the -pulsecondition known from two-level system s^{17} . This is the physics which will now be exploited for coherent control of population transfer between two communicating defects.

To this end, the driving am plitude F (t) is shaped such that one has $eF d= (~!) = j_{0;1}$ fort 0, so that the defect F loquet states are conned to their respective sites, and the communication between the two defects is e ectively disrupted. Then the am plitude is adiabatically low ered such that the defect states start to overlap signicantly, and the particle initially tied to one defect oscillates to

the other. If the amplitude then rises again and reaches the \collapse" value

$$F_{collapse} = j_{0;1} \frac{\sim !}{ed}$$
(41)

at $t = T_{pulse}$, and is kept constant thereafter, the particle has been transferred to the nalstate, and w ill stay there. The time T_{pulse} is chosen such that

$$\frac{1}{2} \int_{0}^{Z} \int_{0}^{T_{\text{pulse}}} d \quad \mathbf{w}^{\text{F}()} = \mathbf{'}; \qquad (42)$$

to obtain a transfer from one defect to the other, again ' = has to be chosen.

For a matter-ofprinciple demonstration of this scenario, one may employ the envelope function

$$F (t) = F_{collapse}$$
(43)
$$\frac{exp \quad \frac{t^2}{2T_{ram p}^2} + a + exp \quad \frac{(t \quad T_{pulse})^2}{2T_{ram p}^2}}{a + 1 + exp \quad \frac{T_{pulse}^2}{2T_{ram p}^2}}$$

for 0 t \mathbb{F}_{ulse} , where $T_{ram p}$ quantiles the characteristic time interval during which the amplitude is ram ped down and up again, with T $T_{ram p}$ T_{pulse} being understood. The parameter a has been introduced in order to allow for a nonvanishing amplitude at intermediate times, at t $T_{pulse}=2$.

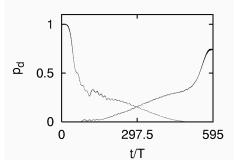


FIG. 3: Incomplete population transfer resulting from fast, nonadiabatic changes of the amplitude function. There are two defects at = 3 with strength =W = 0:1; the forcing frequency is ~!=W = 7:5. The envelope function is given by Eq. (43), with a = 1:5, $T_{ram p} = 50T$, and $T_{pulse} = 595T$. Plotted are the probabilities to ind the particle at the two defect sites.

The above considerations rely heavily on the adiabatic principle; if the parameter variation proceeds too fast, complete population transfer is not achieved. This is illustrated in Fig. 3 for a system with defect parameters = 3 and =W = 0:1, subjected to forcing with frequency ~!=W = 7:5 and the envelope function (43), setting a = 1:5, $T_{ram p} = 50$ T, and $T_{pulse} = 595$ T. Under these conditions, the transfer remains incomplete; slight oscillations visible in the occupation probabilities of the defect sites indicate non-adiabatic dynamics. However,

Fig. 4 demonstrates that the desired result is obtained when the time scales are prolonged: W ith $T_{\rm ram\,p}$ = 200 T and $T_{\rm pulse}$ = 1070 T, one has practically complete transfer.

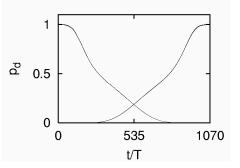


FIG.4: A diabatic population transfer at communicating defects: Now $T_{ram p} = 200 T$, and $T_{pulse} = 1070 T$; the other parameters are as in Fig.3.

It is, of course, also possible to employ the method outlined here to prepare the particle in superpositions of defect states. For instance, if one chooses T_{pulse} such that the phase integral in Eq. (40) yields =2, rather than , the resulting state describes a particle which, after initially being localized at a single defect, is eventually found with equal probability on either one. In the same e m anner, any desired probability ratio can be obtained; Fig. 5 shows an example where the particle remains with a probability of 1=4 at the initial defect, and is found with a probability of 3=4 at the other one, after forcing according to Eq. (43).

VI. CONCLUSION

It has been shown in this paper that a periodic force can drastically alter the energy splitting associated with

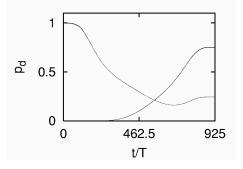


FIG. 5: Probabilities to nd the particle at the two defects for $T_{ram p} = 200 \text{ T}$ and $T_{pulse} = 925 \text{ T}$; the other parameters are as in Fig. 3. This choice of parameters aim s at producing a coherent, Schrödinger cat-like state, with probabilities of 25% and 75% for nding the particle at the defects. A rbitrary other nalprobability ratios can be achieved as well.

the two states bound by two identical defects in a onedimensional tight-binding lattice. In the presence of the force, the band width W entering the energy splitting (34) has to be replaced by the elective width (15), so that the splitting can be monitored within wide ranges, and even be completely suppressed. Thus, the times required for coherent population exchange between the defects can be varied over several orders of magnitude by adjusting the amplitude of the force.

The strategy employed here to give a matter-ofprinciple illustration of coherent control of population transfer relies on the adiabatic principle, and thus is restricted to forces with slow ly varying am plitudes. It appears possible to overcome this restriction: Utilizing techniques developed for the coherent control of m olecules^{18,19}, it m ight be possible to design even rapidly changing envelopes which e ectuate a guided transport of a particle from one defect to the other, or to create superposition states with well-de ned weights. This might open up new perspectives for the design of quantum logical devices.

A cknow ledgm ents

I would like to thank M . Holthaus for his continuous support and insightful discussions.

APPENDIX A: EIGENFUNCTION FOR A SINGLE DEFECT

In order to demonstrate that $j_0 i$ as defined by Eqs. (9) and (10) indeed is an eigenfunction of the singledefect H am iltonian (5) with the energy eigenvalue (6), it is helpful to invoke the definition (7), and to write $= W \frac{1}{W} = W p \frac{1}{W}$. One then obtains

$$\hat{H} j_{0} i = j ipW \frac{W}{W} h j_{0} i \qquad (A1)$$

$$\frac{W}{4} \int_{i=1}^{X^{2}} fj'ih' + 1j + j'ih' ljgj_{0} i$$

$$= pW \frac{W}{W} a j i \frac{W}{4} \int_{i=1}^{X^{2}} (a_{i} + a_{i+1}) j'i : Thispression$$

Singling out the defect site, one has

$$\hat{H} j_{0} i = pW \frac{W}{W} a \frac{W}{4} (a_{1} + a_{+1}) j i$$

$$\frac{W}{4} \frac{X^{4}}{a_{1}} (a_{1} + a_{+1}) j' i : (A2)$$

Utilizing the explicit expression (10) for the amplitudes a, this leads to

$$\hat{H}_{j_0} i = pW \frac{W}{W} + p\frac{W}{2}x \quad a j i$$

$$\frac{W}{4} \stackrel{X^{i_1}}{(p)(x^1 + x)a, j'i}$$

$$= p\frac{W}{2} \frac{r^{e_1}}{\frac{4^2}{W^2} + 1a j i}$$

$$+ p\frac{W}{4} \stackrel{X^{i_1}}{(x^1 + x)a, j'i} (A 3)$$

According to the de nition (11), one has $x^{-1} = x_+$. Hence, $x^{-1} + x = x_+ + x = 2$ $\frac{\frac{4}{W^2} + 1}{\frac{W^2}{W^2} + 1}$, which implies

$$\hat{H}_{j_0} i = p \frac{W}{2} \frac{r}{W^2} \frac{4^2}{W^2} + 1 a_{j_1} a_{j_2} i: (A 4)$$

This proves the assertion.

E lectronic address: weiss@ theorie.physik.uni-oldenburg.de ¹ M.Wagner and W. Zwerger, Phys. Rev. B 55, R10217 (1997).

- ² M.Grifoni and P.Hanggi, Phys.Rep. 304, 229 (1998).
- ³ W .Liand L.E.Reichl, Phys.Rev.B 62, 8269 (2000).
- ⁴ D.F.Martinez, L.E.Reichl, and G.A.Luna-Acosta, Phys. Rev.B 66, 174306 (2002).
- ⁵ D.W. Hone and M. Holthaus, Phys. Rev. B 48, 15123 (1993).
- ⁶ J.H.Shirley, Phys. Rev. 138, B 979 (1965).

- ⁷ Ya.B. Zel'dovich, Zh. Eksp. Theor. Fiz. 51, 1492 (1966) [Sov.Phys.JETP 24, 1006 (1967)].
- ⁸ V.I. Ritus, Zh. Eksp. Theor. Fiz. 51, 1544 (1966) [Sov. Phys. JETP 24, 1041 (1967)].
- ⁹ M.Holthaus, Phys. Rev. Lett. 69, 351 (1992).
- ¹⁰ M. Holthaus and D.W. Hone, Phys. Rev. B 47, 6499 (1993).
- ¹¹ D.H.Dunlap and V.M.Kenkre, Phys.Rev.B 34, 3625 (1986).
- $^{\rm 12}$ T.Meier, G.von Plessen, P.Thomas, and S.W.Koch,

Phys.Rev.B 51,14490 (1995).

- ¹³ L. D. Landau and E. M. Lifshitz, Quantum Mechanics (Butterworth-Heinem ann, Oxford, 1997), x 50.
- ¹⁴ C.Herring, Rev.M od.Phys. 34, 631 (1962).
- ¹⁵ M.C.Gutzwiller, Chaos in Classical and Quantum Mechanics (Springer, New York, 1990), x 14.6.
- ¹⁶ H.P.B reuer and M. Holthaus, Z.Phys.D 11,1 (1989).
- ¹⁷ L.Allen and J.H.Eberly, Optical Resonance and Two-

LevelAtoms, (DoverPublications, New York, 1987)

- ¹⁸ R.S. Judson and H. Rabitz, Phys. Rev. Lett. 68, 1500 (1992).
- ¹⁹ A. Assion, T. Baum ert, M. Bergt, T. Brixner, B. K iefer, V. Seyfried, M. Strehle, and G. Gerber, Science 282, 919 (1998).