C onductance and density of states anom alies as resonances of energy bands in disordered coupled chains

L. Alloatti¹ and G. Grosso²

¹M ax-P lanck Institut fur M etallforschung, H eisenbergstr. 3, D -70569 Stuttgart, G erm any and Institut fur Theoretische und Angewandte Physik,

Universitat Stuttgart, Pfa enwaldring 57, D-70569 Stuttgart, Germany

Universita di Pisa, Via F. Buonarroti 2, I-56127 Pisa, Italy

W e show that o -diagonal nearest neighbor disorder in quasi-one-dimensional single particle tightbinding coupled chains leads to anomalies in the density of states and in the mean conductance, that can be interpreted as due to speci c resonances of the band structure of the perfect system underlying the disordered one. We demonstrate that this phenomenology may appear not necessarily at the energy E = 0 as reported so far in the literature and we show that also the even-odd chain number e ect on the mean conductance is ruled by the same resonances. For di erent cases we provide a series expansion for the resonant contribution to the mean conductance. These expansions allow to m ake predictions well veri ed num erically.

The existence of a divergent density of states at the center of the spectrum (E = 0) of a one-dimensional phonon model with o -diagonal disorder goes back to the pioneer paper of D yson in 1953 [1]. The e ect of this kind of disorder on the divergence of the localization length at the energy E = 0 was then evidenced [2, 3], in contrast with the general wisdom that in strictly one dimensional systems with uncorrelated diagonal or o - diagonal disorder all the states are localized [4, 5].

Recently further interest has grown on o -diagonal disorder in quasi-one-dimensional systems composed of N coupled chains. In this case it has been shown that for odd N the localization length and the density of states diverge at the center of the band, at zero energy, while they remain nite for even N [6].

It has been claimed that the origin of delocalization of the states at E = 0, is the existence of an additional (chiral) sublattice symmetry present in system with o diagonal disorder only [7].

To our know ledge only the point E = 0 has been investigated in the literature. In this paper we look for the possibility of occurrence of the anom alies described above at other energy points. We show that such anom alies can arise in every point of the energy spectrum, provided a well de ned condition on the energy bands of the perfect underlying chain system is fulled.

We start considering an in nitely extended periodic quantum wire composed by N interacting chains; diagonal and o -diagonal disorder is then introduced in a strand of length L of the wire (the lattice constant is taken as unit of length).

The Schrodinger equation for the multichain system considered is:

$$U_{n n} + T_{n 1 n 1} + T_{n n+1}^{y} = E_{n}; 8n;$$
(1)

where U_n is the matrix connecting the sites belonging to the n-th column and T_n is the matrix specifying the hopping amplitudes from the column n to the next one.

The order of these matrices is equal to the number of coupled chains, N . The index n 2 Z labels the columns along the wire and the $_n$ are N -dimensional vectors.

In order to introduce the disorder we write them atrices U_n and ${\tt T}_n$ in the following form :

$$U_n = U + W_n^{U}; \quad T_n = T + W_n^{T}; \quad (2)$$

where U and T are the matrices, independent of n, de ning the periodic chain system and W $_n^U$ and W $_n^T$ are random ly distributed matrices. We take W $_n^U \notin 0$ on ly for n = 1; ...;L and W $_n^T \notin 0$ for n = 1; ...;L 1. The distinction (2) de nest he ordered part and the perturbation part (disorder) of the H am iltonian, namely H = H $_0$ + W. All the elements of the random matrices have the form

$$(W_{n}^{U(T)})_{i;j} = w_{i;j}^{U(T)}_{i;j} = i;je^{i \frac{U(T)}{i;j} - i;j}$$
(3)

where all the and `are independent and uniform ly distributed real random variables, with zero mean and second moment equal to one. The term $sw_{i,j}^{U(T)}$ and $\bigcup_{i,j}^{U(T)}$ do not depend on the column index n and regulate the modulus and the phase of the disorder.

Let us consider st the periodic chain system described by the H am iltonian H $_0$. Let Z ($_B$) be the m atrix diagonalizing the herm itian m atrix:

$$Q = Te^{i_B} + U + T^{Y}e^{i_B}; \qquad (4)$$

where $_{\rm B}$ 2 [;] is the "B loch angle", and the eigenvalues E $_{\rm i}$ ($_{\rm B}$) form the band structure of the unperturbed system . The states

$$\mathcal{L}^{(j)} Z^{(j)} e^{in_{B}};$$
 (5)

where Z $^{(j)}$ denotes the j-th column of the matrix Z ($_{\rm B}$), form a complete set of eigenstates of H $_0.$

The Landauer conductance g(E) of the disordered wire can be calculated by m eans of the M ller operator [9]

$$(E) = 1 + \frac{1}{(H \quad E + i)}W = 1 + G^{R}(E)W;$$
 (6)

²NEST-INFM and Dipartimento di Fisica "E.Fermi",

where $G^{R}(E)$ is the retarded G reen's function of the disordered system . $_{+}(E)$ is an 1 1 matrix, but its non-trivial part has nite dimension.

If we indicate with P_B the projector on the region of length (L + 2) containing the disordered region plus the two unperturbed columns located at n = 0 and at n = L + 1 and by P_b the projector on the column of index L + 1, the transmission amplitude at the energy E from the energy channel on the left, to the energy channel on the right on the disordered region is given by

A (E; !) = hE;
$$\frac{1}{2}B_{+}P_{B}E;$$
 i; (7)

where E; () is are the B loch states of energy E belonging to the ()-th band (see Eq. (5)) and with positive group velocity. The conductance is calculated by m eans of the following equation:

$$g(E) = 2e^{A} D(E;) jA(!)^{2} v(E;);$$
 (8)

where v(E;) = $\frac{1}{2} \frac{(e_E(;))}{e}$ and D (E;) = $\frac{1}{2} \frac{(e_E(;))}{e}$ are respectively the group velocity on the band and the density of states per column of the underlying perfect wire at the energy E on the band ; e is the electron charge. We choose the units in such a way that the conductance g(E) of the perfect wire assumes integer values.

If the m atrix Z is independent of the B loch angle $_{\rm B}$ [12], and at the energy E all the bands of the perfect wire are present, it can be shown that the expression (7) assumes the following particularly simple form [8]:


$$A (!) = \begin{bmatrix} 0 & 1 & 0 & e & 1 \\ B & 0 & C & 1 & B & e^{i^{+}} & C \\ B & 0 & C & j & 1 & B & e^{e^{i^{+}}} & C & c \\ i & A & 1 & F & B & i \\ e & e^{i(L+1)^{+}} \end{bmatrix}$$

The meaning of the symbols entering in Eq. (9) is specified below:

 $\mbox{\acute{e}}$ is the standard vector of dimension N having one at the $\mbox{-th}$ position and zero elsewhere.

 $\mathbf{\bar{W}} = \mathbf{Z}^{\mathbf{y}} (\mathbf{P}_{\mathbf{B}} \mathbf{W} \mathbf{P}_{\mathbf{B}}) \mathbf{Z}$.

Z, \mathfrak{S} are block-diagonalm atrices with blocks Z and \mathfrak{S} Z $^{\mathrm{y}}$ G Z, respectively. G is the free G reen's function projected on the left and on the right of the same column. Under the hypothesis just assumed, \mathfrak{S} is diagonal with values \mathfrak{S} ; = i2 D (E;).



where F_n are the N N diagonal matrices de ned by (F_n) ; = eⁱⁿ. Here are the Bloch angles at which the -th band has energy E and positive (+) or negative (-) group velocity.

Eq. (9) is the main scattering theory tool for the evaluation of disorder e ects on the conductance of a periodic system composed by an arbitrary number N of chains. To exemplify its use, we rst treat the case of a strictly one-dimensional system; the case of two coupled chains will be discussed successively.

For the strictly one-dimensional model (= =1) with pure diagonal disorder in the region L, the expansion of the fraction in Eq. (9) gives: $A = e^{i(L+1)n^{+}}$

$$+ f P^{n} e^{i(L+1 n)^{+}} (n_{m}) e^{in^{+}} + f^{2} P^{n} e^{i(L+1 m)^{+}} (m_{m}) e^{i(m n)} (n_{m}) e^{in^{+}} +$$

where f i2 D (E;1) $w_{1;1}^{U}$ and the sum s are over all the sites within the disordered region; moreover, is equal to ⁺ if m > n and if m < n. Using Eq. (8) the average conductance is

$$hg(E)i = hA fi:$$
(10)

Every term contributing to the average conductance can be represented by a Feynm an diagram. We have found that it is convenient to classify all these diagrams into two categories: those for which their phase depends from the particular sites where the scatterings took place and the others. At the low est order (fourth), there is just one non-vanishing diagram belonging to the latter category (see Fig. 1). This diagram, in fact, is proportional to the

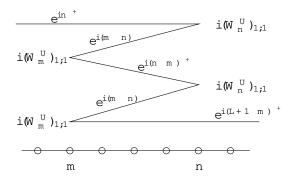


FIG.1: First diagram contributing to the mean squared conductance in the regime of resonance ($^+$ =).

squares of the disorder parameters $(n,n)^2$ and $(m,m)^2$ so that, taking the average value it does not vanish; moreover, moving either the position n or the position m by one or more lattice parameters in either directions, it acquires a total phase change equal to $e^{i2(+)}$. The mechanism by which the resonance appears as a sharp peak is that only for (+) = q, with q integer, all the amplitudes of such diagram s sum coherently. We name the occurrence of this condition as " - coupling of the energy bands".

It is possible to see that, as far as the condition (+) = is satistical ed, not only the fourth order of the average conductance acquires an additional term, but also every even-order term of the expansion in the disorder strength, so determ ining the magnication of the average conductance. We denote the sum of all these diagrams as the "resonant contribution to the average conductance" hgi_{res}.

For one-dimensional systems the resonance occurs at E = 0. With $T_{1;1} = \frac{1}{2}$ (which implies, at E = 0, $G_{1;1} = i$ and $^+ = = \frac{1}{2}$) and for diagonal disorder of intensity $w_{1;1}^U = w_d$ the sum of all the diagrams up to the twelfth order gives:

$$hg (E = 0) i_{res} = \frac{2}{2!} w_{d}^{4} L^{2} - \frac{42}{3!} w_{d}^{6} L^{3} + \frac{888}{4!} w_{d}^{8} L^{4} - \frac{24336}{5!} w_{d}^{10} L^{5} + \frac{1521631}{6!} w_{d}^{12} L^{6} +$$
(11)

W ith sim ilarm an ipulations for real o -diagonal disorder of intensity $w_{1;1}^{T} = w_{f}$ we obtain:

$$hg (E = 0) i_{res} = \frac{32}{2!} w_{f}^{4} L^{2} - \frac{1664}{3!} w_{f}^{6} L^{3} + \frac{112640}{4!} w_{f}^{8} L^{4} - \frac{10698752}{5!} w_{f}^{10} L^{5} + \frac{1392902144}{6!} w_{f}^{12} L^{6} +$$
(12)

Interestingly, we have noticed numerically that for any given value of w_d there exists a value of w_f such that the resulting conductances g(E) have almost the same o -resonance shape, while the height of the peak for o - diagonal disorder is much bigger than the other. In addition, we note that for o -diagonal disorder all the diagram s contributing to a xed order in the expansion have the sam e sign, while for diagonal disorder there is a mutual cancellation of diagram s.

We have extended the previous approach to quantum wires composed by N di erent chains all with equal nearest-neighbor interactions and containing a disordered region always of the same kind and length. We have observed a strong dependence of the average conductance at E = 0 from the number N of chains. In particular, for N odd and a wide range of real o -diagonal disorder [8], hg (E = 0; N) is considerably greater than for the even case N + 1. By comparing this result with the conductance evaluated at slightly di erent energies (where the resonance is destroyed), we can conclude that this even-odd e ect of the conductance is just caused by the resonant term s discussed above.

In the case of m one than one coupled quantum chains, the rule for calculating the diagram swhich are relevant is very similar to the one depicted for the one dimensional case. The only dimension consists in the fact that now there are m ore angles which can propagate and additional care has to be taken in selecting the paths contributing to the resonance. We give in Eq. (13) below the fourth order expansion of the resonant contribution to the conductance of the two coupled chains with two resonating bands:

$$\begin{array}{l} hgi_{res} = \frac{L^2}{2!} hTr \quad (P_1M_m P_1M_n P_2M_m P_2M_n P_1 \\ + P_1M_m P_2M_n P_1M_m P_2M_n P_1 \\ + P_1M_m P_2M_n P_2M_m P_1M_n P_1 \\ + P_2M_m P_2M_n P_1M_m P_1M_n P_2 \\ + P_2M_m P_1M_n P_2M_m P_1M_n P_2 \\ + P_2M_m P_1M_n P_2M_m P_1M_n P_2)i + cc: \end{array}$$

where n and m are two arbitrarily chosen di erent colum n indexes and:

$$M_{i} = Z^{Y}GW_{U;i}Z + F Z^{Y}GW_{T;i}Z + Z^{Y}GW_{T;i}ZF^{+};$$

$$P_{1} = \begin{array}{c} 1 & 0 \\ 0 & 0 \end{array}; P_{2} = \begin{array}{c} 0 & 0 \\ 0 & 1 \end{array}; F = \begin{array}{c} e^{i_{1}} & 0 \\ 0 & e^{i_{2}} \end{array}:$$

The result of the previous trace is in general quite cum – bersom e, so we report it only for the case where the B loch angles are $\frac{1}{1} = \frac{1}{1} = \frac{1}{3}$, and $\frac{1}{2} = \frac{2}{3} = \frac{2}{3}$, and the matrices Z and G are given by:

(12) Z
$$\cos \sin ; \mathfrak{E} = \begin{array}{c} \frac{p_{3}^{i}}{p_{3}^{i}} & 0 \\ 0 & \frac{p_{3}^{i}}{p_{3}^{i}} \end{array}$$
; (14)

It is easy to verify that for $= \frac{1}{4}$ we recover the conductance at E = 0 of two coupled chains with rst neighbor hoppings all equal to 1.

Introducing the disorder, of equal intensity, only on the hoppings corresponding to the matrix elements (M $_{n}^{T}$)_{1;1} and (M $_{n}^{T}$)_{2;2}, we obtain:

hg()
$$i_{res} = \frac{11}{6} < h(W_{1;1}^{T})^2 i^2 L^2 sin^4 + O(W^6 L^3)$$
:(15)

This \sin^4 behavior is in good qualitative agreement with the numerical data reported in Fig. 2. The most interesting cases are those for which the -coupling between the bandsm ay occur for energies dierent from the center of the energy spectrum or only between a subgroup of all the bands. In this cases, in fact, the (chiral) sublattice symmetry claimed in the references [7] is broken. An example of this occurs for

$$U = \begin{array}{ccc} 0 & 1 \\ 1 & 0 \end{array} ; T = \begin{array}{ccc} 1 & 0.3 \\ 0.3 & 1 \end{array} : (16)$$

In Fig. 3 (a) we report the density of states and in Fig. 3 (b) the average conductance for the two-chains system with o -diagonal disorder. The energy band structure of the perfect underlying system is reported in Fig. 3 (c). As a further example let us focus on the peak at E = 1 where all the bands are present but only one resonates. In this case, an equation sim ilar to Eq. 13 gives:

$$hgi_{res} / < h(M_{1;1}^{T})^{2}i + h(M_{2;2}^{T})^{2}i - h(M_{1;2}^{U})^{2}i^{2}L^{2} +$$

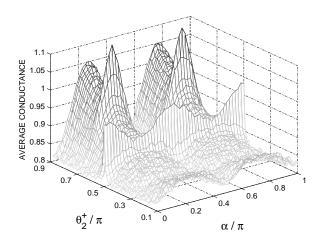


FIG. 2: A verage conductance for two coupled chains as function of the B loch angle $\frac{1}{2} = 2$ and of the angle de ning them atrix Z in (14). The angle $\frac{1}{1} = 1$ are xed to be $\frac{1}{3}$. The peaks appearing for $\frac{1}{2} = \frac{2}{3}$ are due to the resonance contribution and, as function of , it follows qualitatively the sin⁴ predicted by (15). A gray-scale has been used to em – phasize the peaks.

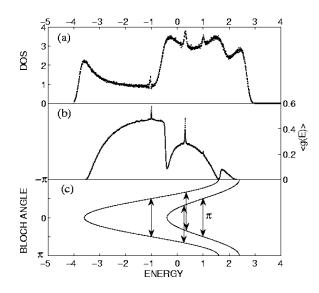


FIG. 3: A verage DOS in arbitrary units (a), average conductance (b), and band structure(c) of the two coupled chains de ned by (16). The density of states corresponds to the disordered region (device) isolated from the leads. There are three energies at which -coupling occurs. In correspondence of these energies, the average conductance and the density of states are peaked.

The latter expression shows clearly that these two kinds of o-diagonal disorder (on the T and on the U m atrices) compete with each other, and this is consistent with our num erical sim ulations [8].

From the evaluation of the spectrum of eigenvalues for several con gurations we have obtained the average DOS depicted in Fig. 3 (a). This gure evidences a direct connection between the peaks in the conductance and in the density of states. As far as we know, such a connection has been demonstrated for strictly one dimensional systems only [10].

Finally we justify why we kept in the developm ent of them ean conductance only term softhe form $w^{2p}L^{q}$ with p = q and no smaller values of q. The reason is that the average conductance hg (E;w;L)i converges at a xed non-trivial value for every energy when L ! 1 with $w^{2}L$ constant (w represents the global strength of disorder). In practice we have veri ed that this convergence is very fast [8].

W e would like to thank A.C resti for having provided a very fast code, based on the K eldysh form alism [11], used as a check of our code and as a source of large statistics of the conductance.

- [1] F. J. Dyson, Phys. Rev. 92, 1331 (1953).
- [2] G. Theodorou and M. H. Cohen, Phys. Rev. B 1, 4597 (1976).
- [3] T.P.Eggarter and R.Riedinger, Phys. Rev B 18, 569 (1978).
- [4] R.E.Borland, Proc.R.Soc.Lond.A 274, 529 (1963).
- [5] C.M. Soukoulis and E.N. Econom ou, Phys. Rev. B 24, 5698 (1981).
- [6] P.W. Brouwer, C. Mudry, B.D. Simons, and A. Altland, Phys. Rev. Lett. 81, 862 (1998); P.W. Brouwer, C. Mudry, and A. Furusaki, Phys. Rev. Lett. 84, 2913 (2000); C. Mudry, P.W. Brouwer, and A. Furusaki, Phys. Rev. B 62, 8249 (2000); G. Chiappe and M. J. Sanchez, Phys. Rev. B 68, 155408 (2003).
- [7] R.Opperm ann and F.W egner, Z.Phys.B 4, 327 (1979);
 T in othy A.L.Z in an, Phys. Rev. B 26, R 7066 (1982);
 M. Inui, S.A.Trugm an, and E.Abraham s, Phys. Rev. B 49, 3190 (1994).
- [8] L.Alloatti and G.Grosso, to appear (2006).
- [9] See e.g. M. L. Goldberger, and K. M. Watson, Collision theory (J. Wiley, New York, 1964), Chap. 5
- [10] D.J.Thouless, J.Phys.C 5, 77 (1972).
- [11] A. Cresti, R. Farchioni, G. Grosso and G. Pastori Parravicini, Phys. Rev. B 68, 75306 (2003).
- [12] Necessary and su cient condition is that the matrices U and T are both diagonalizable and that they have a common basis of eigenvectors. A su cient condition is $T = T^{y}$ and [U;T] = 0. In these cases the bands are cosine-like, namely E () = ${}^{(U)} + 2j {}^{(T)}jcos()$, where ${}^{(U;T)}$ are the eigenvalues of the matrices U and T and = $\arctan \models ({}^{(T)}) = < ({}^{(T)})$].