M ass and heat uxes for a binary granular m ixture at low -density

Vicente Garzo

Departam ento de F sica, Universidad de Extrem adura, E-06071 Badajoz, Spain

Jose M ar a M ontanerd Departamento de Electronica e Ingenier a Electromecanica, Universidad de Extremadura, E-06071 Badajoz, Spain

Jam es W . D uffy^z D epartm ent of P hysics, U niversity of F brida, G ainesville, F brida 32611 (D ated: M arch 23, 2024)

The Navier{Stokes order hydrodynam ic equations for a low density granular m ixture obtained previously from the Chapman {Enskog solution to the Boltzm ann equation are considered further. The six transport coe cients associated with m ass and heat ux in a binary m ixture are given as functions of the m ass ratio, size ratio, com position, and coe cients of restitution. Their quantitative variation across this param eter set is dem onstrated using low order Sonine polynom ial approxim ations to solve the exact integral equations. The results are also used to quantify the violation of the O nsager reciprocal relations for a granular m ixture. Finally, the stability of the hom ogeneous cooling state is discussed.

I. IN TRODUCTION

The relevance and context of a hydrodynam ic description for granular gases remains a controversial topic. At su ciently low density the origin of hydrodynam ics can be studied from Boltzmann kinetic theory.^{1,2} To obtain hydrodynam ics from the Boltzmann kinetic equation the essential assumption is the existence of a \norm all solution, de ned to be one for which all space and time dependence occurs through the macroscopic hydrodynam ic eds.³ This solution, together with the macroscopic balance equations, leads to a closed set of hydrodynam ic equations for these elds. The Chapman {Enskog m ethod provides a constructive m eans to obtain an approximation to such a solution for states whose spatial gradients are not too large. In this general context, the study of hydrodynam ics for granular gases is the same as that for norm al gases.

The details of the Chapman {Enskog m ethod have been carried out for a one granular component gas to obtain the Navier{Stokes order hydrodynam ic equations, together with exact integral equations determ ining the transport coe cients occurring in these equations.⁴ These integral equations have been solved approximately using Sonine polynom ialexpansions and compared to both D irect M onte C arb simulation of the B oltzm ann equation and m olecular dynam ics simulation of the gas.⁵ G ood agreem ent is obtained even for relatively strong degrees of dissipation. The results support the form all theoretical analysis and the claim that hydrodynam ics is not limited to the quasi-elastic limit.

The analysis form ulticom ponent granular gases is much more com plicated than for a one com ponent gas. Most of the previous attem pts⁶ were m ade for nearly elastic spheres where the equipartition of energy can be considered as an acceptable assumption. In addition, according to this level of approximation, the inelasticity is only accounted for by the presence of a sink term in the energy balance equation, so that the expressions for the transport coe cients are the same as those obtained for norm al uids.7 However, the failure of energy equipartition in multicom ponent granular gases 8 has been also con $\,$ m ed by com puter sin ulations 9 and even observed in real experiments. 10 A lihough the possibility of nonequipartition was already pointed out many years ago, 11 it has not been until recently that a system atic study of the e ect of nonequipartition on transport has been carefuly analyzed. In this context, G arzo and D uffy¹² have carried out a derivation of the N avier{Stokeshydrodynam ic equations for a binary m ixture at low -density that accounts for nonequipartition of granular energy. These equations and associated transport coe cients provide a som ew hat m ore stringent test of the analysis since the param eter space is m uch larger. There are now m any m ore transport coe cients, given as functions of the three independent coe cients of restitution, size ratio, m ass ratio, and com position. As in the one com ponent case, explicit expressions for the transport coe cients requires also to consider Sonine polynom ial expansions. The accuracy of this approach has been con med by comparison with Monte Carlo simulations of the Boltzm ann equation in the cases of the shear viscosity¹³ and the tracer di usion¹⁴ coe cients. Exceptions to this agreem ent are extrem e m ass or size ratios and strong dissipation, although these discrepancies between theory and simulation diminish as one considers more terms in the Sonine polynomial approximation.¹⁴

Since the dependence of the shear viscosity coe cient on the parameters of the mixture (m asses, sizes, concentration, coe cients of restitution) has been widely studied in a previous work, ¹³ a primary objective here is to demonstrate

the variation of the six transport coe cients associated with the mass and heat ux in this parameter space, using the same Sonine polynom ial approximation as was found applicable for the one component gas. To set the context for these quantitative results two qualitative and potentially confusing issues are brie y noted at the outset.

There is some am biguity regarding the hydrodynam ic tem perature in a mixture since tem peratures for each species can be de ned in addition to the global tem perature. W hat should be the hydrodynam ic elds? For norm all gases the answer is clear. These are set by the slow variables (at large space and time scales) associated with conserved quantities. In addition to species number and momentum, only the total kinetic energy is conserved, so only one global tem perature occurs as a hydrodynam ic eld. The energy is no longer conserved for granular gases, but it remains a slow variable if the cooling rate is not too large. Thus, in this case as well, only the global tem perature should appear am ong the hydrodynam ic elds.

Nevertheless, the species tem peratures play a new and interesting secondary role. For a norm algas, there is a rapid velocity relaxation in each uid cell to a local equilibrium state on the time scale of a few collisions. Subsequently, the equilibration among cells occurs via the hydrodynamic equations. In each cell the species velocity distributions are characterized by the species tem peratures. These are approximately the same due to equipartition, and the hydrodynamic relaxation occurs for the single common temperature.³ A similar rapid velocity relaxation occurs for granular gases in each smallcell, but to a universal state di erent from local equilibrium and one forwhich equipartition no longer occurs. Hence, the species temperatures T_i are di erent from local equilibrium and one forwhich equipartition $T_i(t) = -iT(t)$. This implies that the species temperatures do not provide any new dynamical degree of freedom. They still characterize the shape of the partial velocity distributions and a local equilative averages calculated with these distributions. The transport coe cients for granular mixtures therefore have new quantitative elects arising from the time independent temperature ratio -i for each species.¹² This dependence is illustrated here as well.

In some earlier works,^{11,15} additional equations for each species tem perature have been included among the hydrodynam ic set. This is possible since the overall tem perature is determined from these by $T(t) = \int_{i} x_i T_i(t)$, where x_i is the concentration of species i. However, this is an unnecessary complication, describing additional kinetics beyond hydrodynam ics that is relevant only on the time scale of a few collisions. As described above (and supported by molecular dynam ics simulations¹⁶) the dynam ics of all tem peratures quickly reduces to that of T(t). The remaining time independent determination of the $_i$ follows directly from the condition that the cooling rates of all tem peratures be the same.

A second confusing issue is the context of the N avier{Stokes equations considered here. The derivation of the N avier{ Stokes order transport coe cients does not lim it their application to weak inelasticity. For this reason the results reported below include a dom ain of both weak and strong inelasticity, 0:5 1. The N avier{Stokes hydrodynam ic equations them selves m ay or m ay not be lim ited with respect to inelasticity, depending on the particular states considered. The derivation of these equations by the Chapman {Enskog m ethod assumes that relative changes in the hydrodynam ic elds over distances of the order of a m ean free path are small. For norm al gases this can be controlled by the initial or boundary conditions. It is m ore com plicated for granular gases. In some cases (e.g., steady states such as the simple shear ow problem ¹⁷) the boundary conditions in ply a relationship between the coe cient of restitution and some hydrodynam ic gradient { the two cannot be chosen independently. C onsequently, there are exam ples for which the N avier{Stokes approximation is never valid or is restricted to the quasi-elastic lim it.¹⁷ H ow ever, the transport coe cients characterizing the N avier{Stokes order hydrodynam ic equations are well-de ned functions of , regardless of the applicability of those equations (e.g., the coe cients of a Taylor series for som e function f (;x) in powers of x m ay be de ned for all at each order, even when the series cannot be truncated at that order).

The plan of the paper is as follows. First, in Sec. II the hydrodynamic equations and associated uxes to Navier{ Stokes order are recalled, and the expressions for the transport coe cients for heat and mass transport are given to leading Sonine polynomial approximation. The elastic limit is discussed to aid in the interpretation of these expressions. Next, in Sec. III the results for these six coe cients are illustrated for a common coe cient of restitution and same size ratio as functions of at a composition $x_1 = 0.2$ for several values of the mass ratio. W ith the exception of therm al conductivity, the deviations from norm algase values are largest at small and large mass ratio. The usual O nsager relations among these coe cients for norm algases is then noted and tested for the granular gas in Sec. W. Since the underlying basis for these relations (tim e reversal symm etry) no longer holds for granular systems, the expected violation is demonstrated as a function of for the same conditions. The stability of a special hom ogeneous solution to the mixture hydrodynamic equations is then studied, and some comments on the implications of the instability found are o ered. Finally, the results are summarized and discussed in the last section.

II. BOLTZMANN KINETIC THEORY FOR THE MASSAND HEAT FLUXES

We consider a binary mixture of inelastic, smooth, hard spheres of masses m_1 and m_2 , and diameters 1 and 2. The inelasticity of collisions among all pairs is characterized by three independent constant coe cients of normal restitution m_1 , m_2 , and $m_2 = m_2$, where m_1 is the coe cient of restitution for collisions between particles of species i and j. It is assumed that the density of each species is su ciently low that their velocity distribution functions are accurately described by the coupled set of inelastic Boltzm ann kinetic equations. The precise form of these equations is given in Ref. 12 and will not be required here. These equations im ply the exact macroscopic balance equations for the particle number density of each species, n_1 (r;t), ow velocity u (r;t), and temperature, T (r;t), m_1^{12}

$$D_t n_i + n_i r \quad u + \frac{r_i j}{m_i} = 0; \quad i = 1;2$$
 (1)

$$D_{t}u + {}^{1}rP = 0;$$
 (2)

$$D_{t}T = \frac{T}{n} \sum_{i}^{X} \frac{r_{i}j}{m_{i}} + \frac{2}{3n} (r + P : ru) = T :$$
(3)

In the above equations, $D_t = @_t + u$ r is the material derivative, $= m_1 n_1 + m_2 n_2$ is the total mass density, j_i is the particle number ux for species i, q is the heat ux, P is the pressure tensor, and is the cooling rate. For the two component mixture considered here there are six independent elds, $n_1; n_2; T; u$. To obtain a closed set of hydrodynamic equations, expressions for j_i , q, P, and must be given in terms of these elds. Such expressions are called \constitutive equations". It is convenient to give these constitutive equations in terms of a di erent set of experimentally more accessible elds, $x_1; p; T; u$, where $x_1 = n_1 = (n_1 + n_2)$ is the composition of species 1, and $p = (n_1 + n_2)T$ is the hydrostatic pressure. This is simply a change of variables, so that Eqs. (1){(3) become

$$D_{t}x_{1} + \frac{1}{n^{2}m_{1}m_{2}}r_{1} = 0; \qquad (4)$$

$$D_{t}p + pr \quad u + \frac{2}{3} (r \quad q + P : r u) = p;$$
 (5)

$$D_{t}u + {}^{1}rP = 0; (6)$$

$$D_{t}T = \frac{T}{n} \sum_{i}^{X} \frac{r_{i}j}{m_{i}} + \frac{2}{3n} (r + P : ru) = T :$$
(7)

The constitutive equations up to the N avier{Stokes order have been obtained from the Boltzm ann equation in R ef. 12 with the results

$$j_{1} = \frac{m_{1}m_{2}n}{p} Drx_{1} - \frac{D_{p}rp}{p} T \frac{D^{0}rT}{T}; \quad j_{2} = j_{1}; \quad (8)$$

$$q = T^2 D^{0} r x_1 L r p r T;$$
(9)

$$P_{k'} = p_{k'}$$
, $r_{v}u_{k} + r_{k}u_{v}$, $\frac{2}{3}_{k'}r_{v}u_{j}$ (10)

$$= _{0} + O(r^{2})$$
 (11)

The transport coe cients fD ;D $_{\rm p}$;D 0 ;D $^{\circ}$;L; ; g verify a set of coupled linear integral equations which can be solved approximately by using the leading terms in a Sonine polynom ialexpansion. This solution provides explicit expressions for the transport coe cients in terms of the coe cients of restitution and the parameters of the mixture (m asses, sizes, and com position). The above expressions for mass and heat uxes can be de ned in a variety of equivalent

ways depending on the choice of driving forces used. For system s with elastic collisions, the speci c set of gradients contributing to each ux is restricted by uid symmetry, Onsager's relations (time reversal invariance), and the form of entropy production.¹⁸ In this case, one usual representation leads to the mass and heat uxes proportional to $(r_i)_T$ and rT, where i (de ned below) is the chem ical potential per unit mass. However, for inelastic system s only uid symmetry holds and so there is more exibility in representing the uxes and identifying the corresponding transport coe cients. In particular, a third contribution proportional to r papears in both uxes. Some care is required in comparing transport coe cients in di erent representations using di erent independent gradients for the driving forces.

The cooling rate to low est order in the gradients is $= _0 (x_1; p; T)$. There are no contributions to rst order in the gradient for the low density Boltzm ann equation. The general form including second order gradient contributions is displayed in Appendix A. These second order terms have been calculated for a one component gas⁴ and found to be very sm all. Here, these second order contributions to the cooling rate will be neglected.

Substitution of the N avier{Stokes constitutive equations, (8)-(10), into the exact balance equations, (4)-(7), gives the N avier{Stokes hydrodynam ic equations for a binary mixture

$$D_{t}x_{1} = \frac{m_{1}m_{2}n}{n^{2}m_{1}m_{2}}r \qquad \frac{m_{1}m_{2}n}{p}Drx_{1} + \frac{-}{p}D_{p}rp + \frac{-}{T}D^{0}rT ; \qquad (12)$$

$$(D_{t} +)p + \frac{5}{3}pr \quad u = \frac{2}{3}r \quad T^{2}D^{00}r x_{1} + Lrp + rT + \frac{2}{3}r \cdot u_{k} + r_{k}u \cdot \frac{2}{3} \cdot r \cdot u r \cdot u_{k}; \qquad (13)$$

$$(D_{t} +)T + \frac{2}{3}pr \qquad u = \frac{T}{n} \frac{m_{2}}{m_{1}m_{2}}r \qquad \frac{m_{1}m_{2}n}{m_{1}m_{2}}Drx_{1} + \frac{-D_{p}rp}{p}rp + \frac{-D_{p}r}{T}D^{0}rT + \frac{2}{3n}r \qquad T^{2}D^{0}rx_{1} + Lrp + rT + \frac{2}{3n}r \qquad ru_{k} + r_{k}u_{k} \qquad \frac{2}{3}kr \qquad uru_{k};$$
(14)

$$D_{t}u_{k} + {}^{1}r_{k}p = {}^{1}r_{k}r_{k}u_{k} + r_{k}u_{k} - \frac{2}{3}k_{k}r_{k}u_{k}$$
(15)

For the chosen set of elds n = p=T and $= p[(m_1 m_2)x_1 + m_2]=T$. These equations are exact to second order in the spatial gradients for a low density Boltzm ann gas.

A. Mass ux

The mass ux contains three transport coe cients, the di usion coe cient D, the pressure di usion coe cient D $_{\rm p}$, and the therm aldi usion coe cient D 0 . Explicit expressions for these were obtained in Ref. 12 using a rst Sonine approximation. D in ensionless forms are dened by

$$D = \frac{T}{m_{1}m_{2}} D; \quad D_{p} = \frac{nT}{0} D_{p}; \quad D^{0} = \frac{nT}{0} D^{0}; \quad (16)$$

#

Here, $_{0} = {p - n}_{12}^{2} v_{0}$, $_{12} = (_{1} + _{2})=2$, and $v_{0} = {p - 2T (m_{1} + m_{2})=m_{1}m_{2}}$ is a therm all velocity de ned in terms of the tem perature T of the mixture. The explicit forms are then

$$D = \frac{\theta}{\theta x_1} x_{1 1} + \frac{\theta}{\theta x_1} x_{1 p;T} + \frac{\theta}{\theta x_1} x_1 + \frac{\theta}{\theta x_1} x_{1 p;T} + \frac{\theta}{\theta x_1} + \frac{\theta}{\theta x_1} x_1 +$$

$$D_{p} = x_{1} \frac{(1+)}{1+} \frac{3}{2} + \frac{2}{2}^{1};$$
 (18)

$$D^{0} = \frac{1}{2} D_{p}$$
: (19)

In these equations,

$$_{1} = \frac{T_{1}}{T} = \frac{T_{1}}{1 + x_{1}(1)}; \quad _{2} = \frac{T_{2}}{T} = \frac{1}{1 + x_{1}(1)};$$
 (20)

where = $m_1 = m_2$ is the mass ratio, $i_j = m_i = (m_i + m_j)$; = $x_1 = x_2$, and = $T_1 = T_2$. The detailed forms for the temperature ratio; dimensionless collision rate, and dimensionless cooling rate are given in Appendix A. Since $j_1 = j$ and $r x_1 = r x_2$, it is expected that D should be symmetric with respect to interchange of particles 1 and 2 while D_p and D^0 should be antisymmetric. This can be easily verified by noting that $x_1 + x_2 = 1$. In the case of elastic collisions $i_j = 1$, = 0, = 1, and Eqs. (17) { (19) become

The case of easter contacting ij = 1, ij = 1, ij = 1, and ij = 1, and ij = 1, and ij = 1, ij

$$D = \frac{3}{81} \frac{1+}{12(1-)}; \quad D_{p} = x_{1} \frac{(1-)}{1+} D ; \quad D^{0} = 0:$$
(21)

These coincide with known results obtained for elastic collisions in the rst Sonine approximation.³ Recently, it has been shown that the estimate given by the rst Sonine approximation for the diusion coe cient D (in the very dilute concentration limit x_1 ! 0) compares quite well with M onte C arb simulations,¹⁴ except for the cases in which the gas particles are much heavier and/or much larger than in purities. For these extrem e cases, the second Sonine approximation to D in proves the accuracy of the kinetic theory results.¹⁴

B. Heat ux

The heat ux requires going up to the second Sonine approximation. The transport $coe cients D^{(0)}$, L, and appearing in the heat ux (9) are given by¹²

$$D^{00} = \frac{5}{2} \frac{n}{(m_1 + m_2)_0} \frac{x_1 \frac{3}{1}}{12} d_1^{00} + \frac{x_2 \frac{3}{2}}{21} d_2^{00} \frac{1}{12} \frac{2}{21} D ; \qquad (22)$$

$$L = \frac{5}{2} \frac{T}{(m_1 + m_2)_0} \frac{x_1 \frac{3}{1}}{12} + \frac{x_2 \frac{3}{2}}{21} + \frac{x_2 \frac{3}{2}}{12} - \frac{1}{12} \frac{2}{21} D_p ;$$
(23)

$$= \frac{5}{2} \frac{nT}{(m_1 + m_2)_0} \frac{x_1 \frac{3}{1}}{12} + \frac{x_2 \frac{3}{2}}{21} + \frac{x_2 \frac{3}{2}}{12} - \frac{1}{12} \frac{2}{21} D^0 ; \qquad (24)$$

where the expressions for the (dimensionless) Sonine coe cients $fd_i^{(0)}$; 'i; ig are displayed in Appendix A. In Eqs. (22){(24) it is understood that the coe cients D , D_p, and D⁰ are given by Eqs. (17){(19), respectively (rst Sonine approximation). As expected, our results show that D⁰ is antisymmetric with respect to the change 1 \$ 2 while L and are symmetric. Consequently, in the case of mechanically equivalent particles (m₁ = m₂ m, ₁ = ₂, _{ij}), the coe cient D⁰ vanishes.

An equivalent representation is given in terms of the heat ow J_q dened as

$$J_{q} \quad q \quad \frac{5}{2}T \prod_{i}^{X} \frac{j_{i}}{m_{i}} = q \quad \frac{5}{2}T \frac{m_{2}}{m_{1}m_{2}} j_{1}; \qquad (25)$$

where in the second equality use has been made of the requirem ent $j_1 = -j_2$. The difference between q and J_q is a heat ow due to diffusion. In addition, for elastic collisions, J_q is the function use conjugate to the temperature gradient in the form of the entropy production where the contribution coming from the mass ux couples only to the gradient of the chemical potentials. The therm alconductivity in a mixture is generally measured in the absence of diffusion, i.e., when $j_1 = 0$. To identify this coefficient, we have to express J_q in terms of j_1 , rT, and rp. The corresponding coefficient of rT defines the therm alconductivity.¹⁸ A coording to Eq. (8), the gradient of mode fraction r x_1 is

$$r x_1 = \frac{2}{m_1 m_2 nD} \dot{J}_1 = \frac{2}{m_1 m_2 p} \frac{D^0}{D} r T = \frac{2}{m_1 m_2 n p} \frac{D_p}{D} r p;$$
 (26)

The expression of J_q is obtained by substituting Eq. (9) into Eq. (25) and eliminating r x_1 by using the identity (26). Thus, the heat ow is given by

$$J_{q} = rT + \frac{p}{m_{1}m_{2}n^{2}} J_{l} \qquad L_{p}rp;$$
(27)

where

$$= \frac{{}^{2}\mathrm{T}^{2}}{{}^{m}_{1}{}^{m}_{2}{}^{p}} \frac{{}^{D}{}^{0}{}^{D}{}^{0}}{{}^{D}}; \qquad (28)$$

$$_{\rm T} = {\rm T} \frac{{\rm D}^{00}}{{\rm D}} - \frac{5}{2} \frac{{\rm n}}{{\rm m}_2} \, {\rm m}_1);$$
 (29)

$$L_{p} = L - \frac{{}^{2}T}{{n}^{2}m_{1}m_{2}} \frac{D}{D} \frac{{}^{0}D_{p}}{D};$$
(30)

As in the elastic case, the coe cient is the therm alconductivity while $_{\rm T}$ is called the therm al-di usion factor or D ufour coe cient. There is a new contribution proportional to r p not present in the elastic case that de nes the transport coe cient L $_{\rm p}$.

For elastic collisions, $L_p = 0^{19}$ and the expressions derived here for and $_T$ coincide with those obtained for a gasm ixture of elastic hard spheres.³ Furtherm ore, in the case of mechanically equivalent particles, the D ufour coe cient $_T$ vanishes as expected and the heat ow (27) can be written as

$$J_{q} = -rT - rn; \qquad (31)$$

where

$$- = + nL_{p} = \frac{25}{32} \frac{mT}{2} + \frac{1+c}{2}; \qquad (32)$$

$$-= TL_{p} = \frac{75}{32} \frac{T}{n} \frac{m T}{n}^{1=2} \frac{2}{3} \frac{2}{3} \frac{1+c}{2} + \frac{1}{3} \frac{c}{3} (2 3)^{1};$$
(33)

$$= \frac{1}{3}(1+) \quad 1 + \frac{33}{16}(1-) + \frac{19-3}{1024}c; \qquad (34)$$

$$c = \frac{32(1)(1 - 2^{2})}{81 - 17 + 30^{2}(1)}; \qquad = \frac{5}{12}(1 - 2^{2}) + \frac{3}{32}c \quad : \tag{35}$$

Note that in writing Eq. (31) use has been made of the relation rp = nrT + Trn. Equations (31){ (35) are the same as those obtained for the one component granular gas.⁴ This con rm s the relevant known limiting cases for the granular mixture results described here.

III. TRANSPORT COEFFICIENTS

The transport coe cients depend on m any parameters: fx $_1$; T;m $_1$ =m $_2$; $_1$ = $_2$; $_{11}$; $_{22}$; $_{12}$ g. This complexity exists in the elastic limit as well, so the primary new feature is the dependence on the coe cients of restitution $_{ij}$ being dierent from unity. To illustrate the dierences between granular and normal gases the transport coe cients are normalized to their values in the elastic limit. Then, the dependence on the overall temperature scales out. A lso, only the simplest case of a common coe cient of restitution ($_{11} = _{22} = _{12}$) and common size ! $_{1} = _{2} = 1$ is considered. This reduces the parameter set to three quantities: fm $_1$ =m $_2$; x₁; g.

In Figs. 1{6, we plot the above transport ∞ cients as functions of the ∞ cient of restitution for x $_1 = 0.2$, and several values of the mass ratio . It is understood that all ∞ cients have been reduced with respect to their elastic values, except in the cases of D⁰ and L_p since both ∞ cients vanish for elastic collisions. In these latter two

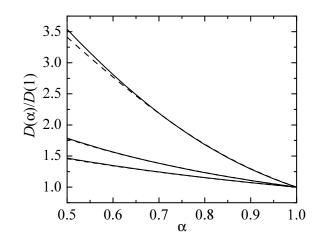


FIG.1: Plot of the reduced mutual di usion coe cient D ()=D (1) as a function of the coe cient of restitution for $x_1 = 0.2$, ! = 1 and = 0.5 (a), = 1 (b), and = 4 (c). The dashed lines correspond to the approximation $c_1 = c_2 = 0$.

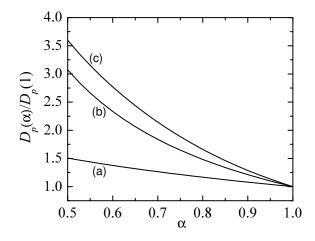


FIG.2: Plot of the reduced pressure diusion coe cient D $_{p}$ ()=D $_{p}$ (1) as a function of the coe cient of restitution for $x_{1} = 0.2$, ! = 1 and = 0.5 (a), = 2 (b), and = 4 (c).

cases, we have considered the reduced coe cients D⁰ de ned by Eq. (17) and $L_p = [(5=2)T_0 = (m_1 + m_2)]^1 L_p$. Figure 1 shows the mutual di usion coe cient as a function of for three mass ratios = 0.5;1; and 4. There is a monotonic increase of the coe cient with decreasing in all cases. Moreover, that e ect increases as the mass of the dilute species increases. This is consistent with an observed singular behavior in the extrem e case of tracer di usion for a massive particle.²⁰ The velocity distributions in a granular gas are no longer M axwellian,⁸ and the di erence is measured by the coe cients c_1 that appear in the expressions for the transport coe cients.¹² The dashed curves in Fig. 1 correspond to $c_1 = c_2$! 0, the M axwell limit. In this case it is seen that the distortion of the M axwellian is not very in portant for this transport coe cient (see how ever, discussion of Fig. 4 below). Figure 2 shows that the pressure di usion coe cient has a very sim ilar behavior. The therm ald i usion coe cient vanishes in the elastic limit and rem ains sm all and slightly negative when the dilute species has sm all m ass ratio, as illustrated in Fig. 3. How ever as the m ass ratio becomes large it becomes large and positive for strong dissipation. The e ect of di erent species tem peratures is also shown on this graph. The dashed curves correspond to setting = $T_1=T_2$! 1. This is seen to yield large errors, particularly in the case of large m ass ratio (tem perature di erences are greater for m echanically di erent particles), indicating the real quantitative e ect of two di erent species tem peratures in granular gases.

The therm al conductivity is shown in Fig. 4, with the same monotonic increase with increasing dissipation. The dashed lines $(c_i = 0)$ indicate a signi cant e ect of the distortion of the reference distribution function from its M axwellian form. P resumably, this is due to the fact that the therm al conductivity depends on a higher velocity moment than the mutual di usion coe cient D and is more sensitive to the larger distortions at higher velocities. We also observe that there is little mass dependence when the dilute species is lighter. However, when the dilute

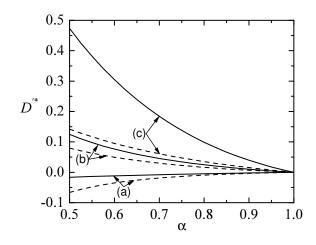


FIG.3: Plot of the reduced therm aldi usion ∞ e cient D⁰ () as a function of the ∞ e cient of restitution for $x_1 = 0.2$, ! = 1 and = 0.5 (a), = 2 (b), and = 4 (c). The dashed lines correspond to = 1.

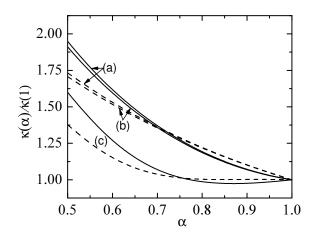


FIG. 4: Plot of the reduced thermal conductivity coe cient ()= (1) as a function of the coe cient of restitution for $x_1 = 0.2$, ! = 1 and = 0.5 (a), = 1 (b), and = 4 (c). The dashed lines correspond to the approximation $c_1 = c_2 = 0$.

species is more massive there is a signi cant decrease in the therm al conductivity, opposite to the case of di usion. In contrast, the D ufour coe cient does have a dependence on the mass ratio more like di usion (Fig. 5). Finally, the coe cient L $_{\rm p}$ is illustrated in Figure 6. Again there is weak dependence on the mass ratio until it becomes larger for the dilute species.

In sum m ary, the m ass and heat ux transport coe cients for a granularm ixture di er signi cantly from those for a norm algas m ixture even at m oderate dissipation. In m ost cases (therm alconductivity is an exception) the di erences increase with decreasing , depend weakly on the m ass ratio when the dilute species ($x_1 = x_2 < 1$) is lighter than the excess species ($m_1 = m_2$ 1) but increase signi cantly in the opposite case ($m_1 = m_2 > 1$).

IV. ONSAGER'S RECIPROCAL RELATIONS

In the usual language of the linear irreversible therm odynam ics for ordinary uids,¹⁸ the constitutive equations for the mass ux (8) and heat ow (27) is written

$$j_{i} = \sum_{j} L_{ij} \frac{r_{j}}{T} L_{iq} \frac{r_{T}}{T^{2}} C_{p} r p; \qquad (36)$$

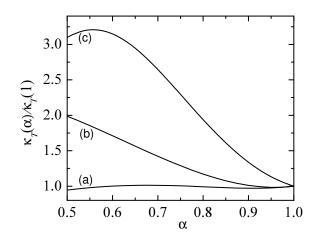


FIG.5: Plot of the reduced D ufour coe cient $_{T}$ () = $_{T}$ (1) as a function of the coe cient of restitution for $x_{1} = 0.2$, ! = 1 and = 0.5 (a), = 2 (b), and = 4 (c).

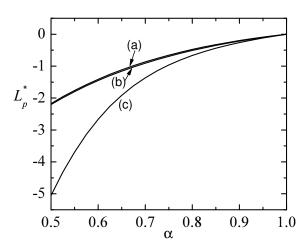


FIG.6: Plot of the reduced coe cient L $_{p}$ () as a function of the coe cient of restitution for $x_{1} = 0.2$, ! = 1 and = 0.5 (a), = 1 (b), and = 4 (c).

$$J_{q} = L_{qq}rT \sum_{i}^{X} L_{qi} \frac{r_{i}}{T} C_{p}^{0}rp; \qquad (37)$$

where

$$\frac{r_{i}}{T_{T}} = \frac{1}{m_{i}} r \ln (x_{i}p);$$
(38)

 $_{\rm i}$ being the chem ical potential per unit m ass. Here, the coe cients L $_{\rm ij}$ are the so-called O nsager phenom enological coe cients. For norm al uids, O nsager show ed 18 that time reversal invariance of the underlying m icroscopic equations of m otion im plies im portant restrictions on the above set of transport coe cients

$$L_{ij} = L_{ji}; \quad L_{iq} = L_{qi}; \quad C_p = C_p^0 = 0;$$
 (39)

The st two symmetries are called reciprocal relations as they relate transport coecients for dimensional processes. The last two are statements that the pressure gradient does not appear in any of the mass even though it is admitted by symmetry. Even for a one component mid, Onsager's theorem is significant as it leads to Fourier's law for the heat ow rather than (31), i.e. = 0. Since there is no time reversal symmetry for granular mids, Eqs. (39) cannot be expected to apply. However, since explicit expressions for all transport coecients are at hand, the quantitative extent of the violation can be explored.

To make connection with the previous sections it is rst necessary to transform Eqs. (36) { (38) to the variables x_1 ; p; T:Since $rx_1 = rx_2$, Eq. (38) in plies

$$\frac{(\mathbf{r}_{1})_{\mathrm{T}}}{\mathrm{T}} = \frac{n}{12} \mathbf{r} \mathbf{x}_{1} + \frac{n_{1}n_{2}}{n} (\mathbf{m}_{2} - \mathbf{m}_{1})\mathbf{r} \ln \mathbf{p} :$$
(40)

The coe cients L ij then can be easily obtained in terms of those of the previous sections. The result is

$$L_{11} = L_{12} = L_{21} = \frac{m_1 m_2 \ 1 \ 2}{2} D; \quad L_{1q} = TD^{0};$$
 (41)

$$L_{q1} = L_{q2} = \frac{T^{2}_{12}}{n} D^{00} - \frac{5}{2} \frac{T_{12}}{2} (m_{2} - m_{1})D; \quad L_{qq} = -\frac{5}{2} \frac{m_{2}}{m_{1}m_{2}} D^{0}; \quad (42)$$

$$C_{p} = \frac{-D_{p}}{p} = \frac{1}{p^{2}} (m_{2} - m_{1})D;$$
 (43)

$$C_{p}^{0} = L = \frac{5}{2} \frac{T}{p} \frac{m_{2}}{m_{1}m_{2}} C_{p} = \frac{n_{1}n_{2}}{np} T^{2} (m_{2} = m_{1}) D^{0}$$
: (44)

The Onsager's relation $L_{12} = L_{21}$ is already evident since the di usion coe cient D is symmetric under the change 1 \$ 2, as discussed following Eq. (20)

Im posing O nsager's relation $L_{1q} = L_{q1}$ yields

$$D^{0} = \frac{5}{2} \frac{n}{T} (m_2 m_1) D + \frac{n^2}{T_{12}} D^0;$$
(45)

while the condition $C_p = C_p^0 = 0$ leads to the following additional requirements

$$D_{p} = \frac{1}{3} (m_{2} m_{1})D; \qquad (46)$$

$$\frac{5}{2} \frac{T}{p} (m_1 \ m_2) \ \frac{n_1 n_2}{2} (m_2 \ m_1) D \ \frac{m_1 m_2}{m_1 m_2} D_p = pL \ \frac{n_1 n_2}{n} T^2 (m_2 \ m_1) D^{(0)}:$$
(47)

Since the relations (45) { (47) involve transport coe cients that have been determ ined in the sst Sonine approximation, we restrict here our discussion to this level of approximation. In this case, $d_i^0 = i = i = 0$ so that 0 nsager's theorem, Eqs. (45) { (47), gives the conditions

P (_{ij})
$$[1 \ 1 + (1 \ _2)] \frac{D}{D} + \frac{1}{5} \frac{(1 +)(1 +)}{D}_p = 0;$$
 (48)

$$Q(_{ij}) D_p X_1 \frac{(1)}{(1+)} D = 0;$$
 (49)

R (_{ij})
$$\frac{1+}{2}$$
 (₁ ₂)Q (_{ij}) = 0: (50)

In the elastic limit, the reduced coe cients D_p and D are given by Eq. (19) and these conditions are verified. Also, for mechanically equivalent particles with arbitrary , $_{i} = 1$ and D_p = 0 so that P() = Q() = R() = 0. Nevertheless, beyond these limit cases, Onsager's relations do not apply (as expected). At this macroscopic level the origin of this failure is due to the cooling of the reference state as well as the occurrence of different kinetic temperatures for both species. Figures 7, 8, and 9 show the dependence of the quantities P, Q, and R, respectively, on the (common) coe cient of restitution $_{ij}$ for mass ratios = 0.5;2; and 4.

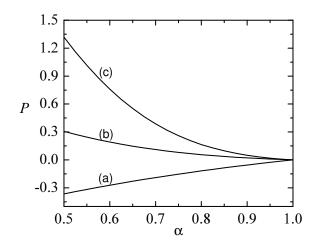


FIG.7: Plot of P () as a function of for $x_1 = 0.2$, ! = 1 and = 0.5 (a), = 2 (b), and = 4 (c).

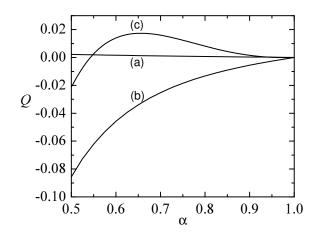


FIG.8: Plot of Q () as a function of for $x_1 = 0.2$, ! = 1 and = 0.5 (a), = 2 (b), and = 4 (c).

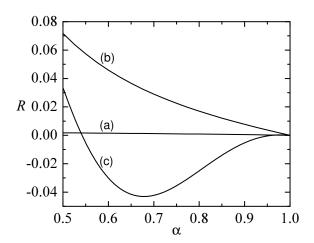


FIG.9: Plot of R () as a function of for $x_1 = 0.2$, ! = 1 and = 0.5 (a), = 2 (b), and = 4 (c).

In contrast to norm al uids, the Navier{Stokes hydrodynam ic equations (12){ (15) have non-trivial solutions even for spatially hom ogeneous states,

$$\mathfrak{Q}_{\mathsf{t}} \mathbf{x}_{1\mathsf{H}} = \mathbf{0} = \mathfrak{Q}_{\mathsf{t}} \mathbf{u}_{\mathsf{H}} \cdot; \tag{51}$$

$$[0_t + (x_{1H}; T_H; p_H)]T_H = 0; \qquad [0_t + (x_{1H}; T_H; p_H)]p_H = 0:$$
(52)

where the subscript H denotes the hom ogeneous state. Since the dependence of the cooling rate $(x_{1H}; T_H; p_H)$ on $x_{1H}; T_H; p_H$ is known (see Appendix A), these rst order nonlinear equations can be solved for the time dependence of the hom ogeneous state. The result is the familiar Ha 's law cooling law for T (t) at constant density.². As discussed above, each species temperature also has the same time dependence but each with a di erent value⁸ In this section, the hydrodynam ics for sm all initial spatial perturbations of this hom ogeneous cooling state (HCS) is discussed. For norm all uids such perturbations decay in time according to the hydrodynam ic modes of di usion (shear, therm al, m ass) and damped sound propagation. The analysis is for xed coe cients of restitution di erent from unity in the long wavelength limit. It will be seen here that the corresponding modes for a granular uid are then quite di erent from those for a norm all uid. An alternative analysis with xed long wavelength and coe cient of restitution approaching unity leads to usual norm all uid modes. Thus, the nature of hydrodynam ic modes is non uniform with respect to the inelasticity and the wavelength of the perturbation.

Let y(r;t) = y(r;t) $y_{i}(t)$ denote the deviation of $fx_{1};u;T;pg$ from their values in the HCS. If the initial spatial perturbation is su ciently small, then for some initial time interval these deviations will remain small and the hydrodynamic equations (12){(15) can be linearized with respect to y(r;t). This leads to partial di erential equations with coe cients that are independent of space but which depend on time since the HCS is cooling. As in the one component case,^{4,21} this time dependence can be eliminated through a change in the time and space variables, and a scaling of the hydrodynamic elds. We introduce the following dimensionless space and time variables:

$$= \int_{0}^{2} dt^{0}_{H} (t^{0}); \quad r^{0} = r = '_{H}; \qquad (53)$$

where $v_{0H} = {}^{p} \frac{2}{2T_{H}} (m_{1} + m_{2}) = m_{1}m_{2}$ is the therm alvelocity introduced above, ${}^{h}_{H} = 1 = {}^{p} - n_{H} {}^{2}_{12}$ is an elective mean free path, and ${}_{H}(t) = v_{0H}(t) = {}^{h}_{H}$ is the elective collision frequency. The dimensionless time scale is therefore an average number of collisions up to the time t. A set of Fourier transformed dimensionless variables are then de ned by

$$y_k$$
 () = $dr^0 e^{ik r^0} y$ (r^0 ;); (54)

$$_{k}() = \frac{x_{1k}()}{x_{1H}}; \quad w_{k}() = \frac{u_{k}()}{v_{0H}()};$$
(55)

$$_{k}() = \frac{T_{k}()}{T_{H}()}; \quad _{k}() = \frac{p_{k}()}{p_{H}()}:$$
 (56)

In term s of these variables the linearized hydrodynam ic equations for the set f $_k$; w_k ; $_k$; $_k$ g separate into a degenerate pair of equations for the two transverse velocity components w_k ? (orthogonal to k)

$$\frac{0}{2} - \frac{1}{2} + k^2 w_{k?} = 0; (57)$$

and a coupled set of equations for k; k; k, and the longitudinal velocity component $w_{k \dagger i}$ (parallel to k)

$$\frac{(l)}{(l)} = M^{(0)} + ikM^{(1)} + k^2M^{(2)} z_k$$
(); (58)

where now z_k () denotes the four variables $k; k; k; w_{k j j}$. The matrices in this equation are

$$M^{(0)} = \begin{cases} 0 & 0 & 0 & 0 & 1 \\ B & x_{1} & \frac{\theta}{\theta x_{1}} & _{T,p} & \frac{1}{2} & 0 & C \\ B & x_{1} & \frac{\theta}{\theta x_{1}} & _{T,p} & \frac{1}{2} & 0 & C \\ 0 & 0 & 0 & \frac{1}{2} \end{cases}$$
(59)

$$M^{(1)} = \begin{bmatrix} 0 & 0 & 0 & 0 & 1 \\ B & 0 & 0 & 0 & \frac{2}{3} & C \\ 0 & 0 & 0 & \frac{5}{3} & A \end{bmatrix};$$
(60)

$$M^{(2)} = \begin{bmatrix} 0 & \frac{1}{2} \frac{x_1 + x_2}{1 +} D & \frac{1}{2x_1} \frac{x_1 + x_2}{1 +} D^0 & \frac{1}{2x_1} \frac{x_1 + x_2}{1 +} D_p & 0 \end{bmatrix} \\ M^{(2)} = \begin{bmatrix} B \\ 0 & x_1 & \frac{2}{3} D^0 & \frac{1}{2(1 +)} D & \frac{1}{2(1 +)} D^0 & \frac{2}{3} & \frac{2}{3} L + \frac{1}{2(1 +)} D_p & 0 & C \\ & \frac{2}{3} x_1 D^0 & \frac{2}{3} & \frac{2}{3} L & 0 & A \end{bmatrix}$$
(61)

In these equations, $x_i = n_{iH} = n_H$, $= _H = _H$ and the reduced transport coe cients D , D , and D ⁰ are given by Eqs. (17) { (19), respectively. Moreover, the reduced N avier{Stokes transport coe cients are

$$= \frac{H}{H V_{0H}^{2}};$$
(62)

$$D^{00} = \frac{H^{2} T_{H} D^{00}}{n_{H} v_{0H}^{2}}; \quad L = \frac{H^{2} L}{v_{0H}^{2}}; \quad = \frac{H^{2}}{n_{H} v_{0H}^{2}}; \quad (63)$$

where $_{\rm H}$ = m $_1n_{1\rm H}$ + m $_2n_{2\rm H}$.

It is instructive to consider rst the solutions to these equations in the extrem e long wavelength $\lim it, k = 0$. In this case, the eigenvalues or hydrodynam ic modes are given by

$$s_{?} = \frac{1}{2}$$
; $s_{n} = 0;0; \frac{1}{2}; \frac{1}{2};$ (64)

where s_n refers to the longitudinalm odes. Two of the eigenvalues are positive, corresponding to grow the of the initial perturbation in time. Thus, some of the solutions are unstable. The two zero eigenvalues represent marginal stability solutions, while the negative eigenvalue gives stable solutions. For general initial perturbations all modes are excited. These modes correspond to evolution of the uid due to uniform perturbations of the HCS, i.e. a global change in the HCS parameters. The unstable modes are seen to arise from the initial perturbations $w_{k?}$ (0) or w_{kjj} (0). The marginal modes correspond to changes in the composition at xed pressure, density, and velocity, and to changes in $_k$ at constant composition and velocity. The decaying mode corresponds to changes in the tem perature or pressure for $_k = _k$. The unstable modes may appear trivial since they are due entirely to the norm alization of the uid velocity by the time dependent them al velocity. How ever, this norm alization is required by the scaling of the entire set of equations to obtain time independent coe cients.

At nite wave vectors, these instabilities give rise to real growth of spatial perturbations. The linear growth of the transverse modes is simply given by

$$w_{k?}() = w_{k?}(0) \exp(\frac{1}{2} \qquad k^2)$$
: (65)

The instability for the two shearm odes is removed at su ciently large $k > k_{2}^{\circ}$, where

$$k_{2}^{c} = \frac{1}{2}$$
: (66)

The wave vector dependence of the remaining four modes is more complex. This is illustrated in Fig. 10 showing the real parts of the modes s (k) for $_{ij} = 0.9$; $_{1} = _{2} = 1$, $x_{1} = 0.2$, and $m_{1} = m_{2} = 4$. The k = 0 values are those of (64), corresponding to six hydrodynam ic modes with two di erent degeneracies. The shear mode degeneracy remains at nite k but the other is removed at any nite k. At su ciently large k a pair of realmodes become e equal and become a complex conjugate pair at all larger wave vectors, like a sound mode. The smaller of the unstable modes is that associated with the longitudinal velocity, which couples to the scalar hydrodynam ic elds. It becomes negative at a wave vector smaller than that of Eq. (66) and gives the threshold for development of spatial instabilities.

The results obtained here for the m ixture show no new surprises relative to the earlier work for a one component gas,^{4,21} with only the addition of the stable mass di usion mode. Of course, the quantitative features can be quite di erent since there are additional degrees of freedom with the parameter set $fx_1;T;m_1=m_2; 1=2; i_jg:A$ lso, the manner in which these linear instabilities are enhanced by the nonlinearities may be di erent from that for the one component case.

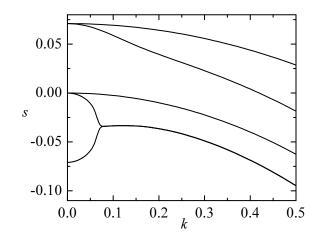


FIG.10: Dispersion relations for = 0.9, $x_1 = 0.2$, ! = 1 and = 4.

VI. SUMMARY AND DISCUSSION

The N avier{Stokes order hydrodynam ic equations have been discussed for a low density granular binary m ixture. The form of the momentum ux is the same as for a one component gas, with only the value of the viscosity changed (see Appendix A). Since the dependence of the viscosity on the parameters of the mixture has been widely explored in a previous paper,¹³ attention has been focused here on the mass and heat uxes and their associated transport coe cients. There is no phenom enology involved as the equations and the transport coe cients have been derived system atically from the inelastic Boltzm ann equation by the Chapman-Enskog procedure. Consequently, there is no a priori limitation on the degree of inelasticity, size and mass ratios, or composition. For practical purposes, the integral equations determ ining the transport coe cients have been solved by truncated expansions in Sonine polynom ials. This is expected to fail at extrem e values of size or mass ratio,^{13,14} but the results are quite accurate otherw ise.

The hydrodynam ic equations are the same as for a norm algas, except for a sink in the energy equation due to granular cooling, and additional transport coe cients in the mass and heat ux constitutive equations. The latter arise because the usual restrictions of irreversible therm odynam ics no longer apply. These restrictions include O nsager reciprocal relations am ong various transport coe cients, and the extent to which these are violated has been dem onstrated in Section 4. It has been veri ed that the results described here reduce to those for a norm alm ixture in the elastic lim it,³ and to those for a one component granular gas⁴ when the species are mechanically identical.

As is the case for a norm algas, the hydrodynam ic elds include only the globaltem perature even though two species tem peratures can be de ned. For a norm algas the species tem peratures rapidly approach the global tem perature due to equipartition. For the granular gas the species tem peratures approach di erent values, but with the same time dependence as the global tem perature. The transport coe cients have an additional dependence on the com position due to this time independent ratio of species tem peratures. This has been illustrated in Fig. 3 for the therm ald i usion coe cient, where the e ect is seen to be large for large m ass ratio (im plying very di erent species tem peratures. G enerally, it was seen that the deviation due to inelasticity is enhanced for greater m echanical di erences between the species.

The linear equations for small perturbations of the special hom ogeneous cooling solution to the hydrodynamic equations were obtained and discussed. In order to characterize the solutions in terms of modes, it is necessary to introduce dimensionless elds so that the time dependence of the reference HCS is eliminated. The resulting equations exhibit a long wavelength instability for three of the modes. This is quite similar to the case of a one component granular gas,^{4,21} and in fact the same modes are unstable here. The additional di usion mode for two species behaves as for a norm all uid. The consequences of this instability for a binary mixture were not studied here. This entails an analysis of the dominant nonlinearities which has not been performed as yet. Since there are additional degrees of freedom would be interesting to see if the density clustering that occurs for a one component system is more complex here (e.g., species segregation).

A cknow ledgm ents

Partial support of the M inisterio de Ciencia y Tecnolog a (Spain) through G rant No. FIS2004-01399 (partially nanced by FEDER funds) in the case of V.G. and ESP2003-02859 (partially nanced by FEDER funds) in the case of JM M. is acknow ledged. V.G. also acknow ledges support from the European Community's Hum an Potential Program m e HPRN-CT-2002-00307 (DYGLAGEMEM).

APPENDIX A: SOME EXPLICIT EXPRESSIONS

N avier{Stokes hydrodynam ics retains term s up through second order in the gradients. A s a scalar, the cooling rate has the most general form at this order given by

$$= _{0} + _{u}r \quad u +_{x}r^{2}x_{1} + _{T}r^{2}T + _{p}r^{2}p + _{TT}(rT)^{2} + _{xx}(rx_{1})^{2} + _{pp}(rp)^{2} + _{Tx}(rT) \quad (r_{1}) + _{Tp}(rT) \quad (rp) + _{px}(rp) \quad (r_{1}) + _{uu}(r_{1}u_{j})(r_{1}u_{j}):$$
(A1)

For a low density gas the rst order gradient term vanishes,⁴ $_{u} = 0$. However, for higher densities $_{u}$ is di erent from zero.²² The second order terms have been left in plicit in equations (13) and (14) for the tem perature and the pressure. As noted in the text, these second order terms have been calculated for a one component uid⁴ and found to be very small relative to corresponding terms from the uxes. Consequently, they have been neglected in the linearized hydrodynam ic equations (58).

1. M ass ux param eters

The transport coe cients are expressed in terms of a number of dimensionless parameters. For completeness, they are listed here. In general they depend on the reference distribution functions in the Chapman (Enskog expansion, which are not M axwellians.⁸ The deviation of the reference distributions from their M axwellian forms is measured by the cum ulants c_i .⁸ As shown in Sec. III, while the in uence of these coe cients on the transport coe cients is not quite important in the case of the coe cients associated with the mass ux (see Fig. 1, for example), not happens the same in the case of the heat ux (see Fig. 4, for example) where the in uence of c_i is not negligible for strong dissipation. However, in order to o er a simplie of theory the parameters given in this Appendix have neglected the corrections due to the cum ulants c_i . The full expressions for the transport coe cients can be found in Ref. 12.

The tem perature ratio $= T_1=T_2$ is determined from the condition

$$_{1} = _{2} = ;$$
 (A2)

where the dimensionless cooling rate, i = i = 0 (0 is the average frequency de ned below (16)) is

$${}_{1} = \frac{2^{p}}{3} \frac{1}{2} - \frac{1}{12} \left[{}^{2}x_{1} \right]_{1}^{1=2} 1 \left[{}^{2}x_{1} \right]_{1}^{1=2} + \frac{4^{p}}{3} \frac{1}{x_{2}} \left[{}^{2}x_{2} \right]_{1}^{1=2} \left[(1 + 12) \right]_{2}^{1=2} \left[{}^{2}x_{2} \right]_{1}^{1=2} \left[(1 + 12) \left[(1 + 12) \right]_{1}^{1=2} \right]_{1}^{1=2} \left[(1 + 12) \left[(1 + 12) \right]_{1}^{1=2} \right]_{1}^{1=2} \left[(1 + 12) \left[(1 + 12) \right]_{1}^{1=2} \right]_{1}^{1=2} \left[(1 + 12) \left[(1 + 12) \right]_{1}^{1=2} \right]_{1}^{1=2} \left[(1 + 12) \left[(1 + 12) \right]_{1}^{1=2} \right]_{1}^{1=2} \left[(1 + 12) \left[(1 + 12) \right]_{1}^{1=2} \right]_{1}^{1=2} \left[(1 + 12) \left[(1 + 12) \right]_{1}^{1=2} \right]_{1}^{1=2} \left[(1 + 12) \left[(1 + 12) \right]_{1}^{1=2} \right]_{1}^{1=2} \left[(1 + 12) \left[(1 + 12) \right]_{1}^{1=2} \right]_{1}^{1=2} \left[(1 + 12) \left[(1 + 12) \right]_{1}^{1=2} \right]_{1}^{1=2} \left[(1 + 12) \left[(1 + 12) \right]_{1}^{1=2} \right]_{1}^{1=2} \left[(1 + 12) \left[(1 + 12) \right]_{1}^{1=2} \right]_{1}^{1=2} \left[(1 + 12) \left[(1 + 12) \right]_{1}^{1=2} \right]_{1}^{1=2} \left[(1 + 12) \left[(1 + 12) \right]_{1}^{1=2} \right]_{1}^{1=2} \left[(1 + 12) \left[(1 + 12) \right]_{1}^{1=2} \right]_{1}^{1=2} \left[(1 + 12) \left[(1 + 12) \right]_{1}^{1=2} \right]_{1}^{1=2} \left[(1 + 12) \left[(1 + 12) \right]_{1}^{1=2} \right]_{1}^{1=2} \left[(1 + 12) \left[(1 + 12) \right]_{1}^{1=2} \left[(1 + 12) \left[(1 + 12) \right]_{1}^{1=2} \right]_{1}^{1=2} \left[(1 + 12) \left[(1 + 12) \right]_{1}^{1=2} \left[(1 + 12) \left[(1 + 12) \right]_{1}^{1=2} \left[(1 + 12) \left[(1 + 12) \right]_{1}^{1=2} \left[(1 + 12) \left[(1 + 12) \right]_{1}^{1=2} \left[(1 + 12) \left[(1 + 12) \right]_{1}^{1=2} \left[(1 + 12) \left[(1 + 12) \right]_{1}^{1=2} \left[(1 + 12) \left[(1 + 12) \right]_{1}^{1=2} \left[(1 + 12) \left[(1 + 12) \right]_{1}^{1=2} \left[(1 + 12) \left[(1 + 12) \left[(1 + 12) \right]_{1}^{1} \right]_{1}^{1=2} \left[(1 + 12) \left[(1$$

The expression for $_2$ can be easily obtained by interchanging $1 \$ 2. Here, $_1 = 1 = (_{21 \ 1}), _2 = 1 = (_{12 \ 2}), _{ij} = m_i = (m_i + m_j), = x_1 = x_2, \text{ and } = _{1 = 2} = =$. The temperature ratios $_i$ are related to the temperature ratio through Eqs. (20). In the quasielastic limit ($_{ij}$ 1), the temperature ratio has the simple form

$$! 1 + \frac{1}{2 \mu^{2} 21} f(_{12}x_{1} _{21}x_{2}) (1 _{12}) + \frac{1}{p \frac{1}{2} \frac{22}{12}} \frac{2}{12} x_{2}^{p} \frac{1}{12} (1 _{22}) \frac{11}{12} x_{1}^{p} \frac{2}{21} (1 _{11}) : \qquad (A4)$$

In this lim it, the tem perature ratio is a linear function of the hydrodynam ic eld x_1 . The dimensionless frequency appearing in the expressions of the transport coe cients associated with the mass ux is

$$= \frac{4}{3} 21 \frac{1+}{1+} \frac{1+}{2} 2^{1=2} (1+1_2):$$
 (A5)

The cooling rate and frequency are also functions of the hydrodynamic eld x_1 . However, all the parameters above are independent of the tem perature and density.

2. Heat and m om entum ux param eters

As in the last section e ects due to the distortion of the reference M axwellian are neglected. In the case of the heat ux q, Eq. (9), the transport coe cients D⁰⁰, L, and are given by Eqs. (22) { (24), respectively. By using m atrix notation, the (dimensionless) Sonine coe cients d¹⁰, '_i, and _i verify the coupled set of six equations¹²

$$_{0}X \quad _{0} = Y \quad : \tag{A 6}$$

where X \circ is the column matrix

∘ is the m atrix

and

$$X = \begin{bmatrix} 0 & d_1^{00} & 1 \\ B & d_2^{00} & C \\ B & 1 & C \\ B & 2 & C \\ 0 & 1 \\ 2 & A \end{bmatrix}$$
(A 7)

The column matrix Y has the elements

$$Y_{1} = D \qquad _{12} \qquad \frac{1}{x_{1} \frac{2}{1}} \qquad \frac{1}{\frac{2}{1}} \quad \frac{\theta_{1}}{\theta_{x_{1}}} \quad _{p;T} ; \qquad Y_{2} = D \qquad _{21} \qquad \frac{1}{x_{2} \frac{2}{2}} \qquad \frac{1}{\frac{2}{2}} \quad \frac{\theta_{2}}{\theta_{x_{1}}} \quad _{p;T} ; \qquad (A 9)$$

$$Y_3 = D_p \ _{12} \ \frac{1}{x_1 \ _1^2}$$
; $Y_4 = D_p \ _{21} \ \frac{1}{x_2 \ _2^2}$; (A 10)

$$Y_5 = \frac{1}{1} + D^0$$
 12 $\frac{1}{x_1 \frac{2}{1}}$; $Y_6 = \frac{1}{2}$ D^0 21 $\frac{1}{x_2 \frac{2}{2}}$: (A11)

The dimensionless collision integrals $_{12}$, $_{11}$, and $_{12}$ are given, respectively, by

$${}_{12} = \frac{4}{3} \left[\frac{21}{2} - \frac{1}{12} \right]_{12} \left[\frac{1}{12} - \frac{3}{1} \right]_{12} \left[\frac{2}{11} \right]_{12} \left[\frac{2}{11} \right]_{12} \left[\frac{1}{12} - \frac{1}{12} \right]_{12} \left[$$

$$_{12} = \frac{2}{15} x_2 \frac{\frac{2}{21}}{12} (1 + \frac{1}{12}) \frac{1}{\frac{2}{2} (1 + \frac{1}{2})} = F + 5 \frac{1 + \frac{2}{2}}{2} B :$$
 (A 14)

In the above equations we have introduced the quantities²³

$$A = 5(2_{12} + 2) + 21(1 + 2) 5(1_{12}) 2(7_{12} + 11)_{12_{1}}^{1} + 18_{12_{1}}^{2} + 22_{12}^{2} 2_{12}^{2} 3_{12} + 4_{1}^{1}(1 + 2)^{2} 5_{2_{1}}^{1}(1 + 2)$$
(A15)

$$B = 5(2_{12} + 2_{1}) + 2_{1}(1_{1} + 2_{2}) 5(1_{12}) + 2(7_{12} + 11)_{12_{2}}^{1}$$

$$18_{12_{2}}^{2} + 2_{21_{2}}^{2} + 2_{12_{2}}^{2} + 3_{12_{2}} + 4_{2_{2}}^{1}(1_{1} + 2_{2})^{2} + 5(1_{1} + 2_{2})$$
(A16)

$$E = 2 \frac{2}{21} \frac{1}{1}^{2} (1 + 2)^{2} 2 \frac{2}{12} 3_{12} + 4 (5_{1} + 8_{2})$$

$$\frac{21(1 + 2)}{212} \frac{2}{12} \frac{1}{1}^{2} (5_{1} + 8_{2}) (7_{12} - 11) + 2 \frac{1}{2} \frac{1}{1} (29_{12} - 37) - 25(1 - 12)$$

$$+ 18 \frac{2}{12} \frac{1}{1}^{2} (5_{1} + 8_{2}) + 2 \frac{1}{12} \frac{1}{1} (25_{1} + 66_{2})$$

$$+ 5 \frac{1}{2} \frac{1}{1} (11 + 6_{2}) - 5(1 + 2) \frac{1}{2} \frac{2}{2} (5_{1} + 6_{2})$$
(A17)

$$F = 2 \frac{2}{21} \frac{2}{2} (1 + 2)^{2} 2 \frac{2}{12} 3_{12} + 4 (8_{1} + 5_{2})$$

$$= 2 \frac{2}{21} \frac{2}{2} (1 + 2)^{2} 2_{12} \frac{2}{2} (8_{1} + 5_{2}) (7_{12} - 11) 2_{12} \frac{1}{2} (29_{12} - 37) + 25(1 - 12)$$

$$= 18 \frac{2}{12} \frac{2}{2} (8_{1} + 5_{2}) 2_{12} \frac{1}{2} (66_{1} + 25_{2})$$

$$= 5 \frac{1}{2} \frac{1}{2} (6_{1} + 11_{2}) 5(1 + 2) \frac{1}{2} (6_{1} + 5_{2})$$
(A18)

Here, $_{12} = _{12 2} _{21 1}$. The corresponding expressions for $_{21}$, $_{22}$, and $_{21}$ can be inferred from Eqs. (A 12) { (A 18) by interchanging 1 \$ 2. For elastic collisions, the expressions (A 12) { (A 18) reduce to those obtained for hard sphere mixtures.²⁴

The solution to Eq. (A 6) is

$$X = {}^{1} {}_{0} Y \circ :$$
 (A 19)

This relation provides an explicit expression for the coe cients d_i^{00} , 'i, and i in terms of the coe cients of restitution and the parameters of the mixture. Their explicit forms are

$$d_{1}^{00} = \frac{1}{2} \left[2 \left[2 \right]_{12} Y_{2} + Y_{1} \left(2 \right]_{22} + 3 \right] \left[2 \right]_{12} \left[2 \right]_{11} \left[2 \right]_{11} + 2 \left(2 \right]_{11} + 2 \right]_{22} + 2 \left(2 \right]_{11} + 2 \left(2 \right)_{11} + 2 \right)_{12} + 2 \left(2 \right)_{12} + 2$$

$$Y_{1} = \frac{1}{2} 2Y_{3} 2(_{12} 2_{1} _{11} 2_{2}) 2_{2} + (7 _{11} 2_{2} _{5} _{12} 2_{1} + 2 _{22} ^{2} _{22} _{6} _{11} _{7} _{22} + 6 ^{2}) + 2Y_{4} _{12} 2 _{12} _{21} 2_{11} _{22} + 2 (_{11} + _{22}) ^{2} + 2Y_{5} 2 _{12} _{21} + _{22} (2 _{22} _{7}) + 6 ^{2} 2 _{12} Y_{6} [2(_{11} + _{22}) _{7}];$$
(A 21)

where

$$= 4(_{12} _{21} _{11} _{22}) + 6 (_{11} + _{22}) 9^{2} _{12} _{21} _{11} _{22} + 2 (_{11} + _{22}) 4^{2} : (A 23)$$

The expressions for $d_2^{(0)}$, c_2 , and c_2 can be obtained from Eqs. (A 20) { (A 22) by setting 1 \$ 2. From the above expressions one can easily get the transport coe cients D⁰, L and from Eqs. (22) { (24), respectively. They are functions of x_1 but independent of tem perature and pressure.

$$P_{k'} = p_{k'}$$
 $r_{u} + r_{k} u + \frac{2}{3} k' r u;$ (A 24)

where is the shear viscosity coe cient. Its expression can be written as ¹²

$$= \frac{nT}{0} x_1 \frac{2}{1} + x_2 \frac{2}{2} z; \qquad (A 25)$$

w ith

$$_{1} = \frac{2 \ _{2} (2 \ _{22}) \ _{4} \ _{1} \ _{12}}{1 \ _{2} [\ ^{2} \ 2 \ (\ _{11} + \ _{22}) + 4 (\ _{11} \ _{22} \ _{12} \ _{21})]};$$
 (A 26)

$${}_{2} = \frac{2 {}_{1} (2 {}_{11}) 4 {}_{2} {}_{21}}{1 {}_{2} [{}^{2} 2 ({}_{11} + {}_{22}) + 4 ({}_{11} {}_{22} {}_{12} {}_{21})]};$$
(A 27)

The dimensionless quantities ii are given by^{12,13}

$$\begin{array}{rcl} 11 & = & \frac{16}{5^{9}} \underbrace{x_{1}}_{2} & \frac{1}{12} & 1 & \frac{1}{4} \begin{pmatrix} 1 & 11 \end{pmatrix}^{2} \\ & + \frac{8}{15} \underbrace{x_{2}}_{21} \begin{pmatrix} 1 + & 12 \end{pmatrix} \underbrace{x_{2}}_{1}^{3=2} \underbrace{x_{2}}_{1}^{1=2} & \frac{1}{6} \underbrace{x_{2}}_{1} \begin{pmatrix} 1 & 2 & 21 & 1 \end{pmatrix} \begin{pmatrix} 1 + & 2 \end{pmatrix}^{1=2} \\ & + \frac{3}{2} \underbrace{x_{1}}_{1} \underbrace{x_{2}}_{1} \begin{pmatrix} 1 + & 2 \end{pmatrix}^{1=2} \begin{pmatrix} 3 & 12 \end{pmatrix} + 5 \underbrace{x_{1}}_{1} \begin{pmatrix} 1 + & 2 \end{pmatrix}^{1=2} ; \end{array}$$

$${}_{12} = \frac{8}{15} \mathbf{x}_2 \frac{\frac{2}{21}}{12} (1 + {}_{12}) \frac{3=2}{1} \frac{1=2}{6} \frac{h}{6} \frac{2}{2} ({}_{12} \frac{2}{2} - {}_{21} \frac{1}{1}) ({}_{1} + {}_{2}) \frac{1=2}{1} + \frac{3}{2} \frac{2}{21} \frac{2}{2} ({}_{1} + {}_{2})^{1=2} (3 - {}_{12}) \frac{5}{2} \frac{1}{2} ({}_{1} + {}_{2}) \frac{1=2}{1=2} :$$
(A 29)

The corresponding expressions for $_{22}$ and $_{21}$ can be inferred from Eqs. (A 26) and (A 27) by interchanging 1 \$ 2.

The program for calculating the cooling rates, the tem perature ratio and the transport coe cients of the binary mixture can be obtained on request from the authors.

E-m ail: vicenteg@ unex.es

^y E-mail: jmm@unex.es

- ^z E-m ail: dufty@physu .edu
- ¹ A. Goldshtein and M. Shapiro, \M echanics of collisional motion of granular materials. Part 1. General hydrodynamic equations," J.Fluid M ech. 282, 41 (1995); J.J.Brey, J.W. Duffy, and A. Santos, \D issipative dynamics for hard spheres," J. Stat. Phys. 87, 1051 (1997).
- ² N.V.Brilliantov and T.Poschel, K inetic Theory of Granular Gases (Oxford University Press, Oxford, 2004).
- ³ S.Chapm an and T.G.Cow ling, The M athem atical Theory of Nonuniform Gases (Cam bridge University Press, Cam bridge, 1970).
- ⁴ J.J.Brey, J.W. Dufty, C.S.K in, and A.Santos, \Hydrodynam ics for granular ow at low density," Phys.Rev.E 58, 4638 (1998); J.J.Brey and D.Cubero, \Hydrodynam ic transport coe cients of granular gases," in Granular Gases in Lectures Notes in Physics, edited by T.Poschel and S.Luding (Springer, Berlin, 2001), p. 59.
- ⁵ See for instance, J. J. Brey, M. J. Ruiz-M ontero, and D. Cubero, \O n the validity of linear hydrodynamics for low-density granular ows described by the Boltzm ann equation," Europhys. Lett. 48, 359 (1999); J. J. Brey, M. J. Ruiz-M ontero, D. Cubero, and R. G arc a-Rojo, \Self-di usion in freely evolving granular gases," Phys. Fluids 12, 876 (2000); V. G arzo and J. M. M ontanero, \Transport coe cients of a heated granular gas," Physica A 313, 336 (2002); J. M. M ontanero, A. Santos, and V. G arzo, \D SM C evaluation of the N avier-Stokes shear viscosity of a granular uid," in Rare ed G as D ynam ics 24, edited by M. C apitelli (A IP C onference P roceedings, 72, 2005), p. 803.

- ⁶ J.T. Jenkins and F.M ancini, \K inetic theory for binary m ixtures of sm ooth, nearly elastic spheres," Phys. Fluids A 1, 2050 (1989); P. Zam ankhan, \K inetic theory for multicom ponent dense m ixtures of slightly inelastic spherical particles," Phys. Rev. E 52, 4877 (1995); B. Amarson and J. T. W illits, \Thermal di usion in binary mixtures of sm ooth, nearly elastic spheres with and without gravity," Phys. Fluids 10, 1324 (1998); J.T.W illits and B.A marson, \K inetic theory of a binary m ixture of nearly elastic disks," Phys. Fluids 11, 3116 (1999); M. A lam, J. T. W illits, B. A marson, and S. Luding, \K inetic theory of a binary mixture of nearly elastic disks with size and mass disparity, "Phys. Fluids 14, 4085 (2002); B. A marson and J.T. Jenkins, \B inary m ixtures of inelastic hard spheres: Sim pli ed constitutive theory," Phys. Fluids 16, 4543 (2004.)
- M. Lopez de Haro, E.G. D. Cohen, and J.M. Kincaid, \The Enskog theory form ulticom ponent mixtures. I. Linear response theory," J.Chem . Phys. 78, 2746 (1983).
- ⁸ V.Garzo and J.W.Duffy, \Hom ogeneous cooling state for a granular mixture," Phys.Rev.E 60, 5706 (1999).
- ⁹ See for instance, J.M. Montanero and V.Garzo, \Monte Carlo simulation of the homogeneous cooling state for a granular mixture," Granular Matter 4, 17 (2002); A. Barrat and E. Trizac, \Lack of energy equipartition in hom ogeneous heated binary granular m ixtures," Granular M atter 4, 57 (2002); R.C lelland and C.M. H renya, \Simulations of a binary-sized mixture of inelastic grains in rapid shear ow," Phys. Rev. E 65, 031301 (2002); S. R. Dahl, C. M. Hrenya, V. Garzo, and J.W. Duffy, \K inetic temperatures for a granular mixture," Phys. Rev. E 66, 041301 (2002); R. Pagnani, U.M. B. Marconi, and A. Puglisi, \Driven low density granular mixtures," Phys. Rev. E 66, 051304 (2002); D. Paolotti, C. Cattuto, U.M.B.M arconi, and A. Puglisi, Dynam ical properties of vibro uidized granular m ixtures," G ranular M atter 5, 75 (2003); P.K rouskop and J.Talbot, \M ass and size e ects in three-dimensional vibro uidized granular mixtures," Phys. Rev. E 68, 021304 (2003); H.W ang, G. Jin, and Y.M a, \Simulation study on kinetic tem peratures of vibrated binary granularm ixtures," Phys.Rev.E 68, 031301 (2003); J.J.Brey, M.J.Ruiz-Montero, and F.Moreno, \Energy partition and segregation for an intruder in a vibrated granular system under gravity," Phys. Rev. Lett. 95, 098001 (2005).
- ¹⁰ R.D.W ildm an and D.J.Parker, \ Coexistence of two granular tem peratures in binary vibro uidized beds," Phys. Rev. Lett. 88, 064301 (2002); K. Feitosa and N. Menon, \Breakdown of energy equipartition in a 2D binary vibrated granular gas," Phys. Rev. Lett. 88, 198301 (2002).
- ¹¹ J. Jenkins and F. Mancini, \Balance laws and constitutive relations for plane ows of a dense bianry mixture of smooth, nearly elastic, circular disks," J.Appl.Mech. 54, 27 (1987).
- ¹² V.Garzo and J.W. Duffy, \Hydrodynam ics for a granular binary m ixture at low density," Phys. Fluids 14, 1476 (2002).
- ¹³ J.M.Montanero and V.Garzo, Shear viscosity for a heated granular binary mixture at low-density," Phys. Rev. E 67, 021308 (2003).
- ¹⁴ V.Garzo and J.M.Montanero, \Diusion of impurities in a granular gas," Phys.Rev.E 69, 021301 (2004).
- ¹⁵ L.Huilin, D.G idaspow, and E.M anger, \K inetic theory of uidized binary granularm ixtures," Phys. Rev. E 64, 061301 (2001); M.F.Ramahan, J.Naser, and P.J.Witt, \An unequal temperature kinetic theory: description of granular ow with multiple particle classes," Powder Tech. 138, 82 (2003); J.E.Galvin, S.R.Dahl, and C.M. Hrenya, \On the in uence of the equipartition-of-energy assumption in kinetic theories for rapidly-owing, granular mixtures," J.Fluid Mech. 528, 207 (2005).
- ¹⁶ S.R.Dahl, C.M. Hrenya, V.Garzo, and J.W. Duffy, \K inetic tem peratures for a granular m ixture," Phys. Rev. E 66, 041301 (2002).
- ¹⁷ A.Santos, V.Garzo, and J.Dufty, \Inherent rheology of a granular uid in uniform shear ow," Phys. Rev. E 69, 061303 (2004).
- ¹⁸ S.R.de G root and P.M azur, Nonequilibrium Thermodynamics (D over, New York, 1984).
- ¹⁹ Note that this coe cient is not strictly zero in the approximation used here due to the fact that while the set fd ${}^{0}_{i}$; ${}^{i}_{i}$; i g has been evaluated in the second Sonine approximation, the coe cients D , D $_{\rm p}$, and D $^{\circ}$ have been estimated in the rst Sonine approximation. However, the magnitude of L_p is negligible.
- ²⁰ A. Santos and J.W. Dufty, \Critical behavior of a heavy particle in a granular uid," Phys. Rev. Lett. 86, 4823 (2001); \N onequilibrium phase transition for a heavy particle in a granular uid," Phys. Rev. E 64, 051305 (2001).
- ²¹ V.Garzo, \Instabilities in a free granular uid described by the Enskog equation," Phys. Rev. E 72, 021106 (2005).
- ²² V.G arzo and J.W. Dufty, \D ense uid transport for inelastic hard spheres," Phys. Rev. E 59, 5895 (1999).
- ²³ Som e m isprints occur in the expressions given in R ef. 12 for these quantities. The expressions given here correct such results.

19

²⁴ See Ref. 3, Chap. 9, Eqs. (9.6,1) { (9.6,10).