Relaxation, dephasing, and quantum control of electron spins in double quantum dots

J.M. Taylor,^{1,2} J.R. Petta,^{1,3} A.C. Johnson,¹ A. Yacoby,^{1,4} C.M. Marcus,¹ and M.D. Lukin¹

¹Department of Physics, Harvard University, 17 Oxford St., Cambridge, MA 02138

²D epartm ent of P hysics, M assachusetts Institute of Technology, C am bridge, M A 02139

³Department of Physics, Princeton University, Princeton, New Jersey 08544

⁴D epartm ent of C ondensed M atter P hysics, W eizm ann Institute of Science, Rehovot 76100, Israel

(D ated: M arch 23, 2024)

R ecent experim ents have dem onstrated quantum manipulation of two-electron spin states in double quantum dots using electrically controlled exchange interactions. Here, we present a detailed theory for electron spin dynam ics in two-electron double dot systems that was used to guide those experiments and analyze the results. Speci cally, we analyze both spin and charge relaxation and dephasing mechanisms that are relevant to experiments, and discuss practical approaches for quantum control of two-electron systems. We show that both charge and spin dephasing play important roles in the dynam ics of the two-spin system, but neither represents a fundam entallim it for electrical control of spin degrees of freedom in sem iconductor quantum bits.

PACS num bers: 73.21 La, 03.67 M n, 85.35 D s

Electron spins in quantum dots represent a prom ising system for studying mesoscopic physics, developing elements for spintronics^{1,2}, and creating building blocks for quantum information processing^{3,4,5,6}. In the eld of quantum information, con ned electron spins have been suggested as a potential realization of a quantum bit, due to their potential for long coherence times^{7,8,9}. How ever, the deleterious e ects of hyper ne coupling to lattice nuclear spins^{10,11,12,13,14,15,16,17,18}, as found in experiments^{19,20,21,22,23}, can severely limit the phase coherence of electron spins. Thus, it is important to understand dynamics of electron spin coupled to nuclei and to develop corresponding quantum control techniques to mitigate this coupling.

Recent experiments by our group explored coherent spin manipulation of electron spins to observe and suppress the hyper ne interaction^{20,21,24}. In this paper, we present a detailed theory describing coherent properties of coupled electrons in double quantum dots that was used to guide those experiments and analyze the results. The theory includes hyper ne interactions, externalm agnetic eld, exchange terms, and charge interactions.

O ur approach relies upon an approximation based on the separation of time scales between electron spin dynamics and nuclear spin dynamics. In particular, the time scales governing nuclear spin evolution are slower than most relevant electron spin processes. This allows us to treat the nuclear environment using a type of adiabatic approximation, the quasi-static approximation (Q SA)^{11,16}. In thism odel, the nuclear con guration is xed over electron spin precession times, but changes random ly on the time scale over which data points in an experiment m ight be averaged (current experiments acquire a single data point on 100 m s timescales). We also consider the rst corrections to this approximation, where experimentally relevant.

In what follows, we start by review ing the theory of hyper ne interactions in single and double quantum dots, focusing on electrostatic control of electron spin-electron spin interactions. We then consider the role of charge dephasing and charge-based decay in experiments involving so-called spin blockade, in which a simultaneous spin ip and charge transition is required for electrons to tunnel from one dot to another²⁰. Consistent with the experiments, we nd that blockade is reduced near zero magnetic eld over a range set by the average magnitude of the random 0 verhauser (nuclear) eld. We then consider the e ect of fast control of the local electrostatic potentials of double quantum dots, and show how this may be used to perform exchange gates^{3,10,25}, and to prepare and m easure two-spin entangled states^{21,26}. Various limitations to the preparation, manipulation, and m easurem ent techniques, due to nuclear spins, phonons, and classical noise sources, are considered.

Theories that explicitly include quantum mechanical state and evolution e ects of the nuclear spins both within and beyond the QSA have been considered by several authors (Refs. 10,12,15,17,18,27,28,29). Dephasing, decoherence, and gating error in double quantum dots have also been investigated previously^{27,30,31}; the present work develops the theory behind quantum control techniques used in experim ents, connecting the previous generaltheoreticaltreatm ents to speci c experim entalobservations. The paper is organized as follows. Interactions of a single electron in a single quantum dot, including hyper ne terms, are reviewed in section I. The quasistatic regime is de ned and investigated, and dephasing of electron spins by hyper ne interactions in the quasistatic regime is detailed. This provides a basis for extending the results to double quantum dot system s. We then develop a theory describing the two-electron spin states of a double quantum dot including the response of the system to changes in external gate voltages, and the role of inelastic charge transitions^{32,33,34}. This is com bined with the theory of spin interactions in a single dot to produce a theory describing the dynam ics of the low energy states, including spin terms, of the double dot system in two experimental regimes. One is near the charge

transition between the two dots, where the charge state of two electrons in one dot is nearly degenerate with the state with one electron in each dot. The other is the fardetuned regime, where the two dots are balanced such that the states with two electrons in either dot are much higher in energy.

In the remaining sections, we investigate situations related to the experiments. First we consider spin blockade near the charge transition, as investigated in R ef. 20, considering e ects due to di erence in dot sizes and expanding upon several earlier, inform al ideas. We then analyze approaches to probing dephasing and exchange interactions, showing how errors e ect fast gate control approaches for preparation and m easurement of twoelectron spin states, as well as controlled exchange interactions and probing of nuclear-spin-related dephasing, as investigated in R ef. 21. Finally, we consider limitations to exchange gates and quantum mem ory of logical qubits encoded in double dot system $s^{5,26}$.

I. HYPERFINE INTERACTIONS IN A DOUBLE QUANTUM DOT:A REVIEW

We begin by reviewing the basic physics of hyper ne interactions for electron spins in single G aAs quantum dots. This section reviews the established theory for single quantum dots^{11,12,16,35} and considers dynam ical corrections to the model of R efs. 11,16. This model will be used in subsequent sections for the double-dot case. A dditional term s, such as spin-orbit coupling, are neglected. Theory^{7,8,9} and experiment^{20,36,37} have demonstrated that spin-orbit related term s lead to dephasing and relaxation on time scales ofm illiseconds, whereas we will focus on interaction times on the order of nanoseconds to m icroseconds.

A . Electron spin H am iltonian for a single quantum dot

The Hamiltonian for the Kramer's doublet of the ground orbital state of the quantum dot (denoted by the spin-1/2 vector \hat{S}) including hyper ne contact interactions with lattice nuclei (spins $\hat{I}^{;j}$) is^{11,38}

$$H = \sim {}_{e}B_{ext} \hat{S} + \sim {}_{e} \hat{D}_{j;} \hat{S} \hat{I}^{;j} \qquad (1)$$

where $_{e} = g_{B} =$ is the gyrom agnetic ratio for electron spin \hat{S} ; sums are over nuclear species () and unit cells (j). Correspondingly, b is the electrice hyper ne eld due to species within a unit cell, with $b_{5_{AS}} = 1.84$ T, $b_{5_{Ga}} = 1.52$ T, and $b_{1_{Ga}} = 1.95$ T for G aA \hat{S}^{8} . The coecient $_{j}$; $= v_{0}j$ (\mathbf{r}_{j} ;) \hat{f} is the probability of the electron being at unit cell j (with nuclear spin species), v_{0} is the volume of the unit cell (2 nuclei), and (r) is the envelope wavefunction of the localized electron.

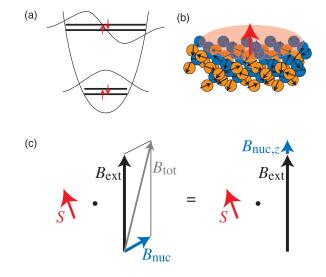


FIG.1: (a) A schematic potential and energy level diagram for a single quantum dot in which one electron is con ned to the low energy spectrum of a three dimensional potential. Only the ground and rst-excited states, each a K ramer's doublet, are shown. (b) The lowest orbital state has a spin-1/2 electron interacting with the lattice nuclear spins. (c) E ective magnetic eld due to both external eld and the nuclear eld. W hen the external eld is large, the transverse components of the nuclear eld are neglected in a rotating wave approximation.

It is convenient to rewrite the Hamiltonian using a collective operator for the nuclear spins, $\hat{B}_{nuc} = P P_{j}$, $\hat{I}^{;j}$. This operator allows us to write the Hamiltonian as an electron spin interacting with an externalmagnetic eld, \hat{B}_{ext} , and an intrinsic eld, \hat{B}_{nuc} :

$$H_{e} = \sim (\mathcal{B}_{ext} + \hat{\mathcal{B}}_{nuc}) \quad \hat{S} : \qquad (2)$$

Several characteristic values^{11,38} for this interaction are noted in Table I. The maximum nuclear eld value_p(all spins fully polarized with value I = 3=2) is $h_0 = b$ (x I) _k k, where we have separated out the relative population of nuclear species, $x_{7^5As} = 1$, $x_{6^9Ga} = 0.6$, and $x_{7^1Ga} = 0.4$ for GaAs, removing the dependence from the k; This gives $b_0 = 5.3$ T. Second, when the nuclear spins may be described by a density matrix = $\hat{1}=(2I+1)^N$ (in nite temperature approximation for N nuclei), the root-mean-square (rm s) strength of the eld^1 is

$$B_{nuc} = \frac{q}{h f_{nuc} f_{i=3}} = \frac{s}{k_{i}} \frac{z}{k_{i}} h f_{i=3} (3)$$

$$= \frac{s}{(x b^{2})I(I+1)v_{0}=3} \frac{z}{d^{3}r j(r)f} (4)$$

$$= h_1 = \frac{p_N}{N}$$
 : (5)

replaced d^3r . have $i v_0$ with where we The characteristic strength parameter is h_1 $x b^2$ 2I(I + 1)=3= 4:0 T for GaAs, and N is de ned as the number of nuclei with which the electron has signi cant overlap, i.e., $N = 2 = [d^3r j (r)^{\frac{4}{3}}v_0]$. These num erical values are specic for GaAs quantum dots. Dots in other materials with non-zero nuclear spin m ay be described by similar parameters: a maximum eld strength parameter h_0 and a rm s eld strength parameter, $B_{nuc} = h_1 = N$.

B. The quasi-static approxim ation for nuclear spins

By writing the Ham iltonian (Eq.2) with nuclei as an e ective magnetic eld, we have implicitly indicated that the eld may be considered on a sim ilar footing to the external magnetic eld. In other words, the operator \hat{B}_{nuc} may be replaced by a random, classical vector \hat{B}_{nuc} , and observables may be calculated by averaging over the distribution of classical values. The distribution in the large N lim it is

$$P(B') = \frac{1}{(2 B_{nuc}^2)^{3=2}} \exp((B' B') = 2B_{nuc}^2) : (6)$$

This is the quasi-static approximation (QSA) used in Refs.11,16²: we assume that over time scales corresponding to electron spin evolution, the nuclear terms do not vary.

In term s of dephasing, we cite the results of R ef. 11. At zero external magnetic eld in the H eisenberg picture, the electron spin \hat{S} evolves to:

$$\hat{hs}$$
 (t) $i_{nuc} = \frac{\hat{s}(0)}{3} (1 + 2(1 - (_{eB_{nuc}}t)^2)e^{(_{eB_{nuc}}t)^2})$: (7)

On the other hand, at large external magnetic elds, \hat{S}_z is conserved, but transverse spin components (e.g., \hat{S}_x)

decay as:

$$h\hat{S}_{x}\dot{i}_{nuc} = \frac{\hat{S}_{x}}{2} (1 + e^{-\frac{1}{2}(e^{B_{nuc}t})^{2}})$$
 : (8)

A time-ensemble-averaged dephasing time due to nuclei in a single dot at large external magnetic eld (e.g., dot i) is

$$T_{2,i} = \frac{1}{e^{B_{nuc;i}}}$$
 (9)

This de nition is appropriate when considering the decay of coherence of a single electron in a single quantum dot.

Generalizing to all eld values, for times longer than ${\rm T_2}$,

$$\hat{S}$$
 (t T_2) = h(\hat{S} (t = 0) n) $n_{h_{c}}$ (10)

is the average electron spin value, averaged over a time = 2 =! .

At low m agnetic elds, the Q SA is valid up to the single electron spin-nuclear spin interaction time (O (\sim N =A)), which is of order m icroseconds¹¹. In contrast, at large external elds, the regime of validity for the Q SA is extended. Term s non-com m uting with the Zeem an interaction m ay be elim inated (secular approxim ation or rotating wave approxim ation), yielding an elective H am iltonian

$$H_e = \sim_e (B_{ext} + B_{nuc}^z) \hat{S_z} : \qquad (11)$$

The z axis is set to be parallel to the external magnetic eld. Corrections to the QSA have a simple interpretation in the large eld limit. As the Zeem an energy suppresses spin- ip processes, we can create an effective Ham iltonian expanded in powers of $1=B_{ext}$ using a Schrie er-W olf transformation. In the interaction picture, we write the corrections to H_e by setting $B_{nuc}^{z} = B_{z} + \hat{B_{z}}(t)$, where B_{z} is the QSA term, and $\hat{B_{z}}(t)$ are uctuations beyond the QSA.W hen the num - berofnucleiN is large and uctuations small, we approximate $\hat{B_{z}}$ by its fourier transform ed correlation function:

$$h \hat{B}_{z}(t+) \hat{B}_{z}(t)i = d! S(!)e^{i!}$$
 (12)

where S (!) has a high frequency cuto ${}_{e}B_{nuc}$. The form of S (!) depends on the detailed parameters of the nuclear spin Ham iltonian and the nuclear spinnuclear spin interactions, and in general requires a manybody treatment. A variety of approaches have been used to successfully estimate these corrections^{17,18,27,28,29,39}. Any approach with an expansion in inverse powers of the external eld is compatible with our assumption of S (!), provided that the number of nuclear spins is sufciently large that G aussian statistics may emerge. In

contrast, the validity of the QSA in the low – eld regim e rem ains unproven, though recent simulations⁴⁰ suggest it may break-down before $\sim N = A$ timescales.

¹ A di erent convention than that of R ef. 11 is used: gaussians are always described by their ms, rather than 2 times their ms. Thus our value of B_{nuc} = B = 2, and similarly for other values to follow.

² The QSA is designated the quasi-stationary uctuating elds approximation in Ref. 11.

Туре	Time	Energy	Magnetic eld	Typicalvalue
Charge				
Charging energy		Е _с		5 m eV
0 rbital level spacing		~! 0		1 m eV
Single dot two-electron exchange near $B_{ext} = 0$		J		300 eV
D ouble-dot tunnel coupling		T _c		10 eV
D ouble-dot inelastic tunneling		()		0.01{100 neV
Electron spin				
Larm or precession	t _L	~ _e B _{ext}	B _{ext}	0{200 eV
Fully polarized overhauser shift		AI	h ₀	130 eV
(Random) overhauser shift	Τ2	~ _e B _{nuc}	$B_{nuc} = \frac{h_1}{N}$	0.1{1 eV
Nuclear spin species				
Larm or precession	t _{nL;}	~ B _{ext}	B _{ext}	0{100 neV
K night shift	t _K ;	~ eBnuc ;j ~ eBnuc N	e B _{nuc} N	0.1{10 neV
D ipole-dipole interaction (nearest neighbor)	t_{dd}	$\frac{(\sim)^2}{v_0}$	~ 	0.01 neV

TABLE I: T in e, energy, and m agnetic eld scales for electron and nuclear spins in a single and double quantum dots, from fast to slow.

C. Hyper ne interactions in a double quantum dot

W e consider standard extensions to the single electron theoretical model to describe the case of two electrons in adjacent, coupled quantum dots, by considering only charge-related couplings, then including spin couplings. The relevant states are separated electron states, in which one electron is in each quantum dot, and doubly-occupied states, with two electrons in one of the two dots.

The doubly-occupied states are assumed to be singlets (appropriate for small perpendicular magnetic eld)¹⁰. The higher excited states that are doubly-occupied are triplets with a large energy gap J. This singlet (triplet energy gap for doubly-occupied states facilitates elimination of the spin interactions and the doubly-occupied triplet states. Furthermore, by controlling the relative potential of the two quantum dots using electrostatic potentials applied by external gates, the ground state can be changed from one of the doubly-occupied states to one of the separated electron states (far-detuned regime on the other side of the charge transition)⁴¹. Electrostatic control of the double dot H am iltonian will be analyzed in more detail in sections II [IV.

Form ally, we elim inate all but one of the doublyoccupied states following the prescription of Ref. 27. We include the doubly-occupied state (0,2)S, where $(n_1;n_r)$ denotes number of electrons in left, right dots respectively, and S denotes a singlet of electron spin, in addition to the singlet and triplet m anifolds of the (1,1) subspace. For notational convenience, we set = 0 to occur at the avoided crossing between (1,1) and (0,2) in Fig.2. There is an avoided crossing at = 0 for the spin singlet m anifold due to quantum mechanical tunneling T_c between the two quantum dots, while the spin triplet m anifold is una ected. The Ham iltonian for the states j(0;2)S i, j(1;1)Si can be written as

$$H_{11 \ 02} = \begin{array}{c} & & & \\ \mathbb{E} \\ & & \\ T_{c} & 0 \end{array} ; \qquad (13)$$

As the tunneling coe cient and external magnetic eld are assumed constant, we will choose T_c to be realby an appropriate choice of gauge

For a slow ly varying or tim e-independent H am iltonian, the eigenstates of Eq.13 are given by

$$G' = \sin j_{5i} + \cos j_{0;2} \sin (15)$$

W with G the higher energy state. The adiabatic states, with G the higher energy state. The adiabatic angle is = arctan $\left(-\frac{p \frac{2T_c}{4 f r_c f + 2}}\right)$, and the energies of the two states are

$$E_{S} = \frac{T_{c}}{2} \tan(1)$$
 (16)

$$E_{G} = \frac{T_{c}}{2} \tan(=2)$$
 : (17)

When E L; ! 0, the eigenstates become $S ! \sharp i; G ! j(0;2)$ Si. For $I_{C}; ! =2$, and the eigenstates are switched, with S ! j(0;2)Si and $G ! \sharp i.$ As will be discussed later, controllably changing allows for adiabatic passage between the near degenerate spin states $\sharp i; J_{m}$ i (far detuned regime) to past the charge transition, with j(0;2)Si as the ground state (I_{C}). This adiabatic passage can be used for

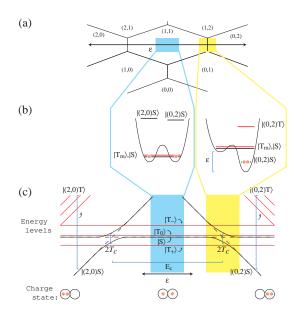


FIG.2: (a) Charge stability diagram for a double dot system. D ouble dot occupation is denoted by $(n_1; n_r)$. The detuning is param eterized by , and the far-detuned regime (light blue) and charge transition (yellow) are shown. (b) Schem atic of the double well potentials along one axis (x) with tight con nement in the other two axes (i.e., y and z). In the far-detuned regime, the (1,1) charge states are the ground state, while in the charge transition regime, (0,2) can be the ground state. Triplet states are indicated in red, while electron charges are indicated in orange. (c) Energy level structure of the double dot system as a function of detuning. From left to right the low est energy charge state as a function of is (2,0), (1,1), and (0,2). The detuning at the middle of the graph corresponds to = $E_c=2$, where E_c is the charging energy of a single dot. The three (1,1) triplet states (shown in red) are split by Zeem an energy.

singlet generation, singlet detection, and im plem entation of exchange $\operatorname{gates}^{21}$.

We now add spin couplings to the double dot system, including both Zeem an interactions and hyper ne contact coupling. Two e ective Ham iltonians, one for

 f_{ij} and one for 0 are developed. Our approach is similar to that of Ref. 27, and we include it here for completeness. The spin interactions in a double quantum dot for the states f_{m} i; S may be written for

jįjas

$$H_{hf;tot} = H_{hf;e}^{l} + H_{hf;e}^{r}$$
 J() $5 hS j$ (18)

where land r refer to left and right dot, respectively, the nuclear elds are determ ined by the ground orbital state envelope wavefunctions of the single dot H am iltonians (see Fig. 3), and J() = E_{s} ().

Reordering term s sim pli es the expression:

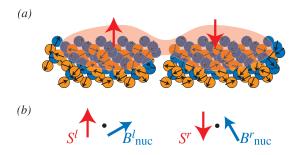


FIG.3: A double quantum dot in the (1,1) con guration. (a) Schem atic of the two-electron wavefunction in the far-detuned regime interacting with lattice nuclear spins. (b) E lectron spins in the left and right dots interacting with their respective e ective nuclear elds in the quasi-static approximation.

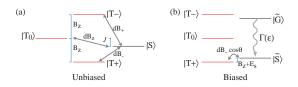


FIG. 4: (a) Levels in the far-detuned regime including all couplings of Eqn. 20. (b) Levels near the charge transition; the J_{+} i \$ $\left| S \right\rangle$ is near resonance, with the coupling between J_{+} i and $\left| S \right\rangle$ indicated, as per Eqn. 22.

with an average eld $\mathcal{B} = \mathcal{B}_{ext} + \frac{\mathcal{B}_{nuc;l} + \mathcal{B}_{nuc;r}}{2}$ and di erence eld $d\mathcal{B} = (\mathcal{B}_{nuc;l} - \mathcal{B}_{nuc;r})=2$. The form of Eqn. 19 indicates that term s with \mathcal{B} and J () are diagonal in total spin and spin projection along \mathcal{B} , creating a natural set of singlet and triplet states. However, the term with dB breaks total spin symmetry, and couples the singlet to the triplet states.

We can now write Eqn.19 in matrix form in the basis f f_+ i; f_0 i; f_i ; β ig,

$$H = \sim {}_{e} \begin{bmatrix} 0 \\ B_{z} \\ 0 \\ B_{z} \end{bmatrix} = \left[\begin{array}{c} 0 \\ B_{z} \\ 0 \\ 0 \\ \frac{dB_{x} + idB_{y}}{P_{2}} \end{bmatrix} \\ \frac{dB_{x} + idB_{y}}{P_{2}} \end{bmatrix} = \left[\begin{array}{c} 0 \\ \frac{dB_{x} + idB_{y}}{P_{2}} \end{bmatrix} \\ \frac{dB_{x} + idB_{y}}{P_{2}} \end{bmatrix} \\ \frac{dB_{x} + idB_{y}}{P_{2}} \end{bmatrix} = \left[\begin{array}{c} 0 \\ \frac{dB_{x} + idB_{y}}{P_{2}} \end{bmatrix} \\ \frac{dB_{x} + idB_{y}}{P_{2}} \end{bmatrix} \\ \frac{dB_{z} + idB_{y}}{P_{2}} \end{bmatrix} \\ \frac{dB_{z} + idB_{y}}{P_{2}} \end{bmatrix} = \left[\begin{array}{c} 0 \\ \frac{dB_{x} + idB_{y}}{P_{2}} \end{bmatrix} \\ \frac{dB_{z} + idB_{z}}{P_{z}} \end{bmatrix} \\ \frac{dB_{z} + idB_{z$$

The corresponding level structure is given in Fig. 4a. We have implicitly assumed the QSA in writing this Ham iltonian by de ning the axis of spin up and down as B, which is a sum of the external eld and the average nuclear eld. If the nuclear eld uctuates, those terms can contribute by coupling di erent triplet states together.

W ith no external magnetic eld, all states couple to the singlet, and solving the dynam ics requires diagonalizing the 4-by-4 m atrix of Eqn. 20. How ever, at nitem agnetic eld, a large Zeem an splitting (which sets $B_z = B_{nuc}$) allow sus to separate the system. The far-detuned regime only has transitions between the m_s = 0 states; in this

basis (f_{1}) ; β ig), the matrix becomes

$$H_{m_s=0} = \sim_{e} \begin{pmatrix} 0 & dB_z \\ dB_z & J() =_{e} \end{pmatrix}$$
 (21)

I

This two-level system has appropriately straightforward dynamics, and we investigate it in some detail below.

N ear the charge transition and at nite magnetic eld, another coupling can occur, this time between JT_+ i and S. This resonance corresponds to the adiabatic singlet ES having an exchange energy J () close to the Zeem ansplit triplet's Zeem an energy, $E_z = \sim {}_{e}B_z$. We note that external magnetic eld for G aA s will be negative in this context (due to the negative electron g-factor = -0.44). W ritten in the basis f JT_+ i; S g, the H am iltonian is

$$H_{ip} op = \sim_{e} \frac{B_{z}}{\frac{dB_{x} + idB_{y}}{p}} \cos \frac{dB_{x} + idB_{y}}{p}}{g} \cos J() =_{e}$$
(22)

We have subscripted Eqn.22 with $\ ip - op$ " indicating that ips between S and JT_+ i result in the ipping of a nuclear spin, which can be seen by identifying dB₊ = dB_x + idB_y = $(\hat{B}_{nuc;l;+} = \hat{B}_{nuc;r;+})=2$.

Because the S'{T₊ resonance leads to spin ips and eventual polarization of the nuclear eld, the QSA will not be valid if appreciable change of eld occurs, and the overall dynam ics m ay go beyond the approxim ation. This has been exam ined experim entally^{22,42} and theoretically^{43,44,46} for som e speci c cases. W hile the discussion to follow m entions this resonance, it will focus on the zero eld m ixing of Eqn. 19 and the far-detuned regim e's nite eld m ixing of Eqn. 21. W e rem ark that Eqns. 21 and 22 have been previously derived outside of the QSA²⁷.

We have now established that in the far-detuned regime, the relevant spin interactions are limited to dynamics within the singlet-triplet subspace and determined by the Hamiltonian in Eqn. 21. Similarly, near the charge transition a resonance between β i and JT_{+} is may be observed; as this resonance allows for nuclear spin polarization, it may only be partially described by the QSA, and we do not consider its dynamics in detail. However, we note that in the absence of nuclear spin polarization the resonance occurs when the Zeem an splitting of the external eld equals the exchange energy, J(). Thus, if the Zeem an energy is known, measuring the position of the splitting gives a map between external parameters and the actual exchange energy.

II. NUCLEAR-SPIN-MEDIATED RELAXATION IN DOUBLE DOTS

In this section we consider the case in which the ground state of the system is j(0;2)Si and the low -lying excited

states are the (1,1) states, f j i; j m ig. This situation occurs in dc transport when the system is in the spin blockade regime, where transitions from J_m ito j(0;2)Si are suppressed because they require both a spin and charge transition. Previous theoretical work for two electron system s has focused on triplet and singlet decay of twoelectron states in a single quantum dot⁴⁷; in contrast, the present analysis deals with a double quantum dot system where the electrons can be well separated. C ontrary to more general spin blockade calculations48 and experiments, the present work is focused entirely on the rate limiting step of blockade: the spin ip followed by charge transition within the double quantum dot. Several groups^{36,37,49} have studied spin relaxation between Zeem an split spin states at high magnetic eld (B > 4T). The m easured relaxation rates were found to scale as B⁴, consistent with a spin-orbit mediated spin relaxation process⁷. Sim ilarly, single dot m easurem ents of tripletsinglet relaxation when J eBnuc (i.e., when the e ect of nuclei is sm all) indicate long lifetim es, likely lim ited by sim ilar spin-orbit m ediated m echanism sor cotunneling to the leads 33,50 . On the other hand, at low eld and sm all exchange, when the splitting between spin states becomes com parable to B_{nuc}, the hyper ne interaction dram atically increases the spin relaxation rate. Recent experim ents have m easured spin relaxation between nearly degenerate singlet and triplet spin states in this regim $e^{20,51}$. Experim ental techniques are discussed in Ref^{52} , and a full analysis of the eld and energy dependence of the relaxation rate is discussed in Ref.²⁰. We only brie y outline the salient features of experiment, focusing instead on developing a m ore rigorous basis for the theory of previous, published work.

Experiments are performed near the two-electron regime with very weak tunnel coupling so that T_c is slower than the pulse rise times (T_c) 1 eV).Pulsedgate techniques are used to change the charge occupancy from (0,1) to (1,1) to (0,2) and back to (0,1). In the (1,1)charge con guration with weak interdot tunnel coupling the $\mathfrak{F}i$ and \mathfrak{T}_m i states are nearly degenerate. Shifting the gates from (0,1) to (1,1) creates a mixture of all four states, $5i; T_{m = 1;0;1}i$ by loading an electron from a nearby Ferm i sea. Then, the system is rapidly (nonadiabatic with respect to tunnel coupling T_c) shifted to the (0,2) regime, with j(0;2)Si as the ground state. In this rapid shift procedure, the singlet 5 i does not adiabatically follow to the doubly-occupied singlet j(0;2)Si, but instead follows the Zenerbranch of the avoided crossing and stays in \$ i, as is illustrated in Fig. 5.

East the charge transition, when the adiabatic basis S; G is an appropriate representation of the system, it is possible for the system to experience inelastic decay from the excited state G to the ground state S via charge coupling, e.g., to phonons. The energy gap for $f_{c}j$ is E_{c} , $E_{s} = \frac{2}{2} + 4f_{c}f$. Inelastic decay near a charge transition in a double quantum dot has been investigated in great detail^{2,34,53}, and we

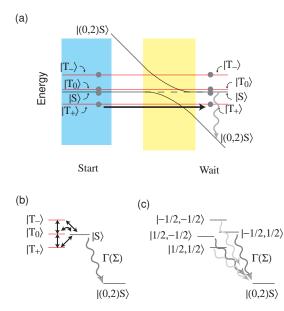


FIG.5: (a) Energy level structure as a function of detuning. Coupling to a Ferm i sea with $k_b T$ $_e \beta_{ext} j$ leads to equal lling of all four low energy states in the far-detuned regime (labelled start). Then is changed rapidly with respect to the tunnel coupling, leading to all four spin states still in the (1,1) charge con guration. The time spent waiting in this con guration results in slow decay of the metastable (1,1) states to the j(0;2)S i state. (b) Nuclear spins couple between the eigenstates of exchange, and slow inelastic decay at a rate proceeds from β i to j(0;2)S i. (c) The same process, but for

the eigenstates of the double dot H am iltonian. The m_s = 0 states are equal superpositions of β i and decay rapidly to j(0;2)S i, while the jn_s j = 1 states are only weakly mixed at large magnetic eld with the β i, resulting in slow decay to j(0;2)S i.

do not seek to reproduce those results. Instead, we note that the decay from the excited state G to the ground E state S is welldescribed by a sm oothly varying, energy-dependent decay rate $_{\rm ph}()$. Incoherent population of G by absorption of a therm alphonon is suppressed as long as $2T_{\rm c} > k_{\rm b}T$, which is satis ed for $T_{\rm c} = 0.01$ m eV and T = 100 m K.

Finally, we can combine the coherent spin precession due to interaction with nuclear spins with the charge-based decay and dephasing mechanism s to investigate relaxation of $\mathrm{j}\Gamma_m$ i states to the state $~\mathrm{S}~$. Of particular interest is the regime past the charge transition,

To analyze this process, we start with the Louivillian

superoperator that describes inelastic tunneling:

where

$$H = \sim_{e} \mathcal{B}^{1} \hat{S}^{1} + \mathcal{B}^{r} \hat{S}^{r}]_{(1;1)} \sim_{j(0;2)S h(0;2)S j: (24)}$$

l and r indicate left and right spins for the (1,1) charge space. A ssum ing the nuclear eld is quasi-static (Q SA), we can diagonalize H. The eigenstates are the ground state, j(0;2)Si, and (1,1) states with spin aligned and anti-aligned with the localm agnetic elds, $B^{lyr} = B_{ext} + B_{nuc}^{lyr}$. We write these eigenstates as $jr;s^{0}i = jri_{1}$ jri_{2} , where $s;s^{0} = 1=2$ are the eigenvalues of the spin projection on the elds of the land r dots, respectively. The eigenvalue for j(0;2)Si is $E_{G} =$ and the other four eigenstates $jr;s^{0}i$ have energy

$$\mathbf{E}_{s;s^{0}} = \mathbf{s}_{e} \mathbf{\beta}^{1} \mathbf{j} + \mathbf{s}^{0}_{e} \mathbf{\beta}^{r} \mathbf{j} : \qquad (25)$$

In considering decay from the energy eigenstates of the nuclear eld, $j_5;s^{0}i$ to $j(0;2)S\,i$, we elim inate rapidly varying phase term s, e.g., $jl=2;\ 1=2ih\ 1=2;1=2j$. This is appropriate provided that the inelastic decay mechanism, (), is slow in comparison to the electrons' Larm or precession in the nuclear eld B $_{\rm nuc}$. In this lim it, each state $j_5;s^{0}i$ decays to $j(0;2)S\,i$ with a rate given by () $jhs;s^{0}\;j(0;2)S\,i$, as indicated in Fig.5c. A detailed analysis is given in appendix A. For convenience, we write $c_{s;s^{0}}$ = $hs;s^{0}\;j(0;2)S\,i$.

Starting with a mixed state of the (1,1) subspace (as in Ref. 20), we can nd analytical expressions for the time evolution of the density matrix of an initial form (t = 0) = $\int_{s;s^0} js; s^0 hs; s^0 j=4$. This initial state corresponds to a mixture of the four (1,1) spin states. The charge measurement distinguishes only between (1,1) states and j(0;2)Si; accordingly, we evaluate the evolution of the projector for the (1,1) subspace $P_{11} = \int_{s;s^0} js; s^0 hs; s^0 j$. In particular,

$$P_{11}$$
 (t) = e ${}^{()j_{a_{+}}j_{t}} = 2 + e {}^{()j_{a_{-}}j_{t}} = 2$ (26)

Finally, we must average over possible initial nuclear spin con gurations to nd the measured signal. This means evaluating $hP_{11}(t)i_{nuc}$, a di cult task in general. However,

$$hP_{11}(t)i_{nuc} = ()hj_{a+}j_{i_{nuc}t} = 2 + e ()hj_{a}j_{i_{nuc}t} = 2 :$$
(27)

In this approximation, we replace the average of the exponents with the average values for the coe cients $j_{t+1} + j_t + j_t + j_t$. The validity of this approximation can be checked with num erical integration, and for the range of parameters presented here the approximation holds to better than 1%.

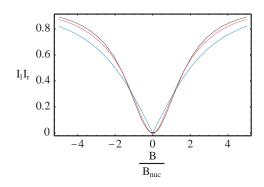


FIG. 6: The product I_1I_r as a function of external magnetic eld B in units of average nuclear eld, B_{nuc} = $(B_{nuc;1} + B_{nuc;1})=2$. Several ratios of dot nuclear elds, r = $B_{nuc;1}=B_{nuc;r}$ are considered: r = 1 (black), r = 1=3 (red) and r = 0 (blue). Cusp behavior near zero eld is found in the lim it of highly inhom ogeneous dot eld strengths.

Them can values of the coe cients $j_{c++} \stackrel{f}{j}; j_{c+-} \stackrel{f}{j}$ are in turn straightforw and to calculate approximately (as done in R ef. 20, supplemental information³), giving

$$_{+}$$
 = ()hjc_t $f_{i_{nuc}} = \frac{()}{4} (1 + I_{l}I_{r})$ (28)

$$_{++} = ()h\dot{p}_{++}\dot{f}\dot{I}_{nuc} = \frac{()}{4}(1 \quad I_{I_r})$$
 (29)

with

$$I_{1} = \frac{1}{\left[1 + 3\left(\frac{B_{\text{nucl}}}{B_{\text{ext}}}\right)^{2}\right]}$$
(30)

and sim ilarly for I_r . We plot the product I_1I_r , found in both Eqns.28-29, as a function of external magnetic eld for increasing di erence in dot sizes in Fig. 6. This indicates that the elective decay rates are largely independent of the ratio of dot sizes, relying only on the average elective nuclear eld, B_{nuc} = (B_{nuc;1} + B_{nuc;r})=2.

We nd that past the charge transition with jT₀j the states β i and T_0 i decay to j(0;2) S i with a lifetime , while the two jm $_{\rm s}$ j = 1 triplet states have a lifetim e ++.At nite magnetic eld, + $_{++}$, and we can call the states of the $j_{m_s} j = 1$ subspace \m etastable". The m etastability allows for charge-based m easurem ent to distinguish between f_{5i} ; f_{0} ig and f i subspaces: by using a nearby charge sensor, the decay of $\beta i; J_0 i$ may be detected long before j i has nite probability of decay in the weak tunneling lim it. This indicates that, while at zero eld decay of the (1,1) states to the state j(0;2)Si is governed by a single exponential, a doubleexponential behavior appears as $B > B_{nuc}$ is satis ed, in direct con mation of the results of R ef. 20.

³ In contrast to Ref. 20, where
$$B_{nuc} = \sqrt{h \hat{\beta}_{nuc} \hat{f}_{i}}$$
, we de ne
 $B_{nuc} = \sqrt{h \hat{\beta}_{nuc} \hat{f}_{i}}$.

Contrary to expectation, the blockade is contributed to solely by the $j_{n,s}j = 1$ triplet states. In particular, spin blockade is charge transport at nite bias through, for example, the charge states (0;1) ! (1;1) ! (0;2). For biases between left and right leads that are less than J only the four (1,1) spin states and the state j(0;2)Si are necessary for understanding the process. An electron (of arbitrary spin) loads from the left lead, creating with equal probability any of the states $j_{3};s^{0}i$. This then tunnels with a rate + or ++ to the state j(0;2)Si, after which the extra electron on the right tunnels into the leads, and the cycle repeats anew . The average current through the device is dom inated by the slowest rate, which in the absence of cotunneling, is ++. In other words, loading into a spin-aligned state js; si prevents further charge transport until it decays, with rate ++, or is replaced from the leads by a cotunneling process.

The m easurem ents by Johnson et al. dem onstrate that the transition probability from (1,1) to j(0;2)S i depends strongly on both magnetic eld and detuning²⁰. Our theoretical model, which accounts for hyper ne mixing coupled with inelastic decay agrees well with experim ental results for timescales less than 1 m s. The discrepancy between experim ent and theory for longer times suggests that other spin relaxation processes may become important above 1 m s (spin-orbit).

III. QUANTUM CONTROL OF TW O ELECTRON SPIN STATES

We now analyze how time-dependent control of gate parameters (e.g.,) may be used to control electron spin in double quantum dots. O fparticular interest are methods for probing the hyper ne interaction more directly than in the previous section. The new techniques we use are primarily rapid adiabatic passage and slow adiabatic passage. Rapid adiabatic passage (RAP) can prepare a separated, two-spin entangled state (β i in the fardetuned regime), and when reversed, allows a projective measurement that distinguishes the state β i from the triplet states, JT_m i. A similar technique used at large external magnetic eld, slow adiabatic passage (SAP), instead prepares and measures eigenstates of the nuclear eld, β ; si. We connect these techniques with the experiments in Ref. 21 and estimate their performance.

A . Spin-to-charge conversion for preparation and $$\mathsf{m}$$ easurem ent

A diabatic passage from $\[mathbb{T}\]$ to $\[mathbb{T}\]$ m aps the far-detuned regime states [51;] $\[mathbb{T}\]$ m i to the states past the charge transition j(0;2)Si;] $\[mathbb{T}\]$ m i, allowing for a charge measurement to distinguish between these results^{21,26}. In the quantum optics literature, when adiabatic transfer of states is fast with respect to the relevant dephasing (nuclear spin-induced mixing, in our case), it is called

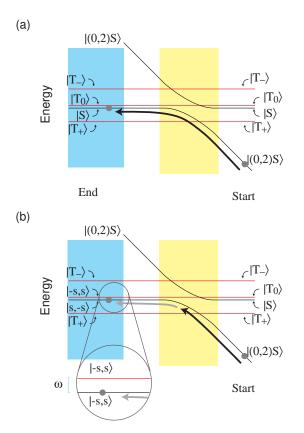


FIG. 7: (a) Rapid-adiabatic passage: starting in the state j(0;2)Si, the detuning is changed from T_c to T_c , fast with respect to the nuclear energy scale, ${}_{e}B_{nuc}$. (b) Slow adiabatic passage: as above, but once the system is past the S T_t degeneracy point, the change of is made slow with respect to the nuclear energy scale. The zoom ed-in section show s the current nuclear energy splitting (?) and the nuclear eld eigenstates, js; si and j s;si. Both procedures may be reversed to transfer either jSi (RAP) or js; si (SAP) to j(0;2)Si while keeping the other states within the (1,1) charge con guration, allowing for charge-based measurement of the system.

\rapid adiabatic passage" (RAP) and we adopt that term inology here.

W hen the change of detuning, , is adiabatic with respect to tunnel coupling, $T_{\rm c}$, but m uch faster than $_{\rm e}B_{\rm nuc}$ (the hyper ne coupling), the adiabatic passage is independent of the nuclear dynam ics. For example, starting past the charge transition with the state j(0;2)Si (= S) and $T_{\rm c}$ and using RAP to the far-detuned regime causes adiabatic following to the state β i. This prepares a separated, entangled spin state. The procedure is shown in Fig.7a.

The reverse procedure may be used to convert the singlet state to the charge state (0,2) while the triplet remains in (1,1). Then, charge measurement distinguishes singlet versus triplet. Specifically, if we start with some superposition in the far-detuned regime, j i = $c_s \beta i + m c_m jT_m i$ where $c_s; c_m$ are quantum ampli-

tudes, after RAP past the charge transition, with T_c , the state is j⁰i = $c_s e^i j(0;2)Si + \int_m c_m J_m$ i, where is the adiabatic phase accumulated. Recalling that j(0;2)Si is in the (0,2) charge subspace, while J_m i states are in the (1,1) subspace, a nearby electrom eterm ay distinguish between these two results, performing a projective measurement that leaves the J_m i subspace untouched. Furtherm ore this measurement is independent of the adiabatic phase.

In contrast, if the change of is slow with respect to nuclei, adiabatic passage follows to eigenstates of the hyper ne interaction. For sim plicity, we assume that RAP is used between the charge transition to just past the T_{+} resonance of Eqn. 22, such that we may neglect S transfer between the S and T_+ states (see also Fig. 8b. This requires an external magnetic eld β_{ext} j B_{nuc}. Continuing from this ($< T_{e}$) point to the far-detuned regime, is changed slow ly with respect to $\sim {}_{e}B_{nuc}$. A ccordingly, adiabatic passage proceeds into eigenstates of the nuclear eld, is; si, as shown in Fig.7b. These are the product spin states, with one spin up and the other down with respect to magnetic eld. This technique may be called slow adiabatic passage (SAP).

Rapid adiabatic passage maps β i \$ eⁱ j(0;2)Si; T_m i \$ T_m i, leaving the triplet states unperturbed. For SAP, the mapping is

It is always the current, lowest energy eigenstate of the nuclear eld that j(0;2)S imaps to. That is, we choose s such that $E_{s; s} < E_{s;s}$, with $E_{s; s} = s_e (B_{nuc;z}^{1})$, (see Section II, Eqn. 25, evaluated at large external magnetic eld). We remark that SAP allows for determ inistic preparation and measurement of states rotated =2 with respect to $ji; jT_0 i$ without direct know ledge of which states they correspond to for each realization.

We now examine the adiabaticity condition for slow adiabatic passage. In SAP, is changed at a constant rate to approach the far-detuned regime (point S).U sing the approximate relation J () = $4T_c^2$ = , the adiabaticity condition is ~J_ (~!)². Neglecting factors of order unity, this can be rewritten ~ $\frac{T_c^2}{2}$ (~!)².

As a specie case, we consider T_c ' 5 eV, and 2 [50;550] eV. The required time to make the 500 eV change, , gives ~_ = -500 eV, and roughly, ~ $\frac{T_c^2}{2}$ = -50 neV. In units of time, 2 (13 ns). For = 1000 ns, the adiabaticity requirement is that the current value of 1=j! j. 3 1000 13 ns = 300 ns. For the nuclear elds in lateral quantum dots such as those of Ref. 20 (each dot with a T_2 = 10 ns), the probability of 1=j! j> 300 ns is

$$P(j! j < 3 s^{1}) = 2 \int_{0}^{Z_{3} s^{1}} dp \frac{e^{(T_{2})^{2}}}{(T_{2})^{2}}$$
(32)

This gives an error probability of 3% for 300 ns rise time, that is, every 1 in 30 experimental runs, the nuclear gradient will be too sm all for the adiabatic lling of j i to occur.

We can ask the e ect of nite, residual exchange energy J_{res} at the S point. Finite J leads to lling of a superposition of js; si and j s;si:

$$\cos()$$
 js; si $\sin()$ j s; si ; (33)

where the value of s is, as above, determ ined by the current value of ! and = arctan $[J_{res}=(\begin{array}{c} J_{res}^2 + !^2 + j! \)]$ is the adiabatic angle. The resulting loss of contrast will be $\sin^2()$ ' $(J=2!)^2$. For residual J_{res} 0:1 , the error is less than 1% . For J_{res} 0:25 the error is order 2% . The role of residual nuclear elds during the exchange gate is evaluated elsew here⁵⁴.

B. Probing the nuclear eld and exchange interactions with adiabatic passage

We now consider how adiabatic passage can be used to probe the dephasing and exchange energy of a spinsinglet state. This relates directly to a critical question in quantum information science: how long can two electron spins remain entangled when the electrons are spatially separated on a G aAs chip. In ourm odel, variations in the local nuclear environment cause the spatially separated electrons to experience distinct localm agnetic elds, and hence precess at di erent rates, mixing the singlet and triplet states. If m any measurements are taken to determ ine the probability of remaining a singlet, the timeensem ble-averaging leads to an observable dephasing of the singlet state $(T_2)^{21}$.

To evaluate the e ects of nuclei on this process, we will calculate the singlet autocorrelation function A_s (t) = jhS (t) β (0) i \hat{j} for the far-detuned regime. This autocorrelation function has been evaluated for quantum chem – istry¹⁶, but not for this speci c scenario. We rem ark that our approach is similar to the single dot case considered in Refs. 11,12.

We start by evaluating the evolution operation U (t), where the Schrodinger picture β (t) i = U (t) β i. Taking J ! 0 for the far-detuned regime, we solve analytically the equation of motion any spin state of the (1,1) subspace. In particular, we take the Ham iltonian of Eqn. 18 and write it in the form two e ective elds, each acting separately on one spin. The evolution operator, U (t) = exp(iH t=~) can be factorized as U (t) = U₁(t) U_r(t), where

$$U_{i}(t) = \exp(i_{e}t\beta + \beta_{nuc;i}) \qquad (34)$$

is a rotation of spin i about an axis $n_i = (x_i; y_i; z_i) / B + B_{nuc;i}$ of angle t! i where

 $!_i = {}_{e} \mathcal{B} + \mathcal{B}_{nuc;i} = 2.$

If the system is prepared by RAP in the state 5(t=0)i = (J"#i #"i) = 2, and subsequently measured using RAP to distinguish the singlet and triplet

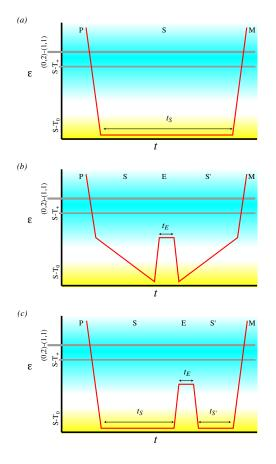


FIG.8: Pulse sequences: detuning parameter versus time, for (a) RAP for measurement of the singlet autocorrelation function, (b) SAP for the exchange-gate sequence, and (c) the singlet-triplet echo sequence. Blue is the charge transition region, while yellow is the far-detuned regime. The charge degeneracy point (the crossing from (1,1) to (0,2)) and the degeneracy between $\left| S \right\rangle$ and jT_{+} i (when j() = $_{e}\beta_{ext}$) are shown for reference.

subspaces, the m easurem ent probes the state's autocorrelation function. Starting in a singlet at t = 0, the probability of remaining a singlet after a time t is given by the autocorrelation function

$$A_{s} (t; B) = jhS (t) f (t = 0)if$$
(35)
= $jcos(!_{1}t) cos(!_{r}t) + n_{1} asin(!_{1}t) sin(!_{r}t)f$

To obtain the signal in the quasi-static approximation, Eqn.35 must be averaged over the di erent possible nuclear eld values. W e exam ine the zero-eld and niteeld cases.

W hen B = 0, the properties of n_i within the QSA are described by m_i ; n_j ; $i = _{ij} = 3$. A veraging over nuclei, the signal is

$$A_{s} (t;0) = hcos^{2} (!_{1}t) i_{nuc} hcos^{2} (!_{r}t) i_{nuc} + \frac{1}{3} hsin^{2} (!_{1}t) i_{nuc} hsin^{2} (!_{r}t) i_{nuc}$$
(36)

where

$$\begin{aligned} & \text{hcos}^{2} (!_{i}t) \mathbf{i}_{\text{nuc}} = \frac{1}{2} [1 + e^{\frac{1}{2}(t = T_{2,i})^{2}} (1 \quad (t = T_{2,i})^{2})]; \\ & \text{hsin}^{2} (!_{i}t) \mathbf{i}_{\text{nuc}} = \frac{1}{2} [1 \quad e^{\frac{1}{2}(t = T_{2,i})^{2}} (1 \quad (t = T_{2,i})^{2})]: \end{aligned}$$

We recall that $T_{2,i} = ({}_{e}B_{nuc;i})^{1}$. A distinct di erence of this model from other dephasing mechanisms is the order 10% overshoot of the decay at short times, and the asymptoptic approach of A_{s} (t T_{2} ;0) to 1/3. A classical master equation would exhibit neither of these features | they are unique identi ers of the quasi-static regime, in which di erent coherent dynamics are averaged over many realizations. Numerically we nd that these qualitative features do not depend on the relative size of the two quantum dots ($B_{nuc;1}=B_{nuc;r}$) for variations of up to 50%.

A nother regime of interest is when the external eld is much larger than the elective nuclear elds (jB j $B_{nuc;i}$). Spin- ip terms are highly suppressed and the system is restricted to two levels, fi and the $m_s = 0$ triplet, $JT_0 i = (J^*\#i + \#^*i) = 2$. This is described by the H am iltonian of Eqn. 21. This elective two-level system 's evolution operator is straightforward to evaluate:

$$A_{s}$$
 (t; B B_{nuc}) = \cos^{2} (t; t) $i = \frac{1}{2} [1 + e^{(t=T_{2;eff})^{2}}]$:
(37)

with $T_{2,e} = 1 = \frac{1}{2} [(T_{2,1})^2 + (T_{2,r})^2]$. Qualitatively, the decay of the autocorrelation function A_s due to the nuclear eld is described by G aussian decay with a timescale $T_{2,e}$. Similar to the case of zero magnetic eld, the behavior of this autocorrelation function is independent of variations in dot size up to ' 50%.

W e now indicate how slow adiabatic passage at large externalm agnetic eld allow sm easurem ent of the results of an exchange gate. In particular, SAP allows for preparation and measurement of the individual spin eigenstates, j1=2; 1=2i and j 1=2;1=2i. An exchange gate leads to partial rotation between these states, where the rotation angle is given by the product of the exchange energy during the gate, J (), and the time the exchange energy is non-zero, t_E . Finally, reversing SAP takes the lower energy eigenstate (js; si) back to j(0;2)Si while the higher energy eigenstate (j s; si) is mapped to $f_0 i$, a (1,1) charge state. The nalm easurem ent determ ines whether the nal state is the same as the initial state (the (0,2) result) or has changed to the state with the two spins exchanged (the (1,1) result). Thus, preparing the state j1=2; 1=2i and m easuring in the sam e basis distinguishes the results of the exchange-based rotation of the two-spin state. For exam ple, when the probability is 50% for either measurement result, a SWAP gate has been perform ed. W hen the probability goes to 100% of recovering the higher energy eigenstate (m easuring (1,1)), a com plete swap of the two spins has occurred (SWAP).

A s before, we consider the probability of returning to the lower energy eigenstate. Now, however, this state is the $\dot{p};$ si state as described in the previous subsection. A fler preparing this state, we perform the resonant exchange gate of angle $_{\rm E}$ = Jt=~ where t is the time spent waiting with exchange energy J. This leads to a rotation of the state $\dot{p};$ si. Its autocorrelation function is given by

$$A_{s; s}(t) = js; s(t) hs; s^{2}j$$
 (38)

$$= \cos^2(E_{\rm E}=2)$$
: (39)

If the exchange term $J \sim {}_{e}B_{nuc}$, then additionale ects due to nucleiw ould be observed; we evaluate these below .

W e em phasize that the com bination of RAP for preparation (prepares β i), SAP for preparation (prepares low er energy eigenstate of the nuclear eld, j i), RAP for m easurem ent (spin-to-charge in β i; jT_0 i basis) and SAP for m easurem ent (spin-to-charge in current eigen-states of the nuclear eld, j i), when com bined with the exchange gate (rotations of j i to j i+ ij i) allows for full state tom ography in the β i; jT_0 i subspace.

C. Errors in exchange gates

The primary error in exchange gates is likely due to charge-based dephasing and is directly related to the param etric dependence of the exchange energy, J, on gate voltages near the charge transition^{27,30,55}. In addition, other errors are possible due to the stochastic nature of the nuclear eld. For example, there is the possibility that the current value of the eld gradient frequency, \uparrow , is su ciently sm all to make the initial and naltransfer stages non-adiabatic. A lso, the gradient can ip sign in the course of the experiment. Finally, nite residual exchange interaction during SAP reduces e ectiveness. W e consider each of these in turn below.

In the far-detuned regime, the energy gap between the (1,1) singlet/triplet space and higher orbital states, as well as (2,0) and (0,2) charge states, is large (of order ~! $_0$, the orbital level spacing of a single dot, and $E_c=2$, the single dot charging energy, respectively). At dilution refrigerator tem peratures, this energy gap is m any tim es greater than k_bT , and absorption of a quanta of energy from the environment leading to incoherent excitation m ay be neglected. A lso in this regime, the residual exchange splitting is both num erically sm all and insensitive to rst order uctuations in detuning, , leading to little charge-based dephasing due to di erential coupling of the Bi state to the doubly-occupied states when com pared to the J_m i states' couplings to doubly-occupied states. The system remains sensitive to charge-based dephasing up to second order due variations in the tunnel coupling, T_c . If we can write variations of T_c from the mean as T_c , its correlation function is given generally by

h T_c (u +) T_c (u)i =
$$\sim^2$$
 d! S_{T_c} (!) e^{i!} : (40)

The corresponding phase noise term in the Ham iltonian is $V_{11} = T_c(u) \begin{pmatrix} & & \\ & &$

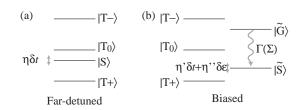


FIG. 9: Level structures of the double dot system in the (a) far-detuned regime, with charge dephasing shown, and (b) near the charge transition with charge-based decay and dephasing.

= $\frac{8T_{\rm c}J}{E_{\rm c}^2}$. 10 ³, again using $E_{\rm c}$ = 5 m eV, J = 0.3 m eV, and hT_{\rm c}i = 0.01 m eV.

As an example, a coherence between the β i and J_m i subspace in the far-detuned regime could be expected to decay due to the noise on T_c according to

he
$$\frac{i}{2} \int_{0} du^{0} T_{c}(u^{0}) i = \exp(2 \frac{Z}{d!} S_{T_{c}}(!) \frac{\sin^{2}(! = 2)}{(! = 2)^{2}})$$

(41)

W hile we consider a variety of noise sources in Appendix B, it is instructive here to take the case of white noise spectrum with $S_{T_c} = {}_0=2$. It leads to exponential decay of coherences between β i and states of the J_m i subspace with a constant ${}_{T_c} = {}^2 {}_0$. In general, as 1, this decay will be negligible.

The charge transition will have stronger dephasing when compared with the far-detuned regime. In addition to inelastic decay of the excited adiabatic state to the ground adiabatic state, the system is susceptible to uctuations in both and T_c , as J is potentially large and strongly dependent on gate parameters. In so far as the power spectra associated with T_c and have no appreciable spectral components at frequencies of order

, the excitation/relaxation term s between G and S may be neglected. Then we may restrict considerations to dephasing of coherence between the subspace of J_m i and the state S , and write the elective H am iltonian as

$$V_{11 \ 02} = \begin{bmatrix} 0 & T_{c}() + & 0 \\ & & & \\ &$$

(42) with $^{0} = \frac{2T_{c}}{=2+}$ and $^{00} = \frac{1}{2}(1 + \frac{1}{=2+})$. The accompanying noise is given again by Eqn. 41, but with $= (^{0})^{2} + (^{00})^{2}$ and the power spectrum replaced with

$$S_{11 \ 02} (!) = - S_{T_c} (!) + - S_{T_c} (!)$$
 (43)

W hile 0 m ay be small (1), near the charge transition 00 is of order unity. This indicates that noise in the detuning parameter has signi cant repercussions for coherences between singlet and triplet states during exchange gate operation.

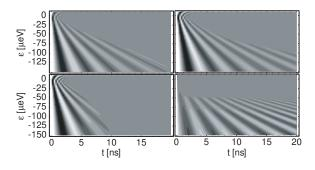


FIG.10: Decay of exchange oscillations for the four scenarios (clockwise from lower left): white noise, 1=f, ohm ic, and super-ohm ic (!²). White corresponds to probability 1 of ending in the initial state \dot{p} ; si after exchange interaction is on for a time $_{\rm E}$ (bottom axis), while black is probability 0 of ending in the initial state. Tunnel coupling is taken to be 10 eV, and the spectral density () is chosen for sim ilar behavior near = 50 eV. Note that 1=f terms increase decay in the slow oscillation lim it, while increasing powers of ! (white noise= 0, ohm ic = 1, super-ohm ic = 2) lead to more oscillations for sm aller exchange energies.

W e consider charge-based dephasing for the exchange gate according to Eqn. 41. In all cases we assume the spectral function has a high-frequency cuto such that

J. This assumption prevents dephasing noise from producing population changes (relaxation) due to energy conservation. A dditionally, we rewrite the expected probability of maintaining phase coherence (Eqn. 41) as

$$\exp(2^{2}P)$$
 (44)

where P = $\frac{R}{d!} S(!) \frac{\sin^2(E!=2)}{(!=2)^2}$ is set by the spectral function and the time of the exchange gate, E. This allows separation of the interaction strength () and the noise spectrum. Each spectrum considered has a norm alization parameter such that S(!) has units of inverse time.

W e note that in general, the number of observable exchange oscillations will be limited by these dephasing processes. By nding $T_2 = P^{-1} (^{-2})$ the observable number of oscillations goes as $T_2J=\sim$. When, for example, S (!) = =2, we may easily invert P (t) and nd $T_2 = ^{-2}=$.

C om paring the behavior of the ohm ic and super-ohm ic cases to the 1=f case (see A ppendix B), the limiting value of P for the super-ohm ic case and the power law tail of the ohm ic decay indicates that for sm all coupling parameter , the super-exponential 1=f terms (going as a gaussian) will dom inate at long times. For very short interaction times, all three will be less than the white noise contribution, which goes linearly in time. The di erent behaviors are shown in Fig. 10.

This indicates that electrical control of exchange interactions in double dot systems may be relatively robust with respect to nuclear spin degrees of freedom. However, during the exchange gate, the system is susceptible to charge-related dephasing. The observed decay of oscillations of R ef. 21, in which the decay rate appears to m atch the exchange energy such that the number of exchange oscillations observed is independent of the detuning, is qualitatively sim ilar to the behavior of oscillations in the presence of sub-ohm ic noise. A more detailed experimental analysis of the noise will be required before a direct comparison between experiment and theory will be possible.

IV. EXCHANGE GATES AND ECHO TECHNIQUES

The techniques of rapid adiabatic passage, slow adiabatic passage, and time-resolved control of the exchange interaction in the previous section have far reaching applications for quantum control of spins⁵⁶. In this section, we consider how exchange gates can undo the e ect of the quasi-static nuclear eld, greatly reducing the deleterious e ects of nuclear spins on electron spin coherences and allow ing for electron spin m easurem ents to determ ine nuclear spin correlation functions.

A. Spin-echo in the singlet-triplet basis

Since the nuclear elds vary slow ly on timescales compared to a typical pulse cycle time, a spin-echo pulse sequence can be used to refocus the spin singlet state. A spin-echo pulse sequence based on fast electrical control of the exchange interaction was demonstrated in Ref. 21. The experiment starts by using RAP to transfer j(0;2)S i to β i, preparing a separated singlet pair of electron spins. As demonstrated in the T_2 experiment, the hyper ne interaction mixes the singlet and triplet states on a 10 ns time scale. After a separation time $t_{\rm S}$, a exchange pulse (SWAP) is performed by adjusting the detuning to a region with a nite exchange energy. The exchange energy is then set to zero by moving to the fardetuned regime for a time $t_{\rm S}^{0}$, during which the singlet state refocuses.

The dephasing due to hyper ne interactions occurs by producing a relative, unknown phase between J"#i and J"i. Switching between these two states via exchange gates will produce an echo (recovery of the original state, β i) if the waiting time before and after the SW AP operation is the same. In other words, the pseudo-spin of β i and JT_0 i (the m_s = 0 subspace) is amenable to echo techniques using exchange interactions.

W e will use the pulse sequence of Fig. 8c. In the fardetuned regime at nite eld, β i and J_0 i mix due to nuclei, as per the H am iltonian of Eqn. 21. This mixing is driven by a relative constant, but unknown, energy, corresponding to the current value of

$$\sim \uparrow = {}_{e} \left(\hat{B}_{nuc;l;z} \quad \hat{B}_{nuc;r;z} \right) :$$
(45)

W ithin the corrections to the quasi-static approximation, $f = e(\hat{B}_{1;z}(t) = \hat{B}_{r;z}(t), where \hat{B}_{1(r);z}(t)$ are random, Gaussian variables described by Eqn. 12. For clarity, we rewrite it here:

$$z$$

h! (t+)! (t)i= d! S (!)e^{i!} (46)

For example, the singlet-singlet correlation function at nite eld (Eqn. 37) is modi ed, noting that

$$h\cos^{2}(\int_{0}^{t} (t^{0})dt^{0})i = \frac{1}{2} 1 + \exp(\int_{0}^{Z} d! S(!) \frac{\sin^{2}(!=2)}{(!=2)^{2}})$$
(47)

For S (!) with a high frequency cuto below 1=, we can Taylor expand the sin term . Then, comparison with Eqn. 37 indicates:

$$T_2 = d! S (!)$$
 (48)

Now, we consider how this result changes with the more complex sequence given by Fig. 8c, in particular its dependence on $_{\rm E}$ and $_{\rm S^{0}}$. If $_{\rm E}$ = 0, then nothing has changed from before, except now the system evolves according to $U_{\rm nuc}(_{\rm S^{0}})U_{\rm nuc}(_{\rm S}) = U_{\rm nuc}(_{\rm S} + _{\rm S^{0}})$. How-ever, what happens with nite $_{\rm E}$?

For our reduced two-level system, when $_{\rm E}$ 6 0 the e ective H am iltonian during this stage is given by

$$H_{eff;E} = \sim \uparrow_{x} = 2 + J(_{E})_{z} = 2$$
: (49)

where Paulim atrices with states $3i; J_0 i$ as a psuedospin, in our logical basis de ned above (i.e., $z = J_0 h T_0 j + h S_0$). Taking the turn-on of nite J to be instantaneous, the total evolution operator is

$$U(_{S^{\circ}}; _{E}; _{S}) = U_{nuc}(_{S^{\circ}}) \exp(iH_{eff;E} _{E} = \sim)U_{nuc}(_{S}):$$
(50)

W hen the exchange energy for the middle point satis es $J(E) = B_{nuc}$, we approximate the middle term of the evolution operator by $U_E(E) = \exp(-iE J(E)^2 = 2^{-2})$.

For now, taking ! to be constant, at the end of the pulse sequence, the probability of returning to the state j(0;2)Si (C) is given by

$$C = Tr_{nuc} \quad \text{h0je}^{i_{s0}^{*} a^{*} = 2} e^{i_{E} J(E)^{*} a^{*} = 2} e^{i_{s}^{*} a^{*} a^{*} = 2} \text{ ju}^{2}$$
(51)

:

To see the analogy between this evolution and a spin echo experiment, we insert unity after the initial ket, i.e., $\mathfrak{D}i = e^{iJ(E)^2/2} e^{-iJ(E)(1)=2^2} \mathfrak{D}i$, as 0 is the -1 eigenstate of z. The overall phase is irrelevant due to the absolute value term s, and so we rewrite the above as

$$C = Tr_{nuc} h 0 j e^{i_{s} 0!^{*} r_{x} = 2} e^{i_{E} J(E) r_{z} = 2^{*}} e^{i_{s} !^{*} r_{x} = 2} e^{i_{E} J(E) r_{z} = 2^{*}} j p i^{2} :$$
(52)

The term in parenthesis, an exchange gate, is a rotation of angle $_{\rm E}$ = $_{\rm E}$ J ($_{\rm E}$)=~ about the z axis of the psuedospin. It acts on the operator U_{nuc}($_{\rm S}$) = e $^{\rm i_{S}}$ * $^{\rm r_{x}=2}$, ipping the sign of the $_{\rm x}$ operator when $_{\rm E}$ = (SW AP).

We can probe its e ects by analogy with standard spin echo. For example, when $_{\rm E}$ = , we get C = $\frac{1}{2}$ [l + exp(${\rm hl^2i(_{S} _{S^0})^2=2}$]. This means the dephasing due to nuclei in the rst half of the sequence is exactly undone when the rephasing time is equal ($_{\rm S} = _{S^0}$). For xed $_{\rm S} + _{S^0}$, the probability of returning to the singlet state as a function of $_{\rm S} _{S^0}$ and $_{\rm E}$ should exhibit 50% mixing expected for dephasing when $j_{\rm S} _{S^0}j>T_2$, and when $_{\rm E}$ J=~ is not an odd integer multiple of . For example, setting $_{\rm S} + _{S^0} = 100$ ns, and using $_{\rm E}$ such that J ($_{\rm E}$) = ~ $_{\rm e}$ (20 m T), the probability exhibits this behavior.

In practice, the instantaneous approximation breaks down in realistic situations, as does the J $_{\rm e}B_{\rm nuc}$ assumption. The form er is easily xed by noting that such a \Rabi" type pulse only has sensitivity to the integrated area, i.e., = J((t))dt. The latter requires working with nite $_{\rm E}$. This e ect has been considered in detail elsew here⁵⁴.

B. Probing nuclear spin dynam ics through echo techniques

So far the analysis has worked entirely within the Q SA. How ever, the echo sequence in principle reveals higher order dynam ical inform ation about the nuclear eld and other noise sources. E ects of nuclear spin dynam ics on electron spin decoherence has been considered by several authors^{14,15,17,28,29}. We now consider the echo sequence with \ref{t} (t) a G aussian variable slow ly varying in time. This allows a large range of possible noise sources and correlation functions to be considered.

A ssum ing (for the m om ent) that the exchange gate is of high delity and insensitive to the current value of $\hat{A_z}$, the m easured result of the echo sequence is given by

$$= \cos^{2} \left[\left(\begin{array}{c} \uparrow (t) dt + \\ t_{s} \end{array} \right)^{t} (t) dt + \left(\begin{array}{c} \uparrow (t) dt \right)^{t} = 2 \right] (54)$$

$$= \frac{1}{4} [e^{i} + e^{i} + 2]$$
(55)

$$= \frac{1}{2} \left[e^{h^{2} i = 2} + 1 \right]$$
 (56)

where $= \frac{R_{t_s + t_s \circ}}{t_s} \uparrow (t)dt + \frac{R_{t_s}}{0} \uparrow (t)dt$. The second moment of is

$$h_{S^{\circ}}^{2}i = h_{S^{\circ}}^{2}i + h_{S^{\circ}}^{2}i - 2h_{S^{\circ}}_{S^{\circ}}i$$
 (57)

with $h_{S^0}i = \int_{S^0} d S() \frac{4}{2} \sin^2(t_{S^0} = 2) \prime (t_{S^0} = T_2)^2$ and similarly for S. The cross term, corresponding to the correlations between the two frequencies, is $\frac{7}{2}$

$$2h_{S^{\circ}} = d_{S} = d_{S} () \frac{\sin(t_{S} = 2)\sin(t_{S^{\circ}} = 2)}{(=2)^{2}} e^{i(t_{S} + t_{S^{\circ}})} = 2$$
(58)

F inally, when $t_S = t_{S^0}$, the second m om ent is

h²i=2^d S()
$$\frac{\sin^2(t_s = 2)}{(=2)^2}$$
[1 e^{its}]: (59)

For low frequency noise, with cuto ' $[d^{2}S()]^{\frac{1}{2}-2}$ $1=t_{s}$, we obtain $h^{2}i$ ' $2(t_{s})^{2}$ (t_{s})^{2}, or decay in the total wait time $2t_{s}$ with an elective time constant

$$\Gamma_{2;SE} = 8^{1=4} (\Gamma_2 =)^{1=2}$$
: (60)

O ur evaluation has implicitly assumed that above the cuto , ,S(!) dies o at least as 1=!³. We suggest that this is appropriate for interaction times on the order of m icroseconds initial decay of the nuclear spin correlation function is quadratic. For longer interaction times, a di erent decay morphology (going as exp(t³)) could be observed.

O urpredicted decay is consistent with the experiments of R ef.21. In R efs.17,18,28,29, is of order 10 m s⁻¹, giving T_{2;SE} = 2 s. However, addition exponential decay could be observed if the high frequency cut-o assumed above has a too-slow decay, going as !⁻² with < 1. Furtherm ore, higher order pulse sequences, such as C arr-P urcell, will likely allow for extensions of the echo signal to substantially longer times^{57,58,59}.

The experiments discussed in the previous sections demonstrate that the hyper ne interaction is e cient at dephasing an initially prepared spin singlet state on a 10 ns timescale. By using a simple spin-echo pulse sequence, this bare dephasing time was extended by over a factor of 100, to times $T_2 > 1.2$ s. Further experimental e ort will be required to fully map out the nuclear correlation function and extend the lower bound on electron spin coherence times.

V. CONCLUSIONS

We have shown how a model combining charge and spin interactions for two-electrons in a double quantum dot e ectively describes the experimental results of Refs. 20,21. By starting with the case of a single electron in a single dot, we employed the quasi-static approximation^{10,12,15,17,18,27,28,29}, and considered its applicability to describing current experimental results.

The spin interactions with nuclear spins are extended to the double dot case, and two regim es em erge: the fardetuned regim e, in which two electrons are in separate dots and interact with independent nuclear elds, and the charge transition, in which the two electrons m ay transition from a separated orbital state to a doublyoccupied, single-dot state.

Thism odelwas used to describe spin blockade, and we found spin blockade is broken by interactions with nuclei near zero magnetic eld, explaining the experimental results of Johnson et al. (Ref. 20). A striking magnetic eld dependance is derived, consistent with observed experimental behavior. This indicates that the dominant mechanism for spin blockade at nite magnetic eld is trapping of the $m_s = 1$ separated spin states, as their mixing with the charge-transition-allowed singlet jG i is suppressed by nite Zeem an splitting. O bservation of the breaking of spin blockade near zero eld provides a sensitive measure of the magnitude of the random nuclear-spin-induced magnetic eld.

T in e-dom ain control of local potentials, achieved through manipulation of electrostatic depletion gates, provides powerful mechanisms for preparing and measuring spin singlets, as well as eigenstates of the nuclear

eld. These techniques have been exploited by Petta et al. to measure the elective dephasing of a two-spin entangled state, and to probe via coherent oscillations in the $m_s = 0$ two-spin subspace the exchange interaction as controlled by gate voltages²¹. Limiting mechanisms for such oscillations, due to charge uctuations of indeterm inate nature, are considered for a variety of environm ental noise spectra.

Finally, we analyzed how controlled exchange interactions can protect the electron spin from the deleterious e ect of nuclear spins by working within a two-spin subspace, putting in speci c term sprotocols previously conceived m ore generally. We expect the limiting mechanism for the rephasing of the two-spin states comes from corrections to the quasi-static approximation, and as such, spin-echo experiments provide a useful measure of the validity of this approximation.

A cknow ledgm ents

The authors would like to thank H.A.Engel, W.Dur, P.Zoller, G.Burkard, and D.Loss for helpful discussions. This work was supported by ARO, NSF, A lifed P.Sloan Foundation, D avid and Lucile Packard Foundation. APPENDIX A: AD IABATIC ELIM INATION FOR NUCLEAR -SPIN -M EDIATED INELASTIC DECAY

W e will transform the superoperator (Eqn.23) into the interaction picture, but rst introduce matrix elements between the eigenstates of the quasi-static elds and the state 5i occurring in the superoperator. For a single spin in a magnetic eld $B = B_{nuc}(x;y;z)$ and $\beta j = B_{nuc}n$ (the rom an variables x;y;z;n are chosen such that the nuclear eld contribution will be of order unity), the eigenstates may be written by rotation from spin states aligned with the z-axis (fj'i; #ig):

The limit is taken only to remove the degenerate case of eld anti-aligned with the z-axis, i.e., B = (0;0; B), which would be degenerate for thism atrix, and is in plicit in what follows. The corresponding eigenvalues of the H am iltonian are $\sim n=2$ in this notation.

Setting $\mathfrak{F}i = (\mathfrak{J}^{\sharp}i) = 2$ and using the single spin transformations for l and r separately (with $\mathfrak{B}^1 = B_{nuc}^1(x_1;y_1;z_1); \mathfrak{B}^1 = n_1$ and similarly for r), we write

$$c_{1=2;1=2} = \frac{1}{2}; \frac{1}{2}; S = \frac{1}{N} [(x_1 + iy_1)(n_r + z_r) - (n_1 + z_1)(x_1 + iy_1)]$$
(A2)

$$c_{1=2; 1=2} = \frac{1}{2}; \frac{1}{2} S = \frac{1}{N} [(n_1 + z_1)(n_r + z_r) (x_1 + iy_1)(x_r - iy_r)]$$
(A3)

$$c_{1=2;1=2} = \frac{1}{2}; \frac{1}{2}; S = q_{1=2;1=2}$$
 (A4)

$$c_{1=2; 1=2} = \frac{1}{2}; \frac{1}{2} S = c_{1=2;1=2}$$
 (A 5)

and N =
$$8n_1n_r(n_1 + z_1)(n_r + z_r)$$
 (A 6)

It is convenient to de ne $c_{++} = c_{1=2;1=2}$ and $c_{+-} = c_{1=2;1=2}$ as the spin-aligned and spin-anti-aligned coe cients, respectively. This allows us to express β i occurring in Eqn. 23 in terms of the eigenstates of the Ham iltonian as

$$\mathbf{\dot{j}} \mathbf{\dot{j}} = \sum_{s;s^{0}}^{X} \mathbf{c}_{s;s^{0}} \, \mathbf{\dot{j}}; \mathbf{s}^{0} \mathbf{\dot{i}} = \mathbf{c}_{++} \, \frac{1}{2}; \frac{1}{2} + \mathbf{c}_{+} \, \frac{1}{2}; \, \frac{1}{2} \, \mathbf{c}_{-} \, \frac{1}{2}; \frac{1}{2} + \mathbf{c}_{++} \, \frac{1}{2}; \, \frac{1}{2}$$
(A7)

In the interaction picture, each eigenstate js; s⁰i evolves according to

$$\dot{\mathfrak{F}};s^{0}(t)i = e^{iE_{s;s^{0}}t = \epsilon} \dot{\mathfrak{F}};s^{0}i = e^{i(sn_{1} e^{B_{nuc;1} + s^{0}n_{r}} e^{B_{nuc;r}})t};$$
(A8)

and $\mathfrak{F}(t) \mathbf{i} = \bigcap_{s;s^0} c_{s;s^0} \mathfrak{F}; s^0(t) \mathbf{i}$.

W ith these results, the buivillian m ay be put into the interaction picture:

$$\simeq = () = 2 \sum_{s;s^{0};r;r^{0}}^{X} C_{s;s^{0}} C_{r;r^{0}} e^{i[(r - s)n_{1} e^{B_{nuc;1}} + (r^{0} - s^{0})n_{r} e^{B_{nuc;r}}]t} L_{s;s^{0};r;r^{0}} [\sim]$$
 (A9)

where
$$L_{s;s^{0};r;r^{0}}[\sim] = [\dot{p};s^{0}hr;r^{0}j\sim + \sim \dot{p};s^{0}hr;r^{0}j 2 f hr;r^{0}j\sim \dot{p};s^{0}hG j]$$
 (A 10)

So far, this result is exact within the QSA.

When () $_{e}B_{nuc;1}$; $_{e}B_{nuc;r}$, the exponential phase term s of Eqn.A 9 oscillate substantially faster than ~ evolves. A diabatic elimination becomes an appropriate approximation when we may neglect quickly rotating terms, i.e., if we may neglect certain degenerate cases, such as situations with $\dot{p}_{1e}B_{nuc;1}$ $n_{re}B_{nuc;r}j$. (). In addition, we are implicitly assuming that ()' ($+E_{s;s^0} = E_{r;r^0}$), which is appropriate for large and smooth phonon density of states.

M ore explicitly, we can average each term of over several spin rotations and m ake a B orn approximation:

$$e^{i[(r \ s)n_{1} \ e^{B_{nuc;1}+} (r^{0} \ s^{0})n_{r} \ e^{B_{nuc;r}}t} L_{s;s^{0};r;r^{0}}[\sim(t)]! \quad \frac{1}{t} e^{i[(r \ s)n_{1} \ e^{B_{nuc;1}+} (r^{0} \ s^{0})n_{r} \ e^{B_{nuc;r}}t^{0}} dt^{0} \ L_{s;s^{0};r;r^{0}}[\sim(t)]$$
(A 11)

The time averaging for a given $s_i s^{0}$; $r_i r^{0}$ is straightforward so long as $n_1 B_{nuc;1} \in n_r B_{nuc;1}^{4}$, giving

$$\lim_{t \to 1} \frac{1}{t} \int_{t}^{Z} e^{i[(r - s)n_{1-e}B_{nuc;1} + (r^{0} - s^{0})n_{r-e}B_{nuc;r}]t^{0}} dt^{0} = s; r - s^{0}; r^{0}$$
(A 12)

Thus term s with quickly varying phase go to zero.

APPENDIX B:DEPHASING POW ER SPECTRA

We now evaluate dephasing in exchange gates due to charge uctuations for a variety of spectral functions. The error should go as $[1 \exp({^2P})]=2$, where the value depends only on the detuning parameter. The impact of the particular spectral function is encompassed in P = $\frac{R}{d!}$ S (!) $\frac{\sin^2(t!=2)}{(!=2)^2}$. We have assumed that S (!) has a high frequency cuto 1=t.

1. W hite noise

We set S (!) =
$$\frac{1}{2}$$
 e^{!=}. Then we can evaluate

$$P = \frac{2}{2} d! \frac{\sin^2(! t=2)}{(!=2)^2} e^{!=} t: \quad (B1)$$

This indicates the expected exponential decay of coherence due to white noise dephasing.

⁴ W hen integrating over nuclear spin degrees of freedom, this corresponds to a surface of m easure 0.

W ith S(!) = 2^{2} and frequency cuto s B < ! < 1=t,

$$P = 2 \log[=B](t)^2$$
: (B2)

For a bath of 1=f distributed uctuators, the initial dephasing is quadratic in the time of interaction, and increases as the measurement timescale (1=B) increases. At long times, the decay is gaussian, with super-exponential suppression of coherence.

3. Ohm ic noise

Taking $S(!) = g!e^{!}$, evaluation of P is possible, giving

$$P = 2g \log[1 + (t)^{2}]$$
: (B3)

W hen considered in the decay function exp (${}^{2}P$), this gives a non-exponential decay law, exp (${}^{2}P$) = [1 + (t)²] ${}^{2g}{}^{2}$. In the short time limit, this is quadratic decay, going as 1 2 (g²) (t)² + O ((t)⁴), while the long time behavior is a power law with power 4g 2 .

4. Super-ohm ic noise

For the nal spectral function considered here, we set $S(!) = {}^{1} ! e {}^{!} = where > 1$ indicates super-ohm ic noise. Evaluation of P proceeds in a straightforward m anner, giving

$$P = \frac{1}{4} (1) - 1$$

h i o
1+ (t)^{1/2} cos[(1)tan¹(t)] :(B4)

- ¹ D.D.Awschalom, N.Samarth, and D.Loss, eds., Semiconductor Spintronics and Quantum Computation (Springer-Verlag, Berlin, 2002).
- ² D.D.Awschalom and M.E.Flatte, Nat. Phys. 3, 153 (2007).
- ³ D. Loss and D. P. D iv incenzo, Phys. Rev. A 57, 120 (1998).
- ⁴ A. Im am oglu, D. D. Aw schalom, G. Burkard, D. P. D i-Vincenzo, D. Loss, M. Sherwin, and A. Sm all, Phys. Rev. Lett. 83, 4204 (1999).
- ⁵ J.M. Taylor, H.-A. Engel, W. Dur, A. Yacoby, C.M. Marcus, P. Zoller, and M. D. Lukin, Nature Physics 1, 177 (2005).
- ⁶ R.Hanson, L.P.Kouwenhoven, J.P.Petta, S.Tanucha, L.M.K.Vandersypen, cond-m at/0610433.
- ⁷ V.N.Golovach, A.Khaetskii, and D.Loss, Phys. Rev. Lett. 93, 016601 (2004).
- ⁸ A.V.K haetskiiand Y.V.N azarov, Phys.Rev.B 61, 12639 (2000).
- ⁹ A.V.Khaetskii and Y.V.Nazarov, Phys. Rev. B 64, 125316R (2001).
- ¹⁰ G.Burkard, D.Loss, and D.P.D N incenzo, Phys. Rev.B 59, 2070 (1999).
- ¹¹ I.A.Merkulov, A.L.E fros, and M.Rosen, Phys.Rev.B 65, 205309 (2002).
- ¹² A.V.K haetskii, D.Loss, and L.G lazm an, Phys. Rev.Lett. 88, 186802 (2002).
- ¹³ S. I. Erlingsson and Y. V. Nazarov, Phys. Rev. B 66, 155327 (2002).
- ¹⁴ R.de Sousa and S.Das Samma, Phys. Rev. B 68, 115322 (2003).
- 15 W .A.Coish and D.Loss, Phys.Rev.B 70,195340 (2004).
- ¹⁶ K.Schulten and P.G.W olynes, J.Chem.Phys.68, 3292 (1978).
- ¹⁷ W. Yao, R.-B. Liu, and L. J. Sham, Phys. Rev. B 74, 195301 (2006).
- ¹⁸ C.Deng and X.Hu, Phys.Rev.B 73, 241303 (2006).
- ¹⁹ A. S. Bracker, E. A. Stina, D. Gammon, M. E. Ware, J. G. Tischler, A. Shabaev, A. L. E fros, D. Park, D. Gershoni, V. L. Korenev, I. A. Merkulov, Phys. Rev. Lett.

where (x) is the gamma function. This type of decay has a limiting value of

$$\lim_{t \to 1} P = 4 (1) - (B5)$$

and short time behavior according to

For visual comparison, we calculate the expected, observable R abioscillations using SAP as a function of time at nite exchange (t_E) and at detuning in Fig.10. In essence, increasing the exponent of the noise spectra (from 1=! to constant to !) leads to more oscillations as detuning ism adem ore negative, i.e., as the adm ixture of charge decreases.

94,047402 (2005).

- ²⁰ A.C.Johnson, J.Petta, J.M. Taylor, M.D.Lukin, C.M. Marcus, M.P.Hanson, and A.C.Gossard, Nature 435, 925 (2005).
- ²¹ J.R.Petta, A.C.Johnson, J.M. Taylor, E.Laird, A.Yacoby, M.D.Lukin, and C.M. Marcus, Science 309, 2180 (2005).
- ²² F.H.L.Koppens, J.A.Folk, J.M.Elzem an, R.Hanson, L.H.W illem s van Beveren, I.T.Vink, H.-P.Tranitz, W.Wegscheider, L.P.Kouwenhoven, and L.M.K.Vandersypen, Science 309, 1346 (2005).
- ²³ F.H.L.Koppens, C.Buizert, K.J.Tielrooij, I.T.Vink, K.C.Nowack, T.M eunier, L.P.Kouwenhoven, and L.M. K.Vandersypen, Nature 442, 766 (2006).
- ²⁴ E.A. Laird, J.R. Petta, A.C. Johnson, C.M. Marcus, A.Yacoby, M.P.Hanson, A.C.Gossard, Phys.Rev.Lett. 97,056801 (2006).
- ²⁵ J.Schliem ann, D. Loss, and A.H.M acD onald, Phys.Rev. B 63, 085311 (2001).
- ²⁶ J.M. Taylor, W. Dur, P.Zoller, A.Yacoby, C.M. Marcus, and M. D. Lukin, Phys. Rev. Lett. 94, 236803 (2005).
- ²⁷ W .A.Coish and D.Loss, Phys. Rev. B 72, 125337 (2005).
- ²⁸ W.M.W itzel, R.de Sousa, and S.Das Sarma, Phys. Rev. B 72, 161306 (2005).
- ²⁹ N. Shenvi, R. de Sousa, and K. B. W haley, Phys. Rev. B 71, 224411 (2005).
- ³⁰ X.Hu and S.Das Sam a, Phys. Rev. Lett. 96, 100501 (2006).
- ³¹ D.Klauser, W.A.Coish, and D.Loss, Phys. Rev. B 73, 205302 (2006).
- ³² T. Brandes and B. Kramer, Phys. Rev. Lett. 83, 3021 (1999).
- ³³ T.Fujisawa, Y.Tokura, and Y.Hirayama, Phys.Rev.B. (Rapid Comm.) 63, 081304 (2001).
- ³⁴ T. Brandes and T. Vorrath, Phys. Rev. B 66, 075341 (2002).
- ³⁵ R.de Sousa and S.Das Sam a, Phys. Rev. B 67, 033301 (2003).
- ³⁶ R.Hanson, B.W itkamp, L.M.K.Vandersypen, L.H.W. van Beveren, J.M. Elzerman, and L.P.Kouwenhoven,

Phys.Rev.Lett.91, 196802 (2003).

- ³⁷ M. Kroutvar, Y. Ducommun, D. Heiss, M. Bichler, D. Schuh, G. Abstreiter, and J. J. Finley, Nature 432, 81 (2004).
- ³⁸ D.Paget, G.Lampel, B.Sapoval, and V.Safarov, Phys. Rev.B 15, 5780 (1977).
- ³⁹ W . W itzel and S. D as Samma, Phys. Rev. B 74, 035322 (2006).
- ⁴⁰ K.A.AlHassanieh, V.V.Dobrovitski, E.Dagotto, and B.N.Harmon, Phys. Rev. Lett. 97, 037204 (2006).
- ⁴¹ W .G.van der W iel, S.De Franceschi, J.M .Elzerman, T. Fujisawa, S.Tarucha and L.P.Kouwenhoven, Rev.Mod. Phys. 75, 1 (2003).
- ⁴² K. Ono and S. Tanucha, Phys. Rev. Lett. 92, 256803 (2004).
- ⁴³ J.M. Taylor, A. Im am oglu, and M. D. Lukin, Phys. Rev. Lett. 91, 246802 (2003).
- ⁴⁴ S.I.Erlingsson, O.N. Jouravlev, and Y.V. Nazarov, Phys. Rev. B 72, 033301 (2005).
- 45 M .S.Rudner, L.S.Levitov, cond-m at/0609409.
- 46 G.Ramon,X.Hu, cond-m at/0610585.
- ⁴⁷ Erlingsson, S. I., Nazarov, Y. V. and Falko, V. I., Phys. Rev. B 64, 195306 (2001).
- ⁴⁸ O.N. Jouravlev and Yu.V.Nazarov, Phys.Rev.Lett.96, 176804 (2006)
- ⁴⁹ J. M. Elzerman, R. Hanson, L. H. W. van Beveren, B.W itkam p, L.M. K. Vandersypen, and L. P. Kouwen-

hoven, Nature 430, 431 (2004).

- ⁵⁰ T.M. eunier, I.T.Vink, L.H.W illem s van Beveren, K-J. Tielrooij, R.Hanson, F.H.L.K oppens, H.P.Tranitz, W. Wegscheider, L.P.K ouwenhoven, and L.M.K.Vandersypen, cond-m at/0609726.
- ⁵¹ R. Hanson, L. H. W illem s van Beveren, I. T. Vink, J. M. Elzerman, W. J. M. Naber, F. H. L. Koppens, L. P. Kouwenhoven, L. M. K. Vandersypen, Phys. Rev. Lett. 94, 196802 (2005).
- ⁵² J.R.Petta, A.C.Johnson, A.Yacoby, C.M.Marcus, M.P. Hanson, and A.C.Gossard, Phys. Rev. B. 72, 161301 (2005).
- ⁵³ T.Fujisawa, T.H.Oosterkamp, W.G.van der Wiel, B.W. Broer, R.Aguado, S.Tarucha, and L.P.Kouwenhoven, Science 282, 932 (1998).
- ⁵⁴ J. M. Taylor and M. D. Lukin, Quant. Inf. Proc. 5, 503 (2006).
- $^{\rm 55}$ M .Stopa and C .M .M arcus, cond-m at/0604008.
- ⁵⁶ R. Hanson and G. Burkard, Phys. Rev. Lett. 98, 050502 (2007).
- ⁵⁷ W.M.W itzel and S.Das Samma, Phys. Rev. Lett. 98, 077601 (2007).
- ⁵⁸ W . Zhang, V. D obrovitski, L. F. Santos, L. Viola, B. N. Harmon, cond-m at/0701507.
- ⁵⁹ D.D.Bhaktavatsala, V.Ravishankar, V.Subrahm anyan, quant-ph/0702035.