D ensity of kinks after a quench: W hen sym m etry breaks, how big are the pieces?

Pablo Laguna^(1;2) and W ojciech Hubert Zurek⁽¹⁾ ⁽¹⁾ Theoretical A strophysics, T-6, M S B 288 Los A lam os N ational Laboratory, Los A lam os, NM 87545, U SA ⁽²⁾ D epartment of A stronom y & A strophysics and C enter for G ravitational Physics & G eom etry P enn State U niversity, U niversity P ark, PA 16802, U SA (M arch 24, 2022)

Numerical study of order parameter dynamics in the course of second order (Landau-Ginzburg) symmetry breaking transitions shows that the density of topological defects, kinks, is proportional to the fourth root of the rate of the quench. This con m s the more general theory of dom ain-size evolution in the course of symmetry breaking transform ations proposed by one of us [1]. U sing these ideas, it is possible to compute the density of topological defects from the quench timescale and from the equilibrium scaling of the correlation length and relaxation time near the critical point.

05.70 Fh, 11.15 Ex, 67.40 Vs, 74.60-w

The dynam ics of symmetry breaking phase transitions has been the focus of attention because of its im plications for cosm ological scenarios [1,2,3,4,5] and its in portance in the context of condensed m atter physics [6,7,8,9,10,11]. The likely cosm ological setting for this process involves a second order phase transform ation associated with a non-conserved order parameter '. Initially, the system is near equilibrium in the symmetric phase with h' i = 0. W hen the e ective potential assum es the \som brero" shape, ' is forced to make a choice of one of m any possible broken sym m etry true vacua. A spointed out by K ibble [3] in the cosm ological context, the niteness of the speed of light in plies that the choices of the new broken symmetry vacuum must be independent in su ciently distant regions of space. Therefore, when the hom otopy group, characterizing the relation between the manifold of broken symmetry vacua and the space in which ' evolves, is non-trivial, locally independent choices of the new vacuum will lead to topologically stable objects such as monopoles, cosmic strings, or domain walls. The initial density of such defects is of great interest and cannot be deduced from the scenario sketched above, save for a much too generous lower lim it which follows from the lightcone causality alone [12].

As suggested in [1], it is also possible to study \cosmological" mechanisms of defect formation in condensed matter. In this context, the estimate of defect density based on speed of light arguments is considerably less useful than in cosmological situations. Thus, along with the proposal for condensed matter tests of defect formation in cosmological scenarios, a theory aim ed at computing the defect density was developed [1,11]. The key idea is to realize that the order param – eter can only become correlated through its dynam ics. Furtherm ore, in the vicinity of the critical tem perature $T_{\rm C}$, order param eters exhibit universal behavior characterized by two simultaneously occurring divergences. That is, when param etrized in terms of the relative tem perature = $(T_{\rm C} ~ T)=T_{\rm C}$, both the equilibrium healing length (also known as the correlation length)

and the dynam ical relaxation time

$$= _{0} = jj$$
 (2)

will simultaneously diverge at the critical tem perature (see Fig. 1). Above, $_0$ and $_0$ characterize the low tem perature (T = 0; = 1) values of the healing length and relaxation time, respectively.

The healing length and the dynamical relaxation time have similar physical signi cance. is the distance over which the order parameter returns to its equilibrium value when perturbed, for instance, by the boundary conditions. is also the typical scale of the perturbations; that is, to the leading order, the correlation function of perturbations away from equilibrium value, ' (x;t), behaves as

$$h'(x;t); '(x + ;t)i exp(j =):$$
 (3)

Below T_c , the spatial order is established on scales much larger than ; however, the scale over which the healing occurs | for example, from the \wounds" in-

icted by topological defects | is characterized by . Similarly, characterizes the time required for the order parameter to relax to its equilibrium value. During the phase transition, in the immediate vicinity of the critical temperature, the motion will be often overdamped (that is, dominated by the rst time derivative of the order parameter) and = $_0=jj$.

The estim ate of the density of defects put forward in R ef. [1] is based on a linear quench,

$$t = Q$$
; (4)

which is expected to be a suitable approximation in the neighborhood of $T_{\rm C}$. In (4), $_{\rm Q}$ is the quench timescale

and t the time before (t < 0) and affer (t > 0) the transition (= 0). When the critical temperature is crossed at the xed rate given by Eq. (4), there will come a moment when the order parameter | because of the critical slowing down implied by Eq. (2) | will be simply unable to adjust its actual correlation length to the equilibrium given by Eq. (1). This will occur when the time remaining until the transition, \hat{t} , equals the relevant dynam ical relaxation time (\hat{t}), that is, when

$$(\hat{\mathsf{t}}) = {}_{0} = (\hat{\mathsf{t}} = {}_{Q}) = \hat{\mathsf{t}} :$$
(5)

This equation yields a relative tem perature

at which the evolution of the order parameter will cease to follow equilibrium. At this point, the correlation length of ' will cease to diverge in accord with Eq. (1), as the phase transition region is traversed. Instead, will reach a value approximately given by

$$\hat{} = {}_{0} = j \hat{}_{j} = {}_{0} ({}_{Q} = {}_{0})^{1+} :$$
 (7)

Regions more distant than [^]w ill be forced to select the new vacuum independently.

A n essentially equivalent estim ate of the characteristic dom ain size is obtained from the \causalhorizon" idea, but only when the appropriate velocity of the signalpropagation on ' is adopted [1,11]. That velocity is of the order of v = = for the dynam icalprocesses correlating di erent regions of the order param eter. Thus, the size of the corresponding causalhorizon size (and, therefore, the size of the dom ain) will be no m ore than h (£) = v (£) £' ^.

In any case, the size of independently selected domains of the new vacuum will be given, to the leading order, by ^, which will also determ ine the typical separation of topological defects and, therefore, the initial defect density n. For instance, for monopoles n $1=(f^{)^{D}}$; with D the space dimension and f O(1) a factor presumably somewhat larger than unity. f takes into account the possibility that the independent choices of the vacuum may be sim ilar anyway, and that the correlations length will slow ly grow following the instant \hat{t} due to di usion, etc.; the key prediction of the theory of [1] is in any case the scaling, as is usually the case in the critical phenomena.

The aim of the work in this Letter is to test this theory with a computer experiment. The immediate motivation of our research comes from recent superuid experiments [7,9,10]. These experiments follow the original suggestion in Ref. [1] and appear to support the estimate of defect formation based on $\hat{}$. While the quench-generated density of vortex lines is somewhat uncertain, it is, nonetheless, in accord with the theory summed up above but in conject with the ideas based on activation and G inzburg temperature [12]. However, these experiments were, at least so far, unable to vary the quench time $_{\rm Q}$. Thus, it was not possible to system atically test the key predictions of Ref. [1], namely the power law dependence of the size of the fragments of the broken symmetry vacuum on the quench rate $_{\rm Q}$ ¹ given by Eq. (7), and the complementary dependence of the initial number of defects.

To investigate this issue, we considered the num erical evolution of a one-dim ensional system [13] for a real eld ' according to the equation of motion derived from the Landau-G inzburg potential V (') = ('⁴ $2'^{2} + 1$)=8 : The system is assumed to be in contact with a therm al reservoir. Thus, it obeys the Langevin equation

$$' + '_{axx}' + 0, V(') = #:$$
 (8)

The noise term # has correlation properties

$$h\#(x;t);\#(x^{0};t^{0})i=2 (x^{0} x) (t^{0} t): (9)$$

In Eq. (9), is the overall dam ping constant which also helps characterize the amplitude of the noise through Eq. (8). The parameter measures the distance from the phase transition and varies according to Eq. (4); that is, = $m in(1; t=_0)$. describes the tem perature of the reservoir and is kept constant throughout this work. This separate parametrization of and was adopted to correspond to the situation in super uid He⁴, where the symmetry breaking can be induced by the change of the pressure and occurs with inconsequential adjustments of the absolute tem perature [1,7]. The second order time evolution allows us in principle to make contact with cosmology, but, in the regime considered here, the evolution is dom inated by the dissipative term '_. Hence, in e ect, we are dealing with the time dependent Landau-G inzburg equation.

W e investigate the creation of kinks as a function of $_{0}$ by starting at some < 0 suitably above the transition, and then gradually adjusting the shape of the potential in accord with Eq. (4). Figure 2 shows a sequence of \snapshots" of ' obtained in the course of such a quench. W hen < 0, ' uctuates around its expectation value h' i = 0. The sam e situation initially persists for slightly positive . However, further below T_c , 'settles locally around one of the two alternatives: h' i = : Moreover, local choices of one of these two alternatives cannot be easily undone once a certain symmetry breaking is selected, unless the kinks are separated by distances no larger than (see Fig. 2).

To test the predictions of defect density in Ref. [1], we note again that, for a sizable and su ciently small , the damping term '_ in Eq. (8) is bound to dom inate. Such overdam ped evolution will take place whenever $^2 > jj$ [14]. In our case, > 1 and j'j 1. The characteristic relaxation time is then given by = = jj:Consequently, = 1 in Eq. (2), and

$$\hat{t} = \frac{p}{Q} : \qquad (10)$$

The corresponding value of the relative temperature immediately yields, ^ = $f_{=Q} = \frac{1}{Q} = \frac{1}{Q}$: It follows that

$$\hat{} = _{0} (_{Q} =)^{1=4}; \qquad (11)$$

where we have adopted = 1=2 in accord with the Landau-G inzburg theory and in agreement with the critical exponents inferred from the behavior of the healing length in Fig. 1. Eqs. (10) and (11) are expected to be applicable as long as the condition $^2 > jj$ holds at ^, which in turn im plies = $_0 > 1$.

Figure 3 is the principal result of our paper. It illustrates the density of kinks obtained in a sequence of quenches with = 1 for various $_{Q}$ values. For each $_{Q}$, the phase transition was simulated 15 times, starting at = 1 (except for the shortest and longest $_{Q}$, which were initiated at = $10\frac{p}{Q}$). Our com - putational domain had periodic boundary conditions. Production runs were carried out with resolution of 16,384 gridpoints. Convergence was checked by com - paring results at di erent resolutions. The \physical" size of the com putational ring in the production runs was 2,048 units. At this scale, the ring is large enough, so boundary e ects are avoided.

The number of kinks produced by the quench was obtained by counting the number of zeros of '. A bove and immediately below $T_{\rm C}$, there is a signi cant number of zeros which have little to do with the kinks (see Fig. 2). However, as the quench proceeds, the number of zeros quickly evolves tow ards an \asym ptotic" value (see Fig. 4). This change of the density of zeros and its eventual stabilization is associated with the obvious change of the character of ' and with the appearance of the clearly de ned kinks. By then, the number of kinks is nearly constant in the runs with long o, and, correspondingly, their kink density is low . Even in the runs with the sm allest $_{\rm O}$, there is still a clear break between the post-quench rates of the disappearance of zeros and the long-time, relatively sm all rate at which the kinks annihilate.

In the regime here investigated, the theoretical scaling relation for the number density of kinks, n $(=_{Q})^{\frac{1}{4}}$ 1=f[^]; appears to be well satistical, with f 8. It is interesting to note that a similar value of f has been deduced from the experiment in Ref. [10]. Experimentally we nd n = (8:7 10² 1:0 10³) $_{Q}^{0:28}$ 0:02, when the kinks are counted at approximately the same t= $_{Q}$ value. A similar scaling is also obtained for kinks counted at equal t times after the quench.

In sum mary, our num erical experim ent appears to provide a strong con mation of the theoretical predictions given by one of us [1]. As expected, the density of topological defects is somewhat less than the inverse of ^ but of the right order of magnitude. Most importantly, the scaling of the kink density with $_{\rm Q}$ follows closely theoretical expectations. These results are also supported by the dependence of the number of kinks on the damping parameter , as well as by the prelim inary results of the computer experiments involving complex order parameter and/or more than one dimensional space [15].

W e thank S.H abib for helpfuldiscussions. This work was partially supported by NSF grants PHY 93-09834, 93-57219 (NYI) to PL. and NASA HPCC to W HZ.

- W. H. Zurek, Nature 317 505 (1985); Acta Physica Polonica B 24, 1301 (1993); also, Los A lam os preprint LAUR 84-3818 (1984) (unpublished).
- [2] Ya.B.Zeldovich, I.Yu.Kobzarev, L.B.Okun, Zh.Eksp. Teor.Fiz. 67 3 (1974); Sov. Phys. - JETP 40, 1 (1975).
- [3] T.W.B.Kibble, J.Phys. A 9, 1387 (1976); Phys. Rep. 67, 183 (1980).
- [4] A. Vilenkin & E. P. S. Shellard, Cosmic Strings and Other Topological Defects, (Cambridge Univ. Press, Cambridge, 1994).
- [5] A.C.D avis & R.N.Brandenberger, eds., Form ation and Interactions of Topological D effects, (P lenum, New York, 1995).
- [6] I. Chuang, R. Durrer, N. Turok, & B. Yurke, Science
 251, 1336 (1991); M. J. Bowick, L. Chandar, E. A.
 Schi, & A. M. Srivastava, Science 263, 943 (1994).
- [7] P.C.Hendry, N.S.Lawson, R.A.M.Lee, P.V.E.Mc-Clintock, & C.H.D.W illiams, Nature 368, 315 (1994).
- [8] A.J.Bray, Adv. Phys., in press.
- [9] V. M. H. Ruutu, V. B. Eltsov, A. J. Gill, T. W. B. Kibble, M. Krusius, Y. G. Makhlin, B. Placais, G. E. Volovik, & Wen Xu, Nature, in press.
- [10] C. Bauerle, Yu. M. Bunkov, S. N. Fischer, H. Godfrin,
 & G. R. Pickett, Nature, in press.
- [11] W .H.Zurek, Phys. Rep., in press.
- [12] K ibble has also suggested β] that them all activation in the correlation-sized volumles, which is thought to occur below T_c but above the G inzburg temperature T_G , will play a crucial role in determining the density of the defects. This would lead to the separation of defects of the order of the correlation length at T_G . M uch of the past cosm obgical literature was based on this assumption, which diers from the non-equilibrium paradigm of R ef. [1]. It now appears that, at least in the cases investigated to date, the association between the T_G and the density of defects has been not only ruled out by super-uid experiments [7,9,10] but also | as we show in this paper| by numerical simulations.
- [13] In one dimension, there are no true phase transitions at a ne temperature (see, e.g. N. Goldenfeld, Lectures on Phase Transitions and the Renorm alization G roup, Addison W esley, Reading, M assachusetts 1992). Neverthe-

less, sym m etry breaking can occur (although not with an in nite range order) which will su ce for our purposes.
[14] N.Antunes & L.Bettencourt, hep-ph/9605277.
[15] P.Laguna and W.H.Zurek, in preparation.

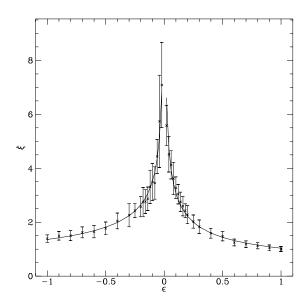


FIG.1. Characteristic equilibrium correlation (or healing) length, = $_0=j$ j; for the system under investigation. The best tting yields $_0$ = 1:38 0:06, = 0:41 0:03 (2 = 1:2) above $T_{\rm c}$, and $_0$ = 1:02 0:04, = 0:48 0:02 (2 = 3:7) below $T_{\rm c}$, close to the Landau-G inzburg exponent of = 1=2.

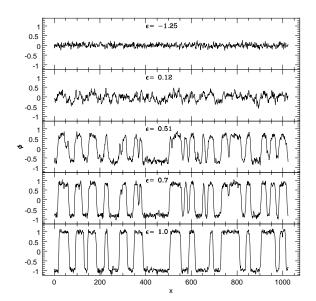


FIG.2. Snapshots of ' during kink form ation with a quench timescale of $_{Q}$ = 64 and damping parameter = 1. The gures, from top to bottom, correspond to t = 80.0;7.5;32.5;45.0 and 333.0, respectively.

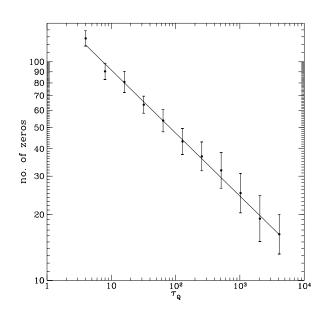


FIG.3. Number of defects as a function of quench timescale. The straight line is the best t to n / $_{Q}^{a}$ with a = 0.28 0.02 (2 = 1.96). This exponent compares favorably with the theoretical prediction of 1=4 based on the theory in Ref. [1].

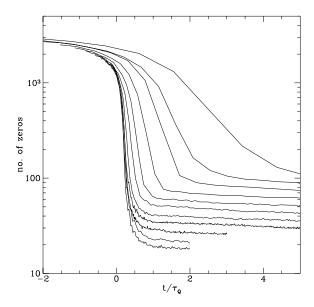


FIG.4. A verage number of zeros as a function of time in units of $_{0}$; from top to bottom $_{0} = 4;8;...;2048;4096$. The number of kinks used in Fig. 3 were obtained at t= $_{0}$ 4, except in the large, computationally expensive, $_{0}$ cases where an extrapolated value was used.