R esonant N ucleation

Marcelo Gleiser

Department of Physics and Astronomy, Dartmouth College, Hanover, NH 03755, USA

Rafael C. Howelly

M aterials Science and Technology D ivision, Los A lam os N ational Laboratory, Los A lam os, NM 87545, U SA

(D ated: M arch 26, 2022)

We investigate the role played by fast quenching on the decay of metastable (or false vacuum) states. Instead of the exponentially-slow decay rate per unit volume, $_{H\,N}$ exp[$E_b=k_B T$] (E_b is the free energy of the critical bubble), predicted by Homogeneous Nucleation theory, we show that under fast enough quenching the decay rate is a power law $_{R\,N}$ [$E_b=k_B T$]^B, where B is weakly sensitive to the temperature. For a range of parameters, large-am plitude oscillations about the metastable state trigger the resonant emergence of coherent subcritical con gurations. Decay mechanisms for di erent E_b are proposed and illustrated in a (2+1)-dimensional scalar eld model.

PACS numbers: 11.10 Lm, 64.60 Qb, 05.45 Xt, 98.80 Cq

Introduction. Few topics in physics have the range of applicability of rst order (or discontinuous) phase transitions. From materials science to particle physics and cosm ology, the fact that a large number of physical system s can be described as having two phases separated by an energy barrier has been an active topic of research for decades [1] [2] [3]. Much of the theoretical work in this eld is derived in one way or another from the theory of H om ogeneous N ucleation (H N) [1] [4]. HN assumes that the system is initially localized in a spatially-hom ogeneousm etastable state, that is, that only small uctuations about the local equilibrium state, m, exist: one computes the partition function Z = T In F sum m ing only over quadratic uctuations about m.F is the free energy, given by the path integral D exp[E[]=T], where E[] is the free energy functional of conguration . $[k_B = c = - = 1 \text{ throughout.}]$ In relativistic eld theory, false vacuum decay has been exam ined both at zero [5] and nite tem perature [6] by a large num ber of authors [7]. In general, the HN approximation is adopted from the start. At nite tem peratures, one uses the well-known exponential decay rate per unit volume, $_{HN}$ ' T $^{(d+1)}$ exp [E_{b} =T], where E_{b} is the free energy barrier for the decay, or the energy of the critical bubble or bounce, $_{\rm b}$ (r), the solution to the equation

$$^{00} + \frac{d 1}{r} ^{0} = \frac{@V[]}{@}; \qquad (1)$$

with appropriate boundary conditions. A prime denotes derivative with respect to the d-dimensional radial coordinate (sphericity is energetically favored) and V [] is the elective potential that sums over therm all and quantum contributions when applicable. At T = 0, one has a purely quantum vacuum decay, and the pre-factor T $^{(d+1)}$ is roughly approximated by M $^{(d+1)}$, the relevant mass scale, while $E_b=T$ is substituted by S_E [b], the (d + 1)-dimensional Euclidean action of the bounce con guration.

In the present work we exam ine what happens if one relaxes the HN approximation that the initial state is well-localized about equilibrium. We subject the system to an instantaneous quench, equivalent to a sudden change of potential from a single to an asym metric double well. This should be contrasted with the work of ref. [8] which studies quenches in models without a barrier separating sym m etric and broken-sym m etric states, and thus with spinodal decomposition dynamics. Although in this rst study we will only consider instantaneous quenches, we expect our results to carry on at least partially to slower quenches, so long as the quenching rate quench is faster than the relaxation rate of the eld's zero mode, 0. W hy the eld's zero mode? W ith the longest wavelength it is the slowest to equilibrate: as quench ! 07 the system will remain in equilibrium. For appropriate choices of param eters, the rapid quench will induce largeam plitude oscillations of the eld's zero mode [9]. Due to the nonlinear potential, energy will be transferred from the zero mode to higher k-modes. As observed in reference [9], this transfer of energy results in the synchronous em ergence of oscillon-like con gurations [10]. [W e urge the reader to consult reference [9] for details.] For sm all enough double-well asym metry, these localized eld conqurations act as precursors for the nucleation of a criti-

calbubble, greatly reducing the decay time-scale. In the simulations we exam ined, the critical bubble emerges as two or more subcritical oscillons coalesce, or, for larger asymmetries, as a single oscillon becomes critically unstable to grow th. If the asymmetry is too large, the eld crosses directly to the globalm inimum.

The M odel. Consider a (2+1)-dimensional real scalar eld (or scalar order parameter) (x;t) evolving under the in uence of a potential V (). The continuum H am iltonian is conserved and the total energy of a given eld con guration (x;t) is,

$$H[] = \frac{2}{d^2 x} \frac{1}{2} (\theta_t)^2 + \frac{1}{2} (r)^2 + V(); \quad (2)$$

where V () = $\frac{m^2}{2}$ $\frac{2}{3}$ $\frac{3}{3}$ + $\frac{4}{8}$ is the potential energy density. The parameters m, , and are positive de nite and tem perature independent. It is helpful to introduce the dimensionless yariables $^{0} =$ $=m, x^{0} = xm,$ $t^0 = tm$, and $0 = tm^{-1}$) (W e will hence for the drop the primes). Prior to the quech, = 0 and the potential is an anharm onic single well sym metric about = 0. The eld is in therm al equilibrium with a tem perature T.At the tem peratures considered, the uctuations of the eld are well approximated by a gaussian distribution, with $h^{2}i = aT$ (a = 0.51 and can be computed num erically [11]). As such, within the context of the Hartree approximation [12], the momentum and eld modes in k-space can be obtained from a harm onic e ective potential, and satisfy hj (k)ji = T and hj (k) $ji = \frac{T}{k^2 + m_u^2}$, respectively. The Hartree mass $m_{H}^{2} = 1 + \frac{3}{2}h^{2}i$ depends on the magnitude of the uctuations (and thus T). Hereafter we will refer to a particular system by its initial tem perature. All results are ensemble averages over 100 sim ulations.

If € 0, the Z₂ sym metry is explicitly broken. When = 1:5 c, the potential is a symmetric double-well (SDW), with two degenerate minima. The quench is in – plemented att = 0 by setting > c, whereby the potential is asymmetric (ADW) about the barrier separating the two minima. The Hartree approximation gives an accurate description of the evolution of the area-averaged eld ave (t) and its uctuations for early times after the quench, in which the distribution of uctuations remains gaussian and the dynamics are governed by an elective potential,

$$V_{e} = ave; m_{H}^{2} = 1 m_{H}^{2} (t) ave + \frac{1}{2}m_{H}^{2} (t) ave - \frac{3}{3}ave + \frac{1}{8}ave : (3)$$

The quench shifts the local minimum from $_{ave} = 0$ to a positive value, but also introduces a new global minumum to the system. [See inset in Fig. 2.]

N ucleation of O scillons. The quench induces oscillations in _{ave} about the new local minimum, which eventually dampen due to nonlinear scattering with higher kmodes. At early times small uctuations satisfy a M athieu equation in k-space

=
$$k^2 + V_e^{(0)} [_{ave}(t)]$$
; (4)

and, depending on the wave number and parametric oscillations of $_{ave}(t)$, can undergo exponential am pli cation (e^{t}). In Fig. 1 we show the lines of constant am pli cation rate for di erent wave numbers and tem – peratures when $=_{c}$ and V_{e} is de ned by the initial therm al distribution. At low tem peratures T . 0:13, no m odes are ever am pli ed. As the tem perature is increased, so is the am plitude and period of oscillation in $_{ave}$, gradually causing the band 0 < k < 0:48 to resonate

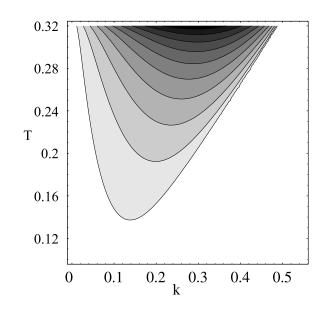


FIG. 1: Lines of constant amplication rate for smallamplitude modes at various temperatures, beginning with $m_{in} = 2.8 \quad 10^{2}$ for the bottom -m ost contour and increasing in increments of $= 1.3 \quad 10^{2}$.

and grow. A full description of the coupled dynam ics of $_{ave}(t)$ and (x;t) when $= _{c}$ is given in ref. [11]. Furtherm ore, for large enough tem peratures (T & 0:13) large-am plitude uctuations about the zero m ode probe into unstable regions where $V_{e}^{00} < 0$, which also promote their growth. Note that this is very distinct from spinodal decom position, where com peting dom ains of the values of T and considered, $_{ave}$ continues to oscillate about the m etastable m inim um until a critical bubble of the stable phase grows to com plete the transition.

These two processes result in the synchronous emergence of oscillon-like con gurations (Fig. 3 in ref. [9]), long-lived time-dependent localized eld con gurations which are well-described by gaussian pro les, $_{\rm osc}$ (t;r) '

a (t) exp [$r^2=R^2$] [10]. To strengthen our argument, note that within this gaussian ansatz, an oscillon is com – prised by modes within the band 0 < k 2=R. One of us has recently shown that, in d dimensions and for a potential V, the radius of an oscillon satis es R²

 $d=[\frac{1}{2}(2^{3=2}=3)^d (V^{00})^2=V^{1V} V^{00}]$ [13]. For the potential of eq. 3 and d=2, we obtain that the related band of w ave num bers is, 0 < k = 0.66. Referring back to Fig. 1, the reader can verify that these are also approximately the m odes excited by parametric resonance.

R esonant N ucleation. Having established that oscillons em erge after the quench, we can exam ine their role as precursors of m etastable decay. Unless the potential has a large asym m etry, oscillons are typically sub-critical

uctuations; as will be discussed below, a critical nucleus m ay appear only due to the coalescence of two or m ore oscillons. It should be clear, how ever, that their appear-

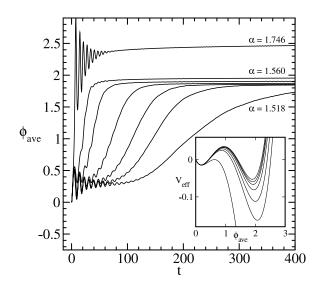


FIG. 2: The evolution of the order parameter $_{ave}(t)$ at T = 0.22 for several values of the asymmetry. From left to right, = 1:746;1:56;1:542;1:53;1:524;1:521;1:518. The inset shows V_e for the same values.

ance renders the hom ogeneity assumption of HN theory inapplicable: the m etastable background is far from hom ogeneous and the critical energy barrier m ust be renorm alized [15]. In other words, a rapid quench or cooling leads to departures from the usual HN assumptions. As we describe next, the decay rate of the quenched system m ay be m uch faster than what is predicted by HN theory.

In Fig. 2 we show the evolution of the order parameter ave (t) as a function of time for several values of asym metry, 1:518 1:746, for T = 0:22. $_{\rm c}$ = 1:5, the eld remains Not surprisingly, as ! longer in the metastable state, since the nucleation energy barrier E_b! 1 at c. However, a quick glance at the time axis shows the fast decay time-scale, of order 10^{12} . For comparison, for 1:518 1:56, hom ogeneous nucleation would predict nucleation tim e-scales 10^{28} 10¹² (in diof order ΗN $\exp \mathbb{E}_{b} = T$] m ensionless units). [The related nucleation barriers with the e ective potential are E_b (= 1:518) = 14:10 and E_b (= 1:56) = 5:74.] W hile for smaller asymmetries ave (t) displays sim ilar oscillatory behavior to the SDW case before transitioning to the globalm inim um , as is increased the num ber of oscillations decreases. For large asym m etries, 1:746, the entire eld crosses over to the global m in im um without any nucleation event, resulting in oscillations about the global m in im um. The inset in Fig. 2 shows that the barrier is just low enough for this to occur.

In Fig. 3 we show the ensemble-averaged nucleation time-scales for resonant nucleation, $_{\rm RN}$, as a function of the nucleation barrier (computed with eq. 3), $E_{\rm b}$ =T, for the temperatures T = 0:18, 0:20, and 0:22. For temperatures above T = 0:26 one is in the vicinity of the

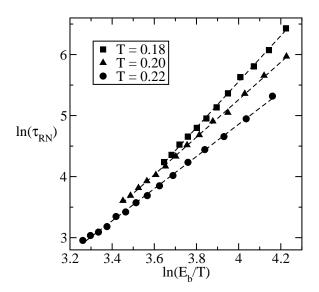


FIG.3: Decay time-scale $_{\rm RN}$ as a function of critical nucleation e ective free-energy barrier E $_{\rm b}$ =T at T = 0:18,0:20, and T = 0:22. The best ts (dashed lines) are power-laws with exponents B ' 3:762, 3:074, and 2:637, respectively.

critical point in which no barrier exists.] The nucleation time was measured when $_{\rm ave}$ crosses the maximum of V_e . The best t is a power law, $_{\rm RN}$ / $(E_b=T)^B$, with $B = 3.762 \, 0.016$ for T = 0.18, $B = 3.074 \, 0.015$ for T = 0.20, and $B = 2.637 \, 0.018$ for T = 0.22. This sim – ple power law holds for the same range of tem peratures where we have observed the synchronous emergence of oscillons. It is not surprising that the exponent B increases with decreasing T, since the synchronous emergence of oscillons becomes less pronounced and eventually vanishes. In these cases we should expect a sm ooth transition into the exponential time-scales of HN. We present below what we believe is the mechanism by which the transition completes for di erent nucleation barriers.

First, for ! c, the radius of the nucleation bubble diverges, R $_{\rm b}$! 1 . W hen fast quenching induces large-amplitude uctuations of the eld's zero mode, the system doesn't approach the globalm in im um through a random search in con guration space as is the case in HN. Instead, we argue that oscillons will induce the nucleation of a critical uctuation. The way in which this happens depends on the magnitude of the nucleation barrier: for nearly degenerate potentials, $_{\rm c}$ < \cdot I, the critical nucleus has a much larger radius than a typical oscillon; it will appear as two or more oscillons coalesce. W e call this Region I, de ned for $R_b = 2R_{osc}$, where R_{osc} is the minimum oscillon radius computed from ref. [13]. Fig. 4 illustrates this mechanism. Two oscillons, labeled A and B, join to become a critical nucleus. They diffuse through the lattice and form bound states, som ewhat as in kink-antikink breathers in 1d eld theory [16]. [The interested reader can see simulation movies at http://www.dartmouth.edu/ cosmos/oscillons.] We




FIG.4: Two oscillons coalesce to form a critical bubble. First two frames from top show oscillons A and B.Third and fourth frames shows A and B coalescing into a critical bubble. Final frame shows grow the of bubble expanding into metastable state.

are currently attempting to estimate the di usion and coalescence rate of oscillons on the lattice so that we can compute the power law decay rate analytically.

As is increased further, the radius of the critical nucleus decreases, approaching that of an oscillon. In this case, a single oscillon grow sunstable to become the critical nucleus and promote the fast decay of the metastable state: there is no coalescence. We call this Region II, $_{\rm I} < .$ $_{\rm II}$, $R_{\rm b} < 2R_{\rm osc}$. This explains the small num – ber of oscillations on $_{\rm ave}$ (t) as is increased [cf. Fig. 2]. To corroborate our argument, in Fig. 5 we contrast the critical nucleation radius with that of oscillons as obtained in ref. [13], for di erent values of e ective energy barrier and related values of at T = 0.22. The critical nucleation radius with the critical nucleation radius of the triteries of of the tri

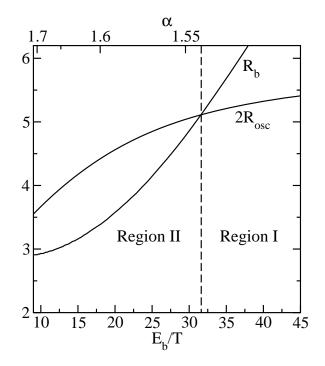


FIG.5: Radius of critical bubble (R_b) and twice the minimum oscillon radius ($2R_{osc}$) as a function of its energy barrier and related values of at T = 0.22. For & 1.547 one cannot easily distinguish between an oscillon and a critical bubble.

ical nucleus radius R_b is equal to $2R_{osc}$ for = 1.547. This de nes the boundary between Regions I and II: for & I a single oscillon may grow into a critical bubble. Finally, for & II = 1:746 the eld crosses over to the globalm inimum without any nucleation event.

How will the e ciency of the mechanism decrease as $_{quench}$! 0? W hat happens when the quench is induced by cooling as, for example, in the early universe? Does the power law behavior obtained here stillhold for d = 3? W e intend to address these and related questions in the near future.

M G was partially supported by a NSF grant PHYS-0099543.We would like to thank Jim K rum hansl, friend and m entor, for his insightful rem arks.

E lectronic address: gleiser@ dartm outh.edu

- ^Y E lectronic address: rhowell@ lanl.gov
- [1] J.D.Gunton, M.San Miguel, and P.S.Sahni, in Phase Transitions and Critical Phenomena, Ed.C.Domb and J.L.Lebowitz, v.8 (A cadem ic Press, London, 1983); J. D.Gunton, J.Stat.Phys.95, 903 (1999); J.S.Langer, in Solids Far from Equilibrium, Ed.C.Godreche (Cambridge University Press, Cambridge, 1992).
- [2] P.G. de Gennes, The Physics of Liquid Crystals (O xford University Press, O xford, 1993).
- [3] A. V ilenkin and E. P. S. Shellard, Cosm ic Strings and Other Topological D effects (C am bridge University P ress,

Cambridge, 1994).

- [4] J.S.Langer, Ann. Phys. (NY) 41, 108 (1967); ibid. 54, 258 (1969).
- [5] S.Colem an, Phys. Rev. D 15, 2929 (1977); C.Callan and S.Colem an, Phys. Rev. D 16, 1762 (1977).
- [6] A. Linde, Nucl. Phys. B216, 421 (1983); Erratum: B223, 544 (1983)].
- [7] Here is an incom plete list of references: M. Stone, Phys. Rev.D 14 (1976) 3568; Phys.Lett.B 67 (1977) 186; M.
 A lford and M. G leiser, Phys.Rev.D 48, 2838 (1993); J.
 B aacke and V. K iselev, Phys.Rev.D 48, 5648 (1993); H.
 K leinert and I.M ustapic, Int.J.M od.Phys.A 11 (1996) 4383, and references therein; A. Strum ia and N. Tetradis, Nucl.Phys.B 554, 697 (1999); ibid. 560, 482 (2000); Sz.
 B orsanyi et al., Phys.Rev.D 62, 085013-1 (2000). Y.
 B ergner and Luis M. A. Bettencourt, Phys.Rev.D 69 (2004) 045012.
- [8] G.Felder et al. Phys. Rev. Lett. 87, 011601 (2001).
- [9] M.Gleiser and R.Howell, Phys.Rev.E 68, 065203(R)

(2003).

- [10] M.G. Leiser, Phys.Rev.D 49,2978 (1994); E.J.Copeland,
 M.G. Leiser, and H.R.Muller, Phys.Rev.D 52, 1920 (1995); E.B.Bogom olnyi, Sov.J.Nucl.Phys. 24, 449 (1976).
- [11] M.Gleiser and R.Howell, cond-m at/0310157.
- [12] G. Aarts, G. F. Bonini, and C. W etterich, Phys. Rev. D 63, 025012 (2000); G. Aarts, G. F. Bonini, and C. W etterich, Nucl. Phys. B 587, 403 (2000).
- [13] M.Gleiser, Phys. Lett. B 600, 126 (2004).
- [14] M. G leiser and A. Somborger, Phys. Rev. E 62, 1368 (2000); A. A dib, M. G leiser, and C. Almeida, Phys. Rev. D 66, 085011 (2002).
- [15] M. G leiser and A. Heckler, Phys. Rev. Lett. 76, 180 (1996).
- [16] D.K.Campbell, J.F.Schonfeld, and C.A.W ingate, Physica 9D, 1 (1983).