PRECISION MEASUREMENTS AT A MUON COLLIDER

S.Dawson Physics Department Brookhaven National Laboratory Upton, New York 11973

Abstract

W e discuss the potential for m aking precision m easurements of M $_{\rm W}$ and M $_{\rm T}$ at a muon collider and the motivations for each m easurement. A comparison is made with the precision m easurements expected at other facilities. The measurement of the top quark decay width is also discussed.

1 IN TRODUCTION

A ⁺ collider with high lum inosity and narrow beam spread o ers the possibility of perform ing high precision m easurements of fundamental masses and decay widths occurring in the Standard M odel and in some extensions of the Standard M odel. W e discuss precision measurements of the W mass and the top quark mass and width. Measurements of the Higgs boson mass and width, both in the Standard M odel and in SUSY models are discussed in Ref. [1]. W e pay particular attention to the motivation formaking each precision measurement and the experimental precision which is necessary in order to test the theoretical consistency of the Standard M odel or to verify the existence of new physics.

Each of these precision m easurem ents depends on knowing the relevant energy and building a storage ring to maxim ize the lum inosity at that energy. The mass measurements of the W and top quark are made by scanning the threshold energy dependences of the cross sections. The threshold energy dependences will be smeared by radiation from the initial state particles, limiting the precision of the measurements. Because the muon is much heavier than the electron, there will be less initial state radiation and the beam energy resolution may be better in a muon collider than in an electron collider, leading to the possibility of more precise measurements.

2 MEASUREMENT OF THE W MASS

A precision m easurement of the W mass is of fundamental importance to our understanding of the Standard M odel. Combined with a precision measurement of the top quark mass, the consistency of the Standard M odel can be checked since the W mass is predicted as a function of the top quark mass.

The current world average on the W mass is obtained by combining data from UA2, CDF, and D0: [2]

$$M_{W} = 80.23$$
 :18 G eV: (1)

W ith more data from CDF and D0, both the system atic and statistical errors will decrease and it has been estimated [2] that with 100 pb¹ it will be possible to obtain:

$$M_{W}^{Tevatron} 110 20 M eV;$$
(2)

while 1000 pb¹ will give

$$M_{W}^{Tevatron} 50 20 M eV;$$
(3)

where the st error is statistical and the second is system atic.

At LEP-II, the error on M $_{\rm W}$ can be reduced still further. There are two general strategies for obtaining a mass measurement. The rest is to reconstruct the decay products of the W, while the second method is to measure the excitation curve of the W pair production cross section as the energy is varied. Both methods give approximately the same precision. By reconstructing the W decay products with 500 pb ¹ (3 years running) at P = 190 MeV [2],

$$M_{W}^{LEP II} \quad 40 M \text{ eV}:$$
 (4)

The precision is ultimately limited by the knowledge of the beam energy, E $^{\rm beam}$ 20 M eV .

It is possible that a muon collider could obtain a more precise measurement of M_W than is possible at LEP-II. We will discuss the design restrictions on a muon collider in order to make this the case. The beam spread at a lepton collider can be roughly assumed to have a Gaussian energy resolution with a rm s deviation,[1]

$$60 \text{ M eV} \frac{\text{R}}{.06\%} \frac{\text{P}}{2\text{M}_{W}};$$
 (5)

leading to an energy resolution smaller that the W decay width. A typical parameter for a high energy e^+e^- collider is R = 1, while a lower value is

envisioned for a muon collider, (say R :06%), due to the fact that a muon collider will have less initial state radiation (ISR) than an e⁺ e collider. Here we investigate the requirements on R in order for a measurement of M_W to be made at a muon collider which will improve on the precision expected at LEP-II.

The procedure is to study the shape of the $l^+ l ! W + W$ cross section as a function of the center-of-m ass energy, \bar{s} , and to t a theoretical expectation to the cross section. The m any theoretical elects which m ust be included are discussed by Stirling [3] and we follow his discussion closely.

We compute the cross section for \circ -shell W pair production including C oulom b e ects as,[3]

$$_{a}$$
 (s) (l⁺ l ! W ⁺ W) = 1 + $_{c}$ (s) $ds_{1} ds_{2}$ (s₁) (s₂) $_{0}$ (s;s1;s2); (6)

where

$$(s) = -\frac{W}{M_{W}} \frac{s}{(s - M_{W}^{2})^{2} + s^{2} \frac{2}{W} = M_{W}^{2}}$$
(7)

and $_{0}(s;s_{1};s_{2})$ is the Born cross section for producing a W⁺W pair with W energies $^{p}\overline{s_{1}}$ and $^{p}\overline{s_{2}}$. (Electroweak radiative corrections are negligible in the threshold region.) This procedure de neswhat we mean by the W mass and is in fact the same de nition as used in LEP measurements. The Coulomb corrections are included in the factor $_{c}$ (s) and arise from the fact the W⁺W cross section diverges as 1=v at threshold. The analytic expression for $_{c}$ (s) can be found in Ref. [4].

Finally, the corrections due to initial state radiation, which are sensitive to the lepton mass, m_1 , must be included. The ISR is the set correction which dimensional dimensional dimensional and a muon collider. These corrections are included with a radiator function F (x;s) (given in Ref. [5]) to obtain our nal result for the W⁺W pair production cross section:

(s)
$$(I^{+} 1 ! W^{+} W) = \frac{1}{s}^{Z} ds^{0} F (x;s)_{a} (s^{0})$$
 (8)

where $x = 1 = \frac{s^0}{s}$ and

F (x;s)
$$tx^{t-1} + \frac{x}{2} + 1 + \dots$$
 (9)

with $t = \frac{2}{2} \log(\frac{s}{m_1^2})$ 1. We see that the ISR is potentially much larger at an e⁺ e machine than at a muon collider. The various contributions to I⁺1 ! W⁺W are shown in Fig. 1. Near threshold, $\frac{P}{s}$ 2M_W, the cross section rises rapidly with $\frac{P}{s}$. As expected, there is less reduction of the cross section due to ISR at a muon collider than at an electron collider. In Fig. 2, we see that the cross section is very sensitive to the precise value of M $_{\rm W}$ assumed. It is straightforward to nd the statistical error for a given e ciency, , and lum inosity, L,[3]

$$M_{W}^{\text{stat}} = \frac{1}{j\frac{d}{dM}} j \frac{R}{L}; \qquad (10)$$

From Fig. 3, we not that the minimum statistical error occurs at p^{-1} s $2M_{W}$ (where the cross section has the steepest dependance on energy). The statistical error is obviously not much di erent at a muon collider than at an electron collider, so our results correspond to those of Ref. [3]. That this must be the case can be seen from Fig. 1; at threshold, the elects of initial state radiation are small. At the minimum :

$$M_{W}^{\text{stat}} = 90 \text{ M eV} \frac{{}^{\text{R}} {}_{\text{L}}}{100 \text{ pb}^{-1}} \stackrel{1=2}{:}$$
 (11)

If it were possible to have 1 fb¹ concentrated at ${}^{p}\overline{s}$ 2M_W with an end ciency = .5, then a muon collider could nd M_{W}^{stat} 40 M eV ! Unfortunately, the lum inosity of a muon collider decreases rapidly away from the design energy, so 1 fb¹ at ${}^{p}\overline{s}$ 160 G eV is probably an unrealistic goal.

It is also necessary to consider the system atic error, which is prim arily due to the uncertainty in the beam energy. From Fig. 2, changing the beam energy is equivalent to a shift in M_W , $M_W^{SYS} = E^{\text{beam}}$. Therefore, to obtain a measurement with the same precision as LEP-II, a muon collider must be designed with $E^{\text{beam}} = 20 \text{ MeV}$, which corresponds to R = :02%.

The bottom line is that a + collider must have on the order of 1 fb¹ at \overline{s} 2M_W and an extremely narrow beam spread, R :02%, in order to be competitive with LEP-II for a measurement of M_W.

3 PRECISION MEASUREMENT OF THE TOP QUARK MASSAND W ID TH

A muon collider will also be able to obtain a very precise measurement of the top quark mass, as has been discussed in detail by Berger.[6] Here, we concentrate on the physics motivations for making a precision measurement of the top quark mass.

Since at the moment we have no m prediction for the top quark mass, a precision measurement of M_T is not particularly interesting in itself. However, when combined with a precision measurement of M_W, it tests the consistency of the Standard M odel. This is because the prediction for M_W in the Standard

M odel depends on M $_{\rm T}$, [7]

$$M_{W}^{2} = M_{Z}^{2} 1 \frac{P}{\overline{2}G M_{W}^{2} (1 r)}^{\frac{1}{2}}$$
 (12)

with $r = \frac{M_T^2}{M_W^2}$, (ralso depends logarithm ically on the Higgs boson mass). In Figure 4, we show the relationship between M_T and M_W in the Standard M odel (where we have assumed M_H = 100 GeV and included only contributions to

r which depend quadratically on the top quark mass). For M_T = 175 G eV, a measurement of M_W to M_W = 40 M eV requires a measurement of M_T to M_T = 6 G eV in order to check the consistency of the Standard M odel, while M_W = 20 M eV requires M_T = 3 G eV. Given the expected precision on M_W at LEP-II, it is clear that there is no motivation for a more precise measurement of M_T than several G eV.

A precise m easurement of M_T and M_W also gives some information on the Higgs mass. For example, if M_W = 40 M eV, M_T = 4 G eV and the true value of M_H were 100 G eV, then one could deduce from the electroweak m easurements that at the 1 level, $50 < M_H < 200 \text{ GeV}$.[2]

From the Tevatron, we will have $M_T = 8 \text{ GeV}$ with 100 pb⁻¹ and M_T

4 GeV with 1000 pb ¹.[2] The LHC experiments are designed such that with 1 year of running, $L = 10 \text{ fb}^{-1}$, a value on the order of, M_T 3 GeV will be obtained.[2] In contrast, the values which would be obtained from a muon collider [6]

$$M_{T}^{\dagger}$$
 300 M eV (13)

and from an electron collider [8]

$$M_{T}^{e^{+}e}$$
 520 M eV (14)

are considerably more precise.

A precision m easurement of the top quark width conveys signic cantly more information than a precision measurement of the mass. This is because the width is sensitive through loop elects to new particles contained in extensions of the Standard M odel. Single top production at the Tevatron will measure the top quark width to roughly,[9]

$$\frac{\frac{T \text{ evatron}}{T}}{T}$$
 :3; (15)

while a 500 G eV e^+e collider m ight obtain [8]

$$\frac{\frac{e^{+}e}{T}}{T} 2 : \qquad (16)$$

P resum ably, a ⁺ collider will do even better. Such m easurem ents will be capable of limiting the low m ass particle spectrum of supersymmetric models and it would be interesting to have a system atic comparison of the capabilities of an e⁺ e and ⁺ collider and the corresponding limits on SU SY particles.

4 REFERENCES

1. See, for example, V.Barger, M.Berger, J.Gunion, and T.Han, Phys. Rev. Lett. 75 (1995) 1462, hep-ph/9504330; V.Barger, contribution to this workshop.

2. F. Merritt, H. Montgomery, A. Sirlin, and M. Swartz, Precision Tests of Electroweak Physics, report of the DPF Committee on Long Term Planning, 1994.

3.W. Stirling, DTP-95-24 (1995), hep-ph/9503320.

4. V. Fadin, V. Khoze, A. Martin, and W. Stirling, Phys. Lett. B 363 (1995) 112, hep-ph/9507422.

5. F. Berends, in Z Physics at LEP I, CERN Yellow Report No. 89-08, Geneva, 1989, Vol. 1, edited by G. Altarelli, R. Kleiss, and C. Verzegnassi.

6. M. Berger, presented at International Sym posium on Particle Theory and Phenom enology, Ames, Iowa (1995), hep-ph/9508209.

7.W. Marciano, Ann. Rev. Nucl. Part. Sci 41 (1991) 469.

8. P. Igo-Kom ines, in Proceedings of the Workshop on Physics and Linear e⁺e Colliders, Waikoba, Hawaii, 1993, edited by F. Harris, S. Olsen, S. Pakvasa, and X. Tata (World Scientic, Singapore, 1993); K. Fujii, T. Matsui, and Y. Sum ino, Phys. Rev. D 50 (1994) 4341.

9. D. Carlson and C. P. Yuan, presented at International Symposium on Particle Theory and Phenomenology, Ames, Iowa (1995), hep-ph/9509208.

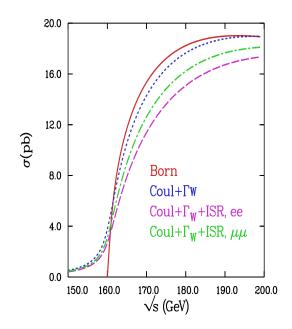


Figure 1: Contributions to the $l^+ l ! W ^+ W$ cross section. The solid curve includes only the tree level cross section, while the dotted curve includes the Coulomb and nite W width e ects. The long-dashed and dot-dashed curves include the e ects of ISR for e^+ e and $+^+$ colliders, respectively.

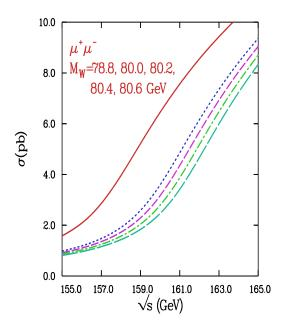


Figure 2: C ross section for $\ ^{+}$ $\ !$ W ^{+}W . The solid curve has M $_{W}$ = 78.8 GeV .

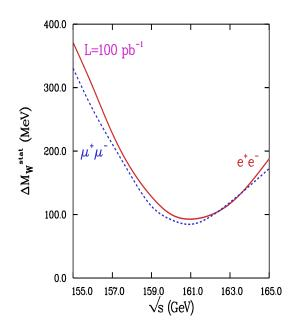


Figure 3: Statistical error on M_W from l^+l ! W^+W from an absolute m easurem ent of the rate with an integrated lum inosity, L = 100 pb⁻¹.

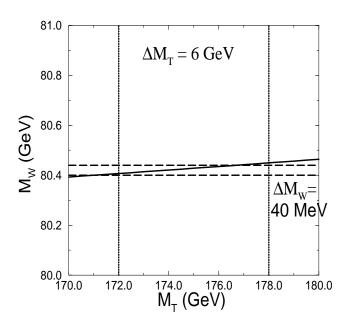


Figure 4: D ependence of the predicted W $\,$ m ass on the top quark m ass in the Standard M odel.