A nalysis of LEP Constraints on Supersymmetric M odels with a Light G ravitino

John Ellis¹, Jorge L. Lopez², and D. V. Nanopoulos^{3;4}

¹Theory D ivision, CERN, 1211 G eneva 23, Sw itzerland ²Bonner Nuclear Lab, D epartm ent of Physics, R ice University 6100 M ain Street, Houston, TX 77005, USA ³C enter for Theoretical Physics, D epartm ent of Physics, Texas A & M University College Station, TX 77843{4242, USA ⁴A stroparticle Physics G roup, Houston A dvanced Research Center (HARC) The M itchell Campus, The W oodlands, TX 77381, USA

A bstract

W e propose an analysis of LEP constraints on radiative neutralino decays into a light gravitino, based on the plane of the Higgs mixing parameter and the SU (2) gaugino mass M₂. The preliminary LEP 2W constraints in the (;M₂) plane are considerably stronger than for supersymmetric models in which the lightest neutralino is stable. A signi cant portion of the parameter space in which chargino or selectron decay into a nal state containing a light gravitino could provide an interpretation of the CDF e⁺ e + E_{T m iss} event can now excluded by the preliminary LEP 2W data.

0 ctober 1996

There are three generic phenom enological scenarios for the lightest supersym – metric particle (LSP). Either (i) R parity is violated and the LSP is unstable, or R parity is an exact symmetry and the LSP is stable, in which case it is presumably neutral and at most only weakly interacting [1], and may be either (ii) the lightest neutralino , or (iii) some still lighter sparticle such as the gravitino G. M ost phenom enological studies have been in the context of the second scenario, in which the

is the stable LSP [1], though R-violating models (i) have also been studied [2]. R-conserving models (iii), in which the LSP is not the , have been around for some time [3, 4], but have only recently attracted considerable attention [5, 6]. This has been revived by the CDF report of a single $e^+e^- + E_{T,m iss}$ event [7], but is an interesting generic possibility in its own right, independent of the CDF report. In our view, this class of models (iii) should be studied in greater depth: in particular, the LEP constraints on this scenario should be explored just as thoroughly as for R-violating models (i), and models (ii) in which the is the stable LSP.

Several discussions of the implications of class (iii) models for LEP phenom enology have already appeared [5, 6]. Our purpose here is to propose a general analysis strategy for these models which is adapted from those already used for the other classes of m odels, and m ight be suitable for adoption in experim ental analyses. D iscussions of charginos and neutralinos in models of classes (i) [8] and (ii) usually start from an investigation of the (; M₂) plane [9, 10], where is the fam iliar H iggs superpotential mixing parameter, and M $_2$ is the SU (2) gaugino mass. As in most analyses of class (ii) models, we assume SU (2) : U (1) gaugino universality at the supersymmetric GUT scale, so that $M_1 = (1 = 2)M_2$. It is known [11] that this does not a ect greatly the (; M₂) analysis in class (ii) m odels, and we do not expect it to be a sensitive assumption here, either. A uxiliary parameters in a (;M2) analysis are the ratio tan of Higgs vev.'s, and the masses of the sleptons $^{\sim}$ and $_{\sim}$, which a ect the cross sections at LEP for associated production of pairs of neutralinos $\int_{i}^{0} \int_{j}^{0}$ and pair production of the lighter chargino $^+$, respectively. The (;M $_2$) plane is well suited for exposing the dom ain of parameter space in which the CDF event [7] is interpreted as chargino pair production, followed by decay into a pair of e+ + +Ĝ nal states.

It is also usual to analyze LEP constraints on slepton production in class (ii) models using the plane of the parameters (m, m), which are related simply to underlying supergravity parameters $(m_0; m_{1=2})$ [10]. This plane can also usefully be analyzed in class (iii) models, taking into account the (;M₂) analysis proposed above ¹. This type of analysis is useful for comparison with the selectron-pair production interpretation of the CDF event [7].

In this paper, we apply these analysis steps to the prelim inary data recently announced by the four LEP collaborations [12], obtained during the recent run of LEP just above the W⁺W threshold at 161 GeV, which we term LEP 2W. After applying mild experimental cuts [13], no accplanar $+ E_{m iss}$ events were found by the

 $^{^{1}}$ W e note that it is not possible to carry directly over to class (iii) models the results of the slepton searches in class (ii) models, since most of the latter veto events containing photons.

DELPHI, ALEPH and OPAL collaborations, whereas L3 have reported 2 events. On the basis of their absence of events, the DELPHI, ALEPH and OPAL collaborations have quoted preliminary upper limits on the cross section for such events of

0.5;0:4 and 0:4 pb [12], respectively. As a basis for our discussion, we interpret these as a combined LEP 2W upper lim it < 0.2 pb. Our qualitative conclusions will be insensitive to the precise num erical value of this upper lim it ².

W e start by exploring the $(;M_2)$ plane for the representative choices tan = 2;8 shown in Figs. 1, 2. The process which gives the most stringent constraints in this plane is e^+e ! (see also [8]), which depends on the selectron mass m_{e} (assumed here to be degenerate: $m_{e_{L}} = m_{e_{R}}$), followed by + & decay. The ! associated production of and $_2$, followed by $_2$! + and ! +G~ + decays, may also contribute to [6], so it is conservative to retain just the production process. The solid lines correspond to = 0.2 pb for the two lim iting values $m_e = 75;150 \text{ GeV}$, the lower value being close to the LEP 2W kinematic limit, and the higher value corresponding to the highest selectron mass consistent with the selectron pair-production interpretation of the CDF event³. As an example of the case of non-degenerate m asses, for $m_{e_0} = 75 \text{ GeV}$ and $m_{e_1} = 150 \text{ GeV}$ we obtain a line between the two solid lines in Figs. 1, 2. We recall that left- and right-handed selectrons couple di erently to neutralinos, depending on the neutralino composition. In the lim it $j j = M_2$, where the lightest neutralino is asymptotically a pure B', its coupling to the e_R is larger than that to the e_L , so the common mass we use here would be closer to m e, in a model with non-degenerate masses.

The dom ains of parameter space below and between the two arms of the solid lines are excluded by our interpretation of the prelim inary LEP 2W data. The dashed lines are the contours where m = 80 G eV, which was the kinematic limit for LEP 2W, which is approached quite closely if $m_e = 75 \, \text{GeV}$. The dotted lines are contours of the = 80;100;150 GeV. They represent, respectively, the kinem atic chargino m ass m lim it of LEP 2W⁴, the lower lim it on m in the chargino interpretation of the CDF in this interpretation 5 . The dotted event, and an estim ate of the upper lim it on m region is that in which the chargino interpretation may be valid, with the constraint also applied [6]. Most models capable of thing the CDF event in fact m < 0.6mhave m < 0**:**5m : applying this constraint would bound the dotted region further

 $^{^2\}text{A}$ lthough we have in m ind a no-scale supergravity m odelw ith a light gravitino [4, 6], the essential features of our approach are also applicable to gauge-m ediated m odels [5], and to m odels in which the lightest supersymmetric particle is an axino [14], as long as the LSP is very much lighter than the .

 $^{^{3}}$ N ote, how ever, that these choices are not conservative, in the sense that the cross section would be smaller for m $_{e}$ beyond this CDF-m otivated range.

 $^{^{4}}$ W e note in passing that LEP 2W searches are probably sensitive to the e⁺ e ! ⁺ process for most values of m up to this limit. In contrast to the conventional stable-neutralino scenario, where experim ental sensitivity is lost when m > m ~ > m 10 GeV, here there will always be a signature of two energetic photons.

 $^{^{5}}$ N ote, however, that the possibility of models with m up to 200 GeV has also been considered [5], though the resulting production cross section at the Tevatron may then become rather small.

away from the = 0 line, reducing the scope for a model to lie above the $m_e = 75$ GeV solid line.

It is immediately apparent from Figs. 1, 2 that the LEP 2W bounds in the class (iii) radiative decay fram ework discussed here are much stronger than those in the conventional stable-neutralino scenario of class (ii), at least in the region of the (;M₂) plane where the lightest neutralino has a predom inant gaugino component. In the limit j j M₂, where the lightest neutralino is almost a pure U (1) gaugino B^2 , the LEP 2W lower limit on M₂ may be almost a factor two higher in class (iii) models than in class (ii) models. In particular, the direct lower limit m > 80 GeV may be improved to m > 150 GeV for small m_e.

This observation implies that a signi cant fraction of the range of m in which the chargino interpretation of the CDF event is tenable m ay be excluded by the prelim inary LEP 2W data, if me is not very large. Looking in more detail at Figs. 1, 2, we see that the LEP 2W bounds may be least restrictive for models in which m is close to the upper lim it of 0:6m or for selectron masses that are not too sm all. It so happens that the speci c no-scale supergravity m odel studied in [6] appears just in this particular region, for tan 8, as indicated by the dot-dashed line in Fig.2. For reference, in thism odel the selectron m asses when entering (leaving) the = 100 (150) G eV) are m $_{e_R}$ = 88 (115) G eV and m $_{e_L}$ = chargino region (i.e., for m 133 (181) GeV. Taking these selectron m ass variations into account, one m ay conclude that $m > 70 \,\text{GeV}$ is required, which corresponds to excluding approxim ately the rst half of the portion of the dot-dashed curve that intercepts the dotted region.

We now turn to the analysis of the $(m;m_e)$ plane. To simplify this analysis initially, we consider the limit of large j j where is asymptotically a pure B state, and tan becomes an irrelevant parameter. In this limiting case, we not the contour shown as a solid line in Fig. 3, where $(e^+e!) = 0.2$ pb, the upper limit on that we infer from the preliminary LEP 2W data. The large-j jasymptotic limits of the solid lines for the values $m_e = 75;150$ GeV in Figs. 1, 2 may be read from this plot.

The region of the (m ; m $_{\rm e}$) plane that is consistent with the kinematics of the selectron interpretation of the CDF event [6] is delineated by the dotted lines in Fig.3. We see that a signi cant fraction of this region is excluded by our interpretation of the preliminary LEP 2W data, if one is in the B² limit: j j M₂. To assess the signi cance of the inferred LEP 2W limit for the selectron interpretation away from this limit, we have generated a set of tan = 2;8 models with m < 80 GeV (so as to be accessible at LEP 2W) and m > 125 GeV (so that the dominant source of events for CDF is selectron-pair production), but no other a priori selection of or M₂. For each of these models, we have then found the value of m $_{\rm e}$ that yields

= 0.2 pb. These models are shown as dots in Fig. 3. We see that they cluster relatively close to the \mathcal{B} line. Thus, a non-negligible fraction of the parameter space for the selectron interpretation of the CDF event is also explored by LEP 2W, even away from the \mathcal{B} limit.

The selectron interpretation is therefore signi cantly constrained by the pre-

lim inary LEP 2W data, as we already showed to be the case for the chargino interpretation. Models compatible with both the prelim inary LEP 2W data and the selectron interpretation of the CDF event are required to have $m_e > 95 \text{ GeV}$, beyond the reach of future LEP 2 upgrades. In the case of the speci c model in Ref. [6], the correlation between the (right-handed) selectron and neutralino masses is indicated by the dot-dashed line, most of which lies within the region consistent with the kinematics of the CDF event in the selectron interpretation. The LEP 2W constraints in this model require m > 70 GeV and $m_e > 105 \text{ GeV}$, bounded from below by a point which lies very close to the pure \mathbb{B} line.

Over the next couple of years, the LEP beam energy will be increased in steps up to about 96 GeV. This will enable the sensitivity in m to be extended to about 95 GeV. As can be seen in Fig. 3, this should be su cient to explore essentially all the domain of the (m; m) region compatible with the selectron interpretation of the CDF event, at least in the large-j j limit (and certainly in the model of Ref. [6]). Turning back to Figs. 1, 2, we see that this is not necessarily the case for the chargino interpretation. If m, is large (i.e., m, > 200 GeV), and/or if m! 0.6m, there are regions of parameter space that will not be accessible to LEP 2, even at its maximum energy.

The main purpose of this paper has not been to consider the possible im – plications of the present preliminary LEP 2W data, or possible future LEP 2 data, for any speci c light-gravitino model, whether or not it is motivated by the CDF event. Our objective has rather been to indicate how one may analyze experimental constraints on such models, using an approach adapted from previous analyses of models in which the lightest neutralino is stable. As we have emphasized, the LEP constraints on the unstable-neutralino models may be even stronger than those on stable-neutralino models, because the presence of a pair of energetic photons provides an additional signature that enables, in particular, the process e^+e ! { which has the lowest threshold of any supersymmetric process { to be observed. We believe that future analyses by the LEP collaborations will enable a large fraction of the parameter space of such models to be explored.

A cknow ledgem ents

JE. thanks M ichael Schm itt for useful discussions. The work of JL. has been supported in part by DOE grant DE-FG 05-93-ER-40717, and that of D.V.N. has been supported in part by DOE grant DE-FG 05-91-ER-40633.

References

- J.Ellis, J.S.Hagelin, D.V.Nanopoulos, K.A.Olive and M.Srednicki, Nucl. Phys. B 238 (1984) 453.
- For recent works see: H.D reiner and G.Ross, Nucl. Phys. B 365 (1991) 597; V.
 Barger, M.Berger, P.Ohm ann, and R.Phillips, Phys.Rev.D 50 (1994) 4299;
 H.Baer, C.Kao, and X.Tata, Phys.Rev.D 51 (1995) 2180.
- [3] P.Fayet, Phys.Lett.B 69 (1977) 489; B 70 (1977) 461; B 84 (1979) 421; B 86 (1979) 272; B 175 (1986) 471; D.Dicus, S.Nandi, and J.W oodside, Phys.Rev. D 41 (1990) 2347 and Phys.Rev.D 43 (1991) 2951.
- [4] J.Ellis, K. Enqvist and D.V. Nanopoulos, Phys. Lett. B 147 (1984) 99 and Phys. Lett. B 151 (1985) 357.
- [5] D. Stump, M. W iest, and C.-P. Yuan, Phys. Rev. D 54 (1996) 1936; S. Dimopoulos, M. Dine, S. Raby, and S. Thomas, Phys. Rev. Lett. 76 (1996) 3494;
 S. Ambrosanio, G. Kane, G. Kribs, S. Martin, and S. Mrenna, Phys. Rev. Lett. 76 (1996) 3498 and Phys. Rev. D 54 (1996) 5395; S. Dimopoulos, S. Thomas, and J.W ells, Phys. Rev. D 54 (1996) 3283; K. Babu, C. Kolda, and F. Wilczek, Phys. Rev. Lett. 77 (1996) 3070.
- [6] J.L. Lopez and D.V. Nanopoulos, hep-ph/9607220 (to be published in Mod. Phys. Lett. A) and hep-ph/9608275; J.L. Lopez and D.V. Nanopoulos and A. Zichichi, hep-ph/9609524 and hep-ph/9610235.
- [7] S.Park, in Proceedings of the 10th TopicalW orkshop on Proton-Antiproton Collider Physics, Fermilab, 1995, edited by R.Raja and J.Yoh (AIP, New York, 1995), p. 62.
- [8] ALEPH Collaboration, D. Buskulic et al, CERN-PPE/96-86 (1996).
- [9] ALEPH Collaboration, D. Buskulic et al., CERN-PPE/96-83 (hep-ex/9607009).
- [10] J. Ellis, T. Falk, KA. O live and M. Schmitt, CERN-TH/96-102 (hep-ph/9607292, to be published in Phys. Lett. B), and CERN-TH/96-284 (hep-ph/9610410). The latter reference contains an update in which the implications of the prelim inary LEP 2W data are discussed.
- [11] J. Nachtman, W. Orejudos, Contributions to appear in the Proceedings of the AnnualM eeting of the Division of Particles and Fields of the American Physical Society, M inneapolis, 1996, http://www.hep.umn.edu/dpf96/parallel/1a1/A05312, A05313.

- [12] Joint Particle Physics Sem inar and LEPC Open Session, CERN, October 8, 1996. Presentations by W .de Boer (DELPHICollaboration), R.M iquel (ALEPH Collaboration), M .Pohl (L3 Collaboration) http://hpl3sn02.cern.ch/, N.W atson (OPAL Collaboration) http://www.cern.ch/Opal/; for a class (ii) analysis, see OPAL collaboration, K.Ackersta et al., CERN-PPE/96-135 (1996).
- [13] J.Dann, G.W ilson, Contributions to appear in the Proceedings of the Annual M æting of the D ivision of Particles and Fields of the American Physical Society, M inneapolis, 1996, http://www.hep.umn.edu/dpf96/parallel/1c1/A05081, 1a1/A05071.
- [14] J.Hisano, T.Kobe, and T.Yanagida, hep-ph/9607234.

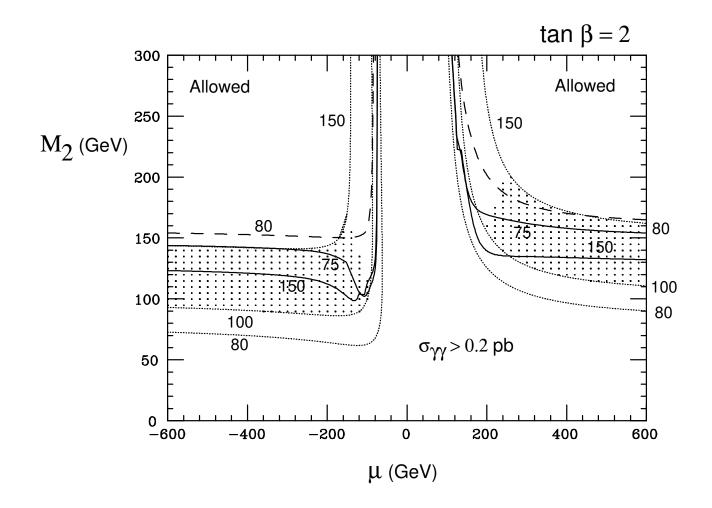


Figure 1: The ($;M_2$) plane for tan = 2, indicating the = 0.2 pb contour for $m_e = 75;150 \text{ GeV}$ (solid lines). D om ains below and between the two arm s of the solid lines are excluded by our interpretation of the LEP 2W data [12]. A lso indicated are the contours of m = 80 G eV (dashed lines), and m = 80;100;150 G eV (dotted lines). The chargino interpretation of the CDF event [7] requires m (100 150) G eV and m < 0:6m (dotted regions).

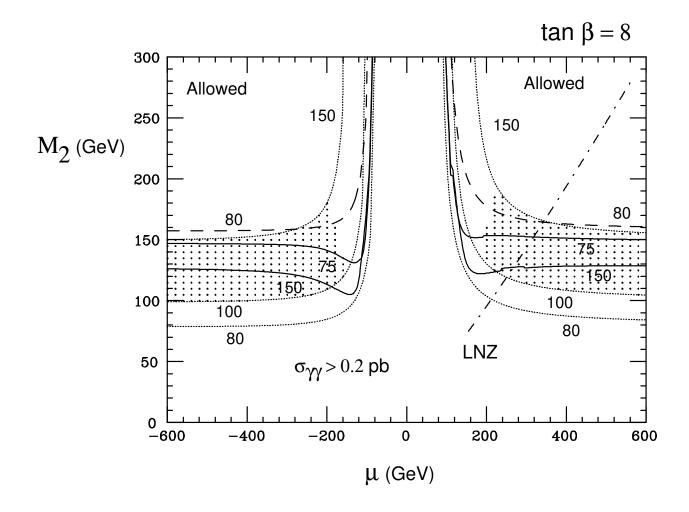


Figure 2: The ($;M_2$) plane for tan = 8, indicating the = 0.2 pb contour for $m_e = 75;150 \text{ GeV}$ (solid lines). D om ains below and between the two arms of the solid lines are excluded by our interpretation of the LEP 2W data [12]. A lso indicated are the contours of m = 80 G eV (dashed lines), and m = 80;100;150 G eV (dotted lines). The chargino interpretation of the CDF event [7] requires m (100 150) G eV and m < 0.6m (dotted region). We also indicate the ray singled out in the model of R ef. [6] (dot-dashed line).

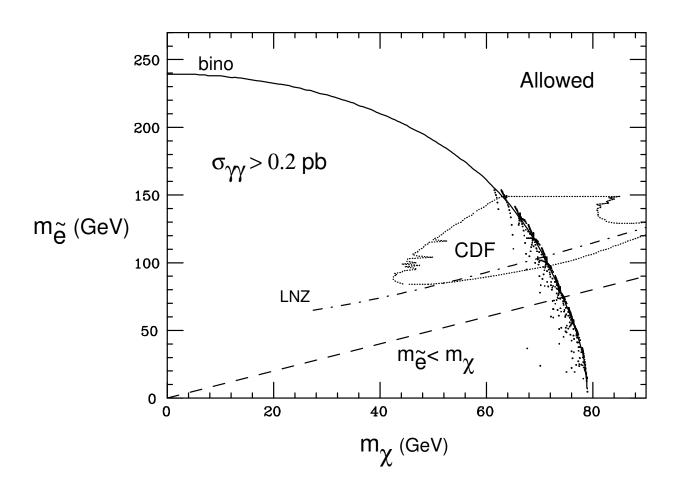


Figure 3: The $(m; m_e)$ plane, showing the region where (e⁺e ! $) > 0.2 \, \text{pb}$, so that presum ably exceeds the lim it in posed by the prelim inary LEP 2W data [12]. The solid line applies to the lim it where is a pure B, namely when j j M₂. < 80 GeV and m > 125 GeV, for which The dots represent models with m selectron production is likely to be more signi cant for searches at the Tevatron. The region where the kinem atics of the CDF event [7] are compatible with this selectron interpretation is delineated by the dotted lines. W e also indicate the line singled out in the model of Ref. [6] (dot-dashed line) and the region where $m_e < m$ (dashed line).