## Superfast front propagation in reactive system s with anom alous di usion

Rosaria Mancinelli<sup>1;2</sup>, Davide Vergn<sup>2;3</sup> and Angelo Vulpiani<sup>1;2</sup>

<sup>1</sup> D ipartim ento di Fisica, Universita di Rom a La Sapienza', P. le A. M oro 2, I-00185, Rom a, Italy.

 $^2$  Istituto Nazionale Fisica della Materia UdR and SMC Roma La Sapienza'

<sup>3</sup> Istituto Applicazioni del Calcolo (IAC) - CNR, Viale del Policlinico 137, I-00161, Roma, Italy.

(January 6, 2022)

W e study a reaction di usion system where we consider a non-gaussian process instead of a standard di usion. If the process increments follow a probability distribution with tails approaching to zero faster than a power law, the usual qualitative behaviours of the standard reaction di usion system, i.e., exponential tails for the reacting eld and a constant front speed, are recovered. On the contrary if the process has power law tails, also the reacting eld shows power law tail and the front speed increases exponentially with time. The comparison with other reaction-transport system s which exhibit anom alous di usion shows that, not only the presence of anom alous di usion, but also the detailed m echanism, is relevant for the front propagation.

Pacs: 05.45.-a, 47.70 Fw

The propagation of fronts generated by a reactiontransport system has a considerable interest in a large number of chemical, biological and physical systems [1]. One important model is the advection-reaction-di usion equation (ARD)

$$Q_t + (u r) = Qr^2 + f() = ;$$
 (1)

where  $D_0$  is the molecular di usivity, u is a given incom – pressible velocity eld and the term f() = describes the production process, whose typical time is . The scalar

eld represents the fractional concentration of the reaction's products: = 1 indicates the inert m aterial, = 0 the fresh one and 0 < < 1 m eans that fresh m aterials coexist with products. U sually one considers f () with an unstable xed point at = 0 and a stable one at = 1 [2,3].

Eq. (1) was originally introduced (in the case u = 0) by Fisher and Kolmogorov, Petrovskii and Piskunov (FKPP) with f() = (1) [4]. Then, the ARD equation has been widely studied in the context of combustion, population growth, aggregation and deposition.

In absence of stirring (u = 0) it can be shown that a front, replacing the unstable state by the stable one, moves with a speed  $v_0 = 2$   $D_0 f^0(0)=$ . This result is valid whenever f() is a positive convex function ( $f^{(0)}() < 0$ ) with two xed points. For a non-convex production term only an upper and lower bound for  $v_0$  can be provided [2].

A more interesting situation occurs in the presence of stirring (u  $\notin$  0): the front propagates with an average limiting speed  $v_f$  larger than  $v_0$ . Under general conditions [7,8], the advection-di usion equation, i.e.,  $\theta_t + (u - r) = p_i r^2$ , has the same asymptotic feature of a di usion equation. One has that the eld h i (obtained with an average on volumes of linear size m uch larger than the typical length of u) at large time obeys a Fick equation:

The eddy di usion coe cients, D  $^{e}_{ij}$ , contain all the (offen non-trivial) e ects of the velocity eld u. Eq.(2) states that a test particle described by the Langevin equation:

$$dx = dt = u + \frac{p}{2D_0}$$
(3)

where is a white gaussian noise with  $h_i i = 0$  and  $h_i(t)_j(t^0)i = _{ij}(t-t^0)$ , follows, at large time, a B rownian motion  $h(x(t) - x(0))^2 i' - 2D_{11}^e t$ , where we suppose that the rst coordinate is the propagation direction. As a consequence of the asymptotic di usive behaviour it is possible to show that the front propagates with a nite  $v_f - 2 - D_{11}^e f^0(0) = -5,6$ ].

If the conditions for the validity of standard di usion do not hold, anom alous di usion can be observed, i.e.,

$$h(x(t) = x(0))^2 i t^2$$
 (4)

with > 1=2 (super-di usion) [8,9]. There are at least three known m echanism s leading to the anom alous di usion [7{13]:

a) an in nite variance of the velocity eld u;

b) an in nite m em ory, i.e., the velocity-velocity correlation function has a non integrable tail;

c) an elective di usion coe cient increasing with the distance between two particles (in the case of relative di usion).

M echanism a) is perhaps the simplest one and Levy ights belong to this class [10,11]. Some determ inistic maps (e.g., the standard map for speci c values of the control parameter) can produce super-di usion according to mechanism b) [12]. An important example of mechanism c) is given by the fully developed turbulence [13]. There, the relative dispersion of two particles at distance R is described by a di usion equation with an elective di usion coe cient D  $e R^{4=3}$ .

It is natural to wonder about the e ects of the superdi usion for the front propagation. In this letter we discuss m echanism a). The evolution equation of has the structure:

$$(e_t = \hat{L} + f()) =$$
(5)

where  $\hat{L}$  is a linear operator accounting for the concentration spreading of test particles evolving according to Levy ights with exponent . An -Levy ight is an independent increment stochastic process, and the distribution of each increment is a Levy-stable distribution jwj<sup>(1+)</sup>,with which exhibits a power law tail P (w) < 2. The moments behave as high (t) j<sup>q</sup> i  $t^{=}$  for 1 <  $q < and hix(t) j^q i = 1$  for q > . So, the role of in Eq. (4) is played by 1 = (for q < ). Since 1 = > 1 = 2, one can speak of anom alous di usion. Sum m arizing, we replace the operator  $(u r) + Dr^2$  in the Eq. (1) by  $\hat{L}$  substituting an -Levy ight to the Eq. (3). Only for sim plicity in the notation and in the num erical com putation [5,14] we consider a reacting term which is non zero only at discrete time step, when -form impulses occur:

$$f(;t) = g() (t n t) t;$$
(6)

and we introduce the reaction m ap G() = + -t g()governing the evolution of an hom ogeneous eld (i.e., without di usion):  $(t + 0^+) = G((t))$ . The detailed shape of G() is not in portant [5,14], it is just necessary to have an unstable xed point in = 0 and a stable one in = 1. In the following we will present the results for the map:

$$G() = = [+(1) exp(t=)]:$$
 (7)

i.e., the exact solution of the equation d = dt = (1) = .Noting that, assuming Eq. (6), between  $t + 0^+$  and t + tEq. (5) reduces to the linear equation  $\theta_t = \hat{L}$ , and we can determ ine the eld (x;t+ t) in terms of (x;t):

$$\begin{aligned} x;t+t) &= & dwP; t(w) (x w;t+0^{t}) \\ &= & Z_{+1}^{1} \\ &= & dwP; t(w)G((x w;t)) \end{aligned}$$
(8)

where P  $_{\rm f}$  t (w) is the probability distribution to have a

ight of size w in a time interval t. O fcourse t = n t, where n is an integer number. Let us note that, if one assumes the expression (6) for f (), (8) is an exact relation and not only an approximation for small t. It is important to stress that using (8) one can avoid the problem of the precise de nition of  $\hat{L}$  in terms of fractional derivative [15,16]. In addition one can study the evolution Eq. (8) using a generic distribution P ; t (w) which is in the basin of attraction of the -Levy stable distribution.

A similar problem has been studied for reaction systems driven by a Levy walk [17]. In [18] reaction-transport processes using non gaussian random walk for the diffusion process are studied. This approach is similar to our one, but the analysis of [18] is always for a class of processes which give rise to standard di usion. In addition, in the context of disturbance propagation in chaotic extended systems with long-range coupling, Torcini and Lepri [19] studied a discrete space version of (8) with a linear shape for G ().

Regarding the numerical simulations we study a 1D grid with open boundary conditions and symmetric initial condition with  $(x;0) \notin 0$  in a small region around x = 0. We show the results obtained with the reaction m ap given by Eq.(7) and = 1. The principalm easured observables are the quantity of inert material, m (t), and the front speed, v<sub>f</sub>, de ned as:

$$m (t) = \int_{1}^{Z_{+1}} dx (x;t) \quad v_{f} = \lim_{t \ge 1} \frac{m (t)}{2t} :$$
(9)

Simple arguments suggest that if P (w) is steep enough, e.g., P (w) exp( jwj) then the asymptotic behaviour of (x;t) is the usualone of the standard FKPP equation, i.e., (x;t) h(x yt) where  $v_f / \frac{1}{hw^2}i$  and h(z) exp( z) for z 1.

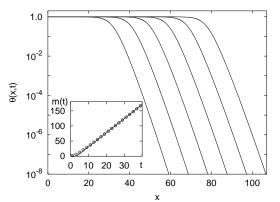


FIG.1. Front shapes at increasing times in the case of P (w) exp(jwj, with = 1. The inset shows the quantity of inert material with its asymptotic linear behaviour (solid line). We show just one side of the front.

In this case the inert material increases linearly in time: m (t) = const +  $2v_f t$  (as for the FKPP equation, see Fig.1).

M ore interesting is the case of super-di usive behaviour with -Levy ight (1 < < 2). The shape of P (w) used in the numerical computation is P (w) = P<sub>0</sub> for jw j < w<sub>0</sub> and P (w) = P<sub>n</sub> jw j<sup>(1+)</sup> for jw j w<sub>0</sub>. The values of the parameters, P<sub>n</sub> and P<sub>0</sub>, are chosen to guarantee continuity in w<sub>0</sub> and norm alization of P (w). Fig.2 show sthat at large time develops a power law behaviour

 $\dot{\mathbf{x}}$ j<sup>(+1)</sup>. In addition, the inert m aterial invades the

fresh one ( ' 0) exponentially fast. This can be seen by looking at the total quantity of inert material at time t,

(see the inset of Fig. 2).

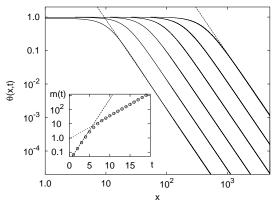


FIG.2. Front shapes at increasing time in the case of P (w) jwj<sup>(1+)</sup> with  $=\frac{5}{3}$ . The dashed lines indicate the theoretical prediction x <sup>(1+)</sup>. The inset shows the exponential growth of the inert material. The dotted line is the asymptotic behaviour proportional to a<sup>t=(1+)</sup> (see the main text) and the dashed one is the initial rate which grows exponentially as a<sup>t</sup>.

The numerical results illustrated above are supported by an analytical argument using a linear analysis of the tail of (x;t) (which is expected to be valid for pulled dynamics [14,20]) and the theory of the in nitely divisible distributions [21]. For around zero, G () has a linear shape G () ' a with a > 1. Plugging this into (8), for x 1, one has

where indicates the convolution operation. It is well known [21] that processes with power law tail P (w) jwj  $^{(1+)}$  with 1 < < 2 are in the basin of attraction of the -Levy-stable distribution P (w). Therefore (11) yields for jxj 1 and large t

$$(x;t) jxj^{(1+)}a^{t};$$
 (12)

in agreem ent with the behaviour of Figure 2. The grow th coe cient in Eq. (10), c, can be computed with a matching argument. We expect (and this is con med by simulations) there exists an x value such that 1 for x < x and  $jxj^{(1+)}$  for x > x. We can write m(t) ' 2x, and the value of x can be obtained simply matching the (x;t) in (12) with ' 1, i.e.,  $x = a^{t=(1+)} = \exp(\frac{\ln a}{1+}t)$  and therefore  $c = \ln a = (1 + )$ , in good agreement with numerical results (see the inset of Fig. 2). The transient, when max (x;0) is small enough, is dominated by the reaction term, giving an exponential growth m(t)  $\frac{d}{dt}$ .

Particularly interesting is the behaviour for P (w) jwj <sup>(1+)</sup> with > 2. In this case the distribution belongs to the basin of attraction of the gaussian law since lw<sup>2</sup>i < +1 (see [21]). In fact, although the probability distribution, P (st), of the sum of independent random variables,  $x_t = \int_{j=1}^{t} w_j$ , has a power law tail, the core of the distribution behaves as a gaussian, and the tail is less and less in portant as t grows (see Fig.3). Therefore, at rst glance, one could expect the same features of the standard FKPP equation.

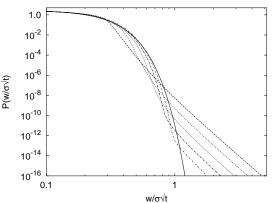


FIG.3. Rescaled probability density functions,  $P \underset{t}{\text{gr}_{t}} = \overset{P}{t} \underset{j=1}{t} w_{j}$ , of the sum of independent random variables,  $x_{t} = \overset{P}{t} \underset{j=1}{t} w_{j}$ , in the case of P (w)  $jwj^{(1+)}with = 10$  and t = 2;4;8;16;32 from top to bottom; is the standard deviation of P (w). The solid line is the gaussian asymptotic behaviour.

But, in reacting systems the presence of this tail can have an important role. In fact for each initial condition, (x;0), localized in a small region (e.g., around x = 0), already at the rst step, the front has a shape not steep enough for the usual FKPP propagation (i.e., (x11))  $jxj^{(1+)}$ ) [20]. Then, because of the reaction, i.e., the instability of = 0, the tail of increases exponentially in time. As consequence of the gaussian core of P  $(x_t)$  we expect that the bulk of behaves in the FKPP way, but, at large time, the exponential growth of the tail has the dom inant role.

In Fig. 4 it is shown how, the exponential form of the front (which m oves with a constant velocity) is overcome by a power law tail that grow sm ore and m ore as the time increases, i.e., the initial FKPP behaviour (constant  $v_f$  and (x;t) with exponential decay) is replaced by the exponential increasing of the inert m aterial and (x;t) with power law tail. This result is similar to that obtained in [22] in the context of the growth of perturbation in CML: even a weak long range coupling (e.g., a power law with large ) has, at large time, a dram atic e ect.

Sum m arizing, we have shown how, in a reaction di usion system, replacing a standard di usion with a process whose probability distribution has a tail approaching to zero faster than a power law, one has the sam e qualitative behaviour of the usual FK PP system, i.e., exponential decay of the front and a nite front speed.

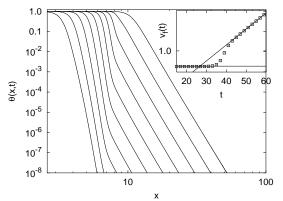


FIG.4. Front shapes at t = 19;22;25 where P (w) is the same as Figure 3. In the inset it is shown the front speed  $v_f(t) = (m(t+1) m(t))=2$ . The straight lines indicate the linear propagation regime,  $v_f = \cos t$ , and the exponential propagator regime,  $v_f / \exp(t \ln a = (1 + ))$ .

On the contrary, if the process has the same tail in the probability distribution of an -Levy stable process one achieves an exponentially fast propagation of the front, instead of the linear one. Moreover the tails of the eld

have a power law behaviour instead of the exponential decay. As interm ediate behaviour we have the case of a stochastic process whose increment have a power law tail but with nite variance. In this case, initially one has the usualFKPP behaviour, but after a while, one has an exponential growing of the inert material.

Let us now compare the above described scenario with the case of super-di usion induced by strong time correlation of the velocity eld. An example is provided by the standard map with suitable values of the control param eter K [12]. This advection-di usion system can show super-di usive behaviour [12] in the lim it of  $D_0 ! 0$ . However in the presence of reaction the front speed is nite for each value of D<sub>0</sub>, because it is bounded by  $U_{m ax} + v_0$ , where  $U_{m ax}$  is the maximum velocity of the test particle, and  $v_0$  is the front speed in absence of stirring. Therefore, just the presence of anom abus di usion does not necessarily imply a non-linear front propagation, but also the details of the transport-di usion and reaction m echanism s are im portant. For example, in the system (8) using a reaction map with G () = around = 0 (e.g., ignition) we have always the usual scenario shown in Fig. 1 also for 1 < < 2.

Such a fact is, in our opinion, relevant for the modeling of realistic reaction system s: one has to m in ic precisely the mechanism that gives rise to the anom abusdi usion, beyond the simple power law behaviour of  $hx^2$  (t) i.

We thank M. Cencini, P. Muratore-Gianneschi and A. Torcini for useful discussions and comments. A.V.

thanks A K upiainen for his kind hospitality at the University of Helsinki during the nalwrite up of this article. This work has been partially supported by INFM Parallel Computing Initiative and MURST (Conanziamento Fisica Statistica di Sistem i Complexis Classici e Quantistici). We acknow ledge support from the INFM Center for Statistical M echanics and Complexity (SMC).

- J.D. Murray, Mathematical Biology, Springer-Verlag, Second Edition, (1993).
- [2] J.Xin, SIAM Review 42, 161 (2000).
- [3] N. Peters, Turbulent com bustion, C am bridge University Press (2000).
- [4] A.N.Kolmogorov, I.G.Petrovskii, and N.S.Piskunov, Moscow Univ.Bull.Math.1,1 (1937);
  - R.A.Fischer, Ann.Eugenics 7, 355 (1937).
- [5] M. Abel, A. Celani, D. Vergni and A. Vulpiani, Phys. Rev. E 64, 046307 (2001).
- [6] P. Constantin, A. Kiselev, A. Oberm an and L. Ryzhik, Arch. Rational Mechanics 154, 53 (2000).
- [7] A.J. Majda, and P.R.K ram er, Phys. Rep. 314, 237 (1999).
- [8] P. Castiglione, A. Mazzino, P. Muratore-Ginanneschi,
   A. Vulpiani, Physica D, 134, 75 (1999).
- [9] G. M. Zaslavsky, D. Stevens and A. W eitzener, Phys. Rev. E 48, 1683 (1993)
- [10] E.M ontrolland M.Schlesinger, in Studies in Statistichal M echanics vol.11, Ed.SE.M ontrolland J.Lebow itz, page 1 (N orth-H olland, Am sterdam 1984)
- [11] J. K lafter, M. F. Shlensinger and G. Zum ofen, Physics Today 49, 33 (1996)
- [12] R. Ishizaki, T. Horita, T. Kobayashi and H. Mori, Prog. Theor. Phys. 85, 1013 (1991)
- [13] G. Falkovich, K. Gawedsky and M. Vergassola, Rev. M od. Phys. 73, 913 (2001)
- [14] A. Torcini, A. Vulpiani and A. Rocco, Eur. Phys. J. B 25, 333 (2002)
- [15] A.I. Saichev and G.Zaslavsky, Chaos 7, 753 (1997)
- [16] H.C. Fogedby, Phys. Rev. Lett. 73, 2517 (1994)
- [17] G.Zum ofen and J.K lafter, Phys. Rev.E 50, 5119 (1994)
- [18] S.Fedotov, Phys.Rev.Lett. 86, 962 (2001).
- [19] A. Torciniand S. Lepri, Phys. Rev. E 55, R 3805 (1997).
- [20] U.Ebert and W. van Saarbos, Physica D 146, 1 (2000)
- [21] B.G nedenko and A N.K olm ogorov Lim it distribution for Sum s of Indipendent Random Variables, Addison-W esley (1954)
- [22] G.Paladin and A.Vulpiani J.Phys. A 27, 4911 (1994)